# **COVER SHEET**

																					A	S	0	9	4	-	0	0	8	8	8	0
																								SEC	Reg	gistra	ation	Nuı	mbei			
P	E	T	R	O	E	N	E	R	G	Y		R	E	S	O	U	R	C	E	S		C	O	R	P	O	R	A	T	I	O	N
													((	Com	pany	's F	ull N	ame	e)													
7	Т	Н		F	L	Ω	Ω	R		T	M	Т	(	В	U		L			N	G											
_		l			l			l	TC.				Т		l I		l				l	T	TC.	ъ								
A	D	В		A	V		N	l	Е		O	K	1	Ι	G	A	S		C	Е	N	T	E	K								
P	A	S	Ι	G		C	I	T	Y																							
	(Business Address: No. Street City/Town/Province)  ATTY. LOUIE MARK R. LIMCOLIOC 8637-2917																															
А	(Contact Person) (Company Telephone Number)																															
1	Preliminary  2 0 - 1 S  0 7 2 7																															
Mo				ay	]										U		_												nth		Do	
	(Fiso	cal Y	ear)	)																_								(A	nnua	al M	eetin	ng)
											(9	Seco	nda	a, I i	cons	ο Tr	/pe, l	fΛ+	nlic	abla	۵											
											(,	3600	iiuai	y Li	Cens	e ry	pe, i	т Ар	рис	aute	;)											
Dep	t. Re	equir	ring	this	Doc																		Ar	nend	led A	Artic	les N	Num	ber/S	Secti	on	
					1																			Tota	al Aı	mou	nt of	Bor	rowi	ings		
Total No. of Stockholders  Domestic Fore																																
Tota	II No	o. of	Stoc	ckho	lders																		Do	mes	tic				F	oreig	gn 	
					1			1		Т	o be	acco	omp	lishe	d by	SE	C Pe	rson	nel o	conc	erne	d										
			Fi	ile N	umb	er									LC	TI.																
			Do	ocun	nent	ID	<u> </u>	<u> </u>	<u> </u>						Cas	hier					•											
									7																							
			S	ГΑ	M P	S																										
														R	lema	ırks:	Plea	ise u	se B	LAC	CK i	nk fo	or sc	anni	ng p	urpo	oses.					

# PETROENERGY RESOURCES CORPORATION

7<sup>th</sup> Floor, JMT Building, ADB Avenue Ortigas Center, Pasig City

8637-2917

Telephone Number

**31 December 2022** 

Fiscal Year Ended

Notice of Regular Annual Stockholders' Meeting

SEC Form 20-IS
Information Statement
Pursuant to Section 20
of the Securities Regulation Code

Form Type



# NOTICE OF REGULAR ANNUAL STOCKHOLDERS' MEETING

#### TO OUR STOCKHOLDERS:

**NOTICE IS HEREBY GIVEN** that the Regular Meeting of the Stockholders of PetroEnergy Resources Corporation (the "Company"), will be held **on July 27, 2023 at 4:00 p.m.**, to be called, conducted and presided virtually or via online/remote communications by the presiding officer at the Company's principal office address, 7<sup>th</sup> Floor, JMT Building, ADB Avenue, Ortigas Center, Pasig City, with the following agenda:

- 1. Certification of Service of Notice;
- 2. Determination of Quorum/Call to Order;
- 3. Approval of Minutes of the last Regular Stockholders' Meeting held on July 28, 2022;
- 4. Approval of Management Report and the 2022 Audited Financial Statements contained in the 2022 Annual Report;
- 5. Confirmation and Ratification of all acts, contracts and investments made and entered into by Management and/or the Board of Directors during the period July 28, 2022 to July 27, 2023;
- 6. Election of Members of the Board of Directors for 2023-2024:
  - a. Approval of the retention and reelection of Mr. Eliseo B. Santiago and Mr. Cesar A. Buenaventura as Independent Directors.
- 7. Appointment of External Auditors;
- 8. Other matters; and
- 9. Adjournment.

Stockholders as of Record Date June 15, 2023 will be entitled to notice of, and to vote at, the Annual Meeting.

Pursuant to the alternative modes of notice as provided for in the Securities and Exchange Commission's NOTICE dated March 13, 2023, this notice to Stockholders shall be published in the business section of two (2) newspapers of general circulation, in print and online format, for two (2) consecutive days not later than 21 days before the scheduled meeting. The Information Statement, Management Report, SEC Form 17-A, Minutes of the Annual Stockholders Meeting for the year 2022 and other pertinent meeting documents shall be made available in the Company's website (www.petroenergy.com.ph) and via PSE Edge.

The Regular Annual Stockholders' Meeting shall be held virtually or via online/remote communication. The stockholders shall be allowed to cast their votes by proxy, or by remote communication, or *in absentia* pursuant to Section 49 of the Revised Corporation Code of the Philippines and SEC Memorandum Circular No. 6-2020.

To participate in the Annual Meeting, stockholders must register from 9:00 a.m. of July 15, 2023 until 5:00 p.m. of July 24, 2023through the following link: <a href="http://petroenergy.com.ph/investor\_relations">http://petroenergy.com.ph/investor\_relations</a> and follow the steps provided therein. The procedures for participation via remote communication and in absentia may be found in the said link and in Annex "A" of the Information Statement.

Stockholders who wish to appoint proxies may submit proxy forms until 5:00 p.m. of July 24, 2023 to the Office of the Corporate Secretary at 7<sup>th</sup> Floor, JMT Building, ADB Ave., Ortigas Center, Pasig City or by email to corpaffairs@petroenergy.com.ph. Validation of proxies will be held on July 24, 2023. A sample proxy form (attached as Annex "B") will be enclosed in the Information Statement for your convenience.

ATTY. SAMUEL V. TORRES

Corporate Secretary

# RATIONALE AND BRIEF DISCUSSION OF THE AGENDA 2023 ANNUAL STOCKHOLDERS' MEETING (THE "ANNUAL STOCKHOLDERS' MEETING")

#### 1. Call to Order

The Chairman of the Board of Directors (or the Chairman of the Meeting, as the case maybe) (the "Chairman") will call the meeting to order.

#### 2. Determination of Quorum/Report on Attendance

The Corporate Secretary (or the Secretary of the Meeting, as the case may be) (the "Secretary") will certify that the written Notice for the meeting was duly sent to stockholders of record, including the date of publication and the newspaper where the notice was published. He will also certify that a quorum exists, and the Stockholders representing at least a majority (or 2/3 in certain cases required by the Revised Corporation Code) of the outstanding capital stock, present in person or by proxy, constitute a quorum for the transaction of business.

Pursuant to Sections 23 and 57 of the Revised Corporation Code and SEC Memorandum Circular No. 6, Series of 2020, stockholders may participate and vote through remote communication or in absentia. Stockholders may register by submitting the requirements via email at <a href="mailto:corpaffairs@petroenergy.com.ph">com.ph</a> and vote in absentia on the matters for resolution at the meeting. Stockholders who will vote in absentia, as well as those who will participate by remote communication, shall be deemed present for purposes of quorum.

Please refer to **Annex** "A" Procedures and Requirements for Voting and Participation in the 2023 Regular Annual Stockholders' Meeting for complete information on remote participation or voting in absentia, as well as on how to join the livestream for the 2023 ASM.

# 3. Approval of the Minutes of the last Stockholders' Meeting held on July 28, 2022

The Minutes of the Meeting held on <u>July 28, 2022</u>, showing the agenda items discussed and the resolutions passed thereat, as well as the Meeting's record of attendance, are posted and can be viewed at the PetroEnergy Resources Corporation website: <u>www.petroenergy.com.ph.</u>

# 4. Approval of Management Report and the 2022 Audited Financial Statements

The Report summarizes the milestones and key achievements of PetroEnergy Resources Corporation ("PERC" or the "Company") and provides a clear picture of how PERC achieved its goals and strategic objectives for the year 2022. The highlights of PERC's audited financial statements are explained in the President and Chief Executive Officer's Report and in the Definitive Information Statement. Copies of the 2022 Audited Financial Statements, which were previously approved by the Board of Directors, were also submitted to the Securities and Exchange Commission (SEC) and the Bureau of Internal Revenue.

# 5. Confirmation and Ratification of all acts, contracts and investments made and entered into by Management and the Board of Directors during the period July 28, 2022 to July 27, 2023.

The actions for approval are those taken by the Board and/or its Committees and/or the Management since the Annual Stockholders' Meeting on July 28, 2022 until July 27, 2023, including the approval of the internal procedures for participation in meetings and voting through remote communication or in absentia. Agreements, projects, investments, treasury-related matters and other matters covered by disclosures to the SEC and the Philippine Stock Exchange will likewise be presented for approval. The acts of the officers were those taken to implement the resolutions of the Board and/or its Committees or made in the general conduct of business.

# 6. Election of Seven (7) members of the Board of Directors (including Independent Directors) for 2023-2024

At its meeting held on June 16, 2023, the Corporate Governance Committee, as the standing committee of the Board of Directors constituted for the purpose of reviewing and evaluating the qualifications of persons nominated to become members of the Board of Directors (including the Independent Directors), and pursuant to the provisions of the Code of Corporate Governance for Publicly-Listed Companies, as the same are adopted in the Company's 2017 Manual on Corporate Governance, reviewed the candidates for directorship to ensure that they

have all the qualifications and none of the disqualifications for nomination and election as members of the Board of Directors.

The seven (7) nominees will be submitted for election to the Board of Directors by the stockholders at the Annual Stockholders' Meeting. The profiles of the nominees are provided in the Definitive Information Statement for the Annual Stockholders' Meeting.

Each shareholder is entitled to one (1) vote per share multiplied by the number of Board seats to be filled, *i.e.* seven (7), and may cumulate his/her votes by giving as many votes as he/she wants to any candidate, provided that the total votes cast shall not exceed the total votes to which he/she is entitled. In the event the votes cast by a stockholder exceeds that to which he/she entitled to vote, the Corporate Secretary, in his discretion, shall deduct such votes cast by the stockholder in favor of any nominee as may be necessary under the circumstances.

In the event that there would only be seven (7) nominees to fill seven (7) seats in the Board, the Chairman shall direct the Corporate Secretary to cast all votes in favor of those nominated, except the votes of stockholders who object to the said casting of votes, which objection is supported by majority of the stockholders present or represented in the meeting.

Retention and reelection of Mr. Eliseo B. Santiago and Mr. Cesar A. Buenaventura as Independent Directors. Under the Company's Manual on Corporate Governance and as warranted by the SEC Memorandum Circular No. 19, Series of 2016, the Independent Directors may be retained and reelected upon meritorious justification/s and Stockholders' approval.

# 7. Appointment of the Company's External Auditors

The Company's Audit Committee assessed and evaluated the performance for the previous year of the Company's external auditors, SYCIP GORRES VELAYO & CO. (SGV). Based on the Audit Committee's endorsement, the Board of Directors will recommend the reappointment of SGV, a SEC-accredited auditing firm and among one of the top in the country, as the Company's external auditors for 2023.

A resolution for the appointment of the Company's external auditors for 2023 shall be presented to the stockholders for approval.

#### 8. Other Matters

The Chairman will inquire whether there are other relevant matters and concerns to be discussed.

# 9. Adjournment

Upon determination that there are no other relevant matters to be discussed, the meeting will be adjourned on motion duly made and seconded.

# SECURITIES AND EXCHANGE COMMISSION SEC FORM-20-IS

# INFORMATION STATEMENT PURSUANT TO SECTION 20 OF THE SECURITIES REGULATION CODE

1.	Check the appropriate box:		
2.	Name of Registrant as specified in its charter	:	PETROENERGY RESOURCES CORPORATION
3.	Province, country or other jurisdiction of Incorporation or organization	:	Philippines
4.	SEC Identification Code	:	AS094-008880
5.	BIR Tax Identification Code	:	004-471-419-000
6.	Address of the principal office	:	7th Floor, JMT Building ADB Avenue, Ortigas Center Pasig City 1605
7.	Registrant's telephone number including area code	:	(02) 8637-2917
8.	Date, time and place of meeting of security holders	:	July 27, 2023, 4:00 p.m. virtually or via online/remote communication. <a href="http://petroenergy.com.ph/investor_relations">http://petroenergy.com.ph/investor_relations</a>
9.	Approximate date on which the Information Stateme is first to be sent or given to security holders	ent :	July4, 2023
10.	Securities registered pursuant to Sections 8 and 12 of of shares and amount of debt is applicable only to co		Code or Sections 4 and 8 of SRC (information on numberate registrants):
	Title of Each Class		Number of Shares of Stock Outstanding or Amount of Debt Outstanding
	Common		568,711,842
11.	Are any or all the Registrant's securities listed on a S  Yes No		
I	If so, disclose name of the Exchange: Philippine Sto	ck E	xchange, Inc. – common shares

# PETROENERGY RESOURCES CORPORATION INFORMATION STATEMENT

# A. GENERAL INFORMATION

# 1. Date, Time and Place of Meeting of Security Holders

The Regular Annual Stockholders' Meeting of PetroEnergy Resources Corporation ("PERC" or the "Company") will be held on Thursday, **July 27, 2023 at 4:00 p.m.**, to be called, conducted and presided virtually or via online/remote communication by the presiding officer at the Company's principal office address at 7<sup>th</sup> Floor, JMT Building, ADB Avenue, Ortigas Center, Pasig City. http://petroenergy.com.ph/investor relations.

Mailing Address – 7th Floor, JMT Building, ADB Avenue, Ortigas Center, Pasig City 1605

The approximate date on which this Information Statement is first to be sent or given to security holders is on **July**, **2023.** 

# WE ARE NOT ASKING YOU FOR A PROXY AND YOU ARE REQUESTED NOT TO SEND US A PROXY.

# 2. Dissenter's Right of Appraisal

There are no corporate matters or actions that will entitle dissenting stockholders to exercise their right of appraisal as provided under Title X, Section 80 of the Revised Corporation Code of the Philippines.

Although the following actions are not among the matters to be taken up during the **2023** Regular Annual Stockholders' Meeting, the stockholders are herein apprised of their appraisal rights pursuant to Title X of the Philippine Corporation Code. A stockholder shall have the right to dissent and demand payment of fair value of the share in case he voted against the following proposed corporate actions:

- a. any amendment to the articles of incorporation has the effect of changing or restricting the rights of any stockholders or class of shares, or of authorizing preferences in any respect superior to those outstanding shares of any class, or extending or shortening the term of corporate existence;
- sale, lease, exchange, transfer, mortgage, pledge or other disposition of all or substantially all of the corporate property and assets;
- c. merger or consolidation; and
- d. investment of corporate funds for any purpose other than the primary purpose of the Company.

As provided under Section 81 of the Revised Corporation Code, a dissenting stockholder who votes against a proposed corporate action may exercise the Right of Appraisal by making a written demand to the Company for the payment of the fair value of his/her shares held within thirty (30) days from the date on which the vote was taken: Provided, That failure to make the demand within such period shall be deemed a waiver of his/her Right of Appraisal. If the proposed corporate action is implemented, the Company shall pay the dissenting stockholder, upon surrender of the certificate or certificates of stock representing the his/her shares, the fair value thereof as of the day before the vote was taken, excluding any appreciation or depreciation in anticipation of such corporate action. If, within sixty (60) days from the approval of the corporate action by the stockholders, the dissenting/withdrawing stockholder and the Company cannot agree on the fair value of the shares, it shall be determined and appraised by three (3) disinterested persons, one of whom shall be named by the stockholder, another by the Company, and the third by the two (2) thus chosen. The findings of the majority of the appraisers shall be final, and their award shall be paid by the Company within thirty (30) days after such award is made: Provided, no payment shall be made to any dissenting stockholder unless the Company has unrestricted retained earnings in its books to cover such payment. Upon payment by the Company of the agreed or awarded price, such stockholder shall forthwith transfer the shares to the corporation.

#### 3. Interest of Certain Persons in Matters to be Acted Upon

The incumbent directors or officers of the Company, since the beginning of the last fiscal year, do not have substantial interest, direct or indirect, by security holdings or otherwise, in any matter to be acted upon. None of the incumbent directors informed the Company in writing that he/she intends to oppose any action to be taken during the annual meeting of the stockholders.

# B. CONTROL AND COMPENSATION INFORMATION

#### 4. Voting Securities and Principal Holders Thereof:

a) Number of Common Shares Outstanding as of May 31, 2023: 568,711,842

Number of Vote each share is Entitled: One (1) vote per share

Of the total outstanding common capital stock as of May 31, 2023, **567**, **544**, **353** shares (or **99.79%**) are owned by Filipino citizens, while 1,167,489 **shares** (or **0.21%**) are owned by Foreigners.

b) All stockholders as of June 15, 2023 are entitled to notice and to vote at the Regular Annual Stockholders' Meeting.

#### c) Manner of Voting

Section 7 of Article III of the By-Laws of the Company provides that the stockholders may vote at all meetings the number of shares registered in their respective names either in person or by proxy executed in writing. Section 6 of the same Article provides that no proxy shall be recognized unless presented to the Secretary for inspection and registration at least three (3) calendar days before the date of said meeting (for the 2023 Regular Annual Stockholders' Meeting, the proxy should be presented to the Corporate Secretary not later than 5:00 p.m. on July 24, 2023). The By-Laws of the Corporation does not require notarization of proxies.

In the same vein, Section 23 of the Revised Corporation Code of the Philippines and Section 7, Article III of the Corporation's By-Laws provide that each stockholder may vote in any of the following manner:

- 1) he/she may vote such number of shares for as many persons as there are Directors to be elected;
- 2) he/she may cumulate said shares and give one candidate as many votes as the number of Directors to be elected multiplied by his/her shares;
- 3) he/she may distribute them, on the same principle, among as many candidates as he/she may see fit. In any of these instances, the total number of votes cast by the stockholders should not exceed the number of shares owned by him/her as shown in the books of the Corporation multiplied by the total number of Directors to be elected.
- d) Security ownership of certain record and beneficial owners and management.
  - Security ownership of certain record and beneficial owners of more than 5% of Registrant securities as of May 31, 2023:

TOTAL				568,711,842	100.00%
Common	Others	(Various stockholders-no holders of 5%)	Filipino	40,710,572	7.16%
Common	G/F MSE Bldg., 6767 Ayala Ave., Makati City	(Various stockholders-beneficially owned by the participants of the PCD)	Non- Filipino	320,001,270	72.0170
Title of Class	Name, Address of record Owner and relationships With the Issuer PCD Nominee Corp.	Name of Beneficial Owner and relationship with the record owner PCD Nominee*	Citizenship Filipino and	No. of Shares Held 528,001,270	% 92.84%

<sup>\*</sup>Under PCD account, the following companies owned more than 5%:

a. RCBC Securities, Inc. – 294,016,107 or 51.70% of the Company's outstanding capital stock. The current nominee of RCBC Securities, Inc. is Mr. Jose Luis F. Gomez. (Under RCBC Securities, Inc. with 5% of the Registrant securities). The breakdown of the shareholdings are as follows:

 a.
 GPL Holdings, Inc.
 55,218,121 shares or
 9.71%

 b.
 House of Investments, Inc.
 143,662,864 shares or
 25.26%

 c.
 RCBC Capital, Inc.
 60,978,808 shares or
 10.72%

 d.
 Various Stockholders
 34,156,314 shares or
 6.01%

- b. RCBC Trust and Investments Division 64,739,717 shares or 11.38% of the Company's outstanding capital stock. RCBC Trust and Investments are trust accounts between RCBC and Beneficial Owners. The corporate acts of RCBC are carried out by its management through the guidance of its Board of Directors. Ms. Helen Y. Dee is the current Chairman of the Company.
- c. Malayan Insurance Company, Inc. 30,103,023 shares or 5.29% of the Company's outstanding capital stock. Mr. Paolo Y. Abaya is the President and Chief Executive Officer of the Company.

# 2) Security Ownership of Management (as of May 31, 2023):

The following are the number of shares owned and of record by the Directors, the Chief Executive Officer and each of the key officers of the Company and the percentage of shareholdings of each:

	Name of Beneficial Owner	Amount a	nd Nature of		Percent
Title of Class	Name and Position	Beneficial	Ownership	Citizenship	of Class
	Helen Y. Dee	Direct	10,662	•	
Common	Chairman	Indirect	5,006,574	Filipino	0.88%
Common	Milagros V. Reyes			-	
	President/Director	Indirect	125,695	Filipino	0.02%
	Maria Mercedes M. M. Corrales				
Common	Independent Director	Direct	1	Filipino	-
	Cesar A. Buenaventura	Direct	1,300		
Common	Independent Director	Indirect	366,844	Filipino	0.04%
	Lorenzo V. Tan				
Common	Director	Direct	1	Filipino	-
	Yvonne S. Yuchengco				
Common	Director/Treasurer	Indirect	435,956	Filipino	0.08%
	Eliseo B. Santiago				
Common	Independent Director	Direct	1	Filipino	-
	Francisco G. Delfin, Jr.	Direct	55,000		
Common	Vice President	Indirect	27,500	Filipino	0.02%
-	Samuel V. Torres				
	Corporate Secretary		-	Filipino	-
-	Louie Mark R. Limcolioc				
	Asst. Corporate Secretary		-	Filipino	
	Compliance Officer				-
_	Maria Cecilia L. Diaz de Rivera		_	Filipino	_
	Chief Financial Officer				
_	Maria Victoria M. Olivar			Filipino	_
	AVP for Operations		-	r	
_	Vanessa G. Peralta		_	Filipino	_
	AVP – Corporate Communication			r	
Total			6,029,534		1.06%

As of May 31, 2023, the Company's directors and executive officers owned an aggregate of 6,029,534 shares equivalent to 1.06%.

# 3) Voting Trust Holders of 5% or more

The Company is not aware of any voting trust or similar arrangement among persons holding more than 5% of a class of shares.

# e) Changes in Control

There has been no change in the control of the Company since the beginning of last fiscal year. The Company has no existing voting trust or change in control agreements.

# 5. Directors and Executive Officers:

The members of the Board of Directors are elected at the general meeting of stockholders and shall hold office for a term of one (1) year or until their successors shall have been duly elected and qualified.

The Board Committee Members and other Officers of the Company, unless removed by the Board of Directors, shall serve as such until their successors are elected or appointed.

#### a. Directors and Executive Officers

The following are the names, ages, positions and periods of service of Directors and Executive Officers:

Name	Age	Position	Citizenship	Period of Service
Helen Y. Dee	79	Chairman (NED)	Filipino	2001 to present
Cesar A. Buenaventura	93	Director / Independent * (NED)	Filipino	1998 to present
Maria Mercedes M. Corrales	73	Director / Independent * (NED)	Filipino	2021 to present
Milagros V. Reyes	81	Director / President	Filipino	1998 to present
Yvonne S. Yuchengco	69	Director / Treasurer	Filipino	2004 to present
Lorenzo V. Tan	61	Director (NED)	Filipino	2019 to present
Eliseo B. Santiago	73	Director / Independent * (NED)	Filipino	2013 to present
Francisco G. Delfin, Jr.	61	Vice President	Filipino	2008 to present
Maria Victoria M. Olivar	50	AVP for Operations	Filipino	2021 to present
Vanessa G. Peralta	37	AVP for Corporate Communication	Filipino	2021 to present
Maria Cecilia L. Diaz de Rivera	56	Chief Financial Operation	Filipino	2022 to present
Samuel V. Torres	58	Corporate Secretary	Filipino	2006 to present
Louie Mark R. Limcolioc	36	Asst. Corporate Secretary	Filipino	2021 to present

NED - Non-Executive Director

The following are the Chairperson and Members of the Corporate Governance Committee for 2022-2023.

Chairperson – Ms. Maria Mercedes M. Corrales (Independent Director)

Members – Mr. Cesar A. Buenaventura (Lead Independent Director)

Mr. Eliseo B. Santiago (Independent Director)

Below are the incumbent directors, except for Mr. Carlos G. Dominguez III, who has been nominated to the Board of Directors of the Company for the ensuing year 2023-2024. The nominees have been approved for election by the Corporate Governance Committee at its meeting on June 16, 2023.

Ms. Helen Y. Dee
 Ms. Milagros V. Reyes
 Ms. Yvonne S. Yuchengco
 Mr. Lorenzo V. Tan
 Regular Director
 Regular Director
 Regular Director
 Regular Director

Mr. Cesar A. Buenaventura
 Mr. Carlos G. Dominguez III
 Mr. Eliseo B. Santiago
 Lead Independent Director
 Independent Director
 Independent Director

#### Nomination and Election of Independent Director:

All independent directors were nominated by Atty. Dan Dyonne Eminiano Q. Gonzales, who has no relations with the Nominees. (Please see attached **Annex "C"** for the Certification of Independent Directors).

Mr. Dominguez, 77, Filipino, is a product of the Ateneo De Manila University ("Ateneo") with a degree in Bachelor of Arts, Economics. He pursued his Master of Arts, Business Management from the same university and Post-Graduate Studies under the Stanford Executive Program.

Mr. Dominguez was appointed to several posts in the Government, foremost of which are: as Secretary of the Department of Finance and Chairman of the Land Bank of the Philippines from 2016 to 2022; as Secretary of the Department of Agriculture from 1987 to 1989; and as Secretary of the Department of Environment and Natural Resources from 1986 to 1987.

He was a recipient of the Order of Lakandula Rank of Bayani (Grand Cross) from the President of the Philippines and the Order of the Rising Sun Grand Cordon (1st Class) from the Emperor of Japan.

Mr. Dominguez likewise served in the private sector, as follows: President, Lafayette (Philippines) Inc.; Independent Director, RCBC Capital Corporation; Director, Manila Electric Corporation; President, Phil. Associated Smelting and Refining Corporation; Director, Northern Mindanao Power Corporation; Chairman, RCBC Capital Corporation; Director, United Paragon Mining; Chairman and President, Philippine Airlines;

<sup>\*</sup> Cumulative Term of Nine (9) Years for Independent Directors elected prior to 2012 is reckoned from 2012.

President, Phil. Tobacco Flue Curing Redrying Corporation; President, Baesa Redevelopment Corporation; President, Retail Specialist, Inc.; President, BPI Agricultural Development Bank, Vice President, Bank of the Philippines Islands (BPI); Executive Vice President, Davao Fruits Corporation; Executive Vice President, AMS Farming Corporation; Finance Manager, Rubicon, Inc.; and Management Trainee, First National City Bank.

#### Justification for the retention and reelection of Mr. Eliseo B. Santiago as Independent Director

**MR. ELISEO B. SANTIAGO's** term as Independent Director is sought to be extended in 2023. Below are the noteworthy justifications that would merit his retention and reelection as Independent Director:

Mr. Santiago has demonstrated expertise in the oil and power industry and extensive knowledge of the Company. His multi-discipline experience across global, regional and local markets contributed to the Company's success in his tenure as Independent Director. During his career, he held responsibility for large businesses within the Shell Group, Citadel Pacific Ltd. and Clark Development Corporation. He successfully led business transformations through innovative strategies, strong focus on operational excellence and by developing people and teams.

Undoubtedly, the Company greatly benefits from Mr. Santiago's guidance as a well-respected member of the business community and through his expertise in the oil and power industry. It would be in the Company's best interest for Mr. Santiago to continue providing the same guidance and wisdom as the Company's Independent Director.

#### Justification for the retention and reelection of Mr. Cesar A. Buenaventura as Independent Director

Mr. Cesar A. Buenaventura's term as Independent Director is sought to be extended in 2023. Below are the noteworthy justifications that would merit his retention and reelection as Independent Director:

Mr. Buenaventura graduated from the University of the Philippines with a degree in BS Civil Engineering. As a Fullbright scholar, he received his Master's Degree in Civil Engineering from Lehigh University in Bethlehem, Pennsylvania. He started his profession in the construction business with David M. Consunji. Thereafter, in 1956, Mr. Buenaventura went on to commence a long-standing career at Pilipinas Shell, serving as the first Filipino Chairman & CEO of the Shell Group of Companies in the Philippines, from 1977 to 1990. He remains as a Director of said company to date. Among the many appointments and positions that Mr. Buenaventura has held and continues to hold, one of the most notable would be as a Member of the Monetary Board of the Central Bank of the Philippines, representing the private sector from 1981 to 1987. He was also a Founding Member of the Board of Trustees of the Makati Business Club, a Member of the Board of Regents of the University of the Philippines from 1987 to 1994 and of the Board of Trustees of the Asian Institute of Management from 1994 to 1997. Mr. Buenaventura has also been honored with numerous awards and accolades, including being made an Honorary Officer of the Order of the British Empire (OBE) by HM Queen Elizabeth II.

#### Assessment by the Corporate Governance Committee on the Qualifications of the Nominees for Directorship

The Corporate Governance Committee passed upon their qualifications and found no disqualifications, as provided for in the By-Laws, the 2017 Manual on Corporate Governance, the Board Charter, and in accordance with SRC Rule 38.

The Company has adopted SRC Rule 38, and compliance therewith has been made. Only nominees whose names appear on the Final List of Candidates shall be eligible for election as Independent Director. No further nominations shall be entertained or allowed on the floor during the actual annual stockholders' meeting.

The nominees for independent directors were advised of SEC Memorandum Circular No 5, Series of 2017 on the required submission of Certificate of Qualification of Independent Directors (the "Certificate of Qualification") that should include, among others, disclosure of any pending criminal or administrative investigation or proceedings, positions held in Government-Owned and Controlled Corporations and the required written permission or consent from the head of Department/Agency for those in government service. As disclosed by the nominees in their respective Certificate of Qualification, each nominee possesses all of the qualifications and none of the disqualifications.

The Independent Directors were likewise advised of the Company's 2017 Manual on Corporate Governance and the Securities and Exchange Commission (SEC) Memorandum Circular No. 19, Series of 2016 on the term limits for Independent Directors, both of which state that independent directors shall serve a maximum cumulative term

of nine (9) years reckoned from 2012. Such term limit, however, may be extended upon meritorious justification/s and stockholders' approval.

Business Experiences during the Past five (5) Years and Educational Background.

#### **Directors**

MS. HELEN Y. DEE, 79, Filipino, Chairman (Non-Executive Director)

**Publicly-Listed Companies:** Ms. Dee has been a Director of the Company since 2001 and Chairman of the Board since 2011. She is also presently the Chairman of House of Investments, Inc., Rizal Commercial Banking Corporation, and a Director of PLDT Inc. She was the Chairman of EEI Corporation.

**Non-Listed:** She is the Chairman of RCBC Excom Forex Brokers Corporation, Landev Corporation, Mapua Information Technology, Inc., Hi-Eisai Pharmaceuticals, Inc., Pan Malayan Realty Corporation, RCBC Savings Bank, Merchants Bank, La Funeraria Paz-Sucat, Malayan Insurance Company, Inc., Xamdu Motors, Inc., Manila Memorial Park Cemetery, Inc., PetroWind Energy Inc. and Malayan High School of Science, Inc.

She is the Chairman/President of Hydee Management & Resources, Inc.; Financial Brokers Insurance Agency, Inc., RCBC Leasing and Finance Corporation and Mijo Holdings, Inc.; She is also Chairman and CEO of Tameena Resources, Inc. She is the President of Moira Management, Inc., YGC Corporate Services, Inc. and GPL Holdings, Inc. She is the Vice Chairman of Pan Malayan Management and Investment Corporation and West Spring Development Corporation and Vice President of A.T. Yuchengco, Inc. She is also a Member, Board of Trustees of Mapua Institute of Technology, Inc. a leading engineering school in the Philippines, Malayan Colleges Laguna, Inc and Philippine Business for Education, Inc. She also sits in the Board of the following companies, South Western Cement Corp., Great Life Financial Assurance Corp., MICO Equities, Honda Cars Philippines, Inc., Isuzu Philippines, Inc., A.Y. Holdings, Inc. Pan Malayan Express, Honda Cars Kalookan, Sun Life Grepa Financial, Inc., Philippine Integrated Advertising Agency, Inc., Y Realty, Inc., Luis Miguel Foods.

**Educational Background:** Bachelor of Science in Commerce Major in Administration from the Assumption College; Master in Business Administration Degree from the De La Salle University.

MR. CESAR A. BUENAVENTURA, 93, Filipino, Independent Director.

**Publicly-Listed Companies:** Mr. Buenaventura is a Non-Executive Director of DMCI Holdings, Inc. and Semirara Mining and Power Corporation. An Independent Director of Concepcion Industrial Corporation, International Container Terminal Services, Inc., iPeople, Inc. Manila Water Company, Inc., and Pilipinas Shell Petroleum Corporation.

**Non-Listed and Civic Affiliations:** Mr. Buenaventura is also holding the following positions: Chairman at Buenaventura, Echauz and Partners, Inc., Mitsubishi Hitachi Power Systems (Phils.), Inc. He is a director of various companies such as: D.M. Consunji, Inc., The Country Club, and trustee of various foundations such as Pilipinas Shell Foundation, Inc. (Chairman), Bloomberry Cultural Foundation and ICTSI Foundation.

**Educational Background and Other Information:** Bachelor of Science in Civil Engineering from the University of the Philippines; Master's degree in Civil Engineering majoring in Structures from Lehigh University, Bethlehem, Pennsylvania as a Fulbright Scholar. In 1991, Mr. Buenaventura was made Honorary Officer of the Order of the British Empire (OBE) by Her Majesty Queen Elizabeth II.

MS. MILAGROS V. REYES, 81, Filipino, Director/President

Publicly-Listed Companies: Seafront Resources Corporation (President) and formerly, iPeople, Inc.

**Non-Listed:** She is the President/Director of PetroWind Energy Inc. and PetroSolar Corporation; Chairman of PetroGreen Energy Corporation; Chairman of Maibarara Geothermal, Inc.; and Director and Treasurer of Hermosa Ecozone Development Corporation. She previously served as President of Petrofields Corp. (now iPeople, Inc.); Senior Vice President of Basic Consolidated, Inc. (formerly Basic Petroleum and Minerals, Inc.); Vice President and Chief Operating Officer of Mapua Institute of Technology, Inc.; Director and Consultant of PNOC-EC.

**Educational Background:** Bachelor of Science in Geology and Physical Sciences (Double Degree) from the University of the Philippines. She pursued various technical trainings from the National Iranian Oil Co., University of Illinois, and Ajman Fields in U.

# YVONNE S. YUCHENGCO, 69, Filipino, Director/Treasurer

**Publicly-Listed Companies:** House of Investments, Inc., Seafront Resources Corporation, iPeople, Inc. and National Reinsurance Corporation of the Philippines.

Non-Listed: She is the Chairperson/President/Director of Phil. Integrated Advertising Agency, Inc., Royal Commons, Inc., Y Realty Corporation, Y Tower II Office Condominium Corporation, Yuchengco Museum, Inc., Yuchengco Tower Office Cond. Corporation, Chairperson of XYZ Assets Corporation, Director/President of Alto Pacific Corporation, RCBC Land, Inc., Mico Equities, Inc. She is Director/Treasurer of Honda Cars Kaloocan, Inc., Malayan High School of Science, Inc., Mona Lisa Development Corporation, PetroEnergy Resources Corporation, Water Dragon, Inc., DirectorTreasurer/CFO of Pan Malayan Mgm't. & Inv't. Corp., Director/Vice Chairperson of Malayan Insurance Co., Inc., Director/Vice President/Treasurer of Pan Managers, Inc., Trustee/Chairperson of The Malayan Plaza Condominium Owners Association, Inc., Trustee of AY Foundation, Inc, Mapua Institute of Technology, Inc., Phil-Asia Assistance Foundation, Inc., She is a member of Advisory Committee of Rizal Banking Corporation, Director/Corporate Secretary of MPC Investment Corporation. She is also a member of the Board of Directors of the following companies: Annabelle Y. Holdings & Management Corporation, Asia-Pac Reinsurance Co., Ltd., A.T.Yuchengco, Inc. DS Realty, Inc., Enrique T. Yuchengco, Inc., GPL Holdings, Inc., House of Investment, Inc., HYDee Management and Resource Corp., iPeople, Inc., La Funeraria Paz, Inc.-Sucat, Luisita Industrial Park Corp., Malayan College Laguna, Inc., Malayan Colleges, Inc., Malayan High School of Science, Inc., Malayan International Insurance Corp., Manila Memorial Park Cemetery, Inc., Pan Malayan Express, Inc., Pan Malayan Realty Corporation, Shayamala Corp. and YGC Corporate Services, Inc, Yuchengco Center, Inc.

Educational Background: Bachelor of Arts in Interdisciplinary Studies from the Ateneo De Manila University

#### MR. LORENZO V. TAN, 61, Filipino, Non-Executive Director

**Publicly-Listed Companies:** He is currently an Independent Director of the Philippine Realty Holdings Corporation and Atok-Big Wedge Co., Inc. and a regular director of the House of Investments, Inc., EEI Corporation, and iPeople, Inc.

**Non-Listed:** He serves as the Vice Chairman of the Pan Malayan Management & Investment Corporation and the TOYM Foundation; a director of the Malayan Insurance Company, Inc., and Sunlife Grepa Financial, Inc; and member of the Board of Advisors of the FICO Group of Companies (Bangkok, Thailand).

**Previous Experiences:** He previously served as President and CEO of the Rizal Commercial Banking Corporation, Sunlife of Canada (Phil), Inc., the Philippine National Bank, United Coconut Planters Bank; as Director of SMART Communications, Inc., Digital Telecommunications (DIGITEL), and Voyager Innovation, Inc, and CITIBANK NA Singapore; as Group Managing Director of Guoco Holdings (Philippines) Inc.; as President of the Bankers Association of the Philippines and Chairman of the Asian Bankers Association. He was an awardee of the 1999 The Outstanding Young Men (TOYM) in the field of Banking.

**Educational Background:** He took his Master of Management Degree from J.L. Kellogg Graduate School of Management, Northwestern University Evanston, Illinois, USA, with concentration in Finance and Management Information Systems. He graduated with a degree of Bachelor of Science in Commerce, Major in Accounting from the De La Salle University, Manila, Philippines. He is a Certified Public Accountant in Pennsylvania, USA and in the Philippines.

# MR. ELISEO B. SANTIAGO, 73, Filipino, Independent Director

**Non-Listed:** Mr. Santiago sits in the Board and is a member of the Executive Committee of Isla Petroleum and Gas Corporation. He is also an Independent Director of Supply Oilfield Services, Inc. He was formerly Chairman of the Board of the Clark Development Corporation; formerly, Chief Executive of the Shell Eastern Caribbean Group of Companies covering Supply & Trading, Sales & Marketing and Chemicals businesses of the Shell Group in 15 island countries based in Barbados; Managing Director of Pilipinas Shell Petroleum Corporation; Senior Adviser to the Regional Managing Director for Asia Pacific, based in London; Country Chairman of the Shell

companies in Thailand and concurrently the Vice President for Retail for the ASEAN countries and Hong Kong, based in Bangkok; Country Chairman of the Shell companies in the Philippines in addition to his regional Retail Sales and Operations for the East, based in Manila.

Educational Background: Mr. Santiago is a graduate of Bachelor of Science degree in Mechanical Engineering from the Mapua Institute of Technology in 1971 and received his professional license as a Mechanical Engineer in the same year.

# **Executive Officers:**

**MILAGROS V. REYES, 81:** President and CEO (1998 to present)

Other Business Experience:

President/ Director Seafront Resources Corporation, PetroWind Energy Inc.

PetroSolar Corporation

Chairman/Former President PetroGreen Energy Corporation Chairman/Director Maibarara Geothermal, Inc.

Director/Treasurer Hermosa Ecozone Development Corporation Basic Petroleum and Minerals Corporation Former Senior Vice President

PNOC-EC, iPeople, Inc. Former Director

Educational Background: Ms. Reves graduated from the University of the Philippines with a

Bachelor of Science degree in Geology and Physical Sciences Double Degree. She pursued Specialization and Training in National Iranian Oil Co., in Teheran, University of Illinois and in

Ajman Fields in U.A.E.

FRANCISCO G. DELFIN, JR., 61: Vice President (2008 to present)

Other Business Experience:

President / Director Maibarara Geothermal, Inc. President / Director PetroGreen Energy Corporation Vice President / Director PetroSolar Corporation

**Executive Vice President for Operations** PetroWind Energy, Inc. Former Undersecretary Department of Energy Former Assistant Secretary Department of Energy

Former Professor, Public Administration

& Governance University of the Philippines, Diliman Campus

Geophysics Supervisor

Educational Background:

PNOC-EDC

Mr. Francisco G. Delfin, Jr. is a graduate of Bachelor of Science in Geology from the University of the Philippines (6th place in the 1982 Geologist Licensure Examination). He received his Master's Degree in Geology from the University of South Florida, Tampa, and his Ph.D. in Public Administration from the University of

Southern California.

SAMUEL V. TORRES, 58 Corporate Secretary (2006 to present)

Other Business Experience:

General Counsel/Corporate Secretary

AY Foundation, Inc., Alto Pacific Company, Inc. (Formerly: The Pacific Fund, Inc.), Bankers Assurance Corp., FBIA Insurance Agency, Inc., Bluehounds Security & Invt. Agency, Enrique T. Yuchengco, Inc., First Nationwide Assurance Corp., GPL Holdings, Inc. GPL Cebu Tower Office Cond. Corp., GPL Holdings, Inc., Grepaland, Inc., Grepa Reality Holding Corporation, Hexagon Integrated Financial & Insurance Agency, Hi-Eisai Pharmaceutical, Inc., Honda Cars Kalookan, Inc, House of Investments, Inc., Hexagon Integrated Fin. Ins. Agency, Inc., Hexagon Lounge, Inc., iPeople, Inc., Investment Managers, Inc., Landev Corporation, La Funeraria Paz-Sucat, Inc., Malayan High

School of Science, Inc., Malayan Insurance Co., Inc., Mico Equities, Inc., Malayan Colleges, Inc., Malayan Colleges Laguna, Inc., Malayan Securities Corporation, Mapua Information MJ888 Corporation, Mona Lisa Technology Center, Inc., Development Corporation, Pan Malayan Management & Investment Corporation, Pan Malayan Realty Corporation, Pan Malayan Express, Inc., Pan Pacific Computer Center, Inc., People eServe Corporation, Philippine Integrated Advertising Agency, Inc., Royal Commons, Inc., RCBC Forex Corporation, RCBC Realty Corporation, RCBC Land, RCBC Securities, Inc., RCBC Bankard Services Corporation, RCBC Securities, Inc., RP Land Development Corporation, Sun Life Grepa Financial, Inc., Yuchengco Museum, YGC Corporate Services, Inc., Y Realty Corporation, Y Tower II Office Condominium Corp., Yuchengco Tower Office Condominium Corp. and Xamdu Motors, Inc.

Educational Background:

Atty. Samuel V. Torres is a graduate of Bachelor of Science in Business Economics from University of the Philippines and Bachelor of Laws from Ateneo de Manila University.

# LOUIE MARK R. LIMCOLIOC, 36

Asst. Corporate Secretary (2021 to present) Compliance Officer (2021 to present) AVP for Legal and Corporate Affairs

Other Business Experience: Corporate Secretary

PetroGreen Energy Corporation

PetroWind Energy Inc. PetroSolar Corporation

Buhawind Energy Northern Luzon Corporation Buhawind Energy Northern Mindoro Corporation Buhawind Energy East Panay Corporation

Educational Background:

Atty. Louie Mark R. Limcolioc graduated with a degree of Bachelor of Arts in Legal Management from the University of Santo Tomas. He obtained his Bachelor of Laws/Juris Doctor degree from San Beda College Alabang. He worked with Padilla Asuncion Law Office as Associate Lawyer before joining the Company in 2015.

#### MARIA VICTORIA M. OLIVAR, 50

#### **AVP for Operations**

Ms. Olivar is the AVP for Operations (2021 to present) of PetroEnergy Resources Corporation and Assistant Vice President of Maibarara Geothermal, Inc. She worked with PNOC Energy Development Corporation from 1996 to 2010 and with Comexco, Inc from 1993 to 1996.

Educational Background:

Ms. Olivar is a graduate of Bachelor of Science in Geology from University of the Philippines. She received her Master's Degree in Geology from the Geothermal Institute, University of Auckland, New Zealand. She received her Diploma on Geothermal Technology from the Geothermal Institute, University of Auckland. New Zealand.

#### VANESSA G. PERALTA, 37

AVP for Corporate Communication and CIO (2021 to present) Corporate Communication Senior Manager (2017-2021) Corporate Communication Officer (2016 - 2017) Data Privacy Officer.

**Educational Background:** 

Ms. Peralta is a graduate of Bachelor of Science in Development Communication from the University of the Philippines.

#### b. Legal Proceedings

The Company is not aware of any legal case, presently or during the last five (5) years, involving the present members of the Board of Directors or Executive Officers or their property before any court of law or administrative body in the Philippines or elsewhere. Moreover, the Company has no information that the above named persons have been convicted by final judgment of any offense punishable under the laws of the Philippines or of any other country.

# c. Significant Employees

The Corporation has no employee who is not an executive officer that is expected to make a significant contribution to the business. The Corporation values its human resources. It strives to develop and maintain a safe, healthy, challenging, rewarding, participative, and fair working environment for all employees, and intends to utilize their full talents and expertise through effective selection, mentoring and development. The Company likewise seeks to offer career opportunities to qualified employees, regardless of gender, belief, ethnic or regional origin, and physical condition. It expects each employee act as a team player and do his or her share in achieving the Corporation's set goals.

#### d. Family Relationships

Ms. Helen Y. Dee and Ms. Yvonne S. Yuchengco are siblings.

#### e. Certain Relationships and Related Transactions

Parties are considered to be related if one party has the ability, directly or indirectly, to control the other party or exercise significant influence over the other party in making financial and operating decisions. A related party relationship also exists between and/or among entities, which are under common control with the reporting enterprises and its key management personnel, directors, or its shareholders. In considering each related party relationship, attention is directed to the substance of the relationship, and not merely the legal form. Related parties may be individuals or corporate entities.

As a good corporate practice, the Company discloses its related party transactions, if any, in its Audited Financial Statements (AFS). In this regard, please refer to the 2020 Consolidated AFS, Note 25, for the significant transactions with related parties.

# f. Disagreement with the Company

No Director has resigned from the Board of Directors since the date of the last meeting of shareholders due to disagreement with the Company on any matter relating to its operations, policies and practices.

#### 6. Compensation of Directors and Executive Officers

Summary of Annual Compensation Table

Name and Princ	ipal Position	Year	Salary	Bonus	Other Annual Compensation	Total
Top 5 Highest paid key officers:						
Milagros V. Reyes	President					
Francisco G. Delfin, Jr.	Vice President					
Carlota R. Viray	AVP - Finance					
Louie Mark R. Limcolioc	Asst, Corporate Secretary					
Maria Victoria M. Olivar	AVP - Technical Affairs					
Vanessa G. Peralta	AVP - Corp Communication an	d CIO				
Total salaries top 5 highest paid officers						
		2019	13,948,386	8,837,996	1,096,922	23,883,304
		2020	13,317,746	5,367,137	2,277,415	20,962,298
		2021	13,709,669	4,329,249	2,771,495	20,810,413
		2022	13,528,027	8,386,512	2,837,201	24,751,739
		2023 est	17,667,883	7,022,321	2,560,725	27,250,928
All Directors and Officers as a group		2019	13,948,386	8,837,996	5,804,539	28,590,921
		2020	13,317,746	5,367,137	7,951,613	26,636,496
		2021	13,709,669	4,329,249	7,595,699	25,634,617
		2022	13,528,027	8,386,512	9,219,001	31,133,540
		2023 est	17,667,883	7,022,321	12,357,101	37,047,304

The Company's fiscal year ends in the month of December of every year. Estimated compensation of all Directors and officer for the year 2023 is P37.047 million.

There are no other arrangements pursuant to which any director of the Company was compensated, or is to be compensated, directly or indirectly.

The Board of Directors receives a per diem of P5,000.00, per meeting attended. No warrants or options were granted to the Directors and Officers from 2001 to 2023.

Aside from those mentioned above, there are no other arrangements pursuant to which any director of the Company was compensated, or is to be compensated, directly or indirectly, other than those stated in the above table during the Company's last completed fiscal year and the ensuing year for any service provided as an executive officer or member of the Board of Directors.

There is no director, executive officer, nominee for director, beneficial holder and family member involved in any business transaction of the Company.

# 7. External Auditors

# a. Appointment of External Auditors

The Company's external auditor is SyCip Gorres Velayo & Co. (SGV & Co.), with office address at SGV Building, 6760 Ayala Avenue, Makati City, Philippines. SGV & Co. has been reappointed during the Company's recent Annual Stockholders' Meeting on July 28, 2022. The representatives of SGV & Co. have always been present at the Annual Stockholders' Meeting held during prior years and shall likewise be present during for this year's Stockholders' Meeting to respond to appropriate questions or make statements with reference to matters for which their services were engaged.

The Company is in compliance with SRC Rule 68 paragraph 3 (b)(1V) requiring the rotation of external auditors or engagement partners who have been engaged by the Company for a period of five consecutive years and the mandatory two-year cooling-off period for the re-engagement of the same signing partner or individual auditor. The engagement partner who conducted the audit for 2022, Ms. Ana Lea C. Bergado, has not been involved as engagement partner for more than five (5) years.

#### b. Audit and Other Related Fees

Audit and Other Related Fees

The Audit Committee approved SGV & Co.'s fees based on the services rendered and the amount paid from the previous year's audit fees.

# c. Changes and Disagreements with Accountants on Accounting and Financial Disclosure.

The Company has not changed SGV & Co. as its auditor and has not had any disagreements on any matter relating to accounting principles or practices, financial statement disclosures, or auditing scope or procedure during the last three years or any subsequent interim periods.

#### 8. Compensation Plans

No action is to be taken with respect to any plan pursuant to which cash or non-cash compensation may be paid or distributed.

# C. ISSUANCE AND EXCHANGE OF SECURITIES

# 9. Authorization or Issuance of Securities Other than for Exchange

There is no matter or corporate action to be taken up in the meeting with respect to issuance of securities.

#### 10. Modification or Exchange of Securities

No modification of Outstanding Securities

#### 11. Financial and Other Information

The Company's financial statements for the year ended December 31, 2022 and Management's Discussion and Analysis or Plan of Operations are contained in the Management Report portion of this Information Statement.

# 12. Mergers, Consolidation, Acquisition and Similar Matters

Not Applicable

# 13. Acquisition or Disposition of Property

On April 24, 2023, PERC signed a Share Purchase Agreement with EEIPC to acquire, upon fulfillment of all conditions therein, the latter's common shares in PGEC, PSC and PWEI.

#### 14. Restatement of Accounts

None

#### D. OTHER MATTERS

# 15. Actions with Respect to Reports

During the scheduled Regular Annual Stockholders' Meeting, the following shall be submitted to the stockholders for their approval:

- a) The Minutes of the Annual Stockholders' Meeting held on July 28, 2022;
- b) Approval of Management Report and the 2022 Audited Financial Statements contained in the 2022 Annual Report.
- c) Confirmation and Ratification of all acts, contracts and investments made and entered into by Management and/or Board of Directors during the period of July 28, 2022 to July 27, 2023.
  - 1) Constitution of various Committees and Appointment of Chairman and Members: (Organizational Meeting held on July 28, 2022), such as:

#### **Audit Committee**

Chairman - Cesar A. Buenaventura (Lead Independent Director) Members - Maria Mercedes M. Corrales (Independent Director)

- Helen Y. Dee (Non-Executive Director)

# Corporate Governance Committee

Chairman - Maria Mercedes M. Corrales (Independent Director)
Members - Cesar A. Buenaventura (Lead Independent Director)

- Eliseo B. Santiago (Independent Director)

# **Board Risk Oversight Committee**

Chairman - Eliseo B. Santiago (Independent Director)

Members - Cesar A. Buenaventura (Lead Independent Director)

- Lorenzo V. Tan (Non-Executive Director)

# 2) Board Approvals

- i) Regular BOD July 28, 2022
  - a. Dividend Declaration PhP0.05 per share
  - b. Retention and re-election of Mr. Eliseo B. Santiago and Mr. Cesar A. Buenaventura as Independent Directors
  - c. Appointment of SyCip Gorres Velayo & Co. (SGV & Co.) as External Auditor of the Company
- ii) Special BOD September 15, 2022
  - Approval to sign the Shareholders' Agreement with PetroGreen Energy Corporation and Kyuden International Corporation
  - b. Approval to trade-in and purchase new vehicle
  - c. Approval to Reactive and Update Dorman Bank Accounts with RCBC
  - d. Approval to Update Signatories for the Retirement Trust Fund with RCBC
- iii) Regular BOD November 24, 2022
  - a. Renewal of Credit Line with the Development Bank of the Philippines
- iv) Regular BOD March 30, 2023
  - a. Renewal of Directors' and Officers' Liability Insurance
  - b. Increase in Credit Limit with BPI
  - c. Approval for the holding of 2022 Annual Stockholders' Meeting
  - v) Special BOD April 20, 2023
    - a. Approval to acquire shares owned by EEI Power Corporation in PGEC, PWEI and PSC
- vi) Special BOD April 17, 2023
  - a. Approval of the 2022 Audited Financial Statements
- vii) Special Regular BOD May 15, 2023
  - a. Approval of the 2023 First Quarter Financial Statements (SEC Form 17-Q)

# 16. Matters Not Required to be Submitted

- a) Proof of the required notice of the meeting.
- b) Proof of the presence of a quorum.

#### 17. Amendments of Charter, By-Laws and Other Documents

None

# 18. Other Proposed Action

None

#### 19. Voting Procedures

Section 23 of the Revised Corporation Code of the Philippines and Section 7 of Article III of the By-Laws of the Corporation provides that:

"At all elections of Directors, each stockholder may vote the shares registered in his name in person or by proxy for as many persons as there are Directors, or he may cumulate said shares and give one candidate as many vote as the number of Directors to be elected multiplied by the number of his shares shall equal, or he may distribute them on the same principle among as many candidates as he shall see fit, provided, however, that the whole number of votes cast by him shall not exceed the number of shares owned by him as shown on the Company's stock transfer books multiplied by the whole number of Directors to be elected."

With respect to amendments to various provisions of Articles of Incorporation, the approval of the stockholders owning two-thirds (2/3) of the outstanding capital stock is required. Other items that need action of the stockholders require simple majority.

The voting procedure for election and approval of corporate actions in which Stockholders' approval will be required shall be by "viva voce", unless voting by ballot is decided upon during the meeting.

The methods by which votes will be counted, except in cases where voting by ballots is applicable, voting and counting shall be by "viva voce". If by ballot, counting shall be supervised by external auditors and transfer agent.

However, considering that the Company will dispense with the physical attendance of its stockholders, the Board of Directors has adopted an internal procedure for the voting and participation in the 2023 Annual Stockholders' Meeting, which covers both electronic voting *in absentia* and proxy voting. For the detailed steps and guidelines, please see attached Annex "A" – Procedures and Requirements for Voting and Participation in the 2023 Annual Stockholders' Meeting.

After reasonable inquiry and to the best of my knowledge and belief, I certify that the information set forth in this report is true, complete and correct. This report is signed in the City of Pasig on June 19, 2023.

PETROENERGY RESOURCES CORPORATION

By:

ATTY. SAMUEL V. TORRES
Corporate Secretary

**Undertaking to Provide Annual Report** 

UPON THE WRITTEN REQUEST OF A STOCKHOLDER, THE COMPANY UNDERTAKES TO FURNISH SAID STOCKHOLDER WITH A COPY OF THE ANNUAL REPORT ON SEC FORM 17-A, FREE OF CHARGE. ANY WRITTEN REQUEST FOR A COPY OF SEC FORM 17-A SHOULD BE ADDRESSED TO THE FOLLOWING:

Office of the Corporate Secretary **PETROENERGY RESOURCES CORPORATION**7<sup>th</sup> Floor, JMT Building, ADB Avenue

Ortigas Center, Pasig City

# MANAGEMENT REPORT TO STOCKHOLDERS PART I - BUSINESS AND GENERAL INFORMATION

INCORPORATED HEREIN ARE THE AUDITED CONSOLIDATED FINANCIAL STATEMENTS OF PETROENERGY RESOURCES CORPORTION FOR THE YEAR ENDED DECEMBER 31, 2022 WITH THE CORRESPONDING STATEMENT OF MANAGEMENT RESPONSIBILITY and 2023 FIRST QUARTERLY REPORT.

# CHANGES IN AND DISAGREEMENTS WITH ACCOUNTANTS ON ACCOUNTING AND FINANCIAL DISCLOSURE

For the last five (5) years, there have been no disagreements with the independent accountant on any matter of accounting principles or practices, financial statement disclosures or auditing scope or procedure. During the two most recent fiscal years, the independent accountant has not resigned, was dismiss or otherwise ceased performing services for the Company. (Please see discussion on page 17 of the Information Statement Item 7 – Independent Public Accountant, Audit and Audit-Related Fees.

#### **Item 1 - Business Development**

PetroEnergy Resources Corporation ("PERC" or "PetroEnergy" or the Parent Company) is a publicly-listed domestic corporation. Its registered office and principal place of business is 7/F, JMT Building, ADB Avenue, Ortigas Center, Pasig City.

PERC was organized on September 29, 1994 as Petrotech Consultants, Inc. to provide specialized technical services to its then parent company, Petrofields Corporation, and to companies exploring for oil in the Philippines.

In 1997, PERC simultaneously adopted its present name and changed its primary purpose to oil exploration and development and mining activities. Subsequently in 1999, PERC assumed Petrofields' oil exploration contracts in the Philippines and the Production Sharing Contract covering the Etame discovery block in Gabon, West Africa.

On August 11, 2004, PERC's shares of stock were listed at the PSE by way of introduction.

In 2009, following the enactment of Republic Act No. 9513, otherwise known as the "Renewable Energy Act of 2008" (RE Law), PERC amended its articles of incorporation to include among its purposes the business of generating power from renewable sources such as, but not limited to, biomass, hydro, solar, wind, geothermal, ocean and such other renewable sources of power.

On March 31, 2010, PERC incorporated PetroGreen Energy Corporation (PetroGreen or PGEC), its 67.5%-owned subsidiary (90%-owned in 2021) to act as its renewable energy arm and holding company. PGEC ventured into renewable energy development and power generation through its subsidiaries and affiliate: (a) Maibarara Geothermal, Inc. (MGI, 65%-owned) - owner and developer of the 20 MW Maibarara Geothermal Power Project (MGPP-1) in Santo Tomas, Batangas and its expansion, the 12 MW MGPP-2; (b) PetroSolar Corporation (PetroSolar, 56%-owned) - owner and developer of the 50MW $_{\rm DC}$  Tarlac Solar Power Project (TSPP-1) in Tarlac City and its 20 MW $_{\rm DC}$  expansion, TSPP-2; (c) PetroWind Energy, Inc. ("PetroWind", 40%-owned) – owner and developer of the 36 MW Nabas Wind Power Project (NWPP-1) in Nabas and Malay, Aklan. d) Buhawind Energy Northern Luzon Corporation, Buhawind Energy Northern Mindoro Corporation and Buhawind Energy East Panay Corporation (40% owned) - owner and developer of the proposed ~2000 MW Northern Luzon, ~1000 MW Northern Mindoro and ~1000 MW East Panay Offshore Wind Power Projects, respectively.

MGI and PetroSolar are effectively indirect subsidiaries of PetroEnergy through PetroGreen. PetroGreen owns majority of the voting power of MGI and PetroSolar. PetroEnergy, PetroGreen, MGI and PetroSolar are collectively referred to as the "Group" and were incorporated in the Philippines.

PERC entered into a Share Purchasse Agreementwith EEI Power Corporation for the purchase of the latter's entire shareholdings in PWEI, PSC and PGEC. Upon completion of all the documentary requirements for the transfer of the subject shares, PERC will become 20% equity interest owner in PWEI, 44% equity interest owner in PSC and 75% equity interest owner in PGEC.

# **Business of Issuer**

#### **Description of Business**

The Group's four (2) main energy businesses are: (1) upstream oil exploration and (2) development, and power generation from renewable energy resources such as, (a) geothermal, (b) solar, and (c) wind, through the Group's affiliate, PetroWind.

#### (1) Upstream Oil Exploration and Development

Oil and gas are buried several thousands of meters underneath the earth. The explorationist, therefore, neither sees nor touches his target. This lack of physical access, however, is compensated by applying various geological, geophysical, and geochemical exploration tools.

In the actual drilling of hydrocarbon, computer-guided drilling rigs dig rock layers several kilometers below the surface. In offshore exploration and production, robot submarines are used to emplace and control subsea equipment and materials. These intensive application of modern technology requires large amounts of capital. Oil exploration companies worldwide had adopted the prudent strategy of pooling together in a consortium to pursue exploration in order to distribute risk and minimize financial exposures.

The common financial arrangement between host countries and the exploration companies is the sharing in costs and revenues from the sale of the hydrocarbon products. The host country partakes in the costs by allowing the explorationists to recover an agreed percentage of the historical costs before the net proceeds are divided between the government and the consortium.

#### Oil Exploration and Development Projects

The principal properties of the Company consist of various oil areas located in the Philippines and in Gabon. Petroleum production is on-going in the Etame (Gabon) concession, while the other petroleum concessions in the Philippines are still in the advances exploration stages or pre-development stages. The following are a brief description and update on these projects.

# **Foreign Operations**

#### Gabon, West Africa

The Group holds approximately 2.53% participating interest in the Exploration and Production Sharing Contract covering the Etame block in Gabon, West Africa (the "Etame Marin Permit"). The other parties in the consortium are Addax Petroleum Etame, Inc. (33.90%) and VAALCO Gabon (Etame), Inc. (63.58%) (the "Gabon Consortium"), are leaders in their respective areas of operation. VAALCO is the Consortium's operator, and is in charge of conducting the exploration and production activities in the Gabon contract area.

The EPSC is a contract with the Gabonese Government that gives the holder of the said EPSC exclusive rights and obligations to perform exploration, exploitation, and production activities and in the case of the consortium, within the Etame Marin Permit area.

In August 2021, the Consortium entered into a Bareboat Charter Agreement and Operating Agreement with World Carrier Offshore Services Corporation (World Carrier) to provide and operate a Floating Storage and Offloading (FSO) unit at the Etame Marin field for up to eight (8) years with additional option periods available upon the expiration of the current 20-year Floating Production, Storage and Offloading (FPSO) contract with BW Offshore in September 2022.

In December 2021, the consortium commenced a four-well drilling program in the Etame, Avouma and North Tchibala fields using the Borr Norve jack-up drilling rig, aimed to sustain field production to above 20,000 BOPD.

Etame-8H sidetrack was completed in February 2022. Avouma-3H sidetrack was completed in April 2022, South Tchibala-1HB sidetrack in July 2022, and North Tchibala-2H sidetrack in November 2022. Workovers were also conducted on Ebouri-2H, North Tchibala-1H and Southeast Etame-4H wells within 2022. This resulted in an increase in overall crude production of ~18,000-20,000 BOPD by the end of 2022.

Given the extended EPSC period, the Consortium is currently firming up the most feasible Integrated Field Development Plan (IFDP) to extract the remaining recoverable oil volumes until at least 2028 up to 2038 (final extension). This IFDP may include: 1) production from sour oil reserves, 2) outfield drilling opportunities, and 3) facility maintenance strategies.

#### <u>Update on Production</u>

Production was routed to the Petroleo Nautipa, the spread-moored (FPSO) vessel from the Etame, Avouma-Southeast Etame-North Tchibala and Ebouri platforms, and from the wells tied to the subsea Etame manifold. The produced oils were processed and exported from the FPSO, which had a storage capacity of one million barrels of oil (MMBO).

Throughout 2022, facility reconfiguration works were being completed in parallel for the hook-up and commissioning of the new FSO vessel Teli, which replaced the Petroleo Nautipa FPSO vessel in mid-October 2022. The FSO vessel is now operational and receiving crude from all Etame Marin platform wells. The two (2) old subsea wells – Etame-6H and Etame-7H – which were originally connected directly to the old Petroleo Nautipa FPSO, have been hooked-up to the FSO last December 30, 2022. Final punchlist items are currently being completed.

Crude production comes from four (4) oil fields (Etame, Avouma, Ebouri and North Tchibala).

In 2022, total crude production reached 5.94 MMBO. The Consortium managed 11 liftings, resulting in net crude export of 5.133 MMBO, with crude oil market prices ranging from US\$ 76 – US\$ 133 per barrel.

In 2021, total crude production reached 5.42 MMBO. The Consortium managed 11 liftings, resulting in net crude export of 5.867 MMBO, with crude oil market prices ranging from US\$ 50 – US\$85 per barrel.

In 2020, total crude production reached 6.57 MMBO. The Consortium managed 11 liftings, resulting in a net crude export of 6.02 MMBO, with crude oil market prices ranging from US\$ 17 – US\$66 per barrel.

Since the Gabon oilfield has been put on-line in 2002, a total of 130 MMBO have been extracted to date over the last 20 years.

### **Philippine Operations**

# SC 6-A - Octon-Malajon Block

This is one of the first exploration areas in offshore Palawan. It includes about 165,000 hectares of relatively shallow water areas where a string of wells has found non-commercial oil accumulations in varied reservoir horizons. DOE granted in June 2009 the final 15-year extension of the SC-6A service contract.

In 2019, consortium operator Philodrill completed seismic interpretation and mapping works for the northern portion of the Octon-Malajon block, using recent and old SC 6A seismic data and subsurface data from the adjacent Galoc

In 2020, Philodrill engaged Dubai-based consultants LMKR to conduct Quantitative Interpretation (QI) works to determine possible drilling opportunities in the northern portion of the block (Malajon field); the results of which were provided to the consortium in January 2021.

In March 31, 2021, Philodrill gave notice to the DOE that the Joint Venture has elected not to enter the 12<sup>th</sup> year of the final 15-year term of SC 61 and consequently surrender the Service Contract. The limited term remaining in the SC 6-A until its expiry in February 2024 exacerbated by the Covid-19 situation, greatly hampered the timely execution of the programs that the Joint Venture envisage undertaking to pursue appraisal programs and potential development opportunities in the area.

The DOE formally approved the relinquishment of SC 6-A on September 05, 2022.

Following the above, as of December 31, 2021, the Group has written -off the P159.298 million deferred cost.

PERC held a 16.667% participating interest in SC 6-A

#### SC 14-C2 - West Linapacan, Northwest Palawan

West Linapacan was discovered in the early 1990s. It produced oil from 1992 to 1996, peaking at 18,000 BOPD, before it was shut-in due to early water incursion.

The SC 14C2 Consortium, led by operator Philodrill Corp., negotiated with a potential farmee for the drilling of potential drilling targets, in exchange for a majority share and Operatorship of SC 14C2. This farm-in is subject to the approval of the Department of Energy (DOE).

While the consortium awaited the farmee's completion of the farm-in documentation, Philodrill continued to do in-house G&G work over at the West Linapacan area at the interim. For compliance, a "Transition Work Program and Budget, covering November 2020 to March 2021 was submitted to the DOE in November 2020 and was approved.

Throughout the second half of 2021 and 2022, the SC 14-C2 consortium proceeded with a third-party technical evaluation of the West Linapacan B field, to assess potential production opportunities. SC 14-C2 is due to expire in December 2025.

Due to the limited term remaining, the Group assessed the recoverability of the investment included in "Wells, platforms and other facilities" account under "Property, plant and equipment" and recorded Impairment loss amounted to \$\mathbb{P}\$144.40 million in 2021 (nil in 2020 and 2019).

As of December 31, 2021 and 2020, the investment amounts to \$\mathbb{P}61.92\$ million and \$\mathbb{P}206.32\$ million, respectively.

PERC holds a 4.137% participating interest in SC 14C2.

# SC 75 - Offshore Northwest Palawan

Service Contract 75 (SC 75) was signed on December 27, 2013 with partners PXP Energy Corporation (50%) and PNOC-Exploration Corporation (35%). The block covers the West Philippine Sea with an area of 616,000 hectares.

On October 14, 2020, the Department of Energy (DOE) issued a formal notice to the SC 75 consortium, lifting the Force Majeure imposed since September 2015. Through this letter, the consortium was notified to resume its Work Program commitments under SC 75, including the committed ~1,000 sq.km 3D seismic survey over the identified leads in SC 75.

On January 06, 2022, the SC 75 consortium officially engaged Shearwater Geoservices Ltd. for the ~1,100 sq.km 3D seismic survey over SC 75 using the M/V Geo Coral seismic vessel. However, the programmed 3D seismic acquisition campaign was suspended on April 06, 2022 after Operator PXP Energy Corporation received a written directive from the DOE to put all exploration activities on hold until the Security, Justice and Peace Coordinating Cluster (SJPCC) issues the necessary clearance to proceed. On April 11, 2022, PXP declared a Force Majeure event over the suspended seismic survey.

The SC 75 consortium is awaiting further instructions from the DOE, while all contracted vessels and personnel for the seismic survey have since demobilized from the SC 75 area.

As of December 31, 2022 and 2021, the corresponding percentages of the Group's participation in the various Petroleum SC areas are as follows:

Gabonese Oil Concessions	2.525%
SC 14C2 - West Linapacan	4.137%
SC 75 - NW Palawan	15.000%

The oil revenues are derived from Gabon Operations. All contractual obligations with the Gabonese Government are complied with. The Philippine contracts are in exploration stage and some contracts are being farmed out to reduce risk inherent to the business.

#### (2) Development, and power generation from Renewable Energy Resources

#### (a) Geothermal Energy

#### Maibarara Geothermal Power Project

Geothermal Renewable Energy Service Contract (GRESC) No. 2010-02-012

Following the DOE's Philippine Energy Contracting Round for Geothermal in 2009, PetroEnergy signed the Service Contract for the Maibarara Geothermal Power Project (MGPP) on February 1, 2010. PetroEnergy then conducted predevelopment activities from 2010 to 2011. In order to carry out the development and operations of the MGPP, PetroEnergy (through its subsidiary, PetroGreen) then created Maibarara Geothermal, Inc. (MGI) along with Trans-Asia Oil and Energy Development Corporation ("Trans-Asia"), subsequently renamed as PHINMA Energy Corporation or "PHINMA", and now known as ACEN Corporation or ("ACEN") and PNOC Renewable Corporation (PNOC RC), with 65%, 25%, and 10% equity ownerships, respectively.

In June 2019, ACEN, the energy platform of Ayala Corporation, completed the acquisition of PHINMA, including PHINMA's 25% share in MGI.

# 20 MW Maibarara-1 Geothermal Power Plant (MGPP-1)

The DOE confirmed the commerciality of the 20-MW MGPP-1 in 2011, allowing MGI to proceed with the MGPP's development stage, involving 1) the drilling of two (2) wells to complete the steam production and reinjection well capacities, and 2) the construction of the steamfield and power plant facilities. The MGPP-1's 115kV Transmission Line system was successfully connected to the existing Manila Electric Company (MERALCO) line in September 2013. Upon completion of the reliability and performance testing, the MGPP-1 went on commercial operations on February 8, 2014. All electricity generated are sold to offtaker, ACEN, following the aforementioned acquisition of PHINMA by ACEN.

On February 08-27, 2021, the Maibarara-1 facility had a scheduled minor maintenance shutdown. Various maintenance activities for the unit's mechanical and electrical, and instrumentation facilities, as well as for the switchyard and transmission lines, were carried-out by MGI technical staff and private contractors.

MGPP-1 underwent its second major preventive maintenance shutdowns (PMS) in February 2022; the first having been conducted in 2016.

On the steamfield side, the two (2) production wells dedicated to MGPP-1 operations—Mai-6D and MB-12D—continued to behave consistently with dynamic but sustainable production.

MGPP-1 exported 134.48 GWh and 157.60 GWh of electricity in 2022 and 2021, respectively.

#### 12 MW Maibarara-2 Geothermal Power Plant (MGPP-2)

With the stable performance of the reservoir, MGI decided to pursue an expansion of the MGPP. There was at least 5 MW of excess steam supply from the MGPP-1 wells, and with the ~6 MW capacity of the new well, an expansion of 12 MW was decided and approved in 2015 (MGPP-2).

Major power plant components from Fuji Electric Co. Ltd. ("Fuji", the same supplier as the MGPP-1) were delivered and installed on site from March to April 2017. MGPP-2 was first synchronized to the grid on March 9, 2018, with the full 12 MW attained on March 18, 2018. Reliability tests were then conducted from March 18 to 27, 2018, during which the power plant was on full 12 MW operation.

The Energy Regulatory Commission (ERC) formally notified MGI of the approval of MGPP-2's Certificate of Compliance (COC) application on April 26, 2018. Subsequently, the MGPP-2 was accepted into the Wholesale Electricity Spot Market (WESM) on April 30, 2018 - pegging the MGPP-2's start of Commercial Operations on the same date. This operationally started the application of MGPP-2's Electricity Supply Agreement (ESA) with PHINMA, now ACEN, wherein all of MGPP-2's generated electricity are sold to ACEN.

Workover operations were conducted on production well MB-15D in June 2022. After which, new production well MB-18D was drilled in September 2022 and hooked-up in November 2022. To date, the field's total gross output is now being sustained at ~33 MW.

MGPP-2 exported 70.23 GWh and 93.80 GWh of electricity in 2022 and 2021, respectively.

Both the MGPP-1 and the MGPP-2 are registered with the Board of Investments and are enjoying the incentives under the Renewable Energy Act of 2008.

# (b) Solar

#### Tarlac Solar Power Project (TSPP)

Solar Energy Service Contract (SESC) No. 2015-03-115

The SESC for the TSPP was awarded by the DOE on March 19, 2015. On June 17, 2015, PGEC and affiliate EEI Power Corporation ("EEIPC", 100% subsidiary of EEI Corporation), incorporated PetroSolar to undertake the development of the TSPP.

# 50 MWDC Tarlac Solar Power Project-1 (TSPP-1)

On June 22, 2015, PetroGreen and solar farm lot owner, Luisita Industrial Park Corporation (LIPCO), executed a Lease Agreement for the 55-hectare solar farm development. This was assigned to PetroSolar on September 15, 2015. As the LIPCO property is within the Central Technopark, which is under the jurisdiction of the Philippine Economic Zone Authority (PEZA), PetroSolar was able to register as an Ecozone Utilities Enterprise on July 28, 2015, entitling it to the incentives available to PEZA locators.

After only four (4) months of ground works, the TSPP-1 was completed by mid-January 2016 and was able to export power to the grid on January 27, 2016. The DOE eventually gave its Certificate of Endorsement (COE) - Feed-in-Tariff (FiT) for TSPP-1, with an official Commercial Operations Date on February 10, 2016. Subsequently, on April 6, 2016, PSC executed its Renewable Energy Payment Agreement (REPA) with the National Transmission Corporation (TransCo), assuring the TSPP-1's revenues from the FiT payment of \$\mathbb{P}8.69\kspace{k}Wh from 2016 to 2036.

The total energy exported to the grid was 70.33 GWh and 73.47 GWh in 2022 and 2021, respectively.

#### 20 MWDC Tarlac Solar Power Project (TSPP-2)

On September 17, 2018, the BOI formally awarded to PetroSolar the latter's Certificate of Registration for the 20 MW<sub>DC</sub> TSPP-2. This approval entitles the TSPP-2 to enjoy duty-free importations, and a seven-year Income Tax Holiday (ITH), among others.

After the site construction works for the TSPP-2 were completed in March 2019 and its registration with the WESM was secured from the Independent Electricity Market Operator of the Philippines Inc. (IEMOP) on April 21, 2019, the TSPP-2 started exporting power to the grid on April 22, 2019 as part of its testing and commissioning activities. The Energy Regulatory Commission (ERC) conducted its technical inspections for the TSPP-2 on May 31, 2019, as part of PetroSolar's Certificate of Compliance (COC) for TSPP-2.

On February 27, 2020 and March 18, 2020, the DOE formally issued to PSC the Certificate of Confirmation of Commerciality (COCOC) and the Certificate of Endorsement (COE) for TSPP-2, respectively. The COE is a prerequisite to the issuance of the Certificate of Compliance (COC) by the ERC. The COC will determine the official Commercial Operations Date (COD) for TSPP-2.

The ERC issued a Provisional Approval to Operate (PAO) to TSPP-2 on December 16, 2021, subject to PSC's compliance to 1) public offering requirement and 2) terms under PSC's Point-to-Point application, which was approved by the ERC in a Decision promulgated on April 8, 2022. However, PSC filed its Motion for Reconsideration on April 25, 2022 seeking the ERC's approval to allow PSC to implement its proposed interim connection scheme while the route for the soon-to-be constructed Concepcion-Sta. Ignacia is finalized by the National Grid Corporation of the Philippines (NGCP). The said PAO is valid until December 15, 2022, and sets TSPP-2's WESM COD to January 25, 2022.

TSPP-2 exported 29.46 GWh and 30.48 GWh in 2022 and 2021, respectively.

#### Puerto Princesa Solar Power Project (PPSPP)

Solar Energy Service Contract (SESC) No. 2017-01-360

The Service Contract for the Puerto Princesa Solar Power Project (PPSPP) was signed by DOE Secretary Alfonso Cusi on February 27, 2017. The PPSPP aims to put up a 10-20 MW off-grid solar hybrid power facility in Puerto Princesa City, Palawan to meet the increasing electricity demand and address the fluctuating electricity situation in the city through solar power.

PetroGreen has secured all local government endorsements needed for eventual facility development. In January 2020, PGEC was among seven (7) pre-qualified bidders for the 20-MW Palawan Main Grid Competitive Selection Process (CSP) of the Palawan Electric Cooperative (PALECO). On March 12, 2020, PALECO issued a bulletin which states that the submission and opening of bids was postponed until further notice.

On January 18, 2021, PALECO issued a bulletin resuming the Palawan Main Grid 20-MW CSP after a 10-month postponement, with minor revisions to the bid terms as approved by the DOE and the National Electrification Administration (NEA). However, PGEC decided to withdraw from said bidding process, owing to PALECO's final Terms of Reference (TOR), which severely limit the economic feasibility of PGEC's planned investment.

On September 7, 2022, PGEC has sent a letter to DOE for the intention to Relinquish the Service Contract and settled the remaining financial obligations under the SESC. As of December 31, 2022 the DOE has not yet given their official approval of the relinquishment of the said SESC.

# Enrique T. Yuchengco Bldg. Rooftop Solar Power Project (ETY) – Binondo, City of Manila

On April 29, 2021, PGEC completed its first commercial and industrial (C&I) rooftop solar project for the Enrique T. Yuchengco Bldg. in Binondo, Manila.

The building owner E.T. Yuchengco Inc. (ETY) and project owner PGEC signed a 15-year Rent-to-Own Agreement for a 140.8-kWp solar rooftop facility last January 14, 2021. The rental period commenced upon the project's completion in April 2021. After said 15-year cooperation period, PGEC will turn-over the said rooftop solar facility to ETY free of charge.

The ETY rooftop solar facility exported 0.140 GWh and 0.096 GWh of electricity in 2022 and 2021, respectively.

#### Bugallon Solar Power Project (BSPP)

Solar Energy Operating Contract (SEOC) No. 2022-04-622

On May 05, 2022, PGEC was awarded a Solar Energy Operating Contract (SEOC) by the DOE for its Bugallon Solar Power Project (BSPP) in Brgy. Salomague Sur, Bugallon, Pangasinan.

For the year, PGEC has completed the Distribution Impact Study (DIS) for the BSPP, which has been approved by the Central Pangasinan Electric Cooperative (CENPELCO), and subsequently endorsed to the National Electrification Administration (NEA) for their approval.

PGEC also secured the Certificate of Non-Overlap (CNO) from the National Commission on Indigenous Peoples (NCIP) for the project, confirming that the project site is outside any ancestral domain and free from any tribal claims.

In parallel, the issuance of the Municipal Resolution endorsing the land reclassification for the BSPP site is still being undertaken by an external legal counsel. Once this is secured, PGEC will lodge its application for the project endorsement by the Pangasinan Sangguniang Panlalawigan (SP) and the Zoning Clearance.

# Dagohoy Solar Power Project (DSPP)

Solar Energy Operating Contract (SEOC) No. 2022-06-629

On June 28, 2022, PGEC was awarded a Solar Energy Operating Contract (SEOC) by the DOE for its Dagohoy Solar Power Project (DSPP) in Brgy. San Vicente, Dagohoy, Bohol.

To date, PGEC has secured favorable endorsements for the land reclassification of the DSPP site from the Dagohoy Sangguniang Bayan (SB) last October 2022 and by the Bohol SP last December 2022. Said resolutions are needed to secure the requisite Locational Clearance and Building Permit applications for the DSPP.

NGCP has approved PGEC's application to conduct the SIS for the DSPP via NGCP's Online Transmission Connection Application (OTCA) portal, with the DSPP's SIS proper tentatively scheduled for mid-2023.

While awaiting the SIS conduct, PGEC awarded to Media Construction and Development Corporation (MCDC) the contract for the initial site development works (site grading, access road and drainage construction, perimeter fence and gate). MCDC is targeting completion of site development works by August 2023.

# (c) Wind

# Nabas Wind Power Project (NWPP)

Wind Energy Service Contract (WESC) No. 2009-09-002

The service contract for the Nabas Wind Power Project (NWPP) covers 2,000 hectares of public and private lands in rolling terrain located near the northwestern tip of Panay Island. It lies about 6 km southeast of Caticlan, and electricity-deficient Panay and Boracay islands are natural markets of future power from NWPP.

It was decided that the NWPP will be constructed in two phases: Phase 1 for the existing 36 MW NWPP-1, consisting of 18 Wind Turbine Generators (WTG); while Phase 2 will be a 14 MW development that will have seven (7) WTGs (NWPP-2).

On May 26, 2013, the DOE issued the Confirmation of Commerciality for the 36 MW NWPP-1, making it the third WESC to be declared commercially feasible. Construction of NWPP-1 started in December 2013 and was completed in the first half of 2015.

On June 16, 2015, the DOE released the COE for FIT Eligibility (COE-FIT), endorsing the official start of commercial operation to be June 10, 2015. On August 17, 2015, the ERC approved PWEI's COC for NWPP-1. This confirms the commercial operations date of the wind farm to be June 10, 2015.

The annual total energy exported to the grid were 80.80 GWh, 91.35 GWh and 80.45 GWh in 2022, 2021, and 2020, respectively.

On May 13, 2020, the DOE formally awarded to PetroWind the Certificate of Confirmation of Commerciality (COCOC) for the planned 14-MW Nabas-2 Wind Power Project (NWPP-2). This signifies that NWPP-2 has been approved for construction as being commercially feasible.

In February 17, 2021, the DENR-EMB Region 6 issued the amended Environmental Compliance Certificate (ECC) to PetroWind for NWPP-2, while the Forest Land Use Agreement (FLAg) has been signed by the DENR Central Office in January 04, 2022.

On June 24, 2022, PWEI's NWPP-2 was formally announced as the winning bidder for the 20-MW Visayas wind allocation of the DOE's Green Energy Auction Program (GEAP), for a 20-year offtake term. On September 28, 2022, the DOE issued to PWEI its Certificate of Award for the GEAP wind allocation.

PWEI awarded to VESTAS the WTG Supply, Supervision, and Services Agreements on December 13, 2022 and VESTAS is set to deliver the six (6) NWPP-2 WTGs by the last week of July, 2023. On the other hand, PWEI also awarded and issued the Notice to Proceed (NTP) to EEI Corporation the contract for the Main Balance of Plant (BoP) for the Civil, Electrical (Substation and Switching Station, and Electrical Feeder Lines), including WTG Electro-Mechanical Works installation. Further, the Special Agreement for Protected Areas (SAPA) was officially signed by DENR in early-January 2023. It is the tenurial instrument that gives authority to PWEI to develop NWPP-2 in the approved area for at least 25 years.

San Vicente Wind Hybrid Power Project (SVWHPP)

Wind Energy Service Contract (WESC) No. 2017-09-118

On November 11, 2019, the DOE officially awarded to PetroGreen the San Vicente, Palawan WESC. The WESC, effective October 9, 2019, vests PetroGreen with the rights and responsibilities to harness wind energy and develop and operate the corresponding renewable energy facility in the area. The proposed project is situated in the municipality of San Vicente, Palawan, approximately 130 km north of Puerto Princesa.

Activities for the meteorological mast installation program for the San Vicente Wind Hybrid Power Project (SVWHPP) have been put on-hold due to COVID-19-related travel restrictions. Nonetheless, PGEC has secured on May 07, 2020 a Certificate of Non-Coverage (CNC) from the Department of Environment and Natural Resources (DENR) for the mast installation. PGEC also secured a Special Land Use Permit (SLUP) from the DENR on March 09, 2021 for the mast installation in San Vicente.

In December 2020, PGEC's contractor was mobilized to San Vicente, Palawan to carry out the installation works for the 60-meter meteorological mast to be used for the wind measurement campaign of the SVWHPP. The said mast was commissioned and turned-over to PGEC in July, 2021. Since July 2021 up to present, PGEC is continuing with the wind measurement campaign for the SVWHPP to assess the long-term wind resource to support a potential wind-hybrid power project in San Vicente.

(e) Offshore Wind

Northern Mindoro Offshore Wind Power Project

Northern Luzon Offshore Wind Power Project

East Panay Offshore Wind Power Project

In 2021, PGEC secured three (3) new Wind Energy Service Contracts (WESC) from the DOE covering three (3) offshore wind blocks, namely 1) Northern Luzon Offshore Wind Power Project (located offshore Ilocos Norte), 2) Northern Mindoro Offshore Wind Power Project (located offshore Occidental Mindoro), and 3) Easy Panay Offshore Wind Power Project (located offshore Iloilo). These projects will be developed by PGEC alongside Danish energy firm Copenhagen Energy A/S (CE) through new Special Purpose Vehicles named BuhaWind Energy Northern Luzon Corporation, Buhawind Energy Northern Mindoro Corporation and Buhawind Energy East Panay Corporation, respectively.

On December 28, 2021, the DOE issued to PGEC its formal endorsements for NGCP's conduct of the System Impact Studies (SIS) for the three (3) offshore wind blocks. The early issuance will help both DOE and NGCP to plan their grid improvements to accommodate large-scale capacities from these offshore wind projects. PGEC also secured DOE Endorsement to Local Government Units / National Government Agencies for the Northern Luzon project in January 2022.

Throughout 2022, PGEC and CE proceeded with several feasibility studies for the three (3) offshore wind blocks, namely 1) desktop wind and met-ocean resource studies, 2) power market study, and 3) desktop site characterization studies in preparation for detailed geophysical and geotechnical studies.

Specifically for the Northern Luzon block, PGEC and CE commenced with additional pre-development studies, namely 1) initial environmental pre-scoping study, 2) SIS application with NGCP, and 3) initial discussions with contractors for onsite wind measurement campaign.

#### **Products**

The group's main products are revenues from the electricity sales from renewable energy and crude oil production.

Electricity sales contribute 66.48% of the total revenues as of December 31, 2022. These are currently generated from MGPP-1, MGPP-2, TSPP-1 and TSPP-2.

Oil revenues are derived from PERC's share of producing offshore oil fields in Gabon, West Africa, which contributes 28.46% of the total revenues as of December 31, 2022.

#### **Distribution Method**

# **Electricity Sales**

For Maibarara Geothermal Power Plant (MGPP) Unit 1 (20 MW) and MGPP Unit 2 (12 MW) which started commercial operations on February 8, 2014 and April 30, 2018, respectively, all the energy exported is sold to ACEN Corporation (formerly PHINMA Energy Corporation), a retail electricity supplier (RES), through an electricity supply agreement (ESA).

For the 50 MWdc Tarlac Solar Power Project (TSPP) which started its commercial operations on February 10, 2016 and qualified for the Fee-in-Tariff (FIT) scheme, all energy is exported to the grid and is distributed to all end-users who are connected to the grid. The National Transmission Corp. (TransCo), as the FIT administrator, facilitates the payments to FIT-eligible plants, such as TSPP.

#### Crude oil

The Consortium entered into a crude sales agreement with Glencore Energy UK Ltd. where a single buyer is committed to buy based on a pricing scheme that is benchmarked on Dated Brent. Dated Brent represents the value of physical crude oil trading for prompt delivery in the open spot market. With this type of agreement, the Consortium will be assured of its crude oil being purchased at a fixed pricing scheme.

Physical transfer of the oil was effected at the offshore production site from the Floating Production Storage and Offloading Vessel (FPSO) to the buyer's oil tanker. The FPSO was replaced by the FSO in October 2022, carrying out similar functions as the FPSO.

#### Competition

In the Company's RE business, there is a risk that bigger power producers, particularly those that operate coal power plants, may command lower prices and thus be preferred by potential offtakers over the electricity generation from power generating assets of the Company. To mitigate this risk, long-term contracts have been and will be secured for its RE power projects. MGI has secured a long-term Electricity Supply Agreement with PHINMA, now ACEN Corporation ensuring stable and predictable cash flows for the 20-year duration of the agreement. As for the TSPP-1 and NWPP-1, FIT rates of P8.69/kWh and P7.40/kWh, respectively, have been secured from the DOE, with the approval of the Energy Regulatory Commission (ERC).

For the local oil industry, industry, companies form a consortium to explore certain areas due to high cost of exploration. Competition arises when 2 or more parties bid for a single block offered by the government and have to come up with the best program for exploration. Oil companies with local presence in the Philippines include: The Philodrill Corporation, ACEN Corporation formerly, PHINMA Energy, Forum Energy Philippines Corporation, PXP Energy Corporation, among others. The Company formed consortiums with these companies in some Philippine service contracts.

#### Sources and Availability of Raw Materials and Names of Principal Suppliers

The Company is not into manufacturing and has no need for raw materials for its business.

# Dependence on a single customer or few customers

For the MGPP-1 and MGPP-2, Electricity Supply Agreements (ESAs) were signed with PHINMA, now ACEN Corporation for a period of 20 years, wherein it will buy all of the energy exported for a fixed agreed price, re-priced every 5 years. These

ESAs were later on amended in August 23, 2019 effecting, among others, the extension of the electricity supply period for both plants until June 25, 2039.

For the TSPP-1, consequent to the issuance of FIT COC in its favor, PSC entered into a REPA with the TransCo on April 6, 2016. Under the REPA, TransCo shall pay the FIT Rate for all metered generation of PSC-TSPP1 for a period of twenty (20) years from start of Commercial Operations.

On December 22, 2022, a Power Supply Agreement was signed between PetroSolar and SN Aboitiz Power-Magat, Inc. (SNAP-MI). Therein, PetroSolar agreed to supply and sell all power generated by TSPP2 to SNAP-MI, on an energy-based and "as available" basis, from December 26, 2022 until December 25, 2023.

For the oil liftings, these are sold to a single buyer, Glencore Energy UK Ltd.

#### Transaction with and/or Dependence on Related Parties

Please see "Item 12" for discussion on Related Party transactions.

# Summary of principal terms and expiration dates of all patents, trademarks, copy rights, licenses, franchises, concessions and royalty agreements

Aside from the Petroleum Properties and Renewable Energy Service Contracts discussed, there are no other patents, trademarks, copyrights, licenses, franchises, concessions, and royalty agreements entered into by the Group as of December 31, 2022 and 2021.

# **Need for Government approvals of Principal Products**

Oil industry in the Philippines is regulated by the policies and rules and regulations provided by government agencies like the Departments of Energy (DOE), Finance and Environment and Natural Resources. Moreover, generation and sale of electricity need prior approval from the Energy Regulatory Commission (ERC).

Effect of existing or probable governmental regulations and Costs and Effects of Compliance with Environmental Laws For the Renewable Energy Projects, the Company conducted extensive studies to determine the environmental impact and possible mitigating actions to reduce, if not, eliminate potential threats to the environment connected with the power plant operations. In all the power plant sites, active coordination and consultation with local government units and other stakeholders are also being carefully observed.

For MGPP, the Environmental Compliance Certificate (ECC) was issued on August 10, 2010. For TSPP, the ECC issued by the DENR-EMB Region III on August 4, 2015 as amended June 13, 2018 prompting the commencement of ground works on the solar park site and project development. For PWEI, the ECC for the 50 MW NWPP-1 was released by the DENR Region 6 office in June 2012 as amended on 29 March 2021.

The ECCs, being a planning tool guides the respective sites through the Pollution Control Officers (PCOs) in complying with the related environmental rules and regulations. Each power plant religiously implements its respective Environmental Management System to further improve and go beyond compliance in support of the sustainable development goals of the country. Thus, compliance with governmental regulations is embedded in the operations of all the RE projects.

#### Amount spent on research and development activities

- A. Renewable Energy Research and Development
  As of December 31, 2021, the group has Deferred development costs amounting to ₱74.12 million representing costs incurred for the prospective solar and wind power projects.
- B. Oil Exploration and development bulk of the additions to the Wells and Platforms Account (Note 11 of the Consolidated AFS) pertains to PERC's share in the drilling program.

# **Total Number of Employees and Number of Full-Time Employees**

As of December 31, 2022, there were 155 regular of the Group. The Group may hire employees in the next twelve (12) months due to increased volume of business, specifically for its renewable energy business.

Below is the break-down of regular employees of PERC and its subsidiaries

PetroEnergy	16
PetroGreen	31
Maibarara	80

PetroSolar	9
PetroWind	19
Total Employees	155

#### **Risk Factors**

#### Risks Relating to Gabon and the Philippines

Political, Economic and Legal Risks in the Philippines

The Philippines has, from time to time, experienced military unrest, mass demonstrations, and similar occurrences, which have led to political instability. The country has also experienced periods of slow growth, high inflation and significant depreciation of the Peso. The regional economic crisis which started in 1997 negatively affected the Philippine economy resulting in the depreciation of the Peso, higher interest rates, increased unemployment, greater volatility and lower value of the stock market, lower credit rating of the country and the reduction of the country's foreign currency reserves. There has also been growing concerns about the unrestrained judicial intervention in major infrastructure project of the government.

There is no assurance that the political environment in the Philippines will be stable and that current or future governments will adopt economic policies conducive to sustained economic growth.

Continuous and peaceful operations in the project areas are dependent on the Company's good relationships with the host local government units. Presently, the Company's renewable energy projects are located in three provinces: Batangas for its geothermal energy project; Tarlac, for its solar power project; and Aklan for the wind energy project. Currently, a new solar service contract has been secured in Puerto Princesa City. The local governments in these areas—from the provincial, municipal and barangay levels, including the Palawan Council for Sustainable Development (PCSD)—are supportive of these projects. Local government endorsements and resolutions have therefore not been a problem in these areas. The Companys's oil projects, on the other hand are located in Palawan and Visayas. Since these are oil exploration projects, getting local government support have been challenging.

To ensure that host local government units give their support and to mitigate the risk of their withdrawal of support of the Company's projects, the Company invests in corporate social responsibility projects (CSR). These CSR projects are geared towards providing long term and sustainable development to the communities within the host local government units, particularly in the areas of health, education, and livelihood.

# Political, Economic and Legal Risks in Gabon

Despite its internal problems, the State of Gabon is said to be politically stable by African standards. Gabon was led by President Omar Bongo, the continent's second longest-serving head of state, who has been in power since 1967 until his death in 2009. Through an election held soon after, his son, Ali-Ben Bongo Ondimba, succeeded him as President. Its political stability and ample natural resources have helped make Gabon a wealthy nation compared to the rest of Sub-Saharan Africa. It must be noted however that Gabon's wealth is not distributed equitably, and almost half of the population lives below the poverty line.

Gabon held a presidential election in August 2016, and the change in administration also introduced new fiscal terms that could likewise change and negatively impact the Company's business. A new Hydrocarbon Law, which took effect since 2014, introduces new fiscal terms for all upstream operators – which include increased government shares and royalties, decreased cost recovery, and the imposition of 35.0% income tax on profit oil – all of which would significantly work in favor of the Gabonese Government. The Consortium was, however, able to secure favorable concessions from the Gabonese Government, like the non-imposition of the 35% income tax on profit oil, which has now been permanently lifted for all upstream oil operators.

The oil industry is the key to Gabon's economy although the government is trying to distance itself from oil dependence and focus on non-oil businesses such as forestry products due to concerns over the life of the oil reserves.

The general political situation in and the state of economy of Gabon may thus influence the growth and profitability of the Company. Any future political or economic instability in Gabon may have a negative effect on the financial results of the Company.

Furthermore, the continuity of the Gabon Operations is dependent on the validity of the permits and licenses issued the Gabon Consortium. A stable regulatory environment that would allow unhampered operations in Gabon is crucial to the Company's continuous profitability.

#### Technical Risk

The petroleum exploration industry is a high risk, capital intensive and highly speculative industry. Risks in upstream petroleum exploration include 1) prospectivity of the concession area in terms if actually finding oil in commercial quantity, 2) varying oil prices and project economics, 3) joint venture structuring and key personnel management, among others. Finding oil in commercial quantity is highly dependent on appropriate geologic conditions for oil to accumulate, and be able to be extracted by drilling. Once commercial oil is found, one has to make capital expenditures in terms of field appraisal (determining the extent of the reserves) for proper field development. The Company mitigates this high degree of technical risk through the use of advanced and sophisticated tools, engagement of experienced consultants, and constant intensive discussion and information-sharing with joint venture partners.

From late 2016 onwards, much of the discussions of the Consortium have been over the economic life of the Etame Marin complex. To date, the Consortium believes that it has already recovered 50.00% of the estimated ultimate recoverable reserves, which means that production from the Gamba sand reservoir may soon start to decline as a natural consequence. The planned future drillings in the area are mostly from the deeper Dentale sands. These sands are not as well characterized as the Gamba, thus, putting uncertainty in its production. Two (2) wells are currently producing from these sands.

Moreover, there is not much area to produce the Gamba from within the Etame Marin Permit as some acreage has been relinquished to the government in 2012. There is also the current issue on production of sour gas (hydrogen sulfide gas) within the Gamba sands in the northern Ebouri production sector. Souring usually happens when extraction of oil has already reached deeper in the reservoir.

Souring of wells is a concern which may extend further to the other production fields as extraction continues. Currently, all wells that turned sour are kept shut since the facilities are not designed to handle the corrosive oil. Production from these sour wells may be realized either through installation of processing platforms or re-installation of sour-resistant pipes at the surface facilities. Both options entail high costs.

These risks are key considerations for the Consortium's on-going studies and discussions for the Integrated Field Development Plan (IFDP) for the remainder of the field life. The IFDP aims to 1) augment long-term production by strategic drilling program/s to near-field areas and deeper targets, 2) address the risk of souring by evaluating options for crude sweetening, and 3) optimize the crude handling capacity for more profitable crude sales.

#### Operational Risk

The production of crude oil may involve many risks such as breakdown of equipment, unexpected levels of output or efficiency, natural disasters, and the need to comply with further directions of the relevant government authority. Moreover, like most oil discovery areas, there are concerns over how long these reserves will last. Any of the foregoing circumstances could significantly reduce revenues or increase the cost of operating the contract area.

As the field matures, the existing wells age and become more prone to mechanical fatigue and failures. In case these wells fail, the Consortium conducts workover operations on these wells to repair these damages and restore lost crude production. These are budgeted and conducted at regular year intervals in anticipation of potential or unexpected failures for the existing wells.

The Consortium entered into a crude sales agreement with Glencore Energy UK Ltd. where a single buyer is committed to buy based on a pricing scheme that is benched mark on Dated Brent. With this type of agreement, the Consortium will be assured of its crude oil being purchased at a fixed pricing scheme. Aside from this, the Consortium also plans to balance its operating expenses and to increase oil production to ensure that revenues do not drop drastically as a result of low oil prices.

The Consortium is currently examining the most optimal drilling program to ensure maximum recoverable oil, while ensuring positive returns for the consortium members. This includes an optimal drilling program in which the Consortium could further extract as much of the Gamba and Dentale reservoirs and address the sour oil from the affected wells while keeping capital expenditures and operating expenses at manageable levels to hope for positive returns. These are all heavily dependent on the global oil price trends.

An equally crucial aspect of the IFDP is the efficiency of the storage and offtake facilities for the produced crude oil from the Etame Marin field. The current FPSO contract with BW Offshore will expire in September 2022, with the current vessel, Petroleo Nautipa having been operating at the field since first oil in 2002. With an aging vessel only capable of handling ~700,000 bbls of crude and suffering various downtimes resulting to curtailed production, the Consortium is looking to replace the Petroleo Nautipa FPSO with a new vessel, which is capable of handling ~1.1 MMbbls of crude. This switch to a new vessel will help to ensure that the field is able to handle and export more crude, while also lessening fewer vessel-related downtimes and assuring unhampered production for the consortium's upcoming drilling campaigns.

#### Risk of Venturing into Renewable Energy Projects

The following risks on the Group's ventures in geothermal, wind and solar energy developments may have significant effect in the Group's business, financial condition, and results of operations:

- Offtake risks or market risks;
- Breakdown or failure of power generation equipment, steam supply equipment, transmission lines, pipelines or other necessary equipment or processes, leading to unplanned outages and other operational issues;
- Flaws in the design of equipment or in the construction of an electric generation or steam supply plant;
- Problems with the quality and quantity of geothermal, wind, and solar resources;
- Material changes in law or in governmental permit requirements;
- · Operator error;
- Performance below expected levels of output or efficiency;
- Labor disputes, work stoppages, and other industrial actions by employees affecting the projects directly;
- Pollution or environmental contamination affecting the operation of the plants;
- Planned and unplanned power outages due to maintenance, expansion and refurbishment;
- The inability to obtain required governmental permits and approvals including the FIT allocation;
- Opposition from local communities and special interest groups;
- Social unrest and terrorism;
- Engineering and environmental problems;
- Construction and operational delays, or unanticipated cost overruns;
- Force majeure and other catastrophic events such as fires, explosions, earthquakes, floods and acts of terrorism and war
  that could result in forced outages, personal injury, loss of life, severe damage or destruction of a plants and suspension
  of operations;
- Grid failure and
- Denial of Land Conversion Application with the Department of Agrarian Reform.

The group cannot assure that future occurrences of any of the events listed above or any other events of a similar or dissimilar nature would not significantly decrease or eliminate the expected revenues from any of its power or steam generating assets, or significantly increase the costs of operating any such assets.

The Group avoids or mitigates the operational risks through proper maintenance of machinery and equipment and by making sure that Operations and Maintenance (O&M) contracts with competent third-party service providers are always active and effective. The Group also ensures that the operating units would hire competent personnel. Design flaws are addressed by professional indemnity insurances that could cover losses from the same. Constant communication with regulators and maintenance of good relations with them help in planning ahead for any potential change in regulations or regulatory requirements. For the social aspects of the projects, the Group maintains a good Corporate Social Responsibility Program, with focus on health, education and livelihood programs, thus helping in achieving host community acceptance, and reduction of social unrest and terrorism. The Group also ensures that the operating units are adequately covered by sabotage and terrorism insurance policies.

#### Foreign Currency Risk

A portion of the Company's revenues are denominated in U.S. Dollars. However, the obligation and expenses of the local areas which do not contribute revenues to the Company are denominated in U.S. Dollars. In addition, a substantial portion of the Company's future capital expenditures in Gabon are denominated in currencies other than the Peso. During the last decade, the Philippine economy has from time to time experienced instances of devaluation of the Peso and limited availability of foreign exchange. Recurrence of these conditions may adversely affect the financial condition and results of operations of the Company. The Company does not normally hedge its foreign currency exposures as it believes that it has sufficient revenues in U.S. Dollar and/or Philippine Peso, as the case may be, to answer for corresponding obligations.

#### Equity Partnership Risk

The Company has been participating in various oil exploration and development activities in Gabon and the Philippines with other parties. The Company is currently engaged in a production sharing contract with an equity share of 2.525% covering the Etame discovery block in the Atlantic shelf along with its Gabon Consortium partners. Such equity partnership requires the sharing in costs and revenues from the sale of the Etame crude oil. This situation may involve special risks associated with the possibility that the equity partner (i) may have economic or business interests or goals that are inconsistent with those of the Company; (ii) take actions contrary to the interests of the Company; (iii) be unable or unwilling to fulfill its obligations under the production sharing contract or sales contract; or (iv) experience financial difficulties. These conflicts may adversely affect the Company's operations. To date, the Company has not experienced any significant problems with respect to its equity partners.

In the Philippines, the Company, through its subsidiary, PetroGreen, partnered with different foreign and local companies. For MGI, the Company (65.00% through PetroGreen) partnered with PHINMA (25.00%) (PHINMA was acquired by the AC Energy, Inc. and has been renamed to ACEN Corporation or "ACEN") and PNOC RC (10.00%); in PWEI, the Company (40.00% through PetroGreen) partnered with EEIPC (20.00%) and CapAsia ASEAN Wind Holdings Cooperatief U.A. (40.00%) (CapAsia was later acquired by BCPG Public Company Ltd. And renamed to BCPC Wind Cooperatief U.A.); and for PSC, the Company(56.00%) partnered with EEIPC (44.00%).

In September 2022, PetroGreen, PetroEnergy and Kyuden Internation Corporation (Kyuden), a wholly-owned subsidiary of Japan's Kyushu Electric Power Co., Inc., executed the Subscription Agreement and Shareholders' Agreement. Pursuant to the said documents, PGEC issued 712,251,720 shares in two tranches in favor of Kyuden equivalent to 25% ownership interest in PetroGreen..

This situation may involve special risks associated with the possibility that the equity partner (i) may have economic or business interests or goals that are inconsistent with those of the Company; (ii) take actions contrary to the interests of the Company; (iii) be unable or unwilling to fulfill its obligations under its offtake contracts; or (iv) experience financial difficulties. These conflicts may adversely affect the Company's operations. Further to these, the Company continues to evaluate joint venture or partnership opportunities.

Cooperation among the joint venture and consortium partners on business decisions is crucial to the sound operation and financial success of these joint venture companies. Although the Company believes it maintains good relationships with its partners, there is no assurance that these relationships will be sustained in the future or that problems will not develop. For example, the Company's joint venture partners may be unable or unwilling to fulfill their obligations, take actions contrary to its policies or objectives, or may experience financial difficulties. If any of these events occur, the businesses of these joint ventures could be severely disrupted, which could have a material adverse effect on PERC's business, financial condition and results of operations.

In order to avoid or mitigate these risks, PERC employs care and prudence in its partner selection. The backgrounds of would be partners are heavily scrutinized; attention is given in knowing the personalities behind the potential partners, their culture, and their industry reputation. The shareholders' agreements or joint venture agreements contain penalty provisions in case a partner refuses or fails to fulfill its obligations. There are likewise exit mechanisms that could be utilized in case the relations among partners become sour.

# Risks Relating to Change in Regulations

The Group is compliant with the laws, rules and regulations in the Philippines and Gabon that enable it to legally operate or participate in the energy projects it has invested in. In the same manner, the relevant permits, endorsements, clearances applicable to the respective energy projects which the Group has invested in have either been secured or are currently being processed. These permits are based on present rules, regulations and laws of the Philippines and Gabon. There is a risk that the Philippines and Gabon will change any rule, regulation and law that may affect the Group's and its projects' existing permits. To mitigate this risk, the Group constantly monitors the policy direction of both the governments of the Philippines and Gabon in order to anticipate any change in regulation that may affect the Group and its projects.

# Risks relating to the Environment

The Group's projects involve energy exploration, development and utilization, which entail putting up of infrastructure, erection and installation of equipment and facilities, extraction and utilization of natural resources—all of which may involve temporary disturbances to the environment. To minimize and mitigate the risks involved in these temporary disturbances, the Group ensures that environmental risks (such as erosion and siltation) have been considered during the planning stage of the construction activities and thus the necessary mitigating measures and plans have been incorporated in the projects' environmental management plan. In the case of the NWPP, the PWEI installed slope protection measures to prevent erosion and degeneration of the land.

#### Risk from Natural Calamities

The Philippines is prone to natural calamities such as typhoons, floods, volcanic eruptions, earthquakes, mudslides, and droughts, and thus, the Company's operations and those of its subsidiaries and affiliates may be disrupted by the occurrence of such natural calamities, and could thereby materially and adversely affect the Company's and its subsidiaries' and affiliate's ability to generate revenues. There is no assurance that the insurance coverage maintained by the Company and its subsidiaries and affiliates would adequately compensate them for all damages and economic losses resulting from natural calamities including possible business interruptions. To mitigate this, insurance policies are regularly reviewed and updated

as are necessary in accordance with industry standards. Furthermore, the Company and its subsidiaries and affiliates formulated emergency preparedness plans in order to lessen the impact of natural calamities to their respective operations.

# Risk from the COVID-19 and Similar Pandemic

Manpower for operations may be affected due to state-imposed self-quarantine, partial lockdown, and curfew. To address this, the Company has devised an alternative working arrangement of work-from-home and skeletal workforce scheme for its employees. Business support units were equipped with appropriate protocols and digital tools to be able to support the operations unit and ensure unhampered business operations. Due to travel restrictions, scheduled power plant maintenance by third-party foreign suppliers may also be affected. In preparation for this, the Company has communicated with its Operations and Maintenance (O&M) providers to strengthen its remote support and provide contingencies. PERC has also ensured that the insurance coverage maintained for the Company, its subsidiaries and affiliates, would adequately compensate for any business interruptions. In addition, there is also the risk relating to compliance with regulatory permits and submissions due to changes in work schedule both in public and private sectors. As a response, PERC regularly monitors the advisories from relevant Government agencies to ensure that requirements are submitted on time.

# Financial Risk Management Objectives and Policies

The Group's principal financial instruments include cash and cash equivalents, financial assets at FVTPL, receivables, restricted cash, loans payable, accounts payable, accrued expenses and dividends payable. The main purpose of these financial instruments is to fund the Group's working capital requirements.

The Group manages and maintains its own portfolio of financial instruments in order to fund its own operations and capital expenditures. Inherent in using these financial instruments are the following risks on liquidity, market and credit.

Please refer to the 2022 Consolidated AFS, Note 27 for the discussion of main financial risks arising from the Group's financial instruments.

#### **Capital Management**

The primary objective of the Group's capital management is to ensure that it maintains a strong credit rating and healthy capital ratios in order to support its business and maximize shareholders' value.

The Group manages its capital structure and makes adjustments to it, in light of changes in economic conditions. To maintain or adjust the capital structure, the Group may increase its debt from creditors, adjust the dividend payment to shareholders or issue new shares.

Based on the Group's assessment, the capital management objectives were met in 2022 and 2021.

Please refer to the 2022 Consolidated AFS, Note 20 for the discussion the Group's Capital Management.

#### **Item 2 - Properties**

The principal properties of the Group consist of various oil areas located in the Philippines and in Gabon, and renewable energy service contracts. Please refer to the "Business of the Issuer" for the details of the Production Sharing Contract in Gabon and Service Contracts in the Philippines.

Also, PERC owns a 714-square meter office unit located at 7th Floor, JMT Building, ADB Avenue, Ortigas Center, Pasig City. The title of the Company over the property is clean and free from any lien and encumbrance.

On April 24, 2023, PERC entered into a Share Purchase Agreement with EEIPC for the purchase of the latter's entire shareholdings in PWEI, PGEC and PSC.

# **Item 3 - Legal Proceedings**

MGI has outstanding input VAT claims for refund with the BIR, Court of Tax Appeals (CTA) and Supreme Court (SC). As of December 31, 2021 and 2021, the outstanding input VAT claims which are still pending with the CTA and SC amounted to ₱ 123.74 million and ₱126.96 million, respectively.

Aside from the discussions above, The Group is neither a party to, nor is involved in, any litigation that affects or will affect its interests. It has neither any knowledge of any litigation, present or contemplated, against the Company.

There are no other pending legal proceedings to which the Group is a party or which any of its property is subject to.

<u>Item 4 - Submission of Matters to a Vote of Security Holders</u>

There were no matters that were submitted to a vote of security holders during the fourth quarter of the fiscal year covered by this report.

### PART II - OPERATIONAL AND FINANCIAL INFORMATION

### Item 5 - Market for Registrant's Common Equity and Related Stockholder Matters

### A) Market Price of and Dividends on Registrant's Common Equity and Related Stockholder Matters

### 1. Market Information

Stock Market Price and Dividend on Registrant's Common Equity (last 2 years)

D (1)	1st Q	uarter	2nd Q	uarter	3rd Q	uarter	4th Qu	ıarter	1st Quarter
Particulars	2022	2021	2022	2021	2022	2021	2022	2021	2023
Par value	Php1.00								
High	Php5.23	Php4.14	Php5.49	Php3.25	Php5.40	Php4.13	Php4.90	Php4.47	Php4.86
Low	Php3.90	Php3.50	Php4.53	Php3.64	Php4.40	Php3.91	Php4.35	Php3.90	Php4.13
Volume	4.954MM	7.476MM	6.823MM	3.575MM	2.834MM	4.453MM	.551MM	4.703MM	1.188MM

### 2. Holders

As of May 31, 2023 the Company has 1,986 stockholders.

Hereunder is the list of the top 20 Stockholders (as of May 31, 2023):

STOCKHOLDERS	SHARES	PERCENTAGE
1. PCD Nominee Corporation (Filipino)	526,835,732	92.64%
2. House of Investment, Inc.	21,805,861	3.83%
3. Pan Malayan Management and Investment Corp.	5,377,079	0.95%
6. Hydee Management & Resource Corporation	1,880,779	0.33%
5. Baguyo, Dennis	1,698,888	0.30%
6. PCD Nominee Corp (NF)	1,165,538	0.20%
7. Yan, Lucio	355,468	0.06%
8. Ong Pac, Sally C.	327,030	0.06%
9. R. P. Land Development Corp.	309,078	0.05%
10. Tan, Juanita Uy	300,781	0.05%
11. David Go Securities Corporation	277,949	0.05%
12. Ley, Fely	266,600	0.05%
13. Chen Hua Bi	266,599	0.05%
14. Mendoza, Alberto &/or Jeanie C.	251,492	0.04%
15. Phil. Asia Equity Sec., Inc. U-055	159,959	0.03%
16. Orientrade Securities, Inc.	121,500	0.02%
17. Uy-tioco, George	106,640	0.02%
18. Roque Jr., Gonzalo	90,234	0.02%
19. Chan, Juanito &/or Susana Co	88,865	0.02%
20. EBC Securities Corporation	73,405	0.01%
Sub-Total	561,759,477	98.78%
Others	6,952,365	1.22%
Total	568,711,842	100.00%

### Minimum Public Ownership

The Company is compliant with the required Minimum Public Ownership of at least 10% of the total issued and outstanding capital stock, as mandated by Section 3, Article XVIII of the Continuing Listing Requirements of the Listing and Disclosure Rules. As of May 31, 2023, the Company's public float was 38.03%.

### 3. Dividends

In accordance with the Corporation Code of the Philippines, the Company intends to declare dividends (either in cash or stock or both) in the future. The shareholders of the Company are entitled to receive a proportionate share in cash dividends that may be declared by the Board of Directors out of surplus profits derived from the Company's operations. The same right exists with respect to a stock dividend, the declaration of which is subject to the approval of stockholders representing at least two-thirds (2/3) of the outstanding shares entitled to vote. The amount will depend on the Company's profits and its capital expenditure and investment requirements at the relevant time.

### Dividend declaration in two (2) most recent years

Data of Daalassatiass	Dividends per Share		D D-4-	D D-4-
Date of Declaration	Cash	Stock	Record Date	Payment Date
July 26, 2018	5%		August 24, 2018	September 20, 2018
July 29, 2022	5%		August 15, 2022	September 8 2022

### 4. Recent Sale of Unregistered Securities

There was no sale of unregistered securities for the past three years.

### B) Description of Registrant's Securities

### 1. Common Stock

The details of the Company's capital stock are as follows:

	No. of shares	Amount
Authorized - 700 million shares at P1.00 par value		
Issued and outstanding	568,711,842	P568,711,842

- 2. Debt Securities Not Applicable
- 3. Stock Options Not Applicable
- 4. Securities Subject to Redemption call Not Applicable
- 5. Warrants Not applicable
- 6. Market Information for Securities Other than Common Equity Not Applicable
- 7. Other Securities Not Applicable

### Item 6 - Management's Discussion and Analysis or Plan of Operation

### 1. Management's Discussion and Analysis (Amounts are in Philippine Peso (P))

### a. Consolidated Financial Position (As of December 31, 2022 and 2021)

	As of December	· 31 (Audited)		% in	
	2022	2021	% Change	Total Assets	
ASSETS					
Cash and cash equivalents	P1,677,231,584	P1,241,762,101	35.07%	9.97%	
Short term investments	946,044,355	· · · · · · -	100.00%	5.62%	
Restricted cash	2,063,387,986	572,177,609	260.62%	12.27%	
Receivables	452,192,649	392,663,453	15.16%	2.69%	
Financial assets at fair value through					
profit and loss (FVTPL)	7,540,090	7,587,228	-0.62%	0.04%	
Crude oil inventory	14,437,192	12,616,676	14.43%	0.09%	
Contract Assets - current portion	21,949,016	1,229,543	1685.14%	0.13%	
Other current assets	165,279,803	184,156,623	-10.25%	0.98%	
Property and equipment-net	8,196,897,057	7,985,044,039	2.65%	48.73%	
Deferred oil exploration cost	311,883,011	115,806,924	169.31%	1.85%	
Contract assets	274,409,474	221,008,579	24.16%	1.63%	
Investment in a joint venture	1,877,522,983	1,734,947,347	8.22%	11.16%	
Right of use of asset	342,614,655	363,245,358	-5.68%	2.04%	
Deferred tax assets-net	10,927,929	12,460,267	-12.30%	0.06%	
Investment properties-net	1,611,533	1,611,533	0.00%	0.01%	
Other noncurrent assets	455,882,782	368,875,996	23.59%	2.71%	
TOTAL ASSETS	P16,819,812,099	P13,215,193,276	27.28%	100.00%	
LIABILITIES AND EQUITY					
Accounts payable and accrued					
expenses	551,463,206	375,051,290	47.04%	3.28%	
Current portion of loans payable	947,144,643	827,882,504	14.41%	5.63%	
Lease liabilities-current	22,734,502	6,813,561	233.67%	0.14%	
Income tax payable	5,995,154	19,775,675	-69.68%	0.04%	
Loans payable - net of current portion	2,530,784,409	3,234,642,692	-21.76%	15.05%	
Lease liabilities - net of current portion	306,059,838	326,015,305	-6.12%	1.82%	
Asset retirement obligation	66,230,330	92,810,843	-28.64%	0.39%	
Other noncurrent liability	12,077,639	18,386,746	-34.31%	0.07%	
TOTAL LIABILITIES	4,442,489,721	4,901,378,616	-9.36%	26.41%	
EQUITY					
Attributable to equity holders of the					
Parent Company	6,763,246,278	5,577,277,173	21.26%	40.21%	
Non-controlling interest	3,963,021,100	2,736,537,487	44.82%	23.56%	
Deposit for future stock subscription	1,651,055,000	-	100.00%	9.82%	
TOTAL EQUITY	12,377,322,378	8,313,814,660	48.88%	73.59%	
TOTAL LIABILITIES AND EQUITY	P16,819,812,099	P13,215,193,276	27.28%	100.00%	

**Total assets** amounted to P16.819 billion and P13.215 billion as of December 31, 2022 and December 31, 2021, respectively. Book value is at P11.89/share from P9.81/share.

Cash and cash equivalents consist of cash on hand, cash in banks and money market placements with original maturities of not more than three months. The 35.07% net increase from P1.242 billion as of December 31, 2021 to P1.677 billion as of December 31, 2022 is mainly due to the proceeds from issuance of shares to Kyuden International Corporation (KIC).

Short term investments with maturities of more than three months and **Restricted cash** accounts likewise increased as a result of the investments of KIC. Bulk of the restricted cash pertains to the deposit for future stock subscription still under the escrow account as of December 31, 2022.

The **Receivables** account mainly consists of receivables from electricity sales and lifting/sales of crude oil revenue. The 15.16% increase is mainly due to higher outstanding receivables from electricity sales at the end of the year.

**Financial assets at fair value through profit and loss (FVPL)** amounted to P7.540 million and P7.587 million as of December 31, 2022 and 2021, respectively. The market prices of the portfolio are maintained leaving only minimal change in the account.

Crude oil inventory increased due to revaluation at a higher price of barrels left unsold during the period.

**Contract Assets** – **current and non-current portion** pertains to PSC's receivable from TransCo, pertaining to FIT arrears, which is currently recorded at net present value since this will be collected over five (5) years. PSC's collection started this year 2022. The increase is mainly due to additional set-up of the FIT arrears adjustment for the TSPP1 for the period.

**Other current assets** consist of supplies inventory, prepaid expenses, and other current assets. The bulk of the net decrease of 10.25% is mainly due to the withdrawal of SRO funds under escrow account. On April 18, 2022, the remaining SRO funds were withdrawn from the escrow account for the purpose of loan principal and interest payment.

**Property, plant and equipment (PPE)** amounted to P8.197 billion and P7.985 billion as of December 31, 2022 and December 31, 2021, respectively. The 2.65% net increase is mainly due to the following:

- •additional 4 new wells in the Gabon Etame Field;
- •net impairment reversal of the oil assets (refer to Note 11 and 12 of the Consolidated AFS)

**Deferred oil exploration cost** increased by 169.31% due to Etame Reconfiguration Project related to the switch from old Floating Production Storage and Offloading (FPSO) vessel to new Floating Storage and Offloading (FSO) vessel.

**Investment in a joint venture** refers to the remaining 40.00% shareholdings in PWEI. Bulk of the 8.22% net increase from P1.735 billion to P1.877 billion pertains to the Group's share in net income generated by PWEI during the period. The Group also made additional investment in three newly incorporated special purpose vehicles namely: BuhaWind Energy Northern Luzon Corporation, BuhaWind Energy Northern Mindoro Corporation and BuhaWind Energy East Panay Corporation. during the period amounting to P1.26 million.

**Right of use of asset and lease Liabilities** – these resulted from the first time adoption of the new PFRS 16 – leases in 2019. Please refer to Note 13 of the Consolidated AFS. The 5.68% decline pertains to the amortization of the account during the period.

**Deferred tax assets** – **net** occurs due to timing differences in recognizing temporary deductible expenses and temporary taxable revenues such as accrued profit share, accretion expenses, accrued retirement liability, provision for probable losses, unrealized gains or losses and change in crude oil inventory. As of December 31, 2022 and December 31, 2021, this amounted to P10.928 million and P12.460 million, respectively. The net decrease pertains to movements of the temporary deductible expenses and temporary taxable revenues during the period.

The Investment properties-net account remains the same as of December 31, 2022.

**Other non-current assets** amounted to P455.883 million and P368.875 million as of December 31, 2022 and December 31, 2021, respectively. The 23.59% net increase is mainly due to the additions to Deferred Development Cost related to the exploration, development, production and expansion of renewable energy projects

**Accounts payable and accrued expenses** increased by 47.04% mainly due to accruals of payables to contractors and suppliers.

Current portion of loan payable increased by 14.41% and Loans payable – net of current portion decreased by 21.76%, mainly because of reclassification of current portion and settlement of principal loans during the period.

Lease liabilities – current and non-current movement is mainly due to the reclassification of current portion for the period.

The decrease in the **Income tax payable** account mainly pertains to the start of TSPP2's tax holiday starting January 2022. The project, which was under the regular tax rate of 25% in previous year is now subject to 5% gross income tax under the PEZA rules.

**Asset retirement obligation** amounted to P66.230 million and P92.810 million as of December 31, 2022 and 2021, respectively. The 28.64% decrease resulted from changes in estimates made during the period.

Other non-current liabilities pertains to the Group's accrued retirement liability account, net decrease of 34.31% is mainly due to the change in demographic assumptions.

**Equity attributable to equity holders of the Parent Company** amounted to P6.763 billion or P11.89 book value per share and P5.577 billion or P9.81 book value per share, as of December 31, 2022 and December 31, 2021, respectively. The increase is mainly due to continuous income generation from the Renewable Energy Operations and Oil operations.

### **Non-controlling interest** (NCI) pertains to the following:

- 8.55% share of EEI-PC in PetroGreen as of December 31, 2022; 10% as of December 31, 2021
- 14.53% share of KIC in PetroGreen as of December 31, 2022; nil in 2021
- 25% share of Trans-Asia, the 10% share of PNOC-RC, and 23% of the 65% share of EEI-PC (indirect) in MGI;
- 44% share of EEI-PC (direct) and 23% of 56% share (indirect) in PSC;

Non-controlling interest increased by 44.82% from P3.963 billion to P2.583 billion due to net income from RE projects.

**Deposit for future stock subscription** as of December 31, 2022 pertains to the balance of the KIC's subscription amount after deducting the subject shares for the Initial Closing. This account will be converted into shares after the completion of the Second Final Closing on January 10, 2023.

b. Consolidated Results of Operation (As of December 31, 2022, 2021 and 2020)

_	Years Ende	d December 31 (A	udited)	% Change 2022 vs.	% in Total	
	2022	2021	2020	2022 vs. 2021	Revenues 2022	
REVENUES						
Electricity sales	P1,695,931,748	P1,899,726,215	P1,923,540,365	-10.73%	66.48%	
Oil revenues	726,054,534	461,246,131	292,573,199	57.41%	28.46%	
Other revenues	129,112,773	61,981,804	116,377,508	108.31%	5.06%	
	2,551,099,055	2,422,954,150	2,332,491,072	5.29%	100.00%	
COST OF SALES						
Cost of electricity sales	752,403,321	760,968,319	794,473,956	-1.13%	29.49%	
Oil production	355,336,217	236,284,770	211,527,791	50.38%	13.93%	
Depletion	85,286,880	76,513,364	82,236,533	11.47%	3.34%	
Change in crude oil inventory	(1,820,516)	22,473,648	(23,926,774)	-108.10%	-0.07%	
Cost of sales - Others	127,388,501	61,357,825	115,103,302	107.62%	4.99%	
	1,318,594,403	1,157,597,926	1,179,414,808	13.91%	51.69%	
GROSS INCOME	1,232,504,652	1,265,356,224	1,153,076,264	-2.60%	48.31%	
GENERAL AND ADMINISTRATIVE	221,232,231	180,825,547	211,402,211	22.35%	8.67%	
OTHER INCOME (CHARGES) - net						
Share in net income of a joint venture	81,512,921	100,127,158	111,266,383	-18.59%	3.20%	
Interest income	51,154,475	12,913,159	18,362,302	296.14%	2.01%	
Net foreign exchange gains (losses)	12,377,485	5,086,734	(3,500,604)	143.33%	0.49%	
Net gain on fair value changes on financial						
assets at FVPL	(47,138)	55,641	(708,509)	-184.72%	0.00%	
Accretion expense	(3,622,334)	(3,478,294)	(4,129,022)	4.14%	-0.14%	
Net impairment reversal (loss)	11,299,369	(164,323,293)	-	-106.88%	0.44%	
Interest expense	(295,766,481)	(333,375,545)	(386,788,348)	-11.28%	-11.59%	
Miscellaneous income	33,489,193	18,416,545	11,876,677	81.84%	1.31%	
	(109,602,510)	(364,577,895)	(253,621,121)	-69.94%	-4.30%	
NET INCOME BEFORE INCOME TAX	901,669,911	719,952,782	688,052,932	25.24%	35.34%	
Provision for (benefit from) income tax	38,592,892	54,480,634	41,861,712	-29.16%	1.51%	
NET INCOME	P863,077,019	P665,472,148	P646,191,220	29.69%	33.83%	
NET INCOME ATTRIBUTABLE TO:						
<b>Equity holders of the Parent Company</b>	548,523,238	325,435,008	319,412,421	68.55%	21.50%	
Minority interest	314,553,781	339,991,700	326,778,799	-7.48%	12.33%	
NET INCOME	P863,077,019	P665,426,708	P646,191,220	29.70%	33.83%	
Basic/Diluted Earnings Per Share (EPS)	P0.965	P0.572	P0.562			

The Group generated a **consolidated net income** and consolidated net income attributable to equity holders amounting to P863.077 million and P548.523 million; and P665.472 million and P325.435 million as of December 31, 2022 and 2021, respectively.

The net increase in the Financial Performance of the Group is mainly due to the recovery of crude oil prices, continuous operations of the RE projects; decreasing interest expenses (due to the semi-annual settlement of principal instalment due).

### **Revenues:**

**Electricity** sales refer to the electricity power generated by MGPP and TSPP. This totalled P1.696 billion as compared to last year's P1.899 billion. The net decline is mainly due to MGPP's one-month preventive maintenance shutdown of the power plant in February, 2022.

**Oil revenues** increased because of the recovery of crude oil price from average of \$69.90/bbl in 2021 to \$106.27/bbl in 2022.

**Other revenues** pertain to passed on Meralco wheeling and ancillary charges. The increase from P61.982 million to P129.112 million is mainly due to increase in ACEN's IEMOP purchase settlement transactions.

### **Costs and Expenses:**

Costs of electricity sales pertain to the direct costs of generating electricity power including operating and maintenance costs (O&M) of power plant and fluid collection and reinjection system (FCRS), depreciation, and other costs directly attributed to producing electricity; and cost of the passed-on wheeling and ancillary charges. The 13.91% increase mainly pertains to the following:

- PSC's termination of the contracted services for the O&M, and set-up its organic O&M team, which resulted to lower expense during the period; and
- cessation MGI's payment of ancillary charges, beginning 3<sup>rd</sup> quarter of 2022.

The 50.38% % increase in **oil production expenses** is mainly resulted from variable expenses increase along with the upward movement of the crude oil prices.

**Depletion** increased mainly due to the additional depletable assets as a result of drilling of new wells.

Any oil produced but not delivered is recognized as crude oil inventory valued at its current crude oil price (net realizable value). The movement in crude oil inventory is presented as **Change in crude oil inventory**.

General and administrative expenses, Other Income (Charges) and Provision for (Benefit From) Income Tax:

General and administrative expenses (G&A) increased by 22.35% mainly due to the easement of the travel restrictions brought about by the Covid 19 pandemic.

Other income (charges) amounted to (P109.603) million and (P364.578) million as of December 31, 2022 and 2021, respectively. Below presents the itemized discussion of the changes in other income (charges) – net account.

- 18.59% net decrease in **share in net income of a joint venture** due to PWEI's lower wind speed for the period.
- interest income increased mainly due to the short term investment and interest from KIC subscription funds.
- net foreign exchange gain increased mainly because of the conversion of the USD accounts to higher peso values.
- market prices from the stocks traded at the PSE declined resulting to turnaround of the **net unrealized losses from the fair value changes on financial assets at FVPL**.
- change in **accretion expense** is mainly due to amendment in estimates.
- recognition of net impairment reversal amounting to P11.299 million, due to reversal of Gabon impairment arising
  from the recovery of crude oil price. The impairment reversal is however partially offset by the impairment of West
  Linapacan Assets.
- bulk of the **interest expense** pertains to the interest due from loans. The 11.28% decrease in the account is attributed to lower principal loans resulting from annual amortization of principal loans, and
- increase in **miscellaneous income** mainly due to higher time-writing charges during the period.

### Provision for (benefit from) income tax:

Provision for income tax current pertains to PSC's tax payable - 5.00% provision for income tax under the PEZA incentives and for MGPP, 10% tax rate, after the income tax holiday (for the M1), which ended last February 8, 2021, as part of its BOI incentives under RE Law.

Non-controlling interest (NCI) as of December 31, 2022 and 2021 pertains to the following:

- 8.55% share of EEI-PC in PetroGreen as of December 31, 2022; 10% as of December 31, 2021
- 14.53% share of KIC in PetroGreen as of December 31, 2022; nil in 2021
- 25% share of Trans-Asia, the 10% share of PNOC-RC, and 23% of the 65% share of EEI-PC (indirect) in MGI;
- 44% share of EEI-PC (direct) and 23% of 56% share (indirect) in PSC;

### c. Consolidated Financial Position (As of December 31, 2021 and 2020)

**Total assets** amounted to P13.215 billion and P13.405 billion as of December 31, 2021 and December 31, 2020, respectively. Book value is at P9.81/share from P9.23/share.

Cash and cash equivalents consist of cash on hand, cash in banks and money market placements with original maturities of not more than three months. The 2.02% net decrease from P1.267 billion as of December 31, 2020 to P1.242 billion as of December 31, 2021 is mainly due to instalment payment of loans, payments for working capital requirements net of collections from electricity sales and oil lifting proceeds.

The **Receivables** account mainly consists of receivables from electricity sales and lifting/sales of crude oil revenue. The 43.53% increase is mainly due to higher outstanding receivables from electricity sales and higher oil lifting at the end of the year.

**Financial assets at fair value through profit and loss (FVPL)** amounted to P7.587 million and P7.532 million as of December 31, 2021 and 2020, respectively. The market prices of the portfolio are maintained leaving only minimal change in the account.

Crude oil inventory declined due to lower barrels left unsold during the period.

**Contract Assets – current and non-current portion** pertains to PSC's receivable from TransCo, pertaining to FIT arrears, which is currently recorded at net present value since this will be collected over five (5) years. Start of PSC's collection is scheduled on year 2022. The increase is mainly due to additional set-up of the FIT arrears adjustment for the TSPP1 for the period.

**Other current assets** consist of restricted cash, supplies inventory, prepaid expenses, and other current assets. The bulk of the net increase of 8.51% is mainly due to additional prepayments and supplies inventory for the period.

**Property, plant and equipment (PPE)** amounted to P7.985 billion and P8.311 billion as of December 31, 2021 and December 31, 2020, respectively. The 3.92% net decrease is mainly due to the following:

- •depreciation of the Renewable Energy Power Plants and other assets;
- •depletion of the oil assets; and
- •net impairment of the oil assets (refer to Note 10 of the Consolidated AFS)

**Deferred oil exploration cost** decreased by 44.99% resulting from the write off of the SC 6A (refer to Note 11 of the Consolidated AFS).

**Investment in a joint venture** refers to the remaining 40.00% shareholdings in PWEI. The 6.10% net increase from P1.635 billion to P1.735 billion pertains to the Group's share in net income generated by PWEI during the period, net of dividend income.

**Right of use of asset and lease Liabilities** – these resulted from the first time adoption of the new PFRS 16 – leases in 2019. Please refer to Note 13 of the Consolidated AFS. The 5.17% decline pertains to the amortization of the account during the period.

The Investment properties-net account remains the same as of December 31, 2021.

**Deferred tax assets** – **net** occurs due to timing differences in recognizing temporary deductible expenses and temporary taxable revenues such as accrued profit share, accretion expenses, accrued retirement liability, provision for probable losses, unrealized gains or losses and change in crude oil inventory. As of December 31, 2021 and December 31, 2020, this amounted to P12.460 million and P5.652 million, respectively. The net increase pertains to movements of the temporary deductible expenses and temporary taxable revenues during the period.

**Other non-current assets** amounted to P368.875 million and P445.434 million as of December 31, 2021 and December 31, 2020, respectively. The 17.19% net decrease is mainly due to the PSC's successful claim of VAT refund amounting to P71.48 million on May 2021.

Accounts payable and accrued expenses increased by 2.03% mainly due to accruals made during the year, specifically interest expenses.

Current portion of loan payable and Loans payable – net of current portion declined by 3.20% and 16.48%, respectively, mainly because of instalment settlement of principal loans during the period.

Lease liabilities - current and non-current movement is mainly due to the interest recognized during the period.

The increase in the **Income tax payable** account mainly pertains to the end of MGPP1's tax holiday on February 2021, the project is now under 10% special tax rate in addition to TSPP1's - 5.00% gross income tax under the PEZA rules; and TSPP2's regular tax rate of 25%.

**Asset retirement obligation** amounted to P92.810 million and P109.160 million as of December 31, 2021 and 2020, respectively. The 14.98% decrease resulted from changes in estimates made during the period.

Other non-current liabilities pertains to the Group's accrued retirement liability account, net decrease of 29.38% is mainly due to the change in demographic assumptions.

**Equity attributable to equity holders of the Parent Company** amounted to P5.577 billion or P9.81 book value per share and P5.248 billion or P9.23 book value per share, as of December 31, 2021 and December 31, 2020, respectively. The increase is mainly due to continuous income generation from the Renewable Energy Operations and Oil operations.

### **Non-controlling interest** (NCI) pertains to the following:

- 10% share of EEI-PC in PetroGreen;
- 25% share of Trans-Asia, the 10% share of PNOC-RC, and 10% of the 65% share of EEI-PC (indirect) in MGI;
- 44% share of EEI-PC (direct) and 10% of 56% share (indirect) in PSC;

Non-controlling interest increased by 5.94% from P2.583 billion to P2.737 billion due to net income from RE projects.

### d. Results of Operations (For the years ended December 31, 2021 and 2020)

The Group generated a **consolidated net income** and consolidate net income attributable to equity holders amounting to P665.427 million and P325.435 million; and P646.191 million and P319.412 million as of December 31, 2021 and 2020, respectively.

The net increase in the Financial Performance of the Group is mainly due to the recovery of crude oil prices, continuous operations of the RE projects; decreasing interest expenses (due to the semi-annual settlement of principal instalment due). These increases is partially offset by the net impairment recognized from the oil assets.

### **Revenues:**

**Electricity sales** refer to the electricity power generated by MGPP and TSPP. This totalled P1.9 billion as compared to last year's P1.924 billion. The net decline is mainly due to MGPP's lower generation resulting from scheduled preventive maintenance in 2021, the reduction was partially mitigated by the increase in TSPP's revenues due to higher rates.

Oil revenues increased because of the recovery of crude oil price from average of \$49.72/bbl in 2020 to \$69.90/bbl in 2021.

**Other revenues** pertain to passed on Meralco wheeling and ancillary charges. The decline from P116.378 million to P61.982 million is mainly due to the termination of the ancillary services on September 2021.

### **Costs and Expenses:**

Costs of electricity sales pertain to the direct costs of generating electricity power including operating and maintenance costs (O&M) of power plant and fluid collection and reinjection system (FCRS), depreciation, and other costs directly attributed to producing electricity; and cost of the passed-on wheeling and ancillary charges. The 9.59% decline mainly pertains to the following:

- PSC's termination of the contracted services for the O&M, and set-up its organic O&M team, which resulted to lower expense during the period; and
- cessation MGI's payment of ancillary charges, beginning 3<sup>rd</sup> quarter of 2021.

The 11.70% % increase in **oil production expenses** is mainly resulted from variable expenses increase along with the upward movement of the crude oil prices.

**Depletion** declined mainly due to lower production bbls. (from (gross) 6,566mmbbls to 5.421mmbbls).

The Change in crude oil inventory increased due to lower number of barrels left unsold during the period.

General and administrative expenses, Other Income (Charges) and Provision for (Benefit From) Income Tax:

**General and administrative expenses (G&A)** declined by 14.46% mainly due to lower expenses resulting from the travel restrictions brought about by the COVID 19 pandemic.

Other income (charges) amounted to (P364.578) million and (P253.621) million as of December 31, 2021 and 2020, respectively. Below presents the itemized discussion of the changes in other income (charges) – net account.

- 10.01% net decrease in **share in net income of a joint venture** due to PWEI's one-time recording of the FIT arrears adjustment for the prior periods in 2020, where as in 2021, FIT arrears recognized is for the current period only.
- **interest income** declined mainly because of lower interest rates during the period.
- there was an upturn in the forex, from net unrealized loss last year to **net unrealized gain** this year mainly because of the conversion of the USD accounts to higher peso values.
- market prices from the stocks traded at the PSE regained resulting to turnaround of the **net unrealized losses from the fair value changes on financial assets at FVPL**, to net unrealized gains this year.
- change in **accretion expense** is mainly due to amendment in estimates.
- recognition of **net impairment reversal (loss)** amounting to P164.323 million, mainly coming from the write-off of the deferred costs of the SC 6A and partial impairment of the SC 14C2, due to relinquishment of the service contract and limited term of the service contract. These impairment however, were partially offset by the reversal of impairment loss of the Gabon assets due to the recovery of the crude oil prices.
- bulk of the **interest expense** pertains to the interest due from loans. The 13.81% decrease in the account is attributed to lower principal loans resulting from annual amortization of principal loans, and
- increase in miscellaneous income mainly due to higher time-writing charges during the period.

### Provision for (benefit from) income tax:

Provision for income tax current pertains to PSC's tax payable - 5.00% provision for income tax under the PEZA incentives and for MGPP, 10% tax rate, after the income tax holiday (for the M1), which ended last February 8, 2021, as part of its BOI incentives under RE Law.

Non-controlling interest (NCI) as of December 31, 2021 and 2020 pertains to the following:

- •10% share of EEI-PC in PetroGreen:
- •25% share of Trans-Asia, the 10% share of PNOC-RC, and 10% of the 65% share of EEI-PC (indirect) in Maibarara;
- •44% share of EEI-PC (direct) and 10% of 56% share (indirect) in to PetroSolar;

### e. Consolidated Financial Position (As of December 31, 2020 and 2019)

Total assets amounted to P13.405 billion and P13.364 billion as of December 31, 2020 and December 31, 2019, respectively.

Cash and cash equivalents consist of cash on hand, cash in banks and money market placements with original maturities of not more than three months. The 18.81% net increase from P1.067 billion as of December 31, 2019 to P1.267 billion as of December 31, 2020 is mainly due to collection of electricity sales, net of working capital requirements during the period.

The **Receivables** account mainly consists of receivables from electricity sales and lifting/sales of crude oil revenue. The 17.82% decrease is mainly due to collections made during the period.

**Financial assets at fair value through profit and loss (FVPL)** amounted to P7.532 million and P8.240 million as of December 31, 2020 and 2019, respectively. The 8.60% net decrease is due to net downward movement of the market prices of the Company's investments in stocks traded in the Philippine Stock Exchange (PSE).

Crude oil inventory increased due to higher barrels left unsold during the period.

**Other current assets** consist of restricted cash, supplies inventory, prepaid expenses, and other current assets. The bulk of the net decline of 4.24% is mainly due to amortization of prepayments.

**Property, plant and equipment (PPE)** amounted to P8.311 billion and P8.537 billion as of December 31, 2020 and December 31, 2019, respectively. The 2.65% net decrease is mainly due to the continuous depreciation of the Renewable Energy Power Plants and depletion of the oil assets.

**Deferred oil exploration cost** increased by 9.11% resulting from the continuous development of the oil assets.

Contract assets pertains to PSC's receivable from TransCo, pertaining to FIT arrears, which is currently recorded at net present value since this will be collected over five (5) years. Start of PSC's collection is scheduled on year 2022.

**Investment in a joint venture** refers to the remaining 40.00% shareholdings in PWEI. The 4.57% net increase from P1.564 million to P1.635 billion pertains to the Group's share in net income generated by PWEI during the period, net of dividend income.

**Right of use of asset and lease Liabilities** – these resulted from the first time adoption of the new PFRS 16 – leases in 2019. Please refer to Note 13 of the 2020 Consolidated Financial Statements. The movements pertain to the amortization of the account during the period.

The Investment properties-net account remains the same as of December 31, 2020.

**Deferred tax assets** – **net** occurs due to timing differences in recognizing temporary deductible expenses and temporary taxable revenues such as accrued profit share, accretion expenses, accrued retirement liability, provision for probable losses, unrealized gains or losses and change in crude oil inventory. As of December 31, 2020 and December 31, 2019, this amounted to P5.652 million and P12.624 million, respectively. The 55.23% pertains to movements of the temporary deductible expenses and temporary taxable revenues during the period.

**Other non-current assets** amounted to P445.434 million and P506.399 million as of December 31, 2020 and December 31, 2019, respectively. The 12.04% net decrease is mainly due to recoupment of advances and amortization of accounts.

Accounts payable and accrued expenses increased by 6.94% mainly due to accruals made during the year.

Current portion of loan payable and Loans payable – net of current portion declined by 28.58% and 5.59%, respectively, mainly because of settlement of principal loans during the period.

The bulk of the Income tax payable pertains to PSC's outstanding tax payable - 5.00% provision for income tax under the PEZA rules. For MGPP, minimal income tax was computed because its principal business is under the Income tax Holiday, as part of its incentives under RE Law. The increase is mainly due to higher taxable income from PSC, due to the recording of the FIT arrears and full year operations of the TSPP2.

**Asset retirement obligation** amounted to P109.160 million and P90.621 million as of December 31, 2020 and as of December 31, 2019, respectively. The 20.46% increase in this account resulted from changes in estimates and contributions made during the period.

Other non-current liabilities net increase of 16.30% is mainly due to increase in the Group's retirement liability.

**Equity attributable to equity holders of the Parent Company** amounted to P5.248 billion or P9.23 book value per share and P4.927 billion or P8.66 book value per share, as of December 31, 2020 and December 31, 2019, respectively. The increase is mainly due to continuous income generation from the Renewable Energy Operations.

**Non-controlling interest** (NCI) pertains to the following:

- 10% share of EEI-PC in PetroGreen;
- 25% share of Trans-Asia, the 10% share of PNOC-RC, and 10% of the 65% share of EEI-PC (indirect) in MGI;
- 44% share of EEI-PC (direct) and 10% of 56% share (indirect) in PSC;

Non-controlling interest increased by 10.47% from P2.338 billion to P2.583 billion due to net income from RE projects.

### f. Results of Operations (For the years ended December 31, 2020 and 2019)

The Group generated a **consolidated net income** amounting to P646.191 million and P533.933 million as of December 31, 2020 and 2019, respectively, representing a 21.02% increase.

The Group generated **consolidated net income attributable to equity holders of the Parent Company** amounting to P319.412 million or P0.562 earnings per share and P292.836 million or P0.515 earnings per share as December 31, 2020 and same period in 2019, respectively. The main drivers of the increase are the recording of the FIT arrears for PSC and PWEI, the full year operations of the TSPP - 2 and TSPP's higher generation due to extended summer months during the period.

### **Revenues:**

**Electricity sales** refer to the electricity power generated by MGPP and TSPP. The 15.18% net increase is due to the full year operations of TSPP-2; higher generation of the TSPP due to the extended summer months and the effect of the one-time recording of the FIT adjustment.

**Oil revenues** declined, despite the higher volume of production mainly because of lower average crude oil price realized this year as compared last year. Average crude oil price in 2019 was \$64.94/bbl. while in 2020, \$49.72/bbl.

### **Costs and Expenses:**

Costs of electricity sales pertain to the direct costs of generating electricity power including operating and maintenance costs (O&M) of power plant and fluid collection and reinjection system (FCRS), depreciation, and other costs directly attributed to producing electricity. The bulk of the 12.89% increase is mainly due to MGI's costs for MERALCO wheeling charges.

**Cost of oil production** decreased mainly due to lower expenses made during the period. The 47.26% increase in **depletion** is due to increase in production barrels.

The Change in crude oil inventory increased due to higher number of barrels left unsold during the period.

General and administrative expenses, Other Income (Charges) and Provision for (Benefit From) Income Tax:

**General and administrative expenses (G&A)** declined by 5.29% mainly due to lower expenses resulting from the travel restrictions brought about by the COVID 19 pandemic.

Other income (charges) amounted to (P253.621) million and P(272.411) million as of December 31, 2020 and 2019, respectively. Below presents the itemized discussion of the changes in other income (charges) – net account.

- Bulk of the interest expense pertains to the interest due from loans. The decrease in the account is attributed to lower principal loans resulting from annual amortization of principal loans.
- 14.06% net increase in **share in net income of a joint venture** due to PWEI's one-time recording of the FIT arrears adjustment.
- Interest income declined mainly because of lower interest rates during the period.
- Lower effect of forex movements from P7.232 million unrealized loss last year to P3.501 million unrealized loss this
  year.

- higher losses from the fair value changes on financial assets at FVPL due to slump of the market prices of investments in stocks traded at the PSE resulting from the COVID 19 pandemic;
- 8.36% decrease in accretion expense is mainly due to change in estimates; and
- 54.6% increase in miscellaneous income mainly due to higher time-writing charges during the period.

### Provision for (benefit from) income tax:

Provision for income tax current - pertains to PSC's outstanding tax payable - 5.00% provision for income tax under the PEZA rules. For MGPP, no income tax was computed because it is under the Income tax Holiday, as part of its incentives under RE Law. The increase is relative to PSC's recording of the FIT arrears adjustment and full year operation of the TSPP2.

Non-controlling interest (NCI) as of December 31, 2020 and 2019 pertains to the following:

- •10% share of EEI-PC in PetroGreen;
- •25% share of Trans-Asia, the 10% share of PNOC-RC, and 10% of the 65% share of EEI-PC (indirect) in Maibarara;
- •44% share of EEI-PC (direct) and 10% of 56% share (indirect) in to PetroSolar;

Key Performance Indicators (please see attached "Schedule of Financial Soundness Indicators")

### 2. Plan of Operations for the next 12 months

### Gabon, West Africa

Crude production will continue from the existing wells as the Gabon Consortium is currently firming up the most feasible Integrated Field Development Plan (IFDP) to extract the remaining recoverable oil volumes.

### SC 14C2 - West Linapacan, Northwest Palawan

Operator Philodrill will conduct further G&G activities to validate the feasibility of extracting the remaining recoverable volumes in West Linapacan.

### SC 75 - Offshore Northwest Palawan

Subject to government's safely and security clearance over the prospect area, the SC 75 Consortium will proceed with the conduct of a  $\sim$ 1,000 sq.km 3D seismic survey over the identified leads in SC 75.

### Maibarara Geothermal Power Project

Power generation from both Maibarara -1 and Maibarara-2 will continue.

### Nabas Wind Power Project

The plant will be in continuous operation from the 18 WTGs comprising the project's Phase 1, while construction of the 6 WTGs for Phase 2 will commence.

### Tarlac Solar Power Project

TSPP-1 and TSPP-2 will continue to supply electricity to the grid.

### Enrique T. Yuchengco Bldg. Rooftop Solar Power Project (ETY)

The ETY rooftop solar facility will continue to supply electricity to the ETY building.

### **Bugallon Solar Power Project**

PGEC to await NEA approval of the DIS for the BSPP, prior to proceeding with final negotiations for the construction contracts.

### Dagohoy Solar Power Project

Early site development works will continue for the DSPP site while PGEC awaits the SIS proper.

### San Vicente Wind Hybrid Power Project

PGEC will continue with initial feasibility studies for SVWHPP, consisting of: 1) Two-year wind measurement campaign, 2) LGU and regulatory permitting works, and 3) technical and economic feasibility works for a potential wind-hybrid system in San Vicente.

### Offshore Wind Power Projects

PGEC and CE will continue with the pre-development Work Programs for the three (3) offshore wind blocks, namely 1) onsite wind measurement campaigns, 2) geophysical and geotechnical campaigns, 3) environmental permitting works, and 4) 3) SIS applications for Northern Mindoro and East Panay blocks.

### **Material Commitments**

Aside from the committed developments of the prospective projects, there are no other foreseen material commitments during the period.

### Discussion of Indicators of the Company's Level of Performance

### **Productivity Program**

The development of the prospective renewable energy projects will increase the Group's capacity and power generation, while the prospective four-well drilling program in Gabon Etame, aimed to sustain field production to above 20,000 BOPD.

### **Receivable Management**

The group's receivables are mainly due from sale of electricity to ACEN and Transco and crude oil in Etame Gabon, through the consortium operator. These are being recorded once sale is made. Payment is received every 30-45 days following each sale.

For electricity sales form TSPP and NWPP, the payment for the Actual FIT Revenue is sourced from the FIT-All Fund, specifically the Actual FIT Differential (FD) and the Actual Cost Recovery Revenue (ACRR). The FD is the difference between the Actual FIT Revenue and the ACRR and is collected from on-grid consumers as a uniform charge and applied to all billed kilowatt-hours. For FIT-Eligible RE Plants connected to the Wholesale Electricity Spot Market ("WESM"), the ACRR refers to the WESM proceeds remitted to the FIT-All Fund by the Independent Electricity Market Operator of the Philippines, Inc. ("IEMOP"), which took over the Philippine Electricity Market Corporation ("PEMC") as operator of the electricity spot market. PWEI and PSC regularly receive the both the ACRR and FD components on time, which is 45 days after billing date.

PWEI and PSC manage this risk through proper and meticulous allocation of funds, proper timing of expenditures, employment of cost-cutting measures, and sourcing short-term funding requirements from local banks and investment houses or from affiliated companies.

For the twenty (20) years since oil production inception, there was no event that the buyer failed to remit the proceeds of the sale. However, the group is willing to look for another buyer should there be some problem that may happen in the future.

### **Liquidity Management**

Management of liquidity requires a flow and stock perspective. Constraint such as political environment, taxation, foreign exchange, interest rates and other environmental factors can impose significant restrictions on firms in management of their financial liquidity.

The Group considers the above factors and pays special attention to its cash flow management. The Company identifies all its cash requirements for a certain period and invests unrestricted funds to money market placements to maximize interest earnings.

The Group does not anticipate any cash flow or liquidity problems within the next twelve (12) months. The Group is not in default of any, note, loan, lease, or other indebtedness or financing arrangement requiring it to make payments.

### **Inventory Management**

The only inventory is the crude oil produced in Gabon. The buyer lifts certain volume and pays the same in 30 days. The operator sees to it that crude oil inventory does not reach 800,000 barrels at any one time to avoid overflow and to generate revenues to cover production costs.

### **Cost Reduction Efforts**

In order to reduce costs, the Group employs a total of one hundred thirty six (136) employees with multi-task assignments. The group also implements request for quotations to compare prices, quality of the products and services and negotiate the payment terms.

The Company's general and administrative expense is equivalent to 8.67% of the total revenue.

### Rate of Return of Each Stockholder

The Company has no existing dividend policy. However, the Company intends to declare dividends in the future in accordance with the Corporation Code of the Philippines. Please see Part II, Item 5, 3. Dividends for the Dividend declared for two (2) most recent years.

### **Item 7 - Financial Statements**

The 2022 Consolidated AFS of the Company are incorporated herein by reference. The schedules listed in the accompanying index to Supplementary Schedules are filed as part of this Form 17-A.

### Item 8 - Changes in and Disagreements with Accountants on Accounting and Financial Disclosures

Information on Independent Auditor

The external auditor of the Corporation is the auditing firm SyCip Gorres Velayo & Co. (SGV). The same accounting firm has been endorsed by the Audit Committee to the Board. The Board, in turn, approved the endorsement and will nominate the reappointment of the said auditing firm for the stockholders' approval at the scheduled annual stockholders' meeting. The said auditing firm has accepted the Company's invitation to stand for re-election this year.

Audit services of SGV for the calendar year ended December 31, 2022 are the examination of the financial statements of the Company, review of income tax returns and other services related to filing of reports made with the Securities and Exchange Commission and Bureau of Internal Revenue.

Pursuant to SRC Rule 68 Paragraph 3 (b) (1V) (Re: Rotation of External Auditors), the Company has not engaged Ms. Ana Lea C. Bergado, partner of SGV & Co., for more than five (5) years. She was engaged by the Company for examination of the Company's 2021 financial statements.

The company is compliant with the Rotation requirement of its external auditor's certifying partner as required under SRC Rule 68 (3)(b) (1V). A two year cooling off period shall be observed in the re-engagement of same signing partner or individual auditor.

Disagreements with Accountants on Accounting and Financial Disclosures

As of December 31, 2022, there are no disagreements with the auditors on any matter of accounting principles or practices, financial statement disclosure, or auditing scope or procedures.

### PART III - CORPORATE GOVERNANCE

The Company's platform of corporate governance is anchored on its Manual on Corporate Governance (the "Manual"). The Manual has been updated to reflect the requirements stated in the Code of Corporate Governance for Publicly-Listed Companies (SEC Memorandum Circular No. 19, Series of 2016). The Manual institutionalizes the principles of good corporate governance in the entire organization. It also lays down the Company's compliance system and identifies the responsibilities of the Board and Management in relation to good corporate governance.

The Company believes that compliance with the principles of good corporate governance begins with the Board of Directors. It is the Board's duty and responsibility to foster the long-term success of the Company and secure its sustained competitiveness and profitability in a manner consistent with its corporate objectives and the long-term best interest of its shareholders and other stakeholders. With these in mind, the Company ensures that its Board of Directors is composed of individuals of proven competence, integrity, and probity. These individuals determine the Company's purposes, vision and mission, and strategies to carry out its objectives, ensure compliance with all relevant laws, regulations and codes of best business practices, adopt a system of internal checks and balances, and install a process of selection to ensure a mix of competent directors and officers.

The Board of Directors endeavors to substantially adhere to and comply with the principles and best practices contained in the Manual. The Company is adopting the Integrated Annual Corporate Governance Report, pursuant to the Code of Corporate Governance for Publicly-listed Companies (CG Code for PLCs), as an evaluation system for the company to measure or determine the level of compliance of the Board of Directors and top management with its Manual of Corporate Governance.

The Board of Directors including its officers likewise attended Corporate Governance seminars in compliance with the requirements of the Securities and Exchange Commission. In this regard, the Company's directors submitted their respective Certifications, as referred to in Annex "**D**", attesting their attendance and participation in required trainings and/or continuing education seminars for directors, to further support their qualification for directorship.

Further, the total corporate organization received copies of the Manual on Corporate Governance (Manual) duly approved by the Board of Directors.

The members of the Board, substantial shareholders, and officers are obligated to disclose all material facts related to RPTs, as well as their direct and indirect financial interest in any transaction or matter that may affect or is affecting the Company. Such disclosure shall be made at the Board and/or Audit Committee Meeting where the RPT will be presented for review and approval and before the completion or execution of the RPT. There were no transactions with Directors, Officers or any principal stockholders (owning at least 10% of the outstanding shares of the Company) that are not in the ordinary course of business of the Company. No related party transactions were entered into by any Director in 2020 that required review by the Audit Committee (acting as RPT Committee) and further approval by the Board in accordance with the RPT Policy of the Company. There have been no complaints, disputes or problems regarding related party transactions of the Company. The Company observes an arm's length policy in its dealings with related parties.

Three (3) Independent Directors (namely, Mr. Cesar A. Buenaventura, Mr. Eliseo B. Santiago, and Ms. Maria Mercedes M. Corrales) sit on the Board. The Company adopts the definition of Independence in the Securities Regulation Code and the CG Code for PLCs, and considers as an independent director a person who is independent of Management and the controlling shareholder, and is free from any business or other relationship which could, or could reasonably be perceived to, materially interfere with his exercise of independent judgment in carrying out his responsibilities as a director in the Company. Based on the recommendations under the CG Code for PLCs, as adopted in the Manual, the Board organized the following committees:

- Audit Committee which has the oversight capability over the Company's financial reporting, internal control
  system, internal and external audit processes, and compliance with applicable laws and regulations. The Audit
  Committee shall likewise review all material related party transactions and would thus exercise the functions of a
  Related Party Transaction Committee.
- Corporate Governance Committee which shall be tasked to assist the Board in the performance of its corporate
  governance responsibilities, including the functions that were formerly assigned to the Nomination Committee and
  the Compensation and Remuneration Committee.
- Board Risk Oversight Committee which shall have the oversight function over the Company's Enterprise Risk
  Management system, enabling the Board and Management to be in confident position to make well-performed
  decisions, having taken into consideration risks to significant business activities, plans, and opportunities.

Below are the Committees and their corresponding members:

**Audit Committee** 

Chairman - Mr. Cesar A. Buenaventura – Lead Independent Director Members - Ms. Maria Mercedes M. Corrales – Independent Director

Ms. Helen Y. Dee - Non-Executive Director

Corporate Governance Committee

Chairman - Ms. Maria Mercedes M. Corrales – Independent Director Members - Mr. Cesar A. Buenaventura – Lead Independent Director

Mr. Eliseo B. Santiago – Independent Director

**Board Risk Oversight Committee** 

Chairman - Mr. Eliseo B. Santiago – Independent Director

Members - Mr. Cesar A. Buenaventura – Lead Independent Director

Mr. Lorenzo V. Tan – Non-Executive Director

As part of corporate measures to ensure compliance with the principles and policies embodied in the Manual, the Board of Directors designated Atty. Louie Mark R. Limcolioc, as the Company's Compliance Officer (concurrent Assistant Corporate Secretary). Atty. Limcolioc is responsible for, among matters, determining and measuring compliance with the Manual; appearing before the Philippine SEC upon summons on matters relating to the Manual; identifying, monitoring, and controlling compliance with corporate governance matters; and recommending to the Board of Directors the review of the Manual. Atty. Limcolioc works closely with the Board of Directors, top management, and board committees to evaluate and monitor compliance with the Manual. Specifically, he determines the level of compliance and accordingly recommends the adoption of measures to improve such compliance. Likewise, the various board committees perform oversight duties and functions to ensure proper compliance with the Manual and other corporate policies. The Company also submits governance reports required by the Philippine SEC and the PSE to determine compliance with their rules and regulations, the Manual, and the Code of Corporate Governance. Pursuant to the CG Code for PLCs, the positions of the Corporate Secretary and Compliance Officer are no longer performed by the same person.

In line with the Company's aspirations for growth and development, the Company continues to work towards enhancing its adherence to the principles and best practices of good corporate governance.

### **Director Compensation Report**

		Per Diem	Bonus	Other	Total
				Compensation*	
Directors	2019	372,222.00	-	5,045,026.00	5,417,248
	2020	392,105.00	-	5,282,093.00	5,674,198
	2021	347,953.28	-	5,267,664.00	5,615,617
	2022 est**	300,000.00	-	5,917,291.38	6,217,291

<sup>\*</sup>Other compensation pertains to the Director's share in the profit share.

<sup>\*\*</sup>The 2022 estimate does not yet include profit share.

### **BOARD ATTENDANCE**

The record of attendance of the Members of the Board in the Board of Directors' Meetings, Stockholders' Meeting, Audit Committee Meetings and Board Committee Meetings for the calendar year 2022.

Board Members	No. of Meetings Held During the Year Meet			No. of Meetings Attended		
	Audit	Corporate Governance	Board	ASM	OM	
Helen Y. Dee	7					
Chairman	,		11	1	1	20
Milagros V. Reyes						
President/Director			11	1	1	13
Maria Mercedes M. M. Corrales Independent Director	7	1	11	1	1	21
Cesar A. Buenaventura Independent Director	7	1	11	1	1	21
Lorenzo V. Tan						
Director	-	1	11	1	1	14
Yvonne S. Yuchengco						
Director/Treasurer	-		11	1	1	13
Eliseo B. Santiago			11			
Independent Director			11	1	1	13

### Note:

Board Meetings 11
CG Committee Meeting 1
Audit Committee Meetings 7
Annual Stockholders' Meeting 1
Organizational Meeting 1
TOTAL 21

### PETROENERGY RESOURCES CORPORATION

### Procedures and Requirements for Voting and Participation in the 2023 Annual Stockholders' Meeting

PetroEnergy Resources Corporation (the "Company") will dispense with the physical attendance of its stockholders for the 2023 Annual Stockholders' Meeting (ASM). Instead, the Company will conduct the 2023 ASM scheduled on July 27, 2023 at 4:00 p.m. by remote communication and will conduct electronic voting in absentia.

Only stockholders of record as of June 15, 2023 are entitled to participate and vote in the 2023 ASM.

The Company has adopted the following procedures and requirements to enable its stockholders to participate and vote in the 2023 ASM:

### I. ONLINE REGISTRATION STEPS AND REQUIREMENTS

- A. Stockholders may register **from 9:00 AM of July 15, 2023 until 5:00 PM of July 24, 2023** to signify his/her/its intention to participate in the 2023 ASM by remote communication. The registration steps and requirements are available through the following link: http://petroenergy.com.ph/investor\_relations.
- B. To register, stockholders shall submit the following requirements to the Office of the Corporate Secretary via email at <a href="mailto:corpaffairs@petroenergy.com.ph">corpaffairs@petroenergy.com.ph</a>:

### B.1. For Individual Stockholders:

- (i) Scanned valid government issued identification card;
- (ii) Valid email address and active contact number;

### **B.2. For Stockholders with Joint Accounts:**

- (i) Authorization letter signed by all stockholders indicating the name of the person authorized to cast the votes:
- (ii) Valid email address and active contact number of the authorized stockholder;
- (iii) Scanned copy of valid government-issued identification card of the authorized stockholder;

### B.3. For Stockholders under PCD Participant/Brokers Account or holding 'Scripless Shares':

- (i) Broker's Certification on the stockholder's number of shareholdings;
- (ii) Valid email address and active contact number of the stockholder;
- (iii) Scanned copy of valid government-issued identification card of stockholder; and

### **B.4. For Corporate Stockholders:**

- (i) Secretary's Certificate attesting to the authority of the representative to vote the shares on behalf of the corporate stockholder;
- (ii) Valid email address and active contact number of authorized representative; and
- (iii) Valid government-issued identification card of authorized representative.
- C. The documents submitted will then be verified by the Office of the Corporate Secretary with the assistance of the Stock Transfer Agent. The validation process will be completed by the Company no later than three (3) business days from the stockholder's receipt of an email from the Company acknowledging receipt of the stockholder's registration documents. Once validated, the stockholder will receive an email that his/her/its account has been verified and shall be provided instructions for the stockholder's access to the Company's electronic voting and to access the ASM livestreaming link.

### II. ELECTRONIC VOTING IN ABSENTIA

- A. Duly registered stockholders have the option to vote for the matters contained in the agenda for the 2023 ASM through electronic voting in absentia. The deadline for registration is 5:00 PM of July 24, 2023. Beyond this date, stockholders may no longer avail of the option to electronically vote in absentia.
- B. After verification, the Company shall send a ballot to the registered stockholder through his/her/its e-mail address which shall contain all the agenda items for approval as indicated in the Notice of Meeting and the registered stockholder may vote as follows:

- (1) For items other than Election of Directors, the registered stockholder has the option to vote: In Favor of, Against, or Abstain. The vote is considered cast for all the registered stockholder's shares.
- (2) For the Election of Directors, the registered stockholder may vote for all nominees, not vote for any of the nominees, or vote for some nominees only, in such number of shares as preferred by the stockholder, provided that the total number of votes cast shall not exceed the number of shares owned, multiplied by the number of directors to be elected. The total number of votes the stockholder is allowed to cast shall be based on the number of shares he/she or it owns.
- (3) Once voting on the agenda items is finished, the stockholder can proceed to submit the accomplished ballot via email to <a href="mailto:corpaffairs@petroenergy.com.ph">corpaffairs@petroenergy.com.ph</a>.
- (4) After the ballot has been submitted, the stockholder may no longer change his/her vote. The stockholder will receive a confirmation email that his/her/its vote has been recorded.
- C. Thereafter, the Office of the Corporate Secretary and the Transfer Agent, shall tabulate all valid and confirmed votes cast through electronic voting, together with the votes through proxies.
- D. Registered stockholders shall have until 5:00 PM of July 24, 2023 to cast their votes in absentia. Stockholders will not be allowed to cast votes during the livestream of the 2023 ASM.

### III. VOTING BY PROXY

- A. For individual stockholders holding certificated shares of the Company Download the proxy form that is available at <a href="http://petroenergy.com.ph/investor\_relations">http://petroenergy.com.ph/investor\_relations</a>.
- B. For stockholders holding 'scripless' shares, or shares held under a PCD Participant/Broker Download the proxy form that is available at <a href="http://petroenergy.com.ph/investor\_relations">http://petroenergy.com.ph/investor\_relations</a>. Stockholders are advised to coordinate with their brokers first for the execution of this type of proxy.
- C. For corporate stockholders Download the proxy form that is available at <a href="http://petroenergy\_com.ph/investor\_relations">http://petroenergy\_com.ph/investor\_relations</a>. A copy of the duly signed and notarized Secretary's Certificate must be submitted together with the proxy form.
- D. General Instructions on Voting by Proxy:
  - (1) Download and fill up the appropriate proxy form. Follow the instructions on how to cumulate or allocate votes in the election of directors.
  - (2) Send the scanned copy of the duly executed proxy form via email to corporate secretary via <a href="mailto:corpaffairs@petroenergy.com.ph">corpaffairs@petroenergy.com.ph</a> or submit the original proxy form to the Office of the Corporate Secretary at 7<sup>th</sup> Floor, JMT Building, ADB Avenue, Ortigas Center, Pasig City.
  - (3) Deadline for the submission of proxies is at 5:00 PM of July 24, 2023.
  - (4) Validation of proxies will be on July 24, 2023.
  - (5) If a stockholder avails of the option to cast his/her vote electronically in absentia and also issues proxy votes with differing instructions, the duly accomplished ballots sent through e-mail shall replace the proxy votes issued by the stockholder.

### IV. PARTICIPATION BY REMOTE COMMUNICATION

- A. Only duly registered stockholders will be included in determining the existence of a quorum.
- B. Duly registered stockholders may send their questions and/or comments prior to the ASM through email at <a href="mailto:corpaffairs@petroenergy.com.ph">corpaffairs@petroenergy.com.ph</a>. The deadline for submitting questions shall be at 5:00 PM of July 24, 2023.
- C. The proceedings during the 2023 ASM will be recorded. For any clarifications, please contact the Office of the Corporate Secretary via email at <a href="mailto:corporates@operroenergy.com.ph">corporates@operroenergy.com.ph</a>.

### SAMPLE ONLY PROXY PETROENERGY RESOURCES CORPORATION 2023 STOCKHOLDERS' MEETING

iluicate	cular, I hereby direct my said proxy to vote all my shares on the d by marking the same with an "X".	agenda items s	et forth below as	I have expre
Item No.	Subject		Action	
110.		For	Against	Abstain
I.	Approval of the Minutes of the Annual Meeting held on July 28, 2022	-	8	
II.	Approval of Management Report and the 2022 Audited Financial Statements contained in the 2022 Annual Report			
III.	Confirmation and Ratification of all acts, contracts and investment made and entered during the period July 28, 2022 to July 27, 2023			
IV.	Election of Directors for the year 2023-2024			
	1. Helen Y. Dee			
	2. Milagros V. Reyes			
	3. Yvonne S. Yuchengco			
	4. Carlos G. Dominguez III-Independent Director			
	5. Cesar A. Buenaventura (For Retention and Reelection as Independent Director)			
	6. Eliseo B. Santiago (For Retention and Reelection as Independent Director)			
	7. Lorenzo V. Tan			
V.	Appointment of External Auditors			

unj or	2028.
<del></del>	
PRINTED NAME OF STOCKHOLDER	AUTHORIZED SIGNATORY
I KINTED MAME OF STOCKHOLDEK	AUTHORIZED SIGNATURI

THIS PROXY SHOULD BE SUBMITTED UNTIL **5:00 PM OF JULY 24, 2023**, TO THE OFFICE OF THE CORPORATE SECRETARY AT 7<sup>th</sup> Floor, JMT Building, ADB Avenue, Ortigas Center, Pasig City OR BY EMAIL AT corpaffairs@petroenergy.com.ph. THIS PROXY, WHEN PROPERLY EXECUTED, WILL BE VOTED IN THE MANNER AS DIRECTED HEREIN BY THE STOCKHOLDER(S). IF NO DIRECTION IS MADE, THIS PROXY WILL BE VOTED FOR THE ELECTION OF ALL NOMINEES AND FOR THE APPROVAL OF THE MATTERS STATED ABOVE AND FOR SUCH OTHER MATTERS AS MAY PROPERLY COME BEFORE THE MEETING IN THE MANNER DESCRIBED IN THE INFORMATION STATEMENT. A STOCKHOLDER GIVING A PROXY HAS THE POWER TO REVOKE IT AT ANY TIME BEFORE THE RIGHT GRANTED IS EXERCISED. A PROXY IS ALSO CONSIDERED REVOKED IF THE STOCKHOLDER ATTENDS THE MEETING IN PERSON AND EXPRESSED HIS INTENTION TO VOTE IN PERSON. THIS PROXY DOES NOT NEED TO BE NOTARIZED.

### PETROENERGY RESOURCES CORPORATION 2023 STOCKHOLDERS' MEETING

### **ELECTRONIC VOTING IN ABSENTIA**

- A. Duly registered stockholders have the option to vote for the matters contained in the agenda for the 2023 ASM through electronic voting in absentia. The deadline for registration is **5:00 PM of July 24, 2023**. Beyond this date, stockholders may no longer avail of the option to electronically vote in absentia.
- B. After verification, the Company shall send a ballot to the registered stockholder through his/her/its e-mail address which shall contain all the agenda items for approval as indicated in the Notice of Meeting and the registered stockholder may vote as follows:
  - (1) For items other than Election of Directors, the registered stockholder has the option to vote: In Favor of, Against, or Abstain. The vote is considered cast for all the registered stockholder's shares.
  - (2) For the Election of Directors, the registered stockholder may vote for all nominees, not vote for any of the nominees, or vote for some nominees only, in such number of shares as preferred by the stockholder, provided that the total number of votes cast shall not exceed the number of shares owned, multiplied by the number of directors to be elected. The total number of votes the stockholder is allowed to cast shall be based on the number of shares he/she or it owns.
  - (3) Once voting on the agenda items is finished, the stockholder can proceed to submit the accomplished ballot via email to corpaffairs@petroenergy.com.ph.
  - (4) After the ballot has been submitted, the stockholder may no longer change his/her vote. The stockholder will receive a confirmation email that his/her/its vote has been recorded.
- B. Thereafter, the Office of the Corporate Secretary and the Transfer Agent, shall tabulate all valid and confirmed votes cast through electronic voting, together with the votes through proxies.
- D. Registered stockholders shall have until **5:00 PM of July 24, 2023** to cast their votes in absentia. Stockholders will not be allowed to cast votes during the livestream of the 2023 ASM.

Item No.	Subject		Action	
		For	Against	Abstain
I.	Approval of Minutes of the Annual Meeting held on July 28, 2022			
II.	Approval of Management Report and the 2022 Audited Financial Statements contained in the 2022 Annual Report			
III.	Confirmation and Ratification of all acts, contracts and investment made and entered during the period July 28, 2022 to July 27, 2023			
IV.	Election of Directors for the year 2023-2024			
	1. Helen Y. Dee			
	2. Milagros V. Reyes			
	3. Yvonne S. Yuchengco			
	4. Carlos G. Dominguez III-Independent Director			
	<ol> <li>Cesar A. Buenaventura         (For Retention and Reelection as Independent Director)     </li> </ol>			
	6. Eliseo B. Santiago (For Retention and Reelection as Independent Director)			
	7. Lorenzo V. Tan			
V.	Appointment of External Auditors			

# CERTIFICATES OF INDEPENDENT DIRECTORS (ANNEX "C")

### CERTIFICATION OF INDEPENDENT DIRECTOR

- CARLOS G. DOMINGUEZ III, Filipino, of legal age and a resident of No. 208 Camachile, Ayala Alabang Village, Muntinlupa City, after having been duly sworn in accordance with law do hereby declare that:
  - I am a nominee for Independent Director of PETROENERGY RESOURCES CORPORATION.
  - I am affiliated with the following companies or organizations (including Government-Owned and Controlled Corporations):

COMPANY / ORGANIZATION	POSITION	PERIOD OF SERVICE
Lafayette (Philippines) Inc.	President	2006 - 2008
RCBC Capital Corp	Independent Director	2002 - 2016
Manila Electric Corporation	Director	2001 - 2003
Phil. Associated Smelting and Refining Corp.	President	1999 – 2002
Northern Mindanao Power Corp.	Director	1994 - 2006
RCBC Capital Corporation	Chairman	1994 - 2002
United Paragon Mining	Director	1993 - 2016
Philippine Airlines	Chairman & President	1993 1995
Phil. Tobacco Flue Curing Redrying Corporation	President	1992 – 2016
Bassa Redevelopment Corp.	President	1992 - 2016
Retail Specialist Inc.	President	1991 - 2016
BPI Agricultural Development Bank	President	1983 – 1986
BPI	Vice President	1983 - 1986
Davao Fruits Corporation	Exec,Vice President	1975 - 1982
AMS Farming Corporation	Exec.Vice President	1971 - 1975
Rubicon Inc.	Finance Manager	1969 - 1971
First National City Bank	Management Trainee	1965 - 1967
PAST POSITION – GOVERNMENT	POSITION	PERIOD OF SERVICE
Department of Finance	Secretary	2016 - 2022
Land Bank of the Philippines	Chairman	2016 - 2022
Department of Agriculture	Secretary	1987 - 1989
Department of Environment and Natural Resources	Secretary	1986 – 1987

I possess all the qualifications and none of the disqualifications to serve
as an Independent Director of PETROENERGY RESOURCES
CORPORATION, as provided for in Section 38 of the Securities
Regulation Code, its Implementing Rules and Regulations and other
SEC issuances.

4. I am not related to the following director/officer/substantial shareholder of PETROENERGY RESOURCES CORPORATION its subsidiaries and affiliates, other than the relationship provided under the Rule 38.2.3 of the Securities Regulation Code. (where applicable)

OFFICER / SUBSTANTIAL SHAREHOLDER	COMPANY	NATURE OF RELATIONSHIP

- 5. To the best of my knowledge, I am not the subject of any pending criminal or administrative investigation or proceeding.
- 6. I am not in government service or am affiliated with a government agency or GOCC.
- I shall faithfully and diligently comply with my duties and responsibilities as Independent Director under the Securities Regulation Code and its Implementing Rules and Regulations, Code of Corporate Governance and other SEC issuances.
- 8. I shall inform the Corporate Secretary of PETROENERGY RESOURCES CORPORATION of any changes in the abovementioned information within five (5) days from its occurrence.

Done this 15TH day of June 2023, in Pasig City, Philippines.

CARLOS G. DOMINGUEZ III Independent Director

SUBSCRIBED AND SWORN to before me this 15TH day of June 2023, affiant personally appeared before me and exhibited his Philippine Passport No. P5511151A issued on 04 January 2018 and valid until 03 January 2028, as competent evidence of his identity.

Dop. No.:

Page No.

Book No .:

Series of 20

Appointment No. 167 (2023-2014) Notary Public for the Cities of Pasig and San Juan and the Municipality of Pateros

Commission Expires on December 31, 2024 IMT Bidg. ADB Ave. Ortiges Center, Pas.g City Roll of Attorneys No. 66585 MCLE Compliance No. VII-0016267

IEP No. 281214/01-10-2023/RSM PTR No. 9173575/01-23-2023/Pasig City

### CERTIFICATION OF INDEPENDENT DIRECTOR

- I, CESAR A. BUENAVENTURA, Filipino, of legal age and a resident of #27 Kasiyahan Homes, 58 Mckinley Road, Forbes Park, Makati City, after having been duly sworn in accordance with law do hereby declare that:
  - I am a nominee for Independent Director of PETROENERGY RESOURCES CORPORATION and been Independent Director since 1998 to present.
  - I am affiliated with the following companies or organizations (including Government-Owned and Controlled Corporations):

COMPANY / ORGANIZATION	POSITION / RELATIONSHIP	PERIOD OF SERVICE	
Pilipinas Shell Petroleum Corporation	Director	1970 to present	
Pilipinas Shell Foundation Inc.	Founding Chairman	1982 to present	
Buenaventura, Echauz and Partners, Inc.	Chairman	1991 to present	
DMCI Holdings, Inc.	Vice Chairman	1995 to present	
DM Consunji, Inc.	Director	1995 to present	
Mitsubishi Hitachi Power Systems (Phils.), Inc. – formerly Babcokc Hitachi	Chairman	1997 to present	
Semirara Mining Company	Director	1997 to present	
People, Inc.	Director	2005 to present	
Manila International Airport Authority	Director	2010 to present	
Concepcion Industrial Corporation	Director	2014 to present	
Bioomberry Cultural Foundation	Director	2015 to present	
ICTSI Foundation	Director	2015 to present	
The Country Club	Director	2016 to present	
International Container Terminal Services, Inc.	Director	2019 to present	

- I possess all the qualifications and none of the disqualifications to serve
  as an Independent Director of PETROENERGY RESOURCES
  CORPORATION, as provided for in Section 38 of the Securities
  Regulation Code, its Implementing Rules and Regulations and other
  SEC issuances.
- I am not related to the following director/officer/substantial shareholder of PETROENERGY RESOURCES CORPORATION its subsidiaries and affiliates, other than the relationship provided under the Rule 38.2.3 of the Securities Regulation Code. (where applicable)

NAME OF DIRECTOR / OFFICER / SUBSTANTIAL SHAREHOLDER	COMPANY	NATURE OF RELATIONSHIP

- To the best of my knowledge, I am not the subject of any pending criminal or administrative investigation or proceeding.
- I am not in government service or am affiliated with a government agency or GOCC.
- I shall faithfully and diligently comply with my duties and responsibilities
  as Independent Director under the Securities Regulation Code and its
  Implementing Rules and Regulations, Code of Corporate Governance
  and other SEC issuances.
- I shall inform the Corporate Secretary of PETROENERGY RESOURCES CORPORATION of any changes in the abovementioned information within five (5) days from its occurrence.

Done this June 15, 2023 at Pasig City, Philippines.

CESAR A. BUENAVENTURA

Lead Independent Director

SUBSCRIBED AND SWORN to before me this June 15, 2023 affiant personally appeared before me and exhibited his Philippine Passport No. P9753800A issued on 29 November 2018 and valid until 28 November 2028, as competent evidence of his identity.

Doc. No ::

18

Page No.:

5

Book No.:

N

Series of 2023

PASIG C FASIS SAN JUAN PATEROS PHILS.

MARIA CARMELA D. HAUTEA Appointment No. 167 (2023-20:,4)

Notary Public for the Cities of Pasig and San Juan and the Municipality of Pateros Commission Expires on December 31, 2024 7F JMT Bidg. ADB Ave. Ortigas Center, Pasig City Roll of Attorneys No. 66565

MCLE Compliance No. VII-0016267 IEP No. 281214/01-10-2023/RSM PTR No. 0173575/01-23-2023/Pasig City

### CERTIFICATION OF INDEPENDENT DIRECTOR

- I, ELISEO B. SANTIAGO, Filipino, of legal age and a resident of #23 Spinach Street, Valle Verde 5, Pasig City, after having been duly swom in accordance with law do hereby declare that:
  - I am a nominee for Independent Director of PETROENERGY RESOURCES CORPORATION and been Independent Director since 2013 to present.
  - I am affiliated with the following companies or organizations (including Government-Owned and Controlled Corporations):

COMPANY / ORGANIZATION	POSITION / RELATIONSHIP	PERIOD OF SERVICE
Isla Petroleum and Gas Corporation	Member, Executive Committee	2012 to present
Citadel Pacific Ltd.	Independent Director	2016 to present

- I possess all the qualifications and none of the disqualifications to serve
  as an Independent Director of PETROENERGY RESOURCES
  CORPORATION, as provided for in Section 38 of the Securities
  Regulation Code, its Implementing Rules and Regulations and other
  SEC issuances.
- 4. I am not related to the following director/officer/substantial shareholder of PETROENERGY RESOURCES CORPORATION its subsidiaries and affiliates, other than the relationship provided under the Rule 38.2.3 of the Securities Regulation Code. (where applicable)

NAME OF DIRECTOR / OFFICER / SUBSTANTIAL SHAREHOLDER	COMPANY	NATURE OF RELATIONSHIP
		100000

- To the best of my knowledge, I am not the subject of any pending criminal or administrative investigation or proceeding.
- I am not in government service or am affiliated with a government agency or GOCC.
- I shall faithfully and diligently comply with my duties and responsibilities
  as Independent Director under the Securities Regulation Code and its
  Implementing Rules and Regulations, Code of Corporate Governance
  and other SEC issuances.
- I shall inform the Corporate Secretary of PETROENERGY RESOURCES CORPORATION of any changes in the abovementioned information within five (5) days from its occurrence.

Done this June 15, 2023 at Pasig City, Metro Manila, Philippines.

Independent Director

SUBSCRIBED AND SWORN to before me this June 15, 2023, affiant personally appeared before me and exhibited his Tax Identification No. 106-210-036 as competent evidence of his identity.

PATEROS

Doc. No.:

Page No.:

Book No.:

Series of 2023.

MARIA CARMELA DE HAUTEA

Appointment No. 167 (2023-20:4)

Votary Public for the Cities of Pasig and San Juan and the Municipality of Pateros

Commission Expires on December 31, 2024

JMT Bidg. ADB Ave. Ortigas Center, Pasig City Roll of Attorneys No. 66585

MCLE Compliance No. VII-0016267 IEP No. 281214/01-10-2023/RSM PTR No. 0173675/01-23-2023/Pasis; City

### **CERTIFICATIONS**

# (attendance and participation in required trainings)

(ANNEX "D")

 $\frac{https://edge.pse.com.ph/openDiscViewer.do?edge\_no=80f7ac5cb629d7803470cea}{4b051ca8f}$ 



7F JMT Building, ADB Avenue, Ortigas Center, Pasig City 1600, Metro Manila, Philippines

Tel: (+632) 8637-2917 Fax: (+632) 8634-6066 Visit: www.petroenergy.com.ph



December 29, 2022

### SECURITIES AND EXCHANGE COMMISSION

Secretariat Building PICC Complex, Roxas Boulevard Pasay City 1307

Attention Atty. Rachel Esther J. Gumtang-Remalante

Director

Corporate Governance and Finance Department

Subject PetroEnergy Resources Corporation

**Certificate of Completion/Attendance** 

Gentlemen

PetroEnergy Resources Corporation is pleased to furnish the Commission copies of the Certificates of Completion/Attendance of the following Directors/Officers in the required Corporate Governance Seminar for 2022.

1. Helen Y. Dee Chairman

2. Milagros V. Reyes Director / President 3. Yvonne S. Yuchengco Director / Treasurer 4. Eliseo B. Santiago Independent Director

5. Maria Mercedes M. Corrales Independent Director

6. Lorenzo V. Tan Director

7. Francisco G. Delfin, Jr. Vice President 8. Maria Victoria M. Olivar **AVP for Operations** 9. Maria Cecilia M. Diaz De Rivera -Chief Financial Officer 10. Vanessa G. Peralta - AVP, CCU & CIO

11. Samuel V. Torres Corporate Secretary

12. Louie Mark R. Limcolioc **Assistant Corporate Secretary** 

We trust you will find everything in order.

Thank you.

Very truly yours,

LOUIE MARK R. LIMCOLIOC Asst. Corporate Secretary



### **Certificate of Attendance**

is presented to

## Helen Y. Dee

**Rizal Commercial Banking Corporation** 

for attending and participating in the

# 2022 YGC Annual Corporate Governance Seminar "Going from Good to Great"

19 November 2022, 8:30 a.m. to 12 noon
Via Zoom

**BRENT C. ESTRELLA** 

Chief Compliance Officer and Head, Regulatory Affairs Group Rizal Commercial Banking Corporation



### **Certificate of Attendance**

is presented to

## Milagros V. Reyes

**Petroenergy Resources Corporation** 

for attending and participating in the

# 2022 YGC Annual Corporate Governance Seminar "Going from Good to Great"

19 November 2022, 8:30 a.m. to 12 noon
Via Zoom

BRENT C. ESTRELLA

Chief Compliance Officer and Head, Regulatory Affairs Group Rizal Commercial Banking Corporation



## **Certificate of Attendance**

is presented to

## Eliseo Santiago

**Petroenergy Resources Corporation** 

for attending and participating in the

# 2022 YGC Annual Corporate Governance Seminar "Going from Good to Great"

19 November 2022, 8:30 a.m. to 12 noon
Via Zoom

BRENT C. ESTRELLA

Chief Compliance Officer and Head, Regulatory Affairs Group Rizal Commercial Banking Corporation



## **Certificate of Attendance**

is presented to

## Maria Mercedes Corrales

**Mapua University** 

for attending and participating in the

# 2022 YGC Annual Corporate Governance Seminar "Going from Good to Great"

19 November 2022, 8:30 a.m. to 12 noon
Via Zoom

BRENT C. ESTRELLA

Chief Compliance Officer and Head, Regulatory Affairs Group Rizal Commercial Banking Corporation



# CERTIFICATE

THIS CERTIFIES THAT

# <u>Yvonne Yuchengco</u>

has completed the RCBC Digital Academy Executive Learning Series dated May 6, 13, 20, and 27, 2022

Deloitte.



# **Certificate of Attendance**

is presented to

Lorenzo V. Tan

House of Investments, Inc

for attending and participating in the

2022 YGC Annual Corporate Governance Seminar "Going from Good to Great"

19 November 2022, 8:30 a.m. to 12 noon
Via Zoom

BRENT C. ESTRELLA



### **Certificate of Attendance**

is presented to

Francisco G. Delfin, Jr.

**Petroenergy Resources Corporation** 

for attending and participating in the

2022 YGC Annual Corporate Governance Seminar "Going from Good to Great"

19 November 2022, 8:30 a.m. to 12 noon
Via Zoom

BRENT C. ESTRELLA



# **Certificate of Attendance**

is presented to

# Maria Victoria V. Olivar

**Petroenergy Resources Corporation** 

for attending and participating in the

# 2022 YGC Annual Corporate Governance Seminar "Going from Good to Great"

19 November 2022, 8:30 a.m. to 12 noon
Via Zoom

BRENT C. ESTRELLA



# **Certificate of Attendance**

is presented to

### Maria Cecilia L. Diaz de Rivera

**Petroenergy Resources Corporation** 

for attending and participating in the

# 2022 YGC Annual Corporate Governance Seminar "Going from Good to Great"

19 November 2022, 8:30 a.m. to 12 noon
Via Zoom

BRENT C. ESTRELLA



## **Certificate of Attendance**

is presented to

## Vanessa G. Peralta

**Petroenergy Resources Corporation** 

for attending and participating in the

# 2022 YGC Annual Corporate Governance Seminar "Going from Good to Great"

19 November 2022, 8:30 a.m. to 12 noon
Via Zoom

BRENT C. ESTRELLA



# **Certificate of Attendance**

is presented to

Samuel V. Torres

**PMMIC** 

for attending and participating in the

2022 YGC Annual Corporate Governance Seminar "Going from Good to Great"

19 November 2022, 8:30 a.m. to 12 noon
Via Zoom

**BRENT C. ESTRELLA** 



## **Certificate of Attendance**

is presented to

## Louie R. Limcolioc

**Petroenergy Resources Corporation** 

for attending and participating in the

# 2022 YGC Annual Corporate Governance Seminar "Going from Good to Great"

19 November 2022, 8:30 a.m. to 12 noon
Via Zoom

BRENT C. ESTRELLA

# 2022 MINUTES OF ANNUAL STOCKHOLDERS' MEETING

https://petroenergy.com.ph/#!/document/perc\_asm\_28july2022\_final

#### MINUTES OF THE ANNUAL STOCKHOLDERS' MEETING OF PETROENERGY RESOURCES CORPORATION

DATE

July 28, 2022

TIME

4:00 p.m.

MANNER

:

.

Via Zoom Conference Meeting

The Chairman, Ms. Helen Y. Dee, welcomed all the stockholders to the 2022 Regular Annual Stockholders' Meeting (ASM), and mentioned that the ASM will be conducted through online and recorded video-streaming to minimize the risk posed by the continuing COVID-19 pandemic in the country.

The Chairman also mentioned that the procedures for the ASM were embodied in the Company's Definitive Information Statement duly approved by the Securities and Exchange Commission (SEC). She added that the Stockholders were advised to register online to accord them the opportunity to participate in the ASM; that only questions and concerns submitted online prior to the given deadline will be addressed during the ASM; and that those given during the ASM will be addressed through email after the ASM and will be included in the minutes, accordingly.

The incumbent members of the Board of Directors of the Company, who were then present, were thereafter introduced while their photos were shown on-screen, as follows:

Ms. Helen Y. Dee

Chairman

Ms. Milagros V. Reyes

Director/President

Ms. Yvonne S. Yuchengco

Director/Treasurer

Mr. Cesar A. Buenaventura

Lead Independent Director

Ms. Maria Mercedes M. Corrales - Independent Director

Mr. Eliseo B. Santiago

Independent Director

Mr. Lorenzo V. Tan

Director

#### I. CERTIFICATION OF SERVICE OF NOTICE

The Corporate Secretary, Atty. Samuel V. Torres, was called to submit proof of the Notice of Meeting. The Corporate Secretary certified that, pursuant to the alternative mode for distributing and providing the notice of meeting in connection with the holding of the ASM for 2022, notices of the meeting were sent to all stockholders of record as of June 15, 2022 in four (4) ways to reach as many stockholders as possible.

First, through publication of the Notice of the ASM, including the agenda, for two (2) consecutive days on June 29, 2022 and June 30, 2022 in The Manila Bulletin and in the Philippine Star, both in print and online editions, as evidenced by the Affidavits of Publication executed by the respective representatives of said publishers. Second, by disclosure with the Philippine Stock Exchange. Third, by posting on the Company's website. Finally, through email for those who have successfully registered online, consistent with applicable SEC Rules and the Company's internal guidelines on participation by electronic means of communication or in absentia.

#### II. DETERMINATION OF QUORUM / CALL TO ORDER

The Corporate Secretary certified that there was a quorum for the transaction of any business that may be properly brought before the Body, that out of 568,711,842 outstanding shares entitled to vote, a total of 418,078,268 shares are present, 66,967 shares in person and 418,011,301 shares in proxy, representing 73.51% of the total outstanding shares. On the basis of the Corporate Secretary's certification, the Chairman called the meeting to order.

### III. APPROVAL OF THE MINUTES OF THE LAST REGULAR ANNUAL STOCKHOLDERS' MEETING HELD ON JULY 29, 2021

The Chairman mentioned that the minutes of the last Regular Annual Stockholders' Meeting held on July 29, 2021 were made available in the Company's website. Stockholders owning 73.51% of the outstanding shares have voted in favor of the following resolution: "RESOLVED, That the Minutes of the Regular Annual Stockholders' Meeting held on July 29, 2021 be, as it is hereby, approved."

### IV. APPROVAL OF MANAGEMENT REPORT AND THE 2021 AUDITED FINANCIAL STATEMENTS

The Chairman announced that the Board of Directors, in a meeting held immediately prior to the stockholders' meeting, approved the declaration of 5% cash dividend, or P0.05 per share, to all stockholders of record as of August 15, 2022 and such cash dividend will be payable on September 8, 2022.

She then requested the President, Ms. Milagros V. Reyes, to deliver the Management Report as follows:

"Dear Fellow Stockholders:

As conveyed in our Annual Report, our Company's consolidated net income in 2021 ended at Php 665 Million, a 3% increase from 2020. We continue to gain returns from our renewable energy (RE) venture as our geothermal, wind, and solar power plants produced 446,000 MW of power last year delivering Php 2.67 Billion in revenues and more significantly abating 316,000 metric tons of carbon dioxide. Our fruitful investment in RE and our pledge to protect the planet, have pushed us towards our next big move – to go entirely renewables.

And we are pleased to report several gains on this strategy. We were awarded with three (3) service contracts to develop 4,000 MW of offshore wind power projects in the country, two (2) service contracts to build and operate solar projects in Luzon and Visayas, and more recently, our onshore Nabas wind power project expansion in Aklan bagged a 20-year power supply agreement under the Green Energy Auction Program (GEAP) of the Department of Energy (DOE).

While we celebrate these positive events, what we are more proud of is how our business achievements translate to a shared value with our people and host communities. Through our We Power H.E.L.P. CSR program, we were able to enhance the resources and human potential of our host communities where we operate. A mandate that is very much an integral part of PetroEnergy's mission.

Our CSR efforts can be traced back to 2006 when we supported public education by sponsoring teachers' trainings for 1,100 teachers across the country. Being a member of YGC and an affiliate of one of pioneering schools in the country, the Mapua schools, education is a cause that is very close to our hearts. Since 2015, we provided scholarship grants and values formation to 50 scholars, from which there are now professional mechanical, electrical, civil, and marine engineers, two (2) are graduates of information technology, and 10 have completed culinary arts and management. Most of them are now working in foreign companies and local public and private firms.

In 2009 when we started our geothermal project, we were presented the opportunity to interact closely with our communities and design more inclusive projects that address their immediate needs. And through our participatory approach to community-building, we were able to transform villages into progressive communities by helping them with their basic needs such as clean water system, electricity for those who have been without electricity for 50 years, quality education, and medical services. Our goal of producing self-sustaining and resilient communities have enabled us to successfully organize chili farmers in Tarlac and women weavers in Aklan to be more productive members of their communities. It is our hope to inspire change and progress, in places where we operate. This is our way of contributing to building our nation's economic and social capital.

And with your continuous support our fellow Shareholders, we are confident that we can continue providing optimum value to our Shareholders and carrying out our mission of uplifting people and communities.

Thank you."

After the President's presentation, the Corporate Secretary informed that the Stockholders owning 73.51% of the outstanding shares have voted in favor of the following resolution:

"RESOLVED, as it is hereby resolved, that the 2021 Management Report and the 2021 Audited Financial Statements, as made available to the stockholders, be as they are hereby, noted and approved."

V. CONFIRMATION AND RATIFICATION OF ALL ACTS, RESOLUTIONS, CONTRACTS AND INVESTMENTS MADE AND ENTERED INTO BY THE BOARD OF DIRECTORS AND MANAGEMENT DURING THE PERIOD JULY 29, 2021 TO JULY 28, 2022

A resolution for the confirmation and ratification of all acts, resolutions, contracts and investments made and entered into by the Management and/or the Board of Directors for the period July 29, 2021 to July 28, 2022 was shown on the screen. After which, the Corporate Secretary informed that stockholders owning 73.51% of the outstanding shares have voted in favor of the resolution, to wit:

"RESOLVED, as it is hereby resolved, that all acts, resolutions, contracts and investments made by Management and/or the Board of Directors for the period July 29, 2021 to July 28, 2022, be as they are hereby confirmed, ratified and approved."

#### VI. ELECTION OF SEVEN (7) MEMBERS OF THE BOARD OF DIRECTORS FOR THE YEAR 2022-2023

The Chairman then tackled the next item in the Agenda. She asked asked the Corporate Secretary if he has the list of nominees to the Board of Directors. The Corporate Secretary replied in the affirmative, and that, as of July 15, 2022, the deadline for nominations, seven (7) nominees were screened and short-listed by the Corporate Governance Committee for election as members of the Board of Directors, namely:

1. HELEN Y. DEE – Director
2. MILAGROS V. REYES – Director
3. YVONNE S. YUCHENGCO – Director

CESAR A. BUENAVENTURA – Independent Director
 MARIA MERCEDES M. CORRALES – Independent Director
 ELISEO B. SANTIAGO – Independent Director

LORENZO V. TAN – Director

The Corporate Secretary underscored that among these nominees, Independent Directors, Mr. Cesar A. Buenaventura and Mr. Eliseo B. Santiago, reached the nine (9) years term limit as Independent Directors in 2022. Mr. Buenaventura and Santiago were. however. nominated for retention reelection as Independent Directors. He then explained that under the Company's Manual on Corporate Governance and as warranted by the SEC Memorandum Circular No. 19, Series of 2016, the Independent Directors may be retained and reelected upon meritorious justification/s and Stockholders' approval. The justifications for said retention and reelection have been provided to the Stockholders in advance through the Information Statement.

The Corporate Secretary informed that all the shares represented in the meeting or 418,078,268 shares (73.51%) of the outstanding shares, have been voted in favor of the election of all the seven (7) nominees, including the extension and retention of Mr. Buenaventura and Mr. Santiago as Independent Directors.

The Chairman then proclaimed the above-named nominees as elected members of the Board of Directors of the Corporation for the year 2022-2023.

### VII. APPOINTMENT OF THE COMPANY'S EXTERNAL AUDITORS

The Chairman stated that the Audit Committee recommended the re-appointment of the firm SyCip Gorres Velayo & Company (SGV) as the Company's external auditor for the year ending December 31, 2022.

The Corporate Secretary informed that Stockholders owning 73.51% of the outstanding shares have voted in favor of the resolution reappointing SGV as external auditor for the year ending December 31, 2022, to wit:

"RESOLVED, That the auditing firm SyCip Gorres Velayo & Company be, as it is hereby, reappointed as External Auditor of the Company for the calendar year ending December 31, 2022."

#### VIII. OTHER MATTERS

The Chairman requested the Corporate Secretary to report the comments and questions submitted to the Company prior to the stated deadline.

The Corporate Secretary then informed that one of the Stockholders, Mr. Jerry T. Chua, submitted his questions which were shown on the screen as follows:

- What is the current attributable capacity of the Company and target attributable capacity by 2025 and 2030?
- Is the Company prioritizing solar projects over geothermal and wind? If yes, what is the rationale for this strategy?
- 3. Are there plans to eventually expand the capacity of Maibarara Geothermal and Nabas Wind Power?

- What is the timetable for the Company to conclude the feasibility study & pre-development works of the three new offshore wind blocks covering offshore northern Luzon, northern Mindoro, and eastern Panay?
- 5. Has the Company signed a MOU with a (Danish) technical/financial partner?
- 6. Will the Company maintain operating control of the highly capital intensive offshore wind projects or open to getting diluted to a minority stake?

The President addressed Mr. Chua's questions.

In response to the questions, the President reported that the Company's current attributable capacity is 138MW. The Company aims to increase its attributable capacity to ~178MW by 2024, and to at least 200 MW by 2030.

The President added that solar farms are faster to put up and the cost to develop the same is lower than that of wind and geothermal. Since the returns are comparable, the Company would prioritize solar.

If the company is to attain its capacity goal, there would be a need to expand its geothermal and wind projects. These are in the Company's focused projects list, especially since the Company has been granted an allocation through the Green Energy Auction Program of the Department of Energy for its wind project in Nabas, Aklan.

As to the offshore wind projects, the President reported that this is in the longer term. The Company is given five (5) years to complete the feasibility studies for the projects with its Danish Company partner with whom a Memorandum of Understanding (MOU) was executed for the study phase. The Company will make its decisions on the operating control after said studies are completed.

#### IX. ADJOURNMENT

Since no other business was brought to the table and that no other questions have been received from the stockholders within the stated deadline nor during the meeting, the meeting was adjourned upon motion duly made and seconded.

ATTY. SAMUEL V. TORRES

ATTEST:

Chairman

#### PETROENERGY RESOURCES CORPORATION

2022 Annual Stockholders' Meeting List of Attendees

#### PRESENT:

Mr. Helen Y. Dee

Chairman
 Makati City

Ms. Milagros V. Reyes

- Director/President

Pasig City

Ms. Yvonne S. Yuchengco

- Director/Treasurer

Makati City

Mr. Cesar A. Buenaventura

Lead Independent Director

Makati City

Ms. Maria Mercedes Corrales

- Independent Director

Muntinlupa City

Mr. Eliseo B. Santiago

- Independent Director

Portland, Oregon

Mr. Lorenzo V. Tan

- Director

Makati City

#### OFFICERS:

Atty. Samuel V. Torres

Corporate Secretary

Corporate Information Officer

Atty. Louie Mark R. Limcolioc

Asst. Corporate Secretary

Compliance Officer

Alternate Information Officer

AVP for Corporate and Legal Affairs (PetroEnergy Resources Corporation)

Mr. Francisco G. Delfin, Jr.

- Vice President

(PetroEnergy Resources Corporation)

Ms. Maria Victoria M. Olivar

- AVP for Operations

(PetroEnergy Resources Corporation)

Mr. Paul Elmer C. Morala

AVP for Power Plant Operations

(PetroGreen Energy Corporation)

Ms. Maria Cecilia L. Diaz De Rivera - Chief Financial Officer

(PetroEnergy Resources Corporation)

Ms. Vanessa G. Peralta

- Data Privacy Officer

(PetroEnergy Resources Corporation)

### STOCKHOLDERS/OTHERS:

Ms. Carlota R. Viray	Consultant
Jerry T. Chua	Stockholder
Maria Carmela Hautea	PGEC
Irene S. Samaniego	PERC
Helen D. Agtarap	PERC
Emer T. Azul	PERC
Lordes May L. Duenas	PERC
Luzviminda B. Ledda	PGEC
Kenneth Lee	SGV & Co.
Anna Lea C. Bergado	SGV & Co.
Leah Grace Ignacio	SGV & Co.
Jun Torres	SGV & Co.
Martin C. Guantes	SGV & Co.
Paulo Y. Abaya	Malayan
Xavier Y. Zialcita	RCBC
Maria Elisa De Lara	House of Investments, Inc.
Alexander Anthony Galang	House of Investments, Inc.
Victoria Tomelden	House of Investments, Inc.
Gema Cheng	House of Investments, Inc.
Ring Joven	House of Investments, Inc.
Tess Bautista	House of Investments, Inc.
Ruth Francisco	House of Investments, Inc.

#### MODERATORS:

Ms. Vanessa G. Peralta Ms. Janet Millicent P. Oriel Ms. Maritess D. Reyes

NOTE: Bulk of the shares represented are those of YGC. The remainder are those of the Company's Directors and officers and other unaffiliated persons.

- END OF LIST -

### 2022 AUDITED FINANCIAL STATEMENTS

 $\frac{https://edge.pse.com.ph/openDiscViewer.do?edge\_no=feb10c1ee63b19009e4}{dc6f6c9b65995}$ 

Re: CGFD\_PETROENERGY RESOURCES CORPORATION\_2022 17A Report

ICTD Submission <ictdsubmission+canned.response@sec.gov.ph>

Mon 4/17/2023 10:51 PM

To: PetroEnergy Corporate Affairs < corpaffairs@petroenergy.com.ph>

CAUTION: This email originated from outside of the organization. Do not click links or open attachments unless you recognize the sender and know the content is safe.

Thank you for reaching out to <a href="ictdsubmission@sec.gov.ph">ictdsubmission@sec.gov.ph</a>. Your submission is subject for Verification and Review of the Quality of the Attached Document only for **Secondary Reports**. Official copy of the submitted document/report with Barcode Page (Confirmation Receipt) will be made available after 7 working days via order from receipt through the SEC Express System at <a href="https://secexpress.ph/">https://secexpress.ph/</a>. Or you may call 8737-8888 for further clarifications.

#### **NOTICE**

Please be informed that selected reports should be filed through <u>ELECTRONIC FILING AND SUBMISSION</u> <u>TOOL (EFAST)</u>. <u>https://cifss-ost.sec.gov.ph/user/login</u>

such as: AFS, GIS, GFFS, LCFS, LCIF, FCFS. FCIF, IHFS, BDFS, PHFS etc. ANO, ANHAM, FS-PARENT, FS-CONSOLIDATED, OPC\_AO, AFS WITH NSPO FORM 1,2,3 (FOUNDATIONS)

Further, pursuant to SEC Memorandum Circular No. 3, series of 2021, scanned copies of the printed reports with wet signature and proper notarization shall be filed in **PORTABLE DOCUMENT FORMAT (PDF)** Secondary Reports such as:

17-A, 17-C, 17-L, 17-Q, ICASR, ICA-QR, ICA-AR, 23-A, 23-B, I-ACGR, ACGR, Monthly Reports, Quarterly Reports, Letters, OPC(ALTERNATE NOMINEE),GIS-G, 52-AR, IHAR,AMLA-CF,NPM,NPAM, BP-FCLC, CHINESEWALL, 39-AR,36-AR, PNFS, MCG, S10/SEC-NTCE-EXEMPT, through email at

#### ictdsubmission@sec.gov.ph

FOR MC28, please go to SEC website:

https://apps010.sec.gov.ph

For your information and guidance.

Thank you and keep safe.

#### **COVER SHEET**

																						A	S	o	ı	4	-	0	8	8	8	0
	SEC Registration Number																															
P	E	T	R	O	Е	N	E	R	G	Y		R	Е	S	O	U	R	C	E	S		C	O	R	P	O	R	A	T	I	O	N
A	N	D		S	U	В	S	I	D	I	A	R	I	E	S																	
(Company's Full Name)																																
7	T	Н		F	L	0	o	R		J	M	T		В	U	I	L	D	I	N	G											
A	D	В		A	V	E	N	U	E		O	R	T	I	G	A	S		C	E	N	T	E	R								
P	A	S	I	G		C	I	T	Y																							
(Business Address: No. Street City/Town/Province)																																
Maria Cecilia L. Diaz De Rivera  (Contact Person)  (Company Telephone Number)																																
Form Type																																
1 2 3 1 0 7 2 9 Month Day																																
Month Day (Fiscal Year)  Month Day (Annual Meeting																																
(Secondary License Type, If Applicable)																																
	. D			.1																							1 1		1 //	~		
Dept. Requiring this Doc.  Amended Articles Number/Section																																
1,991 Total Amount of Borrowings																																
Total No. of Stockholders Domestic Foreign																																
												200		 lich	. <b></b> ed by	SF	 C Pe		 mel (													
											0 00	acc	omp	11311	.u 0,	, DL	010	1301	inci ·	conc	CIIIC	·u										
File Number LCU																																
Document ID Cashier																																
			S	ΤА	MΡ	S													1	Rem	arks	· Ple	ase	use F	RΙΔ	CK :	ink f	or so	rann	ino 1	ourp	oses

#### SECURITIES AND EXCHANGE COMMISSION

#### SEC FORM 17-A, AS AMENDED ANNUAL REPORT PURSUANT TO SECTION 17 OF THE SECURITIES REGULATION CODE AND SECTION 141 OF THE CORPORATION CODE OF THE PHILIPPINES

1.	For the fiscal year ended <u>December 31, 2022</u>	
2.	SEC Identification Number <u>ASO94-08880</u> 3. BIR Tax Identification No.	004-471-419-000
4.	Exact name of issuer as specified in its charter PetroEnergy Resources Corpo	<u>oration</u>
5.	Metro Manila, Philippines  Province, Country or other jurisdiction of incorporation or organization  6. [SI]  Industry Classification	EC Use Only) on Code:
7.	7th Floor, JMT Building, ADB Avenue, Ortigas Center, Pasig City Address of principal office	1605 Postal Code
8.	(632) 8637-2917 Issuer's telephone number, including area code	
9.	Not Applicable Former name, former address, and former fiscal year, if changed since last re	eport.
10.	. Securities registered pursuant to Sections 8 and 12 of the SRC, or Sec. 4 and	8 of the RSA
	Title of Each Class  Number of Shares of Coand Amount of Debt On	ommon Stock Outstanding utstanding
	Common (par value of ₱1.00/share) 568,711,5	842
11.	. Are any or all of these securities listed on a Stock Exchange	
	Yes [X] No [ ]	
	If yes, state the name of such stock exchange and the classes of securities lis <a href="Philippine Stock Exchange">Philippine Stock Exchange</a>	ted therein:
12.	. Check whether the issuer:  (a) has filed all reports required to be filed by Section 17 of the SRC and SRC 11 of the RSA and RSA Rule 11(a)-1 thereunder, and Sections 26 and 141 Philippines during the preceding twelve (12) months (or for such shorte required to file such reports);	of The Corporation Code of the
	Yes [X] No [ ]	
	(b) has been subject to such filing requirements for the past ninety (90) days.	
	Yes [X] No [ ]	
12	As of December 31, 2021, the aggregate market value of the voting stoc	k hald by non affiliates for the

13. As of December 31, 2021, the aggregate market value of the voting stock held by non-affiliates for the Company amounts to One Billion Nine Hundred Six Million Six Hundred Twenty Five Thousand One Hundred Ninety Eight pesos (\$\P\$1,906,625,198) or 397,213,583 shares at P 4.80 per share.

### APPLICABLE ONLY TO ISSUERS INVOLVED IN INSOLVENCY/SUSPENSION OF PAYMENTS PROCEEDINGS DURING THE PRECEDING FIVE YEARS:

14. Check whether the issuer has filed all documents and reports required to be filed by Section 17 of the Code subsequent to the distribution of securities under a plan confirmed by a court or the Commission.

Not Applicable.

#### DOCUMENTS INCORPORATED BY REFERENCE

- 15. The following documents are incorporated by reference:
  - 2022 Consolidated Audited Financial Statements (Consolidated AFS)
  - 2022 Parent Audited Financial Statements (Parent AFS)
  - 2022 Sustainability Report

#### TABLE OF CONTENTS

		Page No						
PART I -	BUSINESS AND GENERAL INFORMATION							
Item 1.	Business Development	5						
Item 2.	Properties	20						
Item 3.	Legal Proceedings	20						
Item 4.	Submission of Matters to a Vote of Security Holders	20						
PART II	- OPERATIONAL AND FINANCIAL INFORMATION							
Item 5.	Market for Registrant's Common Equity and Related							
	Stockholders Matters	21						
Item 6.	Management's Discussion and Analysis or Plan of Operation	23						
Item 7.	Financial Statements	35						
Item 8.	Changes and Disagreements with Accountants on Accounting and Financial Disclosure	35						
	Accounting and Financial Disclosure	33						
PART III	I – CONTROL AND COMPENSATION INFORMATION							
Item 9.	Directors and Executive Officers of the Registrant	36						
Item 10.	Executive Compensation	42						
Item 11.	Security Ownership of Certain Beneficial							
	Owners and Management	43 44						
Item 12.	Item 12. Certain Relationships and Related Transactions							
PART IV	– EXHIBIT AND SCHEDULES							
Item 13.	Exhibits	45						
	a.) 2021 and 2020 Audited Financial Statements with Statement of							
	Management Responsibility Letter							
	b.) Supplementary information and disclosures required on SRC Rule 68 and 68.1 as amended							
	c.) Report on SRO Proceeds							
	d.) Sustainability Report							
	e.) General Form for Financial Statements (GFFS)							
	f.) Reports on SEC Form 17-C (Current Reports)							
Item 14.	General Notes to Financial Statements	46						
SIGNATU	JRES	47						

#### PART I - BUSINESS AND GENERAL INFORMATION

#### **Item 1 - Business Development**

PetroEnergy Resources Corporation ("PERC" or "PetroEnergy" or the Parent Company) is a publicly-listed domestic corporation. Its registered office and principal place of business is 7/F, JMT Building, ADB Avenue, Ortigas Center, Pasig City.

PERC was organized on September 29, 1994 as Petrotech Consultants, Inc. to provide specialized technical services to its then parent company, Petrofields Corporation, and to companies exploring for oil in the Philippines.

In 1997, PERC simultaneously adopted its present name and changed its primary purpose to oil exploration and development and mining activities. Subsequently in 1999, PERC assumed Petrofields' oil exploration contracts in the Philippines and the Production Sharing Contract covering the Etame discovery block in Gabon, West Africa.

On August 11, 2004, PERC's shares of stock were listed at the PSE by way of introduction.

In 2009, following the enactment of Republic Act No. 9513, otherwise known as the "Renewable Energy Act of 2008" (RE Law), PERC amended its articles of incorporation to include among its purposes the business of generating power from renewable sources such as, but not limited to, biomass, hydro, solar, wind, geothermal, ocean and such other renewable sources of power.

On March 31, 2010, PERC incorporated PetroGreen Energy Corporation (PetroGreen or PGEC), its 77%-owned subsidiary (90%-owned in 2021) to act as its renewable energy arm and holding company. PGEC ventured into renewable energy development and power generation through its subsidiaries and affiliate: (a) Maibarara Geothermal, Inc. (MGI, 65%-owned) - owner and developer of the 20 MW Maibarara Geothermal Power Project (MGPP-1) in Santo Tomas, Batangas and its expansion, the 12 MW MGPP-2; (b) PetroSolar Corporation (PetroSolar, 56%-owned) - owner and developer of the 50MW<sub>DC</sub> Tarlac Solar Power Project (TSPP-1) in Tarlac City and its 20 MW<sub>DC</sub> expansion, TSPP-2; and (c) PetroWind Energy, Inc. ("PetroWind", 40%-owned) - owner and developer of the 36 MW Nabas Wind Power Project (NWPP-1) in Nabas and Malay, Aklan.

MGI and PetroSolar are effectively indirect subsidiaries of PetroEnergy through PetroGreen. PetroGreen owns majority of the voting power of MGI and PetroSolar. PetroEnergy, PetroGreen, MGI and PetroSolar are collectively referred to as the "Group" and were incorporated in the Philippines.

#### **Business of Issuer**

#### **Description of Business**

The Group's four (2) main energy businesses are: (1) upstream oil exploration and (2) development, and power generation from renewable energy resources such as, (a) geothermal, (b) solar, and (c) wind, through the Group's affiliate. PetroWind.

#### (1) Upstream Oil Exploration and Development

Oil and gas are buried several thousands of meters underneath the earth. The explorationist, therefore, neither sees nor touches his target. This lack of physical access, however, is compensated by applying various geological, geophysical, and geochemical exploration tools.

In the actual drilling of hydrocarbon, computer-guided drilling rigs dig rock layers several kilometers below the surface. In offshore exploration and production, robot submarines are used to emplace and control subsea equipment and materials. These intensive application of modern technology requires large amounts of capital. Oil exploration companies worldwide had adopted the prudent strategy of pooling together in a consortium to pursue exploration in order to distribute risk and minimize financial exposures.

The common financial arrangement between host countries and the exploration companies is the sharing in costs and revenues from the sale of the hydrocarbon products. The host country partakes in the costs by allowing the explorationists to recover an agreed percentage of the historical costs before the net proceeds are divided between the government and the consortium.

#### Oil Exploration and Development Projects

The principal properties of the Company consist of various oil areas located in the Philippines and in Gabon. Petroleum production is on-going in the Etame (Gabon) concession, while the other petroleum concessions in the Philippines are still in the advances exploration stages or pre-development stages. The following are a brief description and update on these projects.

#### **Foreign Operations**

#### Gabon, West Africa

The Group holds approximately 2.53% participating interest in the Exploration and Production Sharing Contract covering the Etame block in Gabon, West Africa (the "Etame Marin Permit"). The other parties in the consortium are Addax Petroleum Etame, Inc. (33.90%) and VAALCO Gabon (Etame), Inc. (63.58%) (the "Gabon Consortium"), are leaders in their respective areas of operation. VAALCO is the Consortium's operator, and is in charge of conducting the exploration and production activities in the Gabon contract area.

The EPSC is a contract with the Gabonese Government that gives the holder of the said EPSC exclusive rights and obligations to perform exploration, exploitation, and production activities and in the case of the consortium, within the Etame Marin Permit area.

In August 2021, the Consortium entered into a Bareboat Charter Agreement and Operating Agreement with World Carrier Offshore Services Corporation (World Carrier) to provide and operate a Floating Storage and Offloading (FSO) unit at the Etame Marin field for up to eight (8) years with additional option periods available upon the expiration of the current 20-year Floating Production, Storage and Offloading (FPSO) contract with BW Offshore in September 2022.

In December 2021, the consortium commenced a four-well drilling program in the Etame, Avouma and North Tchibala fields using the Borr Norve jack-up drilling rig, aimed to sustain field production to above 20,000 BOPD.

Etame-8H sidetrack was completed in February 2022. Avouma-3H sidetrack was completed in April 2022, South Tchibala-1HB sidetrack in July 2022, and North Tchibala-2H sidetrack in November 2022. Workovers were also conducted on Ebouri-2H, North Tchibala-1H and Southeast Etame-4H wells within 2022. This resulted in an increase in overall crude production of ~18,000-20,000 BOPD by the end of 2022.

Given the extended EPSC period, the Consortium is currently firming up the most feasible Integrated Field Development Plan (IFDP) to extract the remaining recoverable oil volumes until at least 2028 up to 2038 (final extension). This IFDP may include: 1) production from sour oil reserves, 2) outfield drilling opportunities, and 3) facility maintenance strategies.

#### Update on Production

Production was routed to the Petroleo Nautipa, the spread-moored (FPSO) vessel from the Etame, Avouma-Southeast Etame-North Tchibala and Ebouri platforms, and from the wells tied to the subsea Etame manifold. The produced oils were processed and exported from the FPSO, which had a storage capacity of one million barrels of oil (MMBO).

Throughout 2022, facility reconfiguration works were being completed in parallel for the hook-up and commissioning of the new FSO vessel Teli, which replaced the Petroleo Nautipa FPSO vessel in mid-October 2022. The FSO vessel is now operational and receiving crude from all Etame Marin platform wells. The two (2) old subsea wells – Etame-6H and Etame-7H – which were originally connected directly to the old Petroleo Nautipa FPSO, have been hooked-up to the FSO last December 30, 2022. Final punchlist items are currently being completed.

Crude production comes from four (4) oil fields (Etame, Avouma, Ebouri and North Tchibala).

In 2022, total crude production reached 5.94 MMBO. The Consortium managed 11 liftings, resulting in net crude export of 5.133 MMBO, with crude oil market prices ranging from US\$ 76 – US\$ 133 per barrel.

In 2021, total crude production reached 5.42 MMBO. The Consortium managed 11 liftings, resulting in net crude export of 5.867 MMBO, with crude oil market prices ranging from US\$ 50 – US\$85 per barrel.

In 2020, total crude production reached 6.57 MMBO. The Consortium managed 11 liftings, resulting in a net crude export of 6.02 MMBO, with crude oil market prices ranging from US\$ 17 – US\$66 per barrel.

Since the Gabon oilfield has been put on-line in 2002, a total of 130 MMBO have been extracted to date over the last 20 years.

#### **Philippine Operations**

#### SC 6-A - Octon-Malajon Block

This is one of the first exploration areas in offshore Palawan. It includes about 165,000 hectares of relatively shallow water areas where a string of wells has found non-commercial oil accumulations in varied reservoir horizons. DOE granted in June 2009 the final 15-year extension of the SC-6A service contract.

In 2019, consortium operator Philodrill completed seismic interpretation and mapping works for the northern portion of the Octon-Malajon block, using recent and old SC 6A seismic data and subsurface data from the adjacent Galoc

In 2020, Philodrill engaged Dubai-based consultants LMKR to conduct Quantitative Interpretation (QI) works to determine possible drilling opportunities in the northern portion of the block (Malajon field); the results of which were provided to the consortium in January 2021.

In March 31, 2021, Philodrill gave notice to the DOE that the Joint Venture has elected not to enter the 12<sup>th</sup> year of the final 15-year term of SC 61 and consequently surrender the Service Contract. The limited term remaining in the SC 6-A until its expiry in February 2024 exacerbated by the Covid-19 situation, greatly hampered the timely execution of the programs that the Joint Venture envisage undertaking to pursue appraisal programs and potential development opportunities in the area.

The DOE formally approved the relinquishment of SC 6-A on September 05,2022.

Following the above, as of December 31, 2021, the Group has written –off the P159.298 million deferred cost.

PERC held a 16.667% participating interest in SC 6-A

#### SC 14-C2 - West Linapacan, Northwest Palawan

West Linapacan was discovered in the early 1990s. It produced oil from 1992 to 1996, peaking at 18,000 BOPD, before it was shut-in due to early water incursion.

The SC 14C2 Consortium, led by operator Philodrill Corp., negotiated with a potential farmee for the drilling of potential drilling targets, in exchange for a majority share and Operatorship of SC 14C2. This farm-in is subject to the approval of the Department of Energy (DOE).

While the consortium awaited the farmee's completion of the farm-in documentation, Philodrill continued to do in-house G&G work over at the West Linapacan area at the interim. For compliance, a "Transition Work Program and Budget, covering November 2020 to March 2021 was submitted to the DOE in November 2020 and was approved.

Throughout the second half of 2021 and 2022, the SC 14-C2 consortium proceeded with a third-party technical evaluation of the West Linapacan B field, to assess potential production opportunities. SC 14-C2 is due to expire in December 2025.

Due to the limited term remaining, the Group assessed the recoverability of the investment included in "Wells, platforms and other facilities" account under "Property, plant and equipment" and recorded Impairment loss amounted to \$\mathbb{P}\$144.40 million in 2021 (nil in 2020 and 2019).

As of December 31, 2021 and 2020, the investment amounts to ₱61.92 million and ₱206.32 million, respectively.

PERC holds a 4.137% participating interest in SC 14C2.

#### SC 75 - Offshore Northwest Palawan

Service Contract 75 (SC 75) was signed on December 27, 2013 with partners PXP Energy Corporation (50%) and PNOC-Exploration Corporation (35%). The block covers the West Philippine Sea with an area of 616,000 hectares.

On October 14, 2020, the Department of Energy (DOE) issued a formal notice to the SC 75 consortium, lifting the Force Majeure imposed since September 2015. Through this letter, the consortium was notified to resume its Work Program commitments under SC 75, including the committed  $\sim$ 1,000 sq.km 3D seismic survey over the identified leads in SC 75.

On January 06, 2022, the SC 75 consortium officially engaged Shearwater Geoservices Ltd. for the ~1,100 sq.km 3D seismic survey over SC 75 using the M/V Geo Coral seismic vessel. However, the programmed 3D seismic acquisition campaign was suspended on April 06, 2022 after Operator PXP Energy Corporation received a written directive from the DOE to put all exploration activities on hold until the Security, Justice and Peace Coordinating Cluster (SJPCC) issues the necessary clearance to proceed. On April 11, 2022, PXP declared a Force Majeure event over the suspended seismic survey.

The SC 75 consortium is awaiting further instructions from the DOE, while all contracted vessels and personnel for the seismic survey have since demobilized from the SC 75 area.

As of December 31, 2022 and 2021, the corresponding percentages of the Group's participation in the various Petroleum SC areas are as follows:

Gabonese Oil Concessions	2.525%
SC 14C2 - West Linapacan	4.137%
SC 75 - NW Palawan	15.000%

The oil revenues are derived from Gabon Operations. All contractual obligations with the Gabonese Government are complied with. The Philippine contracts are in exploration stage and some contracts are being farmed out to reduce risk inherent to the business.

#### (2) Development, and power generation from Renewable Energy Resources

#### (a) Geothermal Energy

#### Maibarara Geothermal Power Project

Geothermal Renewable Energy Service Contract (GRESC) No. 2010-02-012

Following the DOE's Philippine Energy Contracting Round for Geothermal in 2009, PetroEnergy signed the Service Contract for the Maibarara Geothermal Power Project (MGPP) on February 1, 2010. PetroEnergy then conducted pre-development activities in 2010 to 2011. In order to carry out the development and operations of the MGPP, PetroEnergy (through its subsidiary, PetroGreen) then created Maibarara Geothermal, Inc. (MGI) along with Trans-Asia Oil and Energy Development Corporation ("Trans-Asia"), subsequently renamed as PHINMA Energy Corporation or "PHINMA", and now known as ACEN Corporation or ("ACEN") and PNOC Renewable Corporation (PNOC RC), with 65%, 25%, and 10% equity ownerships, respectively.

In June 2019, ACEN, the energy platform of Ayala Corporation, completed the acquisition of PHINMA, including PHINMA's 25% share in MGI.

#### 20 MW Maibarara-1 Geothermal Power Plant (MGPP-1)

The DOE confirmed the commerciality of the 20-MW MGPP-1 in 2011, allowing MGI to proceed with the MGPP's development stage, involving 1) the drilling of two (2) wells to complete the steam production and reinjection well capacities, and 2) the construction of the steamfield and power plant facilities. The MGPP-1's

115kV Transmission Line system was successfully connected to the existing Manila Electric Company (MERALCO) line in September 2013. Upon completion of the reliability and performance testing, the MGPP-1 went on commercial operations on February 8, 2014. All electricity generated are sold to offtaker, ACEN, following the aforementioned acquisition of PHINMA by ACEN.

On February 08-27, 2021, the Maibarara-1 facility had a scheduled minor maintenance shutdown. Various maintenance activities for the unit's mechanical and electrical, and instrumentation facilities, as well as for the switchyard and transmission lines, were carried-out by MGI technical staff and private contractors.

MGPP-1 underwent its second major preventive maintenance shutdowns (PMS) in February 2022; the first having been conducted in 2016.

On the steamfield side, the two (2) production wells dedicated to MGPP-1 operations—Mai-6D and MB-12D—continued to behave consistently with dynamic but sustainable production.

MGPP-1 exported 134.48 GWh and 157.60 GWh of electricity in 2022 and 2021, respectively.

#### 12 MW Maibarara-2 Geothermal Power Plant (MGPP-2)

With the stable performance of the reservoir, MGI decided to pursue an expansion of the MGPP. There was at least 5 MW of excess steam supply from the MGPP-1 wells, and with the  $\sim$ 6 MW capacity of the new well, an expansion of 12 MW was decided and approved in 2015 (MGPP-2).

Major power plant components from Fuji Electric Co. Ltd. ("Fuji", the same supplier as the MGPP-1) were delivered and installed on site from March to April 2017. MGPP-2 was first synchronized to the grid on March 9, 2018, with the full 12 MW attained on March 18, 2018. Reliability tests were then conducted from March 18 to 27, 2018, during which the power plant was on full 12 MW operation.

The Energy Regulatory Commission (ERC) formally notified MGI of the approval of MGPP-2's Certificate of Compliance (COC) application on April 26, 2018. Subsequently, the MGPP-2 was accepted into the Wholesale Electricity Spot Market (WESM) on April 30, 2018 - pegging the MGPP-2's start of Commercial Operations on the same date. This operationally started the application of MGPP-2's Electricity Supply Agreement (ESA) with PHINMA, now ACEN, wherein all of MGPP-2's generated electricity are sold to ACEN.

Workover operations were conducted on production well MB-15D in June 2022. After which, new production well MB-18D was drilled in September 2022 and hooked-up in November 2022. To date, the field's total gross output is now being sustained at  $\sim$ 33 MW.

MGPP-2 exported 70.23 GWh and 93.80 GWh of electricity in 2022 and 2021, respectively.

Both the MGPP-1 and the MGPP-2 are registered with the Board of Investments and are enjoying the incentives under the Renewable Energy Act of 2008.

#### (b) Solar

#### Tarlac Solar Power Project (TSPP)

Solar Energy Service Contract (SESC) No. 2015-03-115

The SESC for the TSPP was awarded by the DOE on March 19, 2015. On June 17, 2015, PGEC and affiliate EEI Power Corporation ("EEIPC", 100% subsidiary of EEI Corporation), incorporated PetroSolar to undertake the development of the TSPP.

#### 50 MWDC Tarlac Solar Power Project-1 (TSPP-1)

On June 22, 2015, PetroGreen and solar farm lot owner, Luisita Industrial Park Corporation (LIPCO), executed a Lease Agreement for the 55-hectare solar farm development. This was assigned to PetroSolar on September 15, 2015. As the LIPCO property is within the Central Technopark, which is under the jurisdiction of the Philippine Economic Zone Authority (PEZA), PetroSolar was able to register as an Ecozone Utilities Enterprise on July 28, 2015, entitling it to the incentives available to PEZA locators.

After only four (4) months of ground works, the TSPP-1 was completed by mid-January 2016 and was able to

export power to the grid on January 27, 2016. The DOE eventually gave its Certificate of Endorsement (COE) - Feed-in-Tariff (FiT) for TSPP-1, with an official Commercial Operations Date on February 10, 2016. Subsequently, on April 6, 2016, PSC executed its Renewable Energy Payment Agreement (REPA) with the National Transmission Corporation (TransCo), assuring the TSPP-1's revenues from the FiT payment of \$\frac{1}{2}\$ 8.69/kWh from 2016 to 2036.

The total energy exported to the grid was 70.33 GWh and 73.47 GWh in 2022 and 2021, respectively.

#### 20 MWDC Tarlac Solar Power Project (TSPP-2)

On September 17, 2018, the BOI formally awarded to PetroSolar the latter's Certificate of Registration for the 20  $MW_{DC}$  TSPP-2. This approval entitles the TSPP-2 to enjoy duty-free importations, and a seven-year Income Tax Holiday (ITH), among others.

After the site construction works for the TSPP-2 were completed in March 2019 and its registration with the WESM was secured from the Independent Electricity Market Operator of the Philippines Inc. (IEMOP) on April 21, 2019, the TSPP-2 started exporting power to the grid on April 22, 2019 as part of its testing and commissioning activities. The Energy Regulatory Commission (ERC) conducted its technical inspections for the TSPP-2 on May 31, 2019, as part of PetroSolar's Certificate of Compliance (COC) for TSPP-2.

On February 27, 2020 and March 18, 2020, the DOE formally issued to PSC the Certificate of Confirmation of Commerciality (COCOC) and the Certificate of Endorsement (COE) for TSPP-2, respectively. The COE is a prerequisite to the issuance of the Certificate of Compliance (COC) by the ERC. The COC will determine the official Commercial Operations Date (COD) for TSPP-2.

The ERC issued a Provisional Approval to Operate (PAO) to TSPP-2 on December 16, 2021, subject to PSC's compliance to 1) public offering requirement and 2) terms under PSC's Point-to-Point application, which was approved by the ERC in a Decision promulgated on April 8. 2022. However, PSC filed its Motion for Reconsideration on April 25, 2022 seeking the ERC's approval to allow PSC to implement its proposed interim connection scheme while the route for the soon-to-be constructed Concepcion-Sta. Ignacia is finalized by the National Grid Corporation of the Philippines (NGCP). The said PAO is valid until December 15, 2022, and sets TSPP-2's WESM COD to January 25, 2022.

TSPP-2 exported 29.46 GWh and 30.48 GWh in 2022 and 2021, respectively.

#### Puerto Princesa Solar Power Project (PPSPP) Solar Energy Service Contract (SESC) No. 2017-01-360

The Service Contract for the Puerto Princesa Solar Power Project (PPSPP) was signed by DOE Secretary Alfonso Cusi on February 27, 2017. The PPSPP aims to put up a 10-20 MW off-grid solar hybrid power facility in Puerto Princesa City, Palawan to meet the increasing electricity demand and address the fluctuating electricity situation in the city through solar power.

PetroGreen has secured all local government endorsements needed for eventual facility development. In January 2020, PGEC was among seven (7) pre-qualified bidders for the 20-MW Palawan Main Grid Competitive Selection Process (CSP) of the Palawan Electric Cooperative (PALECO). On March 12, 2020, PALECO issued a bulletin which states that the submission and opening of bids was postponed until further notice.

On January 18, 2021, PALECO issued a bulletin resuming the Palawan Main Grid 20-MW CSP after a 10-month postponement, with minor revisions to the bid terms as approved by the DOE and the National Electrification Administration (NEA). However, PGEC decided to withdraw from said bidding process, owing to PALECO's final Terms of Reference (TOR), which severely limit the economic feasibility of PGEC's planned investment.

On September 7, 2022, PGEC has sent a letter to DOE for the intention to Relinquish the Service Contract and settled the remaining financial obligations under the SESC. As of December 31, 2022 the DOE has not yet given their official approval of the relinquishment of the said SESC.

Enrique T. Yuchengco Bldg. Rooftop Solar Power Project (ETY) – Binondo, City of Manila
On April 29, 2021, PGEC completed its first commercial and industrial (C&I) rooftop solar project for the Enrique

T. Yuchengco Bldg. in Binondo, Manila.

The building owner E.T. Yuchengco Inc. (ETY) and project owner PGEC signed a 15-year Rent-to-Own Agreement for a 140.8-kWp solar rooftop facility last January 14, 2021. The rental period commenced upon the project's completion in April 2021. After said 15-year cooperation period, PGEC will turn-over the said rooftop solar facility to ETY free of charge.

The ETY rooftop solar facility exported 0.140 GWh and 0.096 GWh of electricity in 2022 and 2021, respectively.

#### Bugallon Solar Power Project (BSPP)

Solar Energy Operating Contract (SEOC) No. 2022-04-622

On May 05, 2022, PGEC was awarded a Solar Energy Operating Contract (SEOC) by the DOE for its Bugallon Solar Power Project (BSPP) in Brgy. Salomague Sur, Bugallon, Pangasinan.

For the year, PGEC has completed the Distribution Impact Study (DIS) for the BSPP, which has been approved by the Central Pangasinan Electric Cooperative (CENPELCO), and subsequently endorsed to the National Electrification Administration (NEA) for their approval.

PGEC also secured the Certificate of Non-Overlap (CNO) from the National Commission on Indigenous Peoples (NCIP) for the project, confirming that the project site is outside any ancestral domain and free from any tribal claims.

In parallel, the issuance of the Municipal Resolution endorsing the land reclassification for the BSPP site is still being undertaken by an external legal counsel. Once this is secured, PGEC will lodge its application for the project endorsement by the Pangasinan Sangguniang Panlalawigan (SP) and the Zoning Clearance.

#### Dagohoy Solar Power Project (DSPP)

Solar Energy Operating Contract (SEOC) No. 2022-06-629

On June 28, 2022, PGEC was awarded a Solar Energy Operating Contract (SEOC) by the DOE for its Dagohoy Solar Power Project (DSPP) in Brgy. San Vicente, Dagohoy, Bohol.

To date, PGEC has secured favorable endorsements for the land reclassification of the DSPP site from the Dagohoy Sangguniang Bayan (SB) last October 2022 and by the Bohol SP last December 2022. Said resolutions are needed to secure the requisite Locational Clearance and Building Permit applications for the DSPP.

NGCP has approved PGEC's application to conduct the SIS for the DSPP via NGCP's Online Transmission Connection Application (OTCA) portal, with the DSPP's SIS proper tentatively scheduled for mid-2023.

While awaiting the SIS conduct, PGEC awarded to Media Construction and Development Corporation (MCDC) the contract for the initial site development works (site grading, access road and drainage construction, perimeter fence and gate). MCDC is targeting completion of site development works by August 2023.

#### (c) Wind

#### Nabas Wind Power Project (NWPP)

Wind Energy Service Contract (WESC) No. 2009-09-002

The service contract for the Nabas Wind Power Project (NWPP) covers 2,000 hectares of public and private lands in rolling terrain located near the northwestern tip of Panay Island. It lies about 6 km southeast of Caticlan, and electricity-deficient Panay and Boracay islands are natural markets of future power from NWPP.

It was decided that the NWPP will be constructed in two phases: Phase 1 for the existing 36 MW NWPP-1, consisting of 18 Wind Turbine Generators (WTG); while Phase 2 will be a 14 MW development that will have seven (7) WTGs (NWPP-2).

On May 26, 2013, the DOE issued the Confirmation of Commerciality for the 36 MW NWPP-1, making it the third WESC to be declared commercially feasible. Construction of NWPP-1 started in December 2013 and was completed in the first half of 2015.

On June 16, 2015, the DOE released the COE for FIT Eligibility (COE-FIT), endorsing the official start of commercial operation to be June 10, 2015. On August 17, 2015, the ERC approved PWEI's COC for NWPP-1. This confirms the commercial operations date of the wind farm to be June 10, 2015.

The annual total energy exported to the grid were 80.80 GWh, 91.35 GWh and 80.45 GWh in 2022, 2021, and 2020, respectively.

On May 13, 2020, the DOE formally awarded to PetroWind the Certificate of Confirmation of Commerciality (COCOC) for the planned 14-MW Nabas-2 Wind Power Project (NWPP-2). This signifies that NWPP-2 has been approved for construction as being commercially feasible.

In February 17, 2021, the DENR-EMB Region 6 issued the amended Environmental Compliance Certificate (ECC) to PetroWind for NWPP-2, while the Forest Land Use Agreement (FLAg) has been signed by the DENR Central Office in January 04, 2022.

On June 24, 2022, PWEI's NWPP-2 was formally announced as the winning bidder for the 20-MW Visayas wind allocation of the DOE's Green Energy Auction Program (GEAP), for a 20-year offtake term. On September 28, 2022, the DOE issued to PWEI its Certificate of Award for the GEAP wind allocation.

PWEI awarded to VESTAS the WTG Supply, Supervision, and Services Agreements on December 13, 2022 and VESTAS is set to deliver the six (6) NWPP-2 WTGs by the last week of July, 2023. On the other hand, PWEI also awarded and issued the Notice to Proceed (NTP) to EEI Corporation the contract for the Main Balance of Plant (BoP) for the Civil, Electrical (Substation and Switching Station, and Electrical Feeder Lines), including WTG Electro-Mechanical Works installation. Further, the Special Agreement for Protected Areas (SAPA) was officially signed by DENR in early-January 2023. It is the tenurial instrument that gives authority to PWEI to develop NWPP-2 in the approved area for at least 25 years.

San Vicente Wind Hybrid Power Project (SVWHPP) Wind Energy Service Contract (WESC) No. 2017-09-118

On November 11, 2019, the DOE officially awarded to PetroGreen the San Vicente, Palawan WESC. The WESC, effective October 9, 2019, vests PetroGreen with the rights and responsibilities to harness wind energy and develop and operate the corresponding renewable energy facility in the area. The proposed project is situated in the municipality of San Vicente, Palawan, approximately 130 km north of Puerto Princesa.

Activities for the meteorological mast installation program for the San Vicente Wind Hybrid Power Project (SVWHPP) have been put on-hold due to COVID-19-related travel restrictions. Nonetheless, PGEC has secured on May 07, 2020 a Certificate of Non-Coverage (CNC) from the Department of Environment and Natural Resources (DENR) for the mast installation. PGEC also secured a Special Land Use Permit (SLUP) from the DENR on March 09, 2021 for the mast installation in San Vicente.

In December 2020, PGEC's contractor was mobilized to San Vicente, Palawan to carry out the installation works for the 60-meter meteorological mast to be used for the wind measurement campaign of the SVWHPP. The said mast was commissioned and turned-over to PGEC in July, 2021. Since July 2021 up to present, PGEC is continuing with the wind measurement campaign for the SVWHPP to assess the long-term wind resource to support a potential wind-hybrid power project in San Vicente.

#### (e) Offshore Wind

Northern Mindoro Offshore Wind Power Project

Northern Luzon Offshore Wind Power Project

#### East Panay Offshore Wind Power Project

In 2021, PGEC secured three (3) new Wind Energy Service Contracts (WESC) from the DOE covering three (3) offshore wind blocks, namely 1) Northern Luzon Offshore Wind Power Project (located offshore Ilocos Norte), 2) Northern Mindoro Offshore Wind Power Project (located offshore Occidental Mindoro), and 3) Easy Panay Offshore Wind Power Project (located offshore Iloilo). These projects will be developed by PGEC alongside Danish energy firm Copenhagen Energy A/S (CE) through a new Special Purpose Vehicle named "BuhaWind Energy Philippines (BEP)", duly incorporated in November 2022.

On December 28, 2021, the DOE issued to PGEC its formal endorsements for NGCP's conduct of the System Impact Studies (SIS) for the three (3) offshore wind blocks. The early issuance will help both DOE and NGCP to plan their grid improvements to accommodate large-scale capacities from these offshore wind projects. PGEC also secured DOE Endorsement to Local Government Units / National Government Agencies for the Northern Luzon project in January 2022.

Throughout 2022, PGEC and CE proceeded with several feasibility studies for the three (3) offshore wind blocks, namely 1) desktop wind and met-ocean resource studies, 2) power market study, and 3) desktop site characterization studies in preparation for detailed geophysical and geotechnical studies.

Specifically for the Northern Luzon block, PGEC and CE commenced with additional pre-development studies, namely 1) initial environmental pre-scoping study, 2) SIS application with NGCP, and 3) initial discussions with contractors for on-site wind measurement campaign.

#### **Products**

The group's main products are revenues from the electricity sales from renewable energy and crude oil production.

Electricity sales contribute 66.48% of the total revenues as of December 31, 2022. These are currently generated from MGPP-1, MGPP-2, TSPP-1 and TSPP-2.

Oil revenues are derived from PERC's share of producing offshore oil fields in Gabon, West Africa, which contributes 28.46% of the total revenues as of December 31, 2022.

#### **Distribution Method**

#### Electricity Sales

For Maibarara Geothermal Power Plant (MGPP) Unit 1 (20 MW) and MGPP Unit 2 (12 MW) which started commercial operations on February 8, 2014 and April 30, 2018, respectively, all the energy exported is sold to ACEN Corporation (formerly PHINMA Energy Corporation), a retail electricity supplier (RES), through an electricity supply agreement (ESA).

For the 50 MWdc Tarlac Solar Power Project (TSPP) which started its commercial operations on February 10, 2016 and qualified for the Fee-in-Tariff (FIT) scheme, all energy is exported to the grid and is distributed to all end-users who are connected to the grid. The National Transmission Corp. (TransCo), as the FIT administrator, facilitates the payments to FIT-eligible plants, such as TSPP.

#### Crude oil

The Consortium entered into a crude sales agreement with Glencore Energy UK Ltd. where a single buyer is committed to buy based on a pricing scheme that is benchmarked on Dated Brent. Dated Brent represents the value of physical crude oil trading for prompt delivery in the open spot market. With this type of agreement, the Consortium will be assured of its crude oil being purchased at a fixed pricing scheme.

Physical transfer of the oil was effected at the offshore production site from the Floating Production Storage and Offloading Vessel (FPSO) to the buyer's oil tanker. The FPSO was replaced by the FSO in October 2022, carrying out similar functions as the FPSO.

#### Competition

In the Company's RE business, there is a risk that bigger power producers, particularly those that operate coal power

plants, may command lower prices and thus be preferred by potential offtakers over the electricity generation from power generating assets of the Company. To mitigate this risk, long-term contracts have been and will be secured for its RE power projects. MGI has secured a long-term Electricity Supply Agreement with PHINMA, now ACEN Corporation ensuring stable and predictable cash flows for the 20-year duration of the agreement. As for the TSPP-1 and NWPP-1, FIT rates of P8.69/kWh and P7.40/kWh, respectively, have been secured from the DOE, with the approval of the Energy Regulatory Commission (ERC).

For the local oil industry, industry, companies form a consortium to explore certain areas due to high cost of exploration. Competition arises when 2 or more parties bid for a single block offered by the government and have to come up with the best program for exploration. Oil companies with local presence in the Philippines include: The Philodrill Corporation, ACEN Corporation formerly, PHINMA Energy, Forum Energy Philippines Corporation, PXP Energy Corporation, among others. The Company formed consortiums with these companies in some Philippine service contracts.

## Sources and Availability of Raw Materials and Names of Principal Suppliers

The Company is not into manufacturing and has no need for raw materials for its business.

#### Dependence on a single customer or few customers

For the MGPP-1 and MGPP-2, Electricity Supply Agreements (ESAs) were signed with PHINMA, now ACEN Corporation for a period of 20 years, wherein it will buy all of the energy exported for a fixed agreed price, re-priced every 5 years. These ESAs were later on amended in August 23, 2019 effecting, among others, the extension of the electricity supply period for both plants until June 25, 2039.

For the TSPP-1, consequent to the issuance of FIT COC in its favor, PSC entered into a REPA with the TransCo on April 6, 2016. Under the REPA, TransCo shall pay the FIT Rate for all metered generation of PSC-TSPP1 for a period of twenty (20) years from start of Commercial Operations.

On December 22, 2022, a Power Supply Agreement was signed between PetroSolar and SN Aboitiz Power-Magat, Inc. (SNAP-MI). Therein, PetroSolar agreed to supply and sell all power generated by TSPP2 to SNAP-MI, on an energy-based and "as available" basis, from December 26, 2022 until December 25, 2023.

For the oil liftings, these are sold to a single buyer, Glencore Energy UK Ltd.

#### Transaction with and/or Dependence on Related Parties

Please see "Item 12" for discussion on Related Party transactions.

# Summary of principal terms and expiration dates of all patents, trademarks, copy rights, licenses, franchises, concessions and royalty agreements

Aside from the Petroleum Properties and Renewable Energy Service Contracts discussed, there are no other patents, trademarks, copyrights, licenses, franchises, concessions, and royalty agreements entered into by the Group as of December 31, 2022 and 2021.

## **Need for Government approvals of Principal Products**

Oil industry in the Philippines is regulated by the policies and rules and regulations provided by government agencies like the Departments of Energy (DOE), Finance and Environment and Natural Resources. Moreover, generation and sale of electricity need prior approval from the Energy Regulatory Commission (ERC).

# Effect of existing or probable governmental regulations and Costs and Effects of Compliance with Environmental Laws

For the Renewable Energy Projects, the Company conducted extensive studies to determine the environmental impact and possible mitigating actions to reduce, if not, eliminate potential threats to the environment connected with the power plant operations. In all the power plant sites, active coordination and consultation with local government units and other stakeholders are also being carefully observed.

For MGPP, the Environmental Compliance Certificate (ECC) was issued on August 10, 2010. For TSPP, the ECC issued by the DENR-EMB Region III on August 4, 2015 as amended June 13, 2018 prompting the commencement of ground works on the solar park site and project development. For PWEI, the ECC for the 50 MW NWPP-1 was released by the DENR Region 6 office in June 2012 as amended on 29 March 2021.

The ECCs, being a planning tool guides the respective sites through the Pollution Control Officers (PCOs) in complying with the related environmental rules and regulations. Each power plant religiously implements its respective Environmental Management System to further improve and go beyond compliance in support of the sustainable development goals of the country. Thus, compliance with governmental regulations is embedded in the operations of all the RE projects.

#### Amount spent on research and development activities

- A. Renewable Energy Research and Development
  As of December 31, 2021, the group has Deferred development costs amounting to \$\mathbb{P}\$74.12 million representing costs incurred for the prospective solar and wind power projects.
- B. Oil Exploration and development bulk of the additions to the Wells and Platforms Account (Note 11 of the Consolidated AFS) pertains to PERC's share in the drilling program.

#### Total Number of Employees and Number of Full-Time Employees

As of December 31, 2022, there were 136 regular employees of the Group. The Group may hire employees in the next twelve (12) months due to increased volume of business, specifically for its renewable energy business.

Below is the break-down of regular employees of PERC and its subsidiaries

PetroEnergy	17
PetroGreen	30
Maibarara	80
PetroSolar	9
Total Employees	136

#### **Risk Factors**

## Risks Relating to Gabon and the Philippines

Political, Economic and Legal Risks in the Philippines

The Philippines has, from time to time, experienced military unrest, mass demonstrations, and similar occurrences, which have led to political instability. The country has also experienced periods of slow growth, high inflation and significant depreciation of the Peso. The regional economic crisis which started in 1997 negatively affected the Philippine economy resulting in the depreciation of the Peso, higher interest rates, increased unemployment, greater volatility and lower value of the stock market, lower credit rating of the country and the reduction of the country's foreign currency reserves. There has also been growing concerns about the unrestrained judicial intervention in major infrastructure project of the government.

There is no assurance that the political environment in the Philippines will be stable and that current or future governments will adopt economic policies conducive to sustained economic growth.

Continuous and peaceful operations in the project areas are dependent on the Company's good relationships with the host local government units. Presently, the Company's renewable energy projects are located in three provinces: Batangas for its geothermal energy project; Tarlac, for its solar power project; and Aklan for the wind energy project. Currently, a new solar service contract has been secured in Puerto Princesa City. The local governments in these areas-- from the provincial, municipal and barangay levels, including the Palawan Council for Sustainable Development (PCSD) -- are supportive of these projects. Local government endorsements and resolutions have therefore not been a problem in these areas. The Companys's oil projects, on the other hand are located in Palawan and Visayas. Since these are oil exploration projects, getting local government support have been challenging.

To ensure that host local government units give their support and to mitigate the risk of their withdrawal of support of the Company's projects, the Company invests in corporate social responsibility projects (CSR). These CSR

projects are geared towards providing long term and sustainable development to the communities within the host local government units, particularly in the areas of health, education, and livelihood.

#### Political, Economic and Legal Risks in Gabon

Despite its internal problems, the State of Gabon is said to be politically stable by African standards. Gabon was led by President Omar Bongo, the continent's second longest-serving head of state, who has been in power since 1967 until his death in 2009. Through an election held soon after, his son, Ali-Ben Bongo Ondimba, succeeded him as President. Its political stability and ample natural resources have helped make Gabon a wealthy nation compared to the rest of Sub-Saharan Africa. It must be noted however that Gabon's wealth is not distributed equitably, and almost half of the population lives below the poverty line.

Gabon held a presidential election in August 2016, and the change in administration also introduced new fiscal terms that could likewise change and negatively impact the Company's business. A new Hydrocarbon Law, which took effect since 2014, introduces new fiscal terms for all upstream operators – which include increased government shares and royalties, decreased cost recovery, and the imposition of 35.0% income tax on profit oil – all of which would significantly work in favor of the Gabonese Government. The Consortium was, however, able to secure favorable concessions from the Gabonese Government, like the non-imposition of the 35% income tax on profit oil, which has now been permanently lifted for all upstream oil operators.

The oil industry is the key to Gabon's economy although the government is trying to distance itself from oil dependence and focus on non-oil businesses such as forestry products due to concerns over the life of the oil reserves.

The general political situation in and the state of economy of Gabon may thus influence the growth and profitability of the Company. Any future political or economic instability in Gabon may have a negative effect on the financial results of the Company.

Furthermore, the continuity of the Gabon Operations is dependent on the validity of the permits and licenses issued the Gabon Consortium. A stable regulatory environment that would allow unhampered operations in Gabon is crucial to the Company's continuous profitability.

#### Technical Risk

The petroleum exploration industry is a high risk, capital intensive and highly speculative industry. Risks in upstream petroleum exploration include 1) prospectivity of the concession area in terms if actually finding oil in commercial quantity, 2) varying oil prices and project economics, 3) joint venture structuring and key personnel management, among others. Finding oil in commercial quantity is highly dependent on appropriate geologic conditions for oil to accumulate, and be able to be extracted by drilling. Once commercial oil is found, one has to make capital expenditures in terms of field appraisal (determining the extent of the reserves) for proper field development. The Company mitigates this high degree of technical risk through the use of advanced and sophisticated tools, engagement of experienced consultants, and constant intensive discussion and information-sharing with joint venture partners.

From late 2016 onwards, much of the discussions of the Consortium have been over the economic life of the Etame Marin complex. To date, the Consortium believes that it has already recovered 50.00% of the estimated ultimate recoverable reserves, which means that production from the Gamba sand reservoir may soon start to decline as a natural consequence. The planned future drillings in the area are mostly from the deeper Dentale sands. These sands are not as well characterized as the Gamba, thus, putting uncertainty in its production. Two (2) wells are currently producing from these sands.

Moreover, there is not much area to produce the Gamba from within the Etame Marin Permit as some acreage has been relinquished to the government in 2012. There is also the current issue on production of sour gas (hydrogen sulfide gas) within the Gamba sands in the northern Ebouri production sector. Souring usually happens when extraction of oil has already reached deeper in the reservoir.

Souring of wells is a concern which may extend further to the other production fields as extraction continues. Currently, all wells that turned sour are kept shut since the facilities are not designed to handle the corrosive oil. Production from these sour wells may be realized either through installation of processing platforms or reinstallation of sour-resistant pipes at the surface facilities. Both options entail high costs.

These risks are key considerations for the Consortium's on-going studies and discussions for the Integrated Field Development Plan (IFDP) for the remainder of the field life. The IFDP aims to 1) augment long-term production by strategic drilling program/s to near-field areas and deeper targets, 2) address the risk of souring by evaluating options for crude sweetening, and 3) optimize the crude handling capacity for more profitable crude sales.

#### Operational Risk

The production of crude oil may involve many risks such as breakdown of equipment, unexpected levels of output or efficiency, natural disasters, and the need to comply with further directions of the relevant government authority. Moreover, like most oil discovery areas, there are concerns over how long these reserves will last. Any of the foregoing circumstances could significantly reduce revenues or increase the cost of operating the contract area.

As the field matures, the existing wells age and become more prone to mechanical fatigue and failures. In case these wells fail, the Consortium conducts workover operations on these wells to repair these damages and restore lost crude production. These are budgeted and conducted at regular year intervals in anticipation of potential or unexpected failures for the existing wells.

The Consortium entered into a crude sales agreement with Glencore Energy UK Ltd. where a single buyer is committed to buy based on a pricing scheme that is benched mark on Dated Brent. With this type of agreement, the Consortium will be assured of its crude oil being purchased at a fixed pricing scheme. Aside from this, the Consortium also plans to balance its operating expenses and to increase oil production to ensure that revenues do not drop drastically as a result of low oil prices.

The Consortium is currently examining the most optimal drilling program to ensure maximum recoverable oil, while ensuring positive returns for the consortium members. This includes an optimal drilling program in which the Consortium could further extract as much of the Gamba and Dentale reservoirs and address the sour oil from the affected wells while keeping capital expenditures and operating expenses at manageable levels to hope for positive returns. These are all heavily dependent on the global oil price trends.

An equally crucial aspect of the IFDP is the efficiency of the storage and offtake facilities for the produced crude oil from the Etame Marin field. The current FPSO contract with BW Offshore will expire in September 2022, with the current vessel, Petroleo Nautipa having been operating at the field since first oil in 2002. With an aging vessel only capable of handling ~700,000 bbls of crude and suffering various downtimes resulting to curtailed production, the Consortium is looking to replace the Petroleo Nautipa FPSO with a new vessel, which is capable of handling ~1.1 MMbbls of crude. This switch to a new vessel will help to ensure that the field is able to handle and export more crude, while also lessening fewer vessel-related downtimes and assuring unhampered production for the consortium's upcoming drilling campaigns.

## Risk of Venturing into Renewable Energy Projects

The following risks on the Group's ventures in geothermal, wind and solar energy developments may have significant effect in the Group's business, financial condition, and results of operations:

- Offtake risks or market risks;
- Breakdown or failure of power generation equipment, steam supply equipment, transmission lines, pipelines or other necessary equipment or processes, leading to unplanned outages and other operational issues;
- Flaws in the design of equipment or in the construction of an electric generation or steam supply plant;
- Problems with the quality and quantity of geothermal, wind, and solar resources;
- Material changes in law or in governmental permit requirements;
- Operator error;
- Performance below expected levels of output or efficiency;
- Labor disputes, work stoppages, and other industrial actions by employees affecting the projects directly;
- Pollution or environmental contamination affecting the operation of the plants;
- Planned and unplanned power outages due to maintenance, expansion and refurbishment;
- The inability to obtain required governmental permits and approvals including the FIT allocation;
- Opposition from local communities and special interest groups;
- Social unrest and terrorism;
- Engineering and environmental problems;
- Construction and operational delays, or unanticipated cost overruns;

- Force majeure and other catastrophic events such as fires, explosions, earthquakes, floods and acts of terrorism
  and war that could result in forced outages, personal injury, loss of life, severe damage or destruction of a
  plants and suspension of operations;
- Grid failure and
- Denial of Land Conversion Application with the Department of Agrarian Reform.

The group cannot assure that future occurrences of any of the events listed above or any other events of a similar or dissimilar nature would not significantly decrease or eliminate the expected revenues from any of its power or steam generating assets, or significantly increase the costs of operating any such assets.

The Group avoids or mitigates the operational risks through proper maintenance of machinery and equipment and by making sure that Operations and Maintenance (O&M) contracts with competent third-party service providers are always active and effective. The Group also ensures that the operating units would hire competent personnel. Design flaws are addressed by professional indemnity insurances that could cover losses from the same. Constant communication with regulators and maintenance of good relations with them help in planning ahead for any potential change in regulations or regulatory requirements. For the social aspects of the projects, the Group maintains a good Corporate Social Responsibility Program, with focus on health, education and livelihood programs, thus helping in achieving host community acceptance, and reduction of social unrest and terrorism. The Group also ensures that the operating units are adequately covered by sabotage and terrorism insurance policies.

#### Foreign Currency Risk

A portion of the Company's revenues are denominated in U.S. Dollars. However, the obligation and expenses of the local areas which do not contribute revenues to the Company are denominated in U.S. Dollars. In addition, a substantial portion of the Company's future capital expenditures in Gabon are denominated in currencies other than the Peso. During the last decade, the Philippine economy has from time to time experienced instances of devaluation of the Peso and limited availability of foreign exchange. Recurrence of these conditions may adversely affect the financial condition and results of operations of the Company. The Company does not normally hedge its foreign currency exposures as it believes that it has sufficient revenues in U.S. Dollar and/or Philippine Peso, as the case may be, to answer for corresponding obligations.

#### Equity Partnership Risk

The Company has been participating in various oil exploration and development activities in Gabon and the Philippines with other parties. The Company is currently engaged in a production sharing contract with an equity share of 2.525% covering the Etame discovery block in the Atlantic shelf along with its Gabon Consortium partners. Such equity partnership requires the sharing in costs and revenues from the sale of the Etame crude oil. This situation may involve special risks associated with the possibility that the equity partner (i) may have economic or business interests or goals that are inconsistent with those of the Company; (ii) take actions contrary to the interests of the Company; (iii) be unable or unwilling to fulfill its obligations under the production sharing contract or sales contract; or (iv) experience financial difficulties. These conflicts may adversely affect the Company's operations. To date, the Company has not experienced any significant problems with respect to its equity partners.

In the Philippines, the Company, through its subsidiary, PetroGreen, partnered with different foreign and local companies. For MGI, the Company (65.00% through PetroGreen) partnered with PHINMA (25.00%) (PHINMA was acquired by the AC Energy, Inc. and has been renamed to ACEN Corporation or "ACEN") and PNOC RC (10.00%); in PWEI, the Company (40.00% through PetroGreen) partnered with EEIPC (20.00%) and CapAsia ASEAN Wind Holdings Cooperatief U.A. (40.00%) (CapAsia was later acquired by BCPG Public Company Ltd. And renamed to BCPC Wind Cooperatief U.A.); and for PSC, the Company(56.00%) partnered with EEIPC (44.00%).

In September 2022, PetroGreen, PetroEnergy and Kyuden Internation Corporation (Kyuden), a wholly-owned subsidiary of Japan's Kyushu Electric Power Co., Inc., executed the Subscription Agreement and Shareholders' Agreement. Pursuant to the said documents, PetroGreen will issue 712,251,720 shares in two tranches in favor of Kyuden equivalent to 25% ownership interest in PetroGreen upon completion of the conditions precedent for the transaction.

This situation may involve special risks associated with the possibility that the equity partner (i) may have economic or business interests or goals that are inconsistent with those of the Company; (ii) take actions contrary

to the interests of the Company; (iii) be unable or unwilling to fulfill its obligations under the production sharing contract or sales contract; or (iv) experience financial difficulties. These conflicts may adversely affect the Company's operations. Further to these, the Company continues to evaluate joint venture or partnership opportunities.

Cooperation among the joint venture and consortium partners on business decisions is crucial to the sound operation and financial success of these joint venture companies. Although the Company believes it maintains good relationships with its partners, there is no assurance that these relationships will be sustained in the future or that problems will not develop. For example, the Company's joint venture partners may be unable or unwilling to fulfill their obligations, take actions contrary to its policies or objectives, or may experience financial difficulties. If any of these events occur, the businesses of these joint ventures could be severely disrupted, which could have a material adverse effect on PERC's business, financial condition and results of operations.

In order to avoid or mitigate these risks, PERC employs care and prudence in its partner selection. The backgrounds of would be partners are heavily scrutinized; attention is given in knowing the personalities behind the potential partners, their culture, and their industry reputation. The shareholders' agreements or joint venture agreements contain penalty provisions in case a partner refuses or fails to fulfill its obligations. There are likewise exit mechanisms that could be utilized in case the relations among partners become sour.

#### Risks Relating to Change in Regulations

The Group is compliant with the laws, rules and regulations in the Philippines and Gabon that enable it to legally operate or participate in the energy projects it has invested in. In the same manner, the relevant permits, endorsements, clearances applicable to the respective energy projects which the Group has invested in have either been secured or are currently being processed. These permits are based on present rules, regulations and laws of the Philippines and Gabon. There is a risk that the Philippines and Gabon will change any rule, regulation and law that may affect the Group's and its projects' existing permits. To mitigate this risk, the Group constantly monitors the policy direction of both the governments of the Philippines and Gabon in order to anticipate any change in regulation that may affect the Group and its projects.

## Risks relating to the Environment

The Group's projects involve energy exploration, development and utilization, which entail putting up of infrastructure, erection and installation of equipment and facilities, extraction and utilization of natural resources —all of which may involve temporary disturbances to the environment. To minimize and mitigate the risks involved in these temporary disturbances, the Group ensures that environmental risks (such as erosion and siltation) have been considered during the planning stage of the construction activities and thus the necessary mitigating measures and plans have been incorporated in the projects' environmental management plan. In the case of the NWPP, the PWEI installed slope protection measures to prevent erosion and degeneration of the land.

#### Risk from Natural Calamities

The Philippines is prone to natural calamities such as typhoons, floods, volcanic eruptions, earthquakes, mudslides, and droughts, and thus, the Company's operations and those of its subsidiaries and affiliates may be disrupted by the occurrence of such natural calamities, and could thereby materially and adversely affect the Company's and its subsidiaries' and affiliate's ability to generate revenues. There is no assurance that the insurance coverage maintained by the Company and its subsidiaries and affiliates would adequately compensate them for all damages and economic losses resulting from natural calamities including possible business interruptions. To mitigate this, insurance policies are regularly reviewed and updated as are necessary in accordance with industry standards. Furthermore, the Company and its subsidiaries and affiliates formulated emergency preparedness plans in order to lessen the impact of natural calamities to their respective operations.

## Risk from the COVID-19 and Similar Pandemic

Manpower for operations may be affected due to state-imposed self-quarantine, partial lockdown, and curfew. To address this, the Company has devised an alternative working arrangement of work-from-home and skeletal workforce scheme for its employees. Business support units were equipped with appropriate protocols and digital tools to be able to support the operations unit and ensure unhampered business operations. Due to travel restrictions, scheduled power plant maintenance by third-party foreign suppliers may also be affected. In preparation for this, the Company has communicated with its Operations and Maintenance (O&M) providers to

strengthen its remote support and provide contingencies. PERC has also ensured that the insurance coverage maintained for the Company, its subsidiaries and affiliates, would adequately compensate for any business interruptions. In addition, there is also the risk relating to compliance with regulatory permits and submissions due to changes in work schedule both in public and private sectors. As a response, PERC regularly monitors the advisories from relevant Government agencies to ensure that requirements are submitted on time.

#### Financial Risk Management Objectives and Policies

The Group's principal financial instruments include cash and cash equivalents, financial assets at FVTPL, receivables, restricted cash, loans payable, accounts payable, accrued expenses and dividends payable. The main purpose of these financial instruments is to fund the Group's working capital requirements.

The Group manages and maintains its own portfolio of financial instruments in order to fund its own operations and capital expenditures. Inherent in using these financial instruments are the following risks on liquidity, market and credit.

Please refer to the 2022 Consolidated AFS, Note 27 for the discussion of main financial risks arising from the Group's financial instruments.

#### **Capital Management**

The primary objective of the Group's capital management is to ensure that it maintains a strong credit rating and healthy capital ratios in order to support its business and maximize shareholders' value.

The Group manages its capital structure and makes adjustments to it, in light of changes in economic conditions. To maintain or adjust the capital structure, the Group may increase its debt from creditors, adjust the dividend payment to shareholders or issue new shares.

Based on the Group's assessment, the capital management objectives were met in 2022 and 2021.

Please refer to the 2022 Consolidated AFS, Note 20 for the discussion the Group's Capital Management.

## **Item 2 - Properties**

The principal properties of the Group consist of various oil areas located in the Philippines and in Gabon, and renewable energy service contracts. Please refer to the "Business of the Issuer" for the details of the Production Sharing Contract in Gabon and Service Contracts in the Philippines.

Also, PERC owns a 714-square meter office unit located at 7th Floor, JMT Building, ADB Avenue, Ortigas Center, Pasig City. The title of the Company over the property is clean and free from any lien and encumbrance.

The Group does not intend to acquire additional property in the next twelve (12) months.

## **Item 3 - Legal Proceedings**

MGI has outstanding input VAT claims for refund with the BIR, Court of Tax Appeals (CTA) and Supreme Court (SC). As of December 31, 2021 and 2021, the outstanding input VAT claims which are still pending with the CTA and SC amounted to \$\mathbb{P}\$123.74 million and \$\mathbb{P}\$126.96 million, respectively.

Aside from the discussions above, The Group is neither a party to, nor is involved in, any litigation that affects or will affect its interests. It has neither any knowledge of any litigation, present or contemplated, against the Company.

There are no other pending legal proceedings to which the Group is a party or which any of its property is subject to.

## **Item 4 - Submission of Matters to a Vote of Security Holders**

There were no matters that were submitted to a vote of security holders during the fourth quarter of the fiscal year covered by this report.

# PART II - OPERATIONAL AND FINANCIAL INFORMATION

# <u>Item 5 - Market for Registrant's Common Equity and Related Stockholder Matters</u>

# A) Market Price of and Dividends on Registrant's Common Equity and Related Stockholder Matters

## 1. Market Information

Stock Market Price and Dividend on Registrant's Common Equity (last 2 years)

1st Quarter		2nd Quarter		3rd Quarter		4th Quarter		
Particulars	2022	2021	2022	2021	2022	2021	2022	2021
Par value	Php1.00	Php1.00	Php1.00	Php1.00	Php1.00	Php1.00	Php1.00	Php1.00
High	Php5.23	Php4.14	Php5.49	Php3.25	Php5.40	Php4.13	Php4.90	Php4.47
Low	Php3.90	Php3.50	Php4.53	Php3.64	Php4.40	Php3.91	Php4.35	Php3.90
Volume	4.954MM	7.476MM	6.823MM	3.575MM	2.834MM	4.453MM	.551MM	4.703MM

## 2. Holders

As of December 31, 2022 the Company has 1,991 stockholders.

Hereunder is the list of the top 20 Stockholders (as of December 31, 2022):

STOCKHOLDERS	SHARES	PERCENTAGE
1. PCD Nominee Corporation (Filipino)	526,653,384	92.60%
2. House of Investment, Inc.	21,805,861	3.83%
3. Pan Malayan Management and Investment Corp.	5,377,079	0.95%
6. Hydee Management & Resource Corporation	1,880,779	0.33%
5. Baguyo, Dennis	1,698,888	0.30%
6. PCD Nominee Corp (NF)	1,325,738	0.23%
7. Yan, Lucio	355,468	0.06%
8. Ong Pac, Sally C.	327,030	0.06%
9. R. P. Land Development Corp.	309,078	0.05%
10. Tan, Juanita Uy	300,781	0.05%
11. David Go Securities Corporation	277,949	0.05%
12. Ley, Fely	266,600	0.05%
13. Chen Hua Bi	266,599	0.05%
14. Mendoza, Alberto &/or Jeanie C.	251,492	0.04%
15. Phil. Asia Equity Sec., Inc. U-055	159,959	0.03%
16. Orientrade Securities, Inc.	121,500	0.02%
17. Uy-tioco, George	106,640	0.02%
18. Roque Jr., Gonzalo	90,234	0.02%
19. Chan, Juanito &/or Susana Co	88,865	0.02%
20. EBC Securities Corporation	73,405	0.01%
Sub-Total	561,737,329	98.77%
Others	6,974,513	1.23%
Total	568,711,842	100.00%

## **Minimum Public Ownership**

The Company is compliant with the required Minimum Public Ownership of at least 10% of the total issued and outstanding capital stock, as mandated by Section 3, Article XVIII of the Continuing Listing Requirements of the Listing and Disclosure Rules. As of December 31, 2022, the Company's public float was 38.03%.

#### 3. Dividends

In accordance with the Corporation Code of the Philippines, the Company intends to declare dividends (either in cash or stock or both) in the future. The shareholders of the Company are entitled to receive a proportionate share in cash dividends that may be declared by the Board of Directors out of surplus profits derived from the Company's operations. The same right exists with respect to a stock dividend, the declaration of which is subject to the approval of stockholders representing at least two-thirds (2/3) of the outstanding shares entitled to vote. The amount will depend on the Company's profits and its capital expenditure and investment requirements at the relevant time.

## Dividend declaration in two (2) most recent years

Data of Danlaustina	Dividends per Share		December Dete	Danis and Dada	
Date of Declaration	Cash	Stock	Record Date Payment I		
July 26, 2018	5%		August 24, 2018	September 20, 2018	
July 29, 2022	5%		August 15, 2022	September 8 2022	

#### 4. Recent Sale of Unregistered Securities

There was no sale of unregistered securities for the past three years.

## B) Description of Registrant's Securities

#### 1. Common Stock

The details of the Company's capital stock are as follows:

	No. of shares	Amount
Authorized - 700 million shares at P1.00 par value		
Issued and outstanding	568,711,842	P568,711,842

- 2. Debt Securities Not Applicable
- 3. Stock Options Not Applicable
- 4. Securities Subject to Redemption call Not Applicable
- 5. Warrants Not applicable
- 6. Market Information for Securities Other than Common Equity Not Applicable
- 7. Other Securities Not Applicable

Item 6 - Management's Discussion and Analysis or Plan of Operation

# 1. Management's Discussion and Analysis (Amounts are in Philippine Peso (P))

## a. Consolidated Financial Position (As of December 31, 2022 and 2021)

	As of December	0/ 61	% in		
	2022	2021	% Change	Total Assets	
ASSETS					
Cash and cash equivalents	P1,677,231,584	P1,241,762,101	35.07%	9.97%	
Short term investments	946,044,355	· · · · · · · -	100.00%	5.62%	
Restricted cash	2,063,387,986	572,177,609	260.62%	12.27%	
Receivables	452,192,649	392,663,453	15.16%	2.69%	
Financial assets at fair value through					
profit and loss (FVTPL)	7,540,090	7,587,228	-0.62%	0.04%	
Crude oil inventory	14,437,192	12,616,676	14.43%	0.09%	
Contract Assets - current portion	21,949,016	1,229,543	1685.14%	0.13%	
Other current assets	165,279,803	184,156,623	-10.25%	0.98%	
Property and equipment-net	8,196,897,057	7,985,044,039	2.65%	48.73%	
Deferred oil exploration cost	311,883,011	115,806,924	169.31%	1.85%	
Contract assets	274,409,474	221,008,579	24.16%	1.63%	
Investment in a joint venture	1,877,522,983	1,734,947,347	8.22%	11.16%	
Right of use of asset	342,614,655	363,245,358	-5.68%	2.04%	
Deferred tax assets-net	10,927,929	12,460,267	-12.30%	0.06%	
Investment properties-net	1,611,533	1,611,533	0.00%	0.01%	
Other noncurrent assets	455,882,782	368,875,996	23.59%	2.71%	
TOTAL ASSETS	P16,819,812,099	P13,215,193,276	27.28%	100.00%	
LIABILITIES AND EQUITY					
Accounts payable and accrued					
expenses	551,463,206	375,051,290	47.04%	3.28%	
Current portion of loans payable	947,144,643	827,882,504	14.41%	5.63%	
Lease liabilities-current	22,734,502	6,813,561	233.67%	0.14%	
Income tax payable	5,995,154	19,775,675	-69.68%	0.04%	
Loans payable - net of current portion	2,530,784,409	3,234,642,692	-21.76%	15.05%	
Lease liabilities - net of current portion	306,059,838	326,015,305	-6.12%	1.82%	
Asset retirement obligation	66,230,330	92,810,843	-28.64%	0.39%	
Other noncurrent liability	12,077,639	18,386,746	-34.31%	0.07%	
TOTAL LIABILITIES	4,442,489,721	4,901,378,616	-9.36%	26.41%	
EQUITY					
Attributable to equity holders of the					
Parent Company	6,763,246,278	5,577,277,173	21.26%	40.21%	
Non-controlling interest	3,963,021,100	2,736,537,487	44.82%	23.56%	
Deposit for future stock subscription	1,651,055,000	-	100.00%	9.82%	
TOTAL EQUITY	12,377,322,378	8,313,814,660	48.88%	73.59%	
TOTAL LIABILITIES AND EQUITY	P16,819,812,099	P13,215,193,276	27.28%	100.00%	

**Total assets** amounted to P16.819 billion and P13.215 billion as of December 31, 2022 and December 31, 2021, respectively. Book value is at P11.89/share from P9.81/share.

Cash and cash equivalents consist of cash on hand, cash in banks and money market placements with original maturities of not more than three months. The 35.07% net increase from P1.242 billion as of December 31, 2021 to P1.677 billion as of December 31, 2022 is mainly due to the proceeds from issuance of shares to Kyuden International Corporation (KIC).

Short term investments with maturities of more than three months and Restricted cash accounts likewise

increased as a result of the investments of KIC. Bulk of the restricted cash pertains to the deposit for future stock subscription still under the escrow account as of December 31, 2022.

The **Receivables** account mainly consists of receivables from electricity sales and lifting/sales of crude oil revenue. The 15.16% increase is mainly due to higher outstanding receivables from electricity sales at the end of the year.

**Financial assets at fair value through profit and loss (FVPL)** amounted to P7.540 million and P7.587 million as of December 31, 2022 and 2021, respectively. The market prices of the portfolio are maintained leaving only minimal change in the account.

Crude oil inventory increased due to revaluation at a higher price of barrels left unsold during the period.

**Contract Assets** – **current and non-current portion** pertains to PSC's receivable from TransCo, pertaining to FIT arrears, which is currently recorded at net present value since this will be collected over five (5) years. PSC's collection started this year 2022. The increase is mainly due to additional set-up of the FIT arrears adjustment for the TSPP1 for the period.

Other current assets consist of supplies inventory, prepaid expenses, and other current assets. The bulk of the net decrease of 10.25% is mainly due to the withdrawal of SRO funds under escrow account. On April 18, 2022, the remaining SRO funds were withdrawn from the escrow account for the purpose of loan principal and interest payment.

**Property, plant and equipment (PPE)** amounted to P8.197 billion and P7.985 billion as of December 31, 2022 and December 31, 2021, respectively. The 2.65% net increase is mainly due to the following:

- additional 4 new wells in the Gabon Etame Field;
- net impairment reversal of the oil assets (refer to Note 11 and 12 of the Consolidated AFS)

**Deferred oil exploration cost** increased by 169.31% due to Etame Reconfiguration Project related to the switch from old Floating Production Storage and Offloading (FPSO) vessel to new Floating Storage and Offloading (FSO) vessel.

**Investment in a joint venture** refers to the remaining 40.00% shareholdings in PWEI. Bulk of the 8.22% net increase from P1.735 billion to P1.877 billion pertains to the Group's share in net income generated by PWEI during the period. The Group also made additional investment in three newly incorporated special purpose vehicles namely: BuhaWind Energy Northern Luzon Corporation, BuhaWind Energy Northern Mindoro Corporation and BuhaWind Energy East Panay Corporation. during the period amounting to P1.26 million.

**Right of use of asset and lease Liabilities** – these resulted from the first time adoption of the new PFRS 16 – leases in 2019. Please refer to Note 13 of the Consolidated AFS. The 5.68% decline pertains to the amortization of the account during the period.

**Deferred tax assets** – **net** occurs due to timing differences in recognizing temporary deductible expenses and temporary taxable revenues such as accrued profit share, accretion expenses, accrued retirement liability, provision for probable losses, unrealized gains or losses and change in crude oil inventory. As of December 31, 2022 and December 31, 2021, this amounted to P10.928 million and P12.460 million, respectively. The net decrease pertains to movements of the temporary deductible expenses and temporary taxable revenues during the period.

The Investment properties-net account remains the same as of December 31, 2022.

**Other non-current assets** amounted to P455.883 million and P368.875 million as of December 31, 2022 and December 31, 2021, respectively. The 23.59% net increase is mainly due to the additions to Deferred Development Cost related to the exploration, development, production and expansion of renewable energy projects

**Accounts payable and accrued expenses** increased by 47.04% mainly due to accruals of payables to contractors and suppliers.

Current portion of loan payable increased by 14.41% and Loans payable – net of current portion decreased by 21.76%, mainly because of reclassification of current portion and settlement of principal loans during the period.

Lease liabilities – current and non-current movement is mainly due to the reclassification of current portion for the period.

The decrease in the **Income tax payable** account mainly pertains to the start of TSPP2's tax holiday starting January 2022. The project, which was under the regular tax rate of 25% in previous year is now subject to 5% gross income tax under the PEZA rules.

**Asset retirement obligation** amounted to P66.230 million and P92.810 million as of December 31, 2022 and 2021, respectively. The 28.64% decrease resulted from changes in estimates made during the period.

**Other non-current liabilities** pertains to the Group's accrued retirement liability account, net decrease of 34.31% is mainly due to the change in demographic assumptions.

**Equity attributable to equity holders of the Parent Company** amounted to P6.763 billion or P11.89 book value per share and P5.577 billion or P9.81 book value per share, as of December 31, 2022 and December 31, 2021, respectively. The increase is mainly due to continuous income generation from the Renewable Energy Operations and Oil operations.

Non-controlling interest (NCI) pertains to the following:

- 8.55% share of EEI-PC in PetroGreen as of December 31, 2022; 10% as of December 31, 2021
- 14.53% share of KIC in PetroGreen as of December 31, 2022; nil in 2021
- 25% share of Trans-Asia, the 10% share of PNOC-RC, and 23% of the 65% share of EEI-PC (indirect) in MGI:
- 44% share of EEI-PC (direct) and 23% of 56% share (indirect) in PSC;

Non-controlling interest increased by 44.82% from P3.963 billion to P2.583 billion due to net income from RE projects.

**Deposit for future stock subscription** as of December 31, 2022 pertains to the balance of the KIC's subscription amount after deducting the subject shares for the Initial Closing. This account will be converted into shares after the completion of the Second Final Closing on January 10, 2023.

b. Consolidated Results of Operation (As of December 31, 2022, 2021 and 2020)

	Years Ende	% Change			
_	2022	2021	2020	2022 vs. 2021	Revenues 2022
REVENUES					
Electricity sales	P1,695,931,748	P1,899,726,215	P1,923,540,365	-10.73%	66.48%
Oil revenues	726,054,534	461,246,131	292,573,199	57.41%	28.46%
Other revenues	129,112,773	61,981,804	116,377,508	108.31%	5.06%
	2,551,099,055	2,422,954,150	2,332,491,072	5.29%	100.00%
COST OF SALES					
Cost of electricity sales	752,403,321	760,968,319	794,473,956	-1.13%	29.49%
Oil production	355,336,217	236,284,770	211,527,791	50.38%	
Depletion	85,286,880	76,513,364	82,236,533	11.47%	
Change in crude oil inventory	(1,820,516)	22,473,648	(23,926,774)	-108.10%	
Cost of sales - Others	127,388,501	61,357,825	115,103,302	107.62%	4.99%
	1,318,594,403	1,157,597,926	1,179,414,808	13.91%	51.69%
GROSS INCOME	1,232,504,652	1,265,356,224	1,153,076,264	-2.60%	48.31%
GENERAL AND ADMINISTRATIVE	221,232,231	180,825,547	211,402,211	22.35%	
OTHER INCOME (CHARGES) - net					
Share in net income of a joint venture	81,512,921	100,127,158	111,266,383	-18.59%	3.20%
Interest income	51,154,475	12,913,159	18,362,302	296.14%	2.01%
Net foreign exchange gains (losses)	12,377,485	5,086,734	(3,500,604)	143.33%	0.49%
Net gain on fair value changes on financial			,		
assets at FVPL	(47,138)	55,641	(708,509)	-184.72%	0.00%
Accretion expense	(3,622,334)	(3,478,294)	(4,129,022)	4.14%	-0.14%
Net impairment reversal (loss)	11,299,369	(164,323,293)	-	-106.88%	0.44%
Interest expense	(295,766,481)	(333,375,545)	(386,788,348)	-11.28%	-11.59%
Miscellaneous income	33,489,193	18,416,545	11,876,677	81.84%	1.31%
	(109,602,510)	(364,577,895)	(253,621,121)	-69.94%	-4.30%
NET INCOME BEFORE INCOME TAX	901,669,911	719,952,782	688,052,932	25.24%	35.34%
Provision for (benefit from) income tax	38,592,892	54,480,634	41,861,712	-29.16%	1.51%
NET INCOME	P863,077,019	P665,472,148	P646,191,220	29.69%	33.83%
NET INCOME ATTRIBUTABLE TO:					
<b>Equity holders of the Parent Company</b>	548,523,238	325,435,008	319,412,421	68.55%	21.50%
Minority interest	314,553,781	339,991,700	326,778,799	-7.48%	12.33%
NET INCOME	P863,077,019	P665,426,708	P646,191,220	29.70%	33.83%
Basic/Diluted Earnings Per Share (EPS)	P0.965	P0.572	P0.562		

The Group generated a **consolidated net income** and consolidated net income attributable to equity holders amounting to P863.077 million and P548.523 million; and P665.472 million and P325.435 million as of December 31, 2022 and 2021, respectively.

The net increase in the Financial Performance of the Group is mainly due to the recovery of crude oil prices, continuous operations of the RE projects; decreasing interest expenses (due to the semi-annual settlement of principal instalment due).

#### **Revenues:**

**Electricity sales** refer to the electricity power generated by MGPP and TSPP. This totalled P1.696 billion as compared to last year's P1.899 billion. The net decline is mainly due to MGPP's one-month preventive maintenance shutdown of the power plant in February, 2022.

**Oil revenues** increased because of the recovery of crude oil price from average of \$69.90/bbl in 2021 to \$106.27/bbl in 2022.

**Other revenues** pertain to passed on Meralco wheeling and ancillary charges. The increase from P61.982 million to P129.112 million is mainly due to increase in ACEN's IEMOP purchase settlement transactions.

#### **Costs and Expenses:**

**Costs of electricity sales** pertain to the direct costs of generating electricity power including operating and maintenance costs (O&M) of power plant and fluid collection and reinjection system (FCRS), depreciation, and other costs directly attributed to producing electricity; and cost of the passed-on wheeling and ancillary charges. The 13.91% increase mainly pertains to the following:

- PSC's termination of the contracted services for the O&M, and set-up its organic O&M team, which resulted to lower expense during the period; and
- cessation MGI's payment of ancillary charges, beginning 3<sup>rd</sup> quarter of 2022.

The 50.38% % increase in **oil production expenses** is mainly resulted from variable expenses increase along with the upward movement of the crude oil prices.

**Depletion** increased mainly due to the additional depletable assets as a result of drilling of new wells.

Any oil produced but not delivered is recognized as crude oil inventory valued at its current crude oil price (net realizable value). The movement in crude oil inventory is presented as **Change in crude oil inventory**.

General and administrative expenses, Other Income (Charges) and Provision for (Benefit From) Income Tax:

General and administrative expenses (G&A) increased by 22.35% mainly due to the the easement of the travel restrictions brought about by the Covid 19 pandemic.

Other income (charges) amounted to (P109.603) million and (P364.578) million as of December 31, 2022 and 2021, respectively. Below presents the itemized discussion of the changes in other income (charges) – net account.

- 18.59% net decrease in **share in net income of a joint venture** due to PWEI's lower wind speed for the period.
- interest income increased mainly due to the short term investment and interest from KIC subscription funds.
- net foreign exchange gain increased mainly because of the conversion of the USD accounts to higher peso
- market prices from the stocks traded at the PSE declined resulting to turnaround of the net unrealized losses from the fair value changes on financial assets at FVPL.
- change in **accretion expense** is mainly due to amendment in estimates.
- recognition of **net impairment reversal** amounting to P11.299 million, due to reversal of Gabon impairment arising from the recovery of crude oil price. The impairment reversal is however partially offset by the impairment of West Linapacan Assets.
- bulk of the **interest expense** pertains to the interest due from loans. The 11.28% decrease in the account is attributed to lower principal loans resulting from annual amortization of principal loans, and
- increase in miscellaneous income mainly due to higher time-writing charges during the period.

# Provision for (benefit from) income tax:

Provision for income tax current pertains to PSC's tax payable - 5.00% provision for income tax under the PEZA incentives and for MGPP, 10% tax rate, after the income tax holiday (for the M1), which ended last February 8, 2021, as part of its BOI incentives under RE Law.

Non-controlling interest (NCI) as of December 31, 2022 and 2021 pertains to the following:

- 8.55% share of EEI-PC in PetroGreen as of December 31, 2022; 10% as of December 31, 2021
- 14.53% share of KIC in PetroGreen as of December 31, 2022; nil in 2021
- 25% share of Trans-Asia, the 10% share of PNOC-RC, and 23% of the 65% share of EEI-PC (indirect) in MGI.
- 44% share of EEI-PC (direct) and 23% of 56% share (indirect) in PSC;

## c. Consolidated Financial Position (As of December 31, 2021 and 2020)

**Total assets** amounted to P13.215 billion and P13.405 billion as of December 31, 2021 and December 31, 2020, respectively. Book value is at P9.81/share from P9.23/share.

Cash and cash equivalents consist of cash on hand, cash in banks and money market placements with original maturities of not more than three months. The 2.02% net decrease from P1.267 billion as of December 31, 2020 to P1.242 billion as of December 31, 2021 is mainly due to instalment payment of loans, payments for working capital requirements net of collections from electricity sales and oil lifting proceeds.

The **Receivables** account mainly consists of receivables from electricity sales and lifting/sales of crude oil revenue. The 43.53% increase is mainly due to higher outstanding receivables from electricity sales and higher oil lifting at the end of the year.

**Financial assets at fair value through profit and loss (FVPL)** amounted to P7.587 million and P7.532 million as of December 31, 2021 and 2020, respectively. The market prices of the portfolio are maintained leaving only minimal change in the account.

Crude oil inventory declined due to lower barrels left unsold during the period.

Contract Assets – current and non-current portion pertains to PSC's receivable from TransCo, pertaining to FIT arrears, which is currently recorded at net present value since this will be collected over five (5) years. Start of PSC's collection is scheduled on year 2022. The increase is mainly due to additional set-up of the FIT arrears adjustment for the TSPP1 for the period.

Other current assets consist of restricted cash, supplies inventory, prepaid expenses, and other current assets. The bulk of the net increase of 8.51% is mainly due to additional prepayments and supplies inventory for the period.

**Property, plant and equipment (PPE)** amounted to P7.985 billion and P8.311 billion as of December 31, 2021 and December 31, 2020, respectively. The 3.92% net decrease is mainly due to the following:

- depreciation of the Renewable Energy Power Plants and other assets;
- depletion of the oil assets; and
- net impairment of the oil assets (refer to Note 10 of the Consolidated AFS)

**Deferred oil exploration cost** decreased by 44.99% resulting from the write off of the SC 6A (refer to Note 11 of the Consolidated AFS).

**Investment in a joint venture** refers to the remaining 40.00% shareholdings in PWEI. The 6.10% net increase from P1.635 billion to P1.735 billion pertains to the Group's share in net income generated by PWEI during the period, net of dividend income.

**Right of use of asset and lease Liabilities** – these resulted from the first time adoption of the new PFRS 16 – leases in 2019. Please refer to Note 13 of the Consolidated AFS. The 5.17% decline pertains to the amortization of the account during the period.

The Investment properties-net account remains the same as of December 31, 2021.

**Deferred tax assets** – **net** occurs due to timing differences in recognizing temporary deductible expenses and temporary taxable revenues such as accrued profit share, accretion expenses, accrued retirement liability, provision for probable losses, unrealized gains or losses and change in crude oil inventory. As of December 31, 2021 and December 31, 2020, this amounted to P12.460 million and P5.652 million, respectively. The net increase pertains to movements of the temporary deductible expenses and temporary taxable revenues during the period.

**Other non-current assets** amounted to P368.875 million and P445.434 million as of December 31, 2021 and December 31, 2020, respectively. The 17.19% net decrease is mainly due to the PSC's successful claim of VAT refund amounting to P71.48 million on May 2021.

Accounts payable and accrued expenses increased by 2.03% mainly due to accruals made during the year, specifically interest expenses.

Current portion of loan payable and Loans payable – net of current portion declined by 3.20% and 16.48%, respectively, mainly because of instalment settlement of principal loans during the period.

Lease liabilities – current and non-current movement is mainly due to the interest recognized during the period.

The increase in the **Income tax payable** account mainly pertains to the end of MGPP1's tax holiday on February 2021, the project is now under 10% special tax rate in addition to TSPP1's - 5.00% gross income tax under the PEZA rules; and TSPP2's regular tax rate of 25%.

**Asset retirement obligation** amounted to P92.810 million and P109.160 million as of December 31, 2021 and 2020, respectively. The 14.98% decrease resulted from changes in estimates made during the period.

Other non-current liabilities pertains to the Group's accrued retirement liability account, net decrease of 29.38% is mainly due to the change in demographic assumptions.

**Equity attributable to equity holders of the Parent Company** amounted to P5.577 billion or P9.81 book value per share and P5.248 billion or P9.23 book value per share, as of December 31, 2021 and December 31, 2020, respectively. The increase is mainly due to continuous income generation from the Renewable Energy Operations and Oil operations.

Non-controlling interest (NCI) pertains to the following:

- 10% share of EEI-PC in PetroGreen;
- 25% share of Trans-Asia, the 10% share of PNOC-RC, and 10% of the 65% share of EEI-PC (indirect) in MGI:
- 44% share of EEI-PC (direct) and 10% of 56% share (indirect) in PSC;

Non-controlling interest increased by 5.94% from P2.583 billion to P2.737 billion due to net income from RE projects.

## d. Results of Operations (For the years ended December 31, 2021 and 2020)

The Group generated a **consolidated net income** and consolidate net income attributable to equity holders amounting to P665.427 million and P325.435 million; and P646.191 million and P319.412 million as of December 31, 2021 and 2020, respectively.

The net increase in the Financial Performance of the Group is mainly due to the recovery of crude oil prices, continuous operations of the RE projects; decreasing interest expenses (due to the semi-annual settlement of principal instalment due). These increases is partially offset by the net impairment recognized from the oil assets.

#### **Revenues:**

**Electricity sales** refer to the electricity power generated by MGPP and TSPP. This totalled P1.9 billion as compared to last year's P1.924 billion. The net decline is mainly due to MGPP's lower generation resulting from scheduled preventive maintenance in 2021, the reduction was partially mitigated by the increase in TSPP's revenues due to higher rates.

Oil revenues increased because of the recovery of crude oil price from average of \$49.72/bbl in 2020 to \$69.90/bbl in 2021.

**Other revenues** pertain to passed on Meralco wheeling and ancillary charges. The decline from P116.378 million to P61.982 million is mainly due to the termination of the ancillary services on September 2021.

#### **Costs and Expenses:**

**Costs of electricity sales** pertain to the direct costs of generating electricity power including operating and maintenance costs (O&M) of power plant and fluid collection and reinjection system (FCRS), depreciation, and other costs directly attributed to producing electricity; and cost of the passed-on wheeling and ancillary charges. The 9.59% decline mainly pertains to the following:

- PSC's termination of the contracted services for the O&M, and set-up its organic O&M team, which resulted to lower expense during the period; and
- cessation MGI's payment of ancillary charges, beginning 3<sup>rd</sup> quarter of 2021.

The 11.70% % increase in **oil production expenses** is mainly resulted from variable expenses increase along with the upward movement of the crude oil prices.

**Depletion** declined mainly due to lower production bbls. (from (gross) 6,566mmbbls to 5.421mmbbls).

The Change in crude oil inventory increased due to lower number of barrels left unsold during the period.

General and administrative expenses, Other Income (Charges) and Provision for (Benefit From) Income Tax:

General and administrative expenses (G&A) declined by 14.46% mainly due to lower expenses resulting from the travel restrictions brought about by the COVID 19 pandemic.

Other income (charges) amounted to (P364.578) million and (P253.621) million as of December 31, 2021 and 2020, respectively. Below presents the itemized discussion of the changes in other income (charges) – net account.

- 10.01% net decrease in **share in net income of a joint venture** due to PWEI's one-time recording of the FIT arrears adjustment for the prior periods in 2020, where as in 2021, FIT arrears recognized is for the current period only.
- interest income declined mainly because of lower interest rates during the period.
- there was an upturn in the forex, from net unrealized loss last year to **net unrealized gain** this year mainly because of the conversion of the USD accounts to higher peso values.
- market prices from the stocks traded at the PSE regained resulting to turnaround of the **net unrealized losses from the fair value changes on financial assets at FVPL**, to net unrealized gains this year.
- change in **accretion expense** is mainly due to amendment in estimates.
- recognition of **net impairment reversal (loss)** amounting to P164.323 million, mainly coming from the writeoff of the deferred costs of the SC 6A and partial impairment of the SC 14C2, due to relinquishment of the service contract and limited term of the service contract. These impairment however, were partially offset by the reversal of impairment loss of the Gabon assets due to the recovery of the crude oil prices.
- bulk of the **interest expense** pertains to the interest due from loans. The 13.81% decrease in the account is attributed to lower principal loans resulting from annual amortization of principal loans, and
- increase in miscellaneous income mainly due to higher time-writing charges during the period.

#### **Provision for (benefit from) income tax:**

Provision for income tax current pertains to PSC's tax payable - 5.00% provision for income tax under the PEZA incentives and for MGPP, 10% tax rate, after the income tax holiday (for the M1), which ended last February 8, 2021, as part of its BOI incentives under RE Law.

Non-controlling interest (NCI) as of December 31, 2021 and 2020 pertains to the following:

- 10% share of EEI-PC in PetroGreen;
- 25% share of Trans-Asia, the 10% share of PNOC-RC, and 10% of the 65% share of EEI-PC (indirect) in Maibarara:
- 44% share of EEI-PC (direct) and 10% of 56% share (indirect) in to PetroSolar;

#### e. Consolidated Financial Position (As of December 31, 2020 and 2019)

**Total assets** amounted to P13.405 billion and P13.364 billion as of December 31, 2020 and December 31, 2019, respectively.

Cash and cash equivalents consist of cash on hand, cash in banks and money market placements with original maturities of not more than three months. The 18.81% net increase from P1.067 billion as of December 31, 2019 to P1.267 billion as of December 31, 2020 is mainly due to collection of electricity sales, net of working capital requirements during the period.

The **Receivables** account mainly consists of receivables from electricity sales and lifting/sales of crude oil revenue. The 17.82% decrease is mainly due to collections made during the period.

**Financial assets at fair value through profit and loss (FVPL)** amounted to P7.532 million and P8.240 million as of December 31, 2020 and 2019, respectively. The 8.60% net decrease is due to net downward movement of the market prices of the Company's investments in stocks traded in the Philippine Stock Exchange (PSE).

Crude oil inventory increased due to higher barrels left unsold during the period.

**Other current assets** consist of restricted cash, supplies inventory, prepaid expenses, and other current assets. The bulk of the net decline of 4.24% is mainly due to amortization of prepayments.

**Property, plant and equipment (PPE)** amounted to P8.311 billion and P8.537 billion as of December 31, 2020 and December 31, 2019, respectively. The 2.65% net decrease is mainly due to the continuous depreciation of the Renewable Energy Power Plants and depletion of the oil assets.

**Deferred oil exploration cost** increased by 9.11% resulting from the continuous development of the oil assets.

Contract assets pertains to PSC's receivable from TransCo, pertaining to FIT arrears, which is currently recorded at net present value since this will be collected over five (5) years. Start of PSC's collection is scheduled on year 2022.

**Investment in a joint venture** refers to the remaining 40.00% shareholdings in PWEI. The 4.57% net increase from P1.564 million to P1.635 billion pertains to the Group's share in net income generated by PWEI during the period, net of dividend income.

Right of use of asset and lease Liabilities – these resulted from the first time adoption of the new PFRS 16 – leases in 2019. Please refer to Note 13 of the 2020 Consolidated Financial Statements. The movements pertain to the amortization of the account during the period.

The Investment properties-net account remains the same as of December 31, 2020.

**Deferred tax assets** – **net** occurs due to timing differences in recognizing temporary deductible expenses and temporary taxable revenues such as accrued profit share, accretion expenses, accrued retirement liability, provision for probable losses, unrealized gains or losses and change in crude oil inventory. As of December 31, 2020 and December 31, 2019, this amounted to P5.652 million and P12.624 million, respectively. The 55.23% pertains to movements of the temporary deductible expenses and temporary taxable revenues during the period.

**Other non-current assets** amounted to P445.434 million and P506.399 million as of December 31, 2020 and December 31, 2019, respectively. The 12.04% net decrease is mainly due to recoupment of advances and amortization of accounts.

Accounts payable and accrued expenses increased by 6.94% mainly due to accruals made during the year.

Current portion of loan payable and Loans payable – net of current portion declined by 28.58% and 5.59%, respectively, mainly because of settlement of principal loans during the period.

The bulk of the Income tax payable pertains to PSC's outstanding tax payable - 5.00% provision for income tax under the PEZA rules. For MGPP, minimal income tax was computed because its principal business is under the

Income tax Holiday, as part of its incentives under RE Law. The increase is mainly due to higher taxable income from PSC, due to the recording of the FIT arrears and full year operations of the TSPP2.

**Asset retirement obligation** amounted to P109.160 million and P90.621 million as of December 31, 2020 and as of December 31, 2019, respectively. The 20.46% increase in this account resulted from changes in estimates and contributions made during the period.

Other non-current liabilities net increase of 16.30% is mainly due to increase in the Group's retirement liability.

**Equity attributable to equity holders of the Parent Company** amounted to P5.248 billion or P9.23 book value per share and P4.927 billion or P8.66 book value per share, as of December 31, 2020 and December 31, 2019, respectively. The increase is mainly due to continuous income generation from the Renewable Energy Operations.

Non-controlling interest (NCI) pertains to the following:

- 10% share of EEI-PC in PetroGreen;
- 25% share of Trans-Asia, the 10% share of PNOC-RC, and 10% of the 65% share of EEI-PC (indirect) in MGI;
- 44% share of EEI-PC (direct) and 10% of 56% share (indirect) in PSC;

Non-controlling interest increased by 10.47% from P2.338 billion to P2.583 billion due to net income from RE projects.

## f. Results of Operations (For the years ended December 31, 2020 and 2019)

The Group generated a **consolidated net income** amounting to P646.191 million and P533.933 million as of December 31, 2020 and 2019, respectively, representing a 21.02% increase.

The Group generated **consolidated net income attributable to equity holders of the Parent Company** amounting to P319.412 million or P0.562 earnings per share and P292.836 million or P0.515 earnings per share as December 31, 2020 and same period in 2019, respectively. The main drivers of the increase are the recording of the FIT arrears for PSC and PWEI, the full year operations of the TSPP - 2 and TSPP's higher generation due to extended summer months during the period.

## **Revenues:**

**Electricity sales** refer to the electricity power generated by MGPP and TSPP. The 15.18% net increase is due to the full year operations of TSPP-2; higher generation of the TSPP due to the extended summer months and the effect of the one-time recording of the FIT adjustment.

Oil revenues declined, despite the higher volume of production mainly because of lower average crude oil price realized this year as compared last year. Average crude oil price in 2019 was \$64.94/bbl. while in 2020, \$49.72/bbl.

## **Costs and Expenses:**

Costs of electricity sales pertain to the direct costs of generating electricity power including operating and maintenance costs (O&M) of power plant and fluid collection and reinjection system (FCRS), depreciation, and other costs directly attributed to producing electricity. The bulk of the 12.89% increase is mainly due to MGI's costs for MERALCO wheeling charges.

**Cost of oil production** decreased mainly due to lower expenses made during the period. The 47.26% increase in **depletion** is due to increase in production barrels.

The Change in crude oil inventory increased due to higher number of barrels left unsold during the period.

General and administrative expenses, Other Income (Charges) and Provision for (Benefit From) Income Tax:

General and administrative expenses (G&A) declined by 5.29% mainly due to lower expenses resulting from the travel restrictions brought about by the COVID 19 pandemic.

Other income (charges) amounted to (P253.621) million and P(272.411) million as of December 31, 2020 and

2019, respectively. Below presents the itemized discussion of the changes in other income (charges) – net account.

- Bulk of the interest expense pertains to the interest due from loans. The decrease in the account is attributed to lower principal loans resulting from annual amortization of principal loans.
- 14.06% net increase in **share in net income of a joint venture** due to PWEI's one-time recording of the FIT arrears adjustment.
- Interest income declined mainly because of lower interest rates during the period.
- Lower effect of forex movements from P7.232 million unrealized loss last year to P3.501 million unrealized loss this year.
- higher losses from the fair value changes on financial assets at FVPL due to slump of the market prices of investments in stocks traded at the PSE resulting from the COVID 19 pandemic;
- 8.36% decrease in accretion expense is mainly due to change in estimates; and
- 54.6% increase in miscellaneous income mainly due to higher time-writing charges during the period.

#### **Provision for (benefit from) income tax:**

Provision for income tax current - pertains to PSC's outstanding tax payable - 5.00% provision for income tax under the PEZA rules. For MGPP, no income tax was computed because it is under the Income tax Holiday, as part of its incentives under RE Law. The increase is relative to PSC's recording of the FIT arrears adjustment and full year operation of the TSPP2.

Non-controlling interest (NCI) as of December 31, 2020 and 2019 pertains to the following:

- 10% share of EEI-PC in PetroGreen;
- 25% share of Trans-Asia, the 10% share of PNOC-RC, and 10% of the 65% share of EEI-PC (indirect) in Maibarara;
- 44% share of EEI-PC (direct) and 10% of 56% share (indirect) in to PetroSolar;

Key Performance Indicators (please see attached "Schedule of Financial Soundness Indicators")

## 2. Plan of Operations for the next 12 months

## Gabon, West Africa

Crude production will continue from the existing wells as the Gabon Consortium is currently firming up the most feasible Integrated Field Development Plan (IFDP) to extract the remaining recoverable oil volumes.

## SC 14C2 - West Linapacan, Northwest Palawan

Operator Philodrill will conduct further G&G activities to validate the feasibility of extracting the remaining recoverable volumes in West Linapacan.

## SC 75 - Offshore Northwest Palawan

Subject to government's safely and security clearance over the prospect area, the SC 75 Consortium will proceed with the conduct of a ~1,000 sq.km 3D seismic survey over the identified leads in SC 75.

## Maibarara Geothermal Power Project

Power generation from both Maibarara -1 and Maibarara-2 will continue.

#### Nabas Wind Power Project

The plant will be in continuous operation from the 18 WTGs comprising the project's Phase 1, while construction of the 6 WTGs for Phase 2 will commence.

#### Tarlac Solar Power Project

TSPP-1 and TSPP-2 will continue to supply electricity to the grid.

#### Enrique T. Yuchengco Bldg. Rooftop Solar Power Project (ETY)

The ETY rooftop solar facility will continue to supply electricity to the ETY building.

## Bugallon Solar Power Project

PGEC to await NEA approval of the DIS for the BSPP, prior to proceeding with final negotiations for the construction contracts.

#### Dagohoy Solar Power Project

Early site development works will continue for the DSPP site while PGEC awaits the SIS proper.

## San Vicente Wind Hybrid Power Project

PGEC will continue with initial feasibility studies for SVWHPP, consisting of: 1) Two-year wind measurement campaign, 2) LGU and regulatory permitting works, and 3) technical and economic feasibility works for a potential wind-hybrid system in San Vicente.

#### Offshore Wind Power Projects

PGEC and CE will continue with the pre-development Work Programs for the three (3) offshore wind blocks, namely 1) on-site wind measurement campaigns, 2) geophysical and geotechnical campaigns, 3) environmental permitting works, and 4) 3) SIS applications for Northern Mindoro and East Panay blocks.

#### **Material Commitments**

Aside from the committed developments of the prospective projects, there are no other foreseen material commitments during the period.

#### Discussion of Indicators of the Company's Level of Performance

#### **Productivity Program**

The development of the prospective renewable energy projects will increase the Group's capacity and power generation, while the prospective four-well drilling program in Gabon Etame, aimed to sustain field production to above 20.000 BOPD.

# Receivable Management

The group's receivables are mainly due from sale of electricity to ACEN and Transco and crude oil in Etame Gabon, through the consortium operator. These are being recorded once sale is made. Payment is received every 30-45 days following each sale.

For electricity sales form TSPP and NWPP, the payment for the Actual FIT Revenue is sourced from the FIT-All Fund, specifically the Actual FIT Differential (FD) and the Actual Cost Recovery Revenue (ACRR). The FD is the difference between the Actual FIT Revenue and the ACRR and is collected from on-grid consumers as a uniform charge and applied to all billed kilowatt-hours. For FIT-Eligible RE Plants connected to the Wholesale Electricity Spot Market ("WESM"), the ACRR refers to the WESM proceeds remitted to the FIT-All Fund by the Independent Electricity Market Operator of the Philippines, Inc. ("IEMOP"), which took over the Philippine Electricity Market Corporation ("PEMC") as operator of the electricity spot market. PWEI and PSC regularly receive the both the ACRR and FD components on time, which is 45 days after billing date.

PWEI and PSC manage this risk through proper and meticulous allocation of funds, proper timing of expenditures, employment of cost-cutting measures, and sourcing short-term funding requirements from local banks and investment houses or from affiliated companies.

For the twenty (20) years since oil production inception, there was no event that the buyer failed to remit the proceeds of the sale. However, the group is willing to look for another buyer should there be some problem that may happen in the future.

#### **Liquidity Management**

Management of liquidity requires a flow and stock perspective. Constraint such as political environment, taxation, foreign exchange, interest rates and other environmental factors can impose significant restrictions on firms in management of their financial liquidity.

The Group considers the above factors and pays special attention to its cash flow management. The Company identifies all its cash requirements for a certain period and invests unrestricted funds to money market placements to maximize interest earnings.

The Group does not anticipate any cash flow or liquidity problems within the next twelve (12) months. The Group is not in default of any, note, loan, lease, or other indebtedness or financing arrangement requiring it to make payments.

## **Inventory Management**

The only inventory is the crude oil produced in Gabon. The buyer lifts certain volume and pays the same in 30 days. The operator sees to it that crude oil inventory does not reach 800,000 barrels at any one time to avoid overflow and to generate revenues to cover production costs.

## **Cost Reduction Efforts**

In order to reduce costs, the Group employs a total of one hundred thirty six (136) employees with multi-task assignments. The group also implements request for quotations to compare prices, quality of the products and services and negotiate the payment terms.

The Company's general and administrative expense is equivalent to 8.67% of the total revenue.

#### Rate of Return of Each Stockholder

The Company has no existing dividend policy. However, the Company intends to declare dividends in the future in accordance with the Corporation Code of the Philippines. Please see Part II, Item 5, 3. Dividends for the Dividend declared for two (2) most recent years.

#### **Item 7 - Financial Statements**

The 2022 Consolidated AFS of the Company are incorporated herein by reference. The schedules listed in the accompanying index to Supplementary Schedules are filed as part of this Form 17-A.

## Item 8 - Changes in and Disagreements with Accountants on Accounting and Financial Disclosures

Information on Independent Auditor

The external auditor of the Corporation is the auditing firm SyCip Gorres Velayo & Co. (SGV). The same accounting firm has been endorsed by the Audit Committee to the Board. The Board, in turn, approved the endorsement and will nominate the reappointment of the said auditing firm for the stockholders' approval at the scheduled annual stockholders' meeting. The said auditing firm has accepted the Company's invitation to stand for re-election this year.

Audit services of SGV for the calendar year ended December 31, 2022 are the examination of the financial statements of the Company, review of income tax returns and other services related to filing of reports made with the Securities and Exchange Commission and Bureau of Internal Revenue.

Pursuant to SRC Rule 68 Paragraph 3 (b) (1V) (Re: Rotation of External Auditors), the Company has not engaged Ms. Ana Lea C. Bergado, partner of SGV & Co., for more than five (5) years. She was engaged by the Company for examination of the Company's 2021 financial statements.

The company is compliant with the Rotation requirement of its external auditor's certifying partner as required under SRC Rule 68 (3)(b) (1V). A two year cooling off period shall be observed in the re-engagement of same signing partner or individual auditor.

Disagreements with Accountants on Accounting and Financial Disclosures

As of December 31, 2022, there are no disagreements with the auditors on any matter of accounting principles or practices, financial statement disclosure, or auditing scope or procedures.

Audit and Other Related Fees

External audit fees (inclusive of VAT) of the Parent Company amounted to:

Particulars	2022	2021
SGV - Audit and review of the registrant's annual financial statements and other services rendered in connection with filing		
of said financial statements with SEC and BIR.	<b>₱</b> 1,478,400	₱1,293,600
SGV - Review of quarterly and annual summary of application		
of proceeds in stock rights offering	123,200	123,200
Ernts & Young - Filing of tax return to the Gabonese		
Government and other services	1,122,400	1,015,480
Total	₱2,432,280	₱2,432,280

## PART III - CONTROL AND COMPENSATION INFORMATION

# **Item 9 - Directors and Executive Officers of the Registrant**

#### **DIRECTORS AND EXECUTIVE OFFFICERS:**

Following are the names, ages, positions and period of services of all directors and executive officers and all persons nominated or chosen to become such:

Name	Age	Position	Citizenship	Period during which individual has served as such
Helen Y. Dee	79	Chairman	Filipino	2001 to present
Milagros V. Reyes	81	Director/President	Filipino	1998 to present
Yvonne S. Yuchengco	69	Director/Treasurer	Filipino	2004 to present
Cesar A. Buenaventura	93	Director/Independent	Filipino	1998 to present
Maria Mercedes M. Corrales	73	Director/Independent	Filipino	2021 to present
Eliseo B. Santiago	72	Director/Independent	Filipino	2013 to present
Lorenzo V. Tan	61	Director	Filipino	2019 to present
Francisco G. Delfin Jr.	61	Vice President	Filipino	2008 to present
Samuel V. Torres	58	Corporate Secretary	Filipino	2006 to present
Louie Mark R. Limcolioc	36	Asst. Corp. Secretary/ Compliance Officer	Filipino	2021 to present
Maria Victoria M. Olivar	51	AVP for Operations	Filipino	2015 to present
Vanessa G. Peralta	37	AVP for	Filipino	2021 to present
		CorporateCommunication and Chief Information Officer (CIO)		

The member of the Board of Directors are elected at the general meeting of stockholders, who shall hold office for the term of one (1) year or until their successors shall have been elected and qualified.

The Management Committee members and other Officers of the Company, unless removed by the Board of Directors, shall serve as such until their successors are elected or appointed.

#### Members of the Board of Directors

Helen Y. Dee - Chairman of the Board
Milagros V. Reyes - Director and President
Yvonne S. Yuchengco - Director and Treasurer
Cesar A. Buenaventura - Lead Independent Director
Maria Mercedes M. Corrales
Eliseo B. Santiago - Independent Director

Lorenzo V. Tan - Director

#### Officers:

Milagros V. Reyes - President
Francisco G. Delfin Jr. - Vice President
Yvonne S. Yuchengco - Treasurer

Samuel V. Torres - Corporate Secretary

Louie Mark R. Limcolioc - Asst. Corporate Secretary/Compliance Officer

Maria Victoria M. Olivar - AVP for Operations

Vanessa G. Peralta - AVP for Corporate Communication and CIO

## a) Board of Directors

The Company's Board of Directors is composed of seven (7) members elected by and from among the Company's stockholders. The Board is responsible for providing overall management and direction of the Company. Board meetings are held on a quarterly basis or as often as required to discuss the Company's operations, business strategy, policies and other corporate matters. A brief background of each member of the Company's Board of Directors are provided below:

Helen Y. Dee, 79	Director since 2001 and 2011 as Chairman of the
	Board to present
Other Business Experience:	
Chairperson	House of Investments, Inc., Rizal Commercial
•	Banking Corporation and EEI Corporation
	RCBC Excom Forex Brokers Corporation,
	Landev Corporation,
	Mapua Information Technology, Inc.,
	Hi-Eisai Pharmaceuticals, Inc.,
	Pan Malayan Realty Corp., RCBC Saving Bank,
	Merchant Bank, La Funeraria Paz-Sucat, Inc.
	Malayan Insurance Company, Xamdu Motors, Inc.
	Xamdu Motors, Inc.
	Manila Memorial Park Cemetery, Inc.,
	Petrowing Energy Inc. and Malayan High School
	of Science, Inc.
Chairman/President	Hydee Management & Resources, Inc.,
	Financial Brokers Insurance Agency, Inc., RCBC
	Leasing and Finance Corporation
	Mijo Holdings, Inc.
Chairman and CEO	Tameena Resources, Inc.
President	Moira management, Inc.
	YGC Corporate Services, Inc., GPL Holdings, Inc.
Vice Chairman	Pan Malayan Management and Investment Corp.,
	West Spring Development Corporation
Vice President	A.T. Yuchengco, Inc.
Member, Board of Trustees	Mapua Institute of Technology, Inc.
	Malayan Colleges Laguna, Inc and Philippine
	Business for Education, Inc.
Member, Board of Directors of	Phil. Long Distance Telephone Company

	South Western Cement Corporation, Great Life
	Financial Assurance Corp., MICO Equities, Inc.,
	Honda Cars Phils., Inc., Isuzu Philippines, Inc.,
	AY Holdings, Inc., Pan Malayan Express,
	Honda Cars Kalookan, Inc.
	Isuzu Philippines, Inc., EEI Corporation,
	A.Y. Holdings, Inc., Pan Malayan Express, Inc.,
	Honda Cars Kalookan, Inc.
	Sun Life Grepa Financial, Inc., Phil. Integrated
	Advertising Agency, Inc., Y Realty, Inc. and Luis
Educational Background and Other Information	Miguel Foods
	Bachelor of Science in Commerce Major in
	Administration from the Assumption College;
	Master in Business Administration Degree from
	the De La Salle University.

Cesar A. Buenaventura, 93	Independent Director 1998 to Present
Other Business Experience:	
Chairman	Buenaventura, Echauz & Partners, Inc., Mitsubishi
	Hitachi Power System (Phils.), Inc.
Founding Chairman	Pilipinas Shell Foundation, Inc.
Vice Chairman	DMCI Holdings, Inc.,
Director	DM Consunji, Inc., Semirara Mining Company
Independent Director	Pilipinas Shell Petroleum Corporations
	iPeople, Inc., Concepcion Industrial Corp.
	The Country Club, International Container Terminal
	Services, Inc.
Former Chief Executive Officer	Shell Group of Companies
Former Member, Monetary Board	Central Bank of the Philippines
Educational Background and Other Information	Bachelor of Science in Civil Engineering from the
Educational Background and Other Information	
	University of the Philippines; Master's Degree in Civil Engineering majoring in Structures from Lehigh
	University, Bethlehem, Pennsylvania as a Fullbright
	Scholar. In 1991, Mr. Buenaventura was made
	*
	Honorary Officer of the Order of the British
	Empire(OBE) by Her Majesty Queen Elizabeth 11.

Maria Mercedes M. Corrales, 73	Independent Director 2021 to Present
Other Business Experience:	
Member, Board of Trustees	Mapua Institute of Technology, Inc.
Former, Independent, Non-Executive Director	RCBC Savings Bank, Huhtamaki Oyl, Finland, Sara
	Lee/D.E. Master Blenders, USA/Netherlands, Fraser an
	Neave Limited, Singapore ("Fraser")
Former, Member Executive Committee	Time Publishing (a subsidiary company of Fraser)
Former, Corporate Senior Vice President (Seattle)	Starbucks Corporation
President, Asia Pacific Division (Japan, South Korea,	
SEA, ANZ) Director of Licensed and JV Markets in	
the Region	
Former, Representative Director/CEO/COO	Starbucks Coffee Japan KK
Former, Representative Director/President	Levi Strauss Japan KK
Former, Member Board of Trustees	Levi Strauss Foundation (SFO, USA)
Educational Background and Other Information	Ms. Corrales is a product of Mapua Institue of
	Technology with a degree in BSBA Management in
	1972. She also pursued studies abroad and finished
	Masters in Business Administration postgraduate diplor

at Fuqua School of Business Duke University, North
Carolina USA in 2000.

Milagros V. Reyes, 81	Director and President 1998 to Present
Other Business Experience:	
Chairman	Maibarara Geothermal, Inc.
Director and President	Seafront Resources Corporation
	PetroGreen Energy Corporation
	PetroWind Energy Inc.
	PetroSolar Corporation
Director/Treasurer	Hermosa Ecozone Development Corporation\
Former Director/Consultant	PNOC-EC
Former President	iPeople, Inc.
Former Senior Vice President	Basic Petroleum and Minerals, Inc.
Educational Background and Other Information	Bachelor of Science in Geology and Physical
	Science (Double Degree) from the University of the
	Philippine. She pursued various technical trainings
	from the National Iranian Oil Co., University of
	Illinois and Ajman Fields in U.A.E.

Eliseo B. Santiago, 73	Independent Director 2013 to Present		
Other Business Experience:			
Member, Executive Committee	Isla Petroleum and Gas Corporation		
Independent Director	Citadel Pacific Limited		
Educational Background and Other Information	Bachelor of Science degree in Mechanical Engineering from the Mapua Institute of Technology in 1971 and received his professional license as a Mechanical Engineer in the same year.		

Yvonne S. Yuchengco, 69	Director- July 2004 to Present
	Treasurer – 2008 to Present
Other Business Experience:	
Chairperson/President	Y Tower II Office Condominium Corporation,
	Yuchengco Tower Office Cond. Corporation,
	Royal Commons, Inc.
	Philippine Integrated Advertising Agency, Inc.
President/Director	Alto Pacific Corporation, Mico Equities, Inc.
Chairperson	XYZ Assets Corporation
	RCBC Capital Corporation
	Yuchengco Museum, Inc.
	Y Realty Corporation
Director/Treasurer	Honda Cars Kaloocan, Inc.
	Malayan High School of Science, Inc.
	Mona Lisa Development Corporation
	Water Dragon, Inc.
Director/Vice Chairperson	Malayan Insurance Co., Inc.
Director/Vice President	AY Holdings, Inc.
Director/Treasurer/CFO	Pan Malayan Management Manangement and
	Investment Corporation
Director/Vice President	AY Holdings, Inc.

Director/Vice President/Treasurer	Pan Managers, Inc.
Director/Corporate Secretary	MPC Investment Corporation
Trustee/Chairperson	The Malayan Plaza Condominium Owners Ass'n. Inc.
Trustee	AY Foundation, Inc.;
	Mapua Institute of Technology, Inc.
	Phil. Asia Assistance Foundation, Inc.
Member, Advisory Committee	Rizal Commercial Banking Corporation
Member, Board of Directors of	Annabelle Y. Holdings & Management Corporation
	Asia-Pac Reinsurance Co., Ltd.
	A.T. Yuchengco, Inc., DS Realty, Inc.
	Enrique T. Yuchengco, Inc., GPL Holdings, Inc.
	House of Investments, Inc., HYDee Management &
	Resource Corp., iPeople, Inc.,
	La Funeraria Paz-Sucat, Inc., Luisita Industrial Park
	Corp., Malayan Colleges, Inc.
	Malayan International Insurance Corporation,
	Manila Memorial Park Cemetery, Inc.
	National Reinsurance Corporation of the Philippines
	Pan Malayan Realty Corporation,
	Pan Malayan Express, Inc.,
	Pan Malayan Realty Corporation
	Seafront Resources Corporation, Shayamala Corp.,
	YGC Corporate Services, Inc. and Yuchengco Center
	Inc.
Educational Background and Other Information	Bachelor of Arts in Interdisciplinary Studies from
_	the Ateneo de Manila University.

Lorenzo V. Tan, 61	Director - 2019 to Present
Other Business Experience:	
President and CEO	House of Investments, Inc.
Former President and CEO	Rizal Commercial Banking Corporation
	Sunlife of Canada (Phils.), the Philippine National
	Bank, United Coconut Planters Bank.
Former Chairman	Asian Bankers Association
Former President	Bankers Association of the Philippines
Director	Smart Communications, Inc., Digital
	Telecommunications (DIGITEL) and Voyager
	Innovation, Inc. and Citibank NA and Singapore.
Educational Background and Other Information	Bachelor of Science Degree in Commerce at the
	De La Salle University. A Certified Public Accountant
	Pennsylvania USA and in the Philippines. He took his
	Master in Management Degree from J.L. Kellogg
	Graduate School of Management, Northwestern
	University Evanston, Illinois, USA. He was also an
	awardee of the 1999 The Outstanding Young Men
	(TOYM) in the field of Banking.

Executive Officers Milagros V. Reyes, 81	President and CEO (1998 to Present)
Other Business Experience:	
Director and President	Seafront Resources Corporation
	PetroGreen Energy Corporation
	PetroWind Energy Inc.
	PetroSolar Corporation

Chairman Maibarara Geothermal, Inc. Former President iPeople Inc. Former Director and Consultant PNOC-EC Basic Petroleum and Minerals, Inc. Former Senior Vice President Treasurer Hermosa Ecozone Development Corporation Francisco G. Delfin Jr., 61 Vice President (2008 to Present) Other Business Experience: Director and President Maibarara Geothermal, Inc. Director/Vice President and COO PetroGreen Energy Corporation Director/Vice President PetroSolar Corporation Executive Vice President PetroWind Energy Inc. Former Undersecretary Department of Energy Former exploration geologist and Head of Geothermal PNOC-EC Exploration Samuel V. Torres, 58 Corp. Secretary (2006 to present) Other Business Experience: Gen. Counsel/Corporate Secretary AY Foundation, Alto Pacific Company, Inc. (Formerly: The Pacific Fund, Inc.), Bankers Assurance Corp., FBIA Insurance Agency, Inc., Bluehounds Security & Invt. Agency, Enrique T. Yuchengco, Inc., First Nationwide Assurance Corp., GPL Holdings, Inc. GPL Cebu Tower Office Cond. Corp., GPL Holdings, Inc., Grepaland, Inc., Grepa Reality Holding Corporation, Hexagon Integrated Financial & Insurance Agency, Hi-Eisai Pharmaceutical, Inc., Honda Cars Kalookan, Inc, House of Investments, Inc., Hexagon Integrated Fin. Ins. Agency, Inc., Hexagon Lounge, Inc., iPeople, Investment Managers, Inc., Landev Corporation, La Funeraria Paz-Sucat, Inc., Malayan High School of Science, Inc., Malayan Insurance Co., Inc., Mico Equities, Inc., Malayan Colleges, Inc., Malayan Colleges Laguna, Inc., Malayan Corporation, Mapua Information Securities Technology Center, Inc., MJ888 Corporation, Mona Lisa Development Corporation, Pan Malavan Management & Investment Corporation, Pan Malayan Realty Corporation, Pan Malayan Express, Inc., Pan Pacific Computer Center, Inc., People eServe Corporation, Philippine Integrated Advertising Agency, Inc., Royal Commons, Inc., RCBC Forex Corporation, **RCBC** Realty Corporation, RCBC Land, RCBC Securities, Inc., RCBC Bankard Services Corporation, RCBC Securities, Inc., RP Land Development Corporation, Seafront Resources Corporation, Sun Life Grepa

Louie Mark R. Limcolioc, 35

Asst. Corp. Secretary (2021 to present)

Motors, Inc.

Financial, Inc., Yuchengco Museum, YGC Corporate Services, Inc., Y Realty Corporation, Y Tower II Office Condominium Corp., Yuchengco Tower Office Condominium Corp. and Xamdu

Other Business Experience: Corporate Secretary	PetroGreen Energy Corporation PetroSolar Corporation PetroWind Energy Inc.
Carlota R. Viray, 65	Chief Finance Officer (2008-2014) AVP – Finance (2014 to May 2022)
Other Business Experience:	,
Treasurer	Maibarara Geothermal, Inc.
	PetroSolar Corporation
	PetroWind Energy Inc.
	PetroGreen Energy Corporation
Maria Victoria M. Olivar, 51	Geosciences Coordinator/Manager (2008-2015) AVP – Technical Affairs (2015 to 2021) AVP – Operations (2021 to Present)
Assistant Vice President	Maibarara Geothermal Inc.
Former Technical Coordinator/Supervisor	Energy Development Corporation (EDC)
Vanessa G. Peralta, 37	AVP for Corp Communication and CIO (2021
	present)
	Corporate Communication Senior Manager
	(2017-2021)
	Corporate Communication Officer (2016 - 2017)

## **Significant Employees**

The Corporation values its human resources. It expects each employee to do his share in achieving the Corporation's set goals.

## **Family Relationships**

Ms. Helen Y. Dee and Yvonne S. Yuchengco are siblings.

## **Involvement in Certain Legal Proceedings**

Likewise, no executive officer or member of the Board of Directors of the Company is currently involved nor has any such officer or board member been involved during the past 5 years in any legal proceedings under the Insolvency Law or the Philippine Revised Penal Code either as litigant, respondent or defendant nor has any such officer or director been the subject of any court order, judgment or decree barring, suspending or otherwise limiting him from engaging in the practice of any type of business including those connected with securities, investments, insurance or banking activities.

## **Item 10 - Executive Compensation**

Compensation of Directors and Executive Officers Summary of Annual Compensation Table

Name and Principal Position		Year	Salary	Bonus	Other Annual Compensation	Total
Top 5 Highest paid key officers:						
Milagros V. Reyes	President					
Francisco G. Delfin, Jr.	Vice President					
Carlota R. Viray	AVP - Finance					
Louie Mark R. Limcolioc	Asst, Corporate Secretary					
Maria Victoria M. Olivar	AVP - Technical Affairs					
Vanessa G. Peralta	AVP - Corp Communication and C	ÍΟ				
Total salaries top 5 highest paid officers						
		2019	13,948,386	8,837,996	1,096,922	23,883,304
		2020	13,317,746	5,367,137	2,277,415	20,962,298
		2021	13,709,669	4,329,249	2,771,495	20,810,413
		2022	13,528,027	8,386,512	2,837,201	24,751,739
		2023 est	17,667,883	7,022,321	2,560,725	27,250,928
All Directors and Officers as a group		2019	13,948,386	8,837,996	5,804,539	28,590,921
		2020	13,317,746	5,367,137	7,951,613	26,636,496
		2021	13,709,669	4,329,249	7,595,699	25,634,617
		2022	13,528,027	8,386,512	9,219,001	31,133,540
		2023 est	17,667,883	7,022,321	12,357,101	37,047,304

The Company's fiscal year ends in the month of December of every year.

There are no other arrangements pursuant to which any director of the Company was compensated, or is to be compensated, directly or indirectly.

# <u>Item 11 - Security Ownership of Certain Record and Beneficial Owners and Management as of December 31, 2022</u>

## a.) Security Ownership of Certain Record and Beneficial Owners

The following table sets forth information with respect to a record or beneficial owner directly or indirectly owning more than 5% of the Company's Capital Stock as of December 31, 2022:

Title of Class	Name, Address of record Owner	Relationships With the Issuer	Name of Beneficial Owner and relationship with the record owner	Citizenship	No. of Shares Held	%
Common	PCD Nominee Corp. G/F MSE Bldg., 6767 Ayala Ave., Makati City	Stockholder	PCD Nominee * (Various stockholders)	Filipino Non-Filipino	526,653,384 1,325,738	92.61% .23%
Common	House of Investments, Inc. 3 <sup>rd</sup> Flr., Grepalife Building, 221 Sen. Gil J. Puyat Avenue, Makati City	Stockholder	House of Investments, Inc. (Mr. Lorenzo V. Tan, President and Chief Executive Officer)	Filipino	21,805,861	3.83%
Common	Others	Stockholder	(Various stockholders)	Filipino	18,926,859	3.33%
TOTAL					568,711,842	100.00%

Note: Under PCD account, the following companies owned more than 5%:

i. \*RCBC Securities -294,016,107 or 51.69% of the Company's outstanding capital stock.

Under RCBC Securities, Inc. with 5% of the Registrant securities.

a. House of Investments, Inc.
 b. RCBC Capital Corporation
 c. GPL Holdings, Inc.
 d. Others (Various stockholders)
 - 143,662,864 shares or 25.26%
 - 60,978,808 shares or 10.72%
 - 55,218,121 shares or 9.71%
 - 34,156,314 shares or 6.00%

- ii. \*RCBC Trust and Investment Division 64,739,717 or 11.38% of the Company's outstanding capital stock. RCBC Trust and Investments are Trust Accounts between RCBC and Beneficial Owners. The corporate acts of RCBC are carried out by its management through the guidance of its Board of Directors. Ms. Helen Y. Dee is the current Chairman of the Company.
- iii. \*Malayan Insurance Company, Inc. 30,103,023 or 5.29% of the Company's outstanding capital stock. The corporate acts of Malayan Insurance Company, Inc. are carried out by its management through the guidance of its Board of Directors. Mr. Paolo Y. Abaya is the current President and Chief Executive Officer of the Company.
- iv. \*Others Stockholders under PCD account 139,120,275 or 24.46%

## b.) Security Ownership of Management

The following are the number of shares owned of record by the Board of Directors, the Chief Executive Officer and each of the key officers of the Company and the percentage of shareholdings of each:

	Name of Beneficial Owner	Amount and Nature of			Percent
Title of Class	Name and Position	Beneficial Ownership		Citizenship	of Class
	Helen Y. Dee	Direct 10,662			
Common	Chairman	Indirect	5,006,574	Filipino	0.88%
Common	Milagros V. Reyes				
	President/Director	Indirect	125,695	Filipino	0.02%
	Maria Mercedes M. Corrales				
Common	Independent Director	Direct	1	Filipino	-
	Cesar A. Buenaventura	Direct	1,300		
Common	Independent Director	Indirect	272,844	Filipino	0.02%
	Lorenzo V. Tan				
Common	Director	Direct	1	Filipino	-
	Yvonne S. Yuchengco				
Common	Director/Treasurer	Indirect	435,956	Filipino	0.08%
	Eliseo B. Santiago				
Common	Independent Director	Direct	1	Filipino	-
	Francisco G. Delfin, Jr.	Direct	55,000		
Common	Vice President	Indirect	27,500	Filipino	0.02%
	Samuel V. Torres				
Common	Corporate Secretary		-	Filipino	-
	Louie Mark R. LimcoliocAsst.				
Common	Corporate Secretary		-	Filipino	-
Common	Maria Victoria M. Olivar			Eilimina	
Common	AVP for Operations		-	Filipino	-
Total		5,935,534			1.04%

As of December 31, 2022, the Company's directors and executive officers owned an aggregate of 5,935,534 shares equivalent to 1.04% of the Company's outstanding shares. No voting trust or similar agreement was signed which will give any party more than 5% of the outstanding capital stock.

As of December 31, 2022, the Company has a total of 568,711,842 shares issued and outstanding of which a total of 526,653,384 shares or 92.60% are owned by Filipino citizens, and 1,325,738 shares or 0.23% are owned by foreigners.

## **Item 12 - Certain Relationships and Related Transactions**

Parties are considered to be related if one party has the ability, directly or indirectly, to control the other party or exercise significant influence over the other party in making financial and operating decisions. Parties are considered to be related if one party has the ability, directly or indirectly, to control the other party in making financial and operating decisions or the parties are subject to common control or common significant influence (referred to as 'Affiliates'). Related parties may be individuals or corporate entities.

Please refer to the 2022 Consolidated AFS, Note 26, for the significant transactions with related parties.

# **Change in Control**

There are no arrangements for any change in control. Likewise, no voting trusts, management contracts nor other arrangements were signed which may result in a change of control of the registrant.

#### 'PART IV - EXHIBITS AND SCHEDULES

## Item 13 – Exhibits and Reports

- A. 2022 and 2021 Financial Statements
- B. Supplementary Information and Disclosures required on SRC Rule 68 and 68.1 as amended
  - a. Financial Assets
  - b. Amounts Receivable from Directors, Officers, Employees, Related Parties, and Principal Stockholders (Other than Related Parties)
  - c. Amounts Receivable from Related Parties which are Eliminated during the Consolidation of Financial Statements
  - d. Intangible Assets Other Assets
  - e. Long-term Debt
  - f. Indebtedness to Related Parties
  - g. Guarantees of Securities of Other Issuers
  - h. Capital Stock

## C. Additional Components

- 1. Schedule of Financial Soundness Indicators
- 2. Schedule of Retained Earnings Available for Dividend Declaration
- 3. Map of the relationships of the Companies within the Group
- 4. Stock rights offering Proceeds

## D. Sustainability Report

- E. Reports on SEC Form 17-C
  - 1. February 24, 2022 Clarification on News Article
  - 2. March 15, 2022 Reallocation of SRO Proceeds
  - 3. April 22, 2022 Approval of the 2021 AFS
  - 4. May 16, 2022 Submission of SEC 17 A for the period ended December 31, 2021
  - May 17, 2022 Press Release on PERC's slight increase in 2021 Consolidated Income
  - 6. June 1, 2022 Notice of Annual Stockholders' Meeting
  - 7. July 5, 2022 Two (2) new PetroGreen Energy Corporation (PGEC) solar project gets DOE and DENR approvals.
  - 8. July 29, 2022 Results of Annual Stockholders' Meeting
  - 9. July 29, 2022 Results of Organizational Meeting 10. July 29, 2022 - Declaration of 5% Cash Dividend
  - 11. August 15, 2022 PetroEnergy Group Consolidated Net Income up to 31% 1st half of 2022
  - 12. September 15, 2022 Approval and signing of documents to sell 25% equity in PGEC to Kyuden International Corporation (KIC)
  - 13. September 27, 2022 PERC Launces Dagohoy Solar Power
  - 14. October 26, 2022 KIC completed the initial closing requirements for acquisitions of 25% stake in PGEC
  - 15.October 28, 2022 To amend signing of documents to sell 25% equity in PGEC to Kyude
  - 16. November 7, 2022 PGEC and its Partner Copenhagen Energy (CE) will form (3) separate special purpose vehicle (SPV) that will oversee the investment and development of their offshore wind services contracts awarded by Department of Energy (DOE) in 2021
  - 17. November 8, 2022 Reallocation of Proceeds
  - 18. November 15, 2022 PERC PetroEnergy's Group Consolidated Net Income Up 24% for 3O 2022
  - 19. December 22, 2022 Signing of Turbine Supply and Maintenance Contract for Nabas Wind Farm between PetroWind Energy Inc. and Vestas

## **Item 14 - General Notes to Financial Statements**

- 1. The Financial Report (December 31, 2022) is in conformity with generally accepted accounting principles in the Philippines.
- 2. The same policies and methods of computation were followed in the preparation of the financial report compared to the December 31, 2022 Audited Financial Statements.
- 3. There are no unusual item or items that affected the assets, liabilities, equity and cash flows of the December 31, 2022 Financial Statements after balance sheet date.
- 4. There are no material events that happened subsequent to the end of December 31, 2023 that might affect the result of said financial statements.
- 5. There are no events that will trigger direct or contingent financial obligation that is material to the company, including any default or acceleration of the Company
- 6. There are no material off-balance sheet transactions, arrangement, obligations (including contingent obligations) and other relationships of the company with unconsolidated entities or other persons created during the reporting period.

## SIGNATURES

Pursuant to the requirements of Section 17 of the SRC and Section 141 of the Corporate Code, the registrant has duly eaused this report to be signed on its behalf by the undersigned, thereunto duly authorized, in the City of PASIS CITY on APR 1 7 2023.

# PETROENERGY RESOURCES CORPORATION Issuer

MILAGROS V. REYES President/CEO/COO

YVONNE S. YUCHENGCO Treasurer/Principal Pinancial officer

MARIA CECILIA L. DIAZ DE RIVERA Chief Finance Officer /Principal Accounting Officer

SAMUBL V. TORRES Corporate Secretary Jala L

SUBSCRIBED AND SWORN to before me this \_\_\_\_\_\_ day of \_\_APR 1 7 2023 2023, at \_\_\_\_\_\_\_, Affiants exhibited to me their Tax Identification Numbers (TIN) indicated beside each name.

A L. B. British	10.5000
AMES	TIN

MILAGROS V. REYES	100-732-775
YVONNE S. YUCHENGCO	106-573-924
MARIA CECILIA L. DIAZ DE RIVERA	115-335-117
SAMUEL V. TORRES	133-734-895

Page No. 45 Book No. 45 Series of 2023. PASIG OF SAN JUAN PATEROS PHILS.

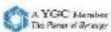
NOTARY PUBLIC

MARÍA CARMELA D. HAUTEA
Appointment No. 167 (2023-20\_4)
lotary Public for the Cities of Pasig and San Juan
and the Municipality of Pateros
Commission Expires on December 31, 2024
F JMT Bidg. ADB Ave. Ortigas Center, Pas.g ChRoll of Atternoya No. 66585
MCLE Compilance No. VII-0016267
IEP No. 281214/01-10-2023/RSM
PTR No. 0173575/01-23-2023/Pasig City



7F JMT Building, ADB Avenue, Ortiges Center, Pasig City 1500, Melm Menile, Philippines Tcb (+632) 8637-2917

Fax: (+632) 8534-6066 Visit: www.petroenergy.com.ph



# STATEMENT OF MANAGEMENT'S RESPONSIBILITY FOR FINANCIAL STATEMENTS

April 17, 2023

Securities and Exchange Commission PICC, Roses Boulevard, Passay City

The management of PetroEnergy Resources Corporation is responsible for the preparation and fair presentation of the consolidated financial statements including the schedules attached therein, for the years ended December 31, 3632 and 2021, in accordance with the prescribed financial reporting framework indicated therein, and for such internal control is management determines is necessary to enable the preparation of financial statements that are free from material misstatement, whether due to fraud or error.

In preparing the financial expressess, management is responsible for assessing the Company's ability to continue as a going concern, disclusing, as applicable matters related to going concern and using the going concern hasts of accounting unless management either intends to liquidate the Company or to coase operations, or has not realistic alternative fact to do so.

The Board of Directors is responsible for overseeing the Company's financial reporting process.

The Board of Directors reviews and approves the financial statements including the schedules attached therein, and submits the same to the stockholders or members.

SyClp, Gorres, Velayo & Co., the independent auditor appointed by the stockholders, has audited the financial statements of the company in accordance with Philippine Standards on Auditing, and in its report to the stockholders or members, has expressed its opinion on the fairness of presentation upon completion of such audit.

Holen X. Dec

Miliouros W Reyes

Misia Coulia I., Diaz De Rivers Onef Finance Officer

SUBSCRIBED AND SWORN to me before this \_

APR 1 7 2023

in Pasig City. Afriants exhibited to my meir

Tax Identification Numbers (TIN) indicated below each come.

NAMES.

TIN

Helen Y. Dee

101 562-982

Milagros V. Reyes

100-732-775

Maria Cecilia L. Diaz De Rivera

115-335-117

Doc. No. 470

Page No. 25 Book No. 20

Series of 2023.

MARIA CARMELA D. HAUTEA

Appointment No. 167 (2023-2024)
Notary Public for the Cities of Pasig and San Juan and the Municipality of Pateros
Commission Expires on December 31, 2024
7F JMT Bidg. ADB Ave. Ortiges Center, Pas 5 City

Roll of Adameys No. 66585 MCLE Compliance No. VII-0016267 IBP No. 281214/01-10-2023/RSM PTR No. 0173575/01-23-2028/Pasig City

# COVER SHEET

# for **AUDITED FINANCIAL STATEMENTS**

SEC Registration Number

																			A	$\mathbf{S}$	O	9	4	-	0	8	8	8	0
COMPANY NAME																													
P	E	T	R	0	E	N	E	R	G	Y		R	E	S	O	U	R	C	E	S		C	0	R	P	0	R	A	T
I	0	N		A	N	D		S	U	В	S	Ι	D	I	A	R	I	E	S										
PRINCIPAL OFFICE (No. / Street / Barangay / City / Town / Province )																													
7 7	t	h	. OF	F	l	0	otreet.	/ Bara	angay •	// City	J	Mn / F	T	ice)	В	u	i	1	d	i	n	g	,						
A	D	В		A	v	e	n	u	e	,		0	r	t	i	g	a	s		C	e	n	t	e	r	,			
P	a	S	i	g		С	i	t	y																				
Form Type Department requiring the report													Secondary License Type, If Applicable																
	$ \begin{array}{c ccccccccccccccccccccccccccccccccccc$																												
	COMPANY INFORMATION																												
Group's Email Address Group's Telephone Number Mobile Number																													
corpaffairs@petroenergy.com.ph										8637-2917									N/A										
No. of Stockholders  Annual Meeting (Month / Day)  Fiscal Year (Month / Day)																													
1,991										7/29									12/31										
	CONTACT PERSON INFORMATION																												
								Th	e des						IST be					rporat	ion								
Name of Contact Person Email Address Telephone Number/s Mobile Num													mber																
Maria Cecilia L. Diaz De Rivera								]	mlderivera@petroenergy.com.ph								1	8637-2917 N/A											
CONTACT PERSON'S ADDRESS																													
	7th Floor, JMT Building, ADB Avenue, Ortigas Center, Pasig City																												

**NOTE 1:** In case of death, resignation or cessation of office of the officer designated as contact person, such incident shall be reported to the Commission within thirty (30) calendar days from the occurrence thereof with information and complete contact details of the new contact person designated.

2: All Boxes must be properly and completely filled-up. Failure to do so shall cause the delay in updating the corporation's records with the Commission and/or non-receipt of Notice of Deficiencies. Further, non-receipt of Notice of Deficiencies shall not excuse the corporation from liability for its efficiencies.





SyCip Gorres Velayo & Co. Tel: (632) 8891 0307 6760 Ayala Avenue Fax: (632) 8819 0872 6760 Ayala Avenue 1226 Makati City Philippines

ev.com/ph

#### INDEPENDENT AUDITOR'S REPORT

The Board of Directors and Stockholders PetroEnergy Resources Corporation 7th Floor, JMT Building, ADB Avenue Ortigas Center, Pasig City

# **Opinion**

We have audited the consolidated financial statements of PetroEnergy Resources Corporation and its subsidiaries (the Group), which comprise the consolidated statements of financial position as at December 31, 2022 and 2021, and the consolidated statements of comprehensive income, consolidated statements of changes in equity and consolidated statements of cash flows for each of the three years in the period ended December 31, 2022, and notes to the consolidated financial statements, including a summary of significant accounting policies.

In our opinion, the accompanying consolidated financial statements present fairly, in all material respects, the consolidated financial position of the Group as at December 31, 2022 and 2021, and its consolidated financial performance and its consolidated cash flows for each of the three years in the period ended December 31, 2022 in accordance with Philippine Financial Reporting Standards (PFRSs).

#### **Basis for Opinion**

We conducted our audits in accordance with Philippine Standards on Auditing (PSAs). Our responsibilities under those standards are further described in the Auditor's Responsibilities for the Audit of the Consolidated Financial Statements section of our report. We are independent of the Group in accordance with the Code of Ethics for Professional Accountants in the Philippines (Code of Ethics) together with the ethical requirements that are relevant to our audit of the consolidated financial statements in the Philippines, and we have fulfilled our other ethical responsibilities in accordance with these requirements and the Code of Ethics. We believe that the audit evidence we have obtained is sufficient and appropriate to provide a basis for our opinion.

# **Key Audit Matters**

Key audit matters are those matters that, in our professional judgment, were of most significance in our audit of the consolidated financial statements of the current period. These matters were addressed in the context of our audit of the consolidated financial statements as a whole, and in forming our opinion thereon, and we do not provide a separate opinion on these matters. For each matter below, our description of how our audit addressed the matter is provided in that context.





We have fulfilled the responsibilities described in the *Auditor's Responsibilities for the Audit of the Consolidated Financial Statements* section of our report, including in relation to these matters. Accordingly, our audit included the performance of procedures designed to respond to our assessment of the risks of material misstatement of the consolidated financial statements. The results of our audit procedures, including the procedures performed to address the matters below, provide the basis for our audit opinion on the accompanying consolidated financial statements.

# Estimation of oil reserves

The estimation of oil reserves for Etame block in Gabon, West Africa is a focus area because the resulting estimates have a material impact on the consolidated financial statements, as these are utilized in the impairment testing and the calculation of depletion expense of the related investments. Wells, platforms and other facilities under Property, plant and equipment amounted to \$\mathbb{P}763.83\$ million, Deferred oil exploration costs amounted to \$\mathbb{P}311.88\$ million, and intangible assets amounted to \$\mathbb{P}26.85\$ million as of December 31, 2022. There are inherent uncertainties involved in estimating oil reserve quantities because of the exercise of significant management judgment and consideration of inputs from independent and internal geologists and the complex contractual arrangements involved as regards the Group's share of reserves in the exploration and production sharing contract areas. This uncertainty also depends on the amount of reliable geologic and engineering data available at the time of the estimate and the interpretation of these data.

The disclosures in relation to oil reserves are included in Notes 5, 11, 12, and 16 to the consolidated financial statements.

#### Audit response

We considered the competence, capabilities and objectivity of the geologists engaged by the Group to perform an independent assessment of its oil reserves given their qualifications, experience and reporting responsibilities. We reviewed the specialist's report and obtained an understanding of the nature, scope and objectives of their work and basis of the estimates including any changes in the reserves during the year. In addition, we tested the reserves estimates applied to the relevant areas of the consolidated financial statements including impairment testing and recognition of depletion expense.

# Recoverability of Wells, Platforms and Other Facilities and Related Assets

The Group has significant investments consisting of wells, platforms and other facilities which are presented under Property, plant and equipment, production license presented under Intangible assets and Deferred oil exploration costs. The recoverability of these assets, with carrying amount aggregating to \$\text{P1,102.29}\$ million as of December 31, 2022, is affected by fluctuating crude oil prices, among others, and that are tested for impairment when there are indications that the carrying values of these assets may exceed their recoverable amounts. The assessment of the recoverable amount of these assets requires significant judgment and involves estimation using assumptions about future production levels and costs, as well as external inputs such as oil prices and discount rate. Hence, such assessment is a key audit matter in our audit.

The disclosures on the result of impairment testing of the Group's investments are included in Notes 5, 11, 12 and 16 to the consolidated financial statements.





# Audit response

We involved our internal specialist in evaluating the methodologies and the assumptions used. These assumptions include future production levels and costs, as well as external inputs such as oil prices and discount rate. We compared the key assumptions used such as future production levels against oil reserves and costs against historical data. We tested the parameters used in the determination of the oil prices and discount rate against market data. We also reviewed the Group's disclosures about those assumptions to which the outcome of the impairment test is most sensitive, specifically those that have the most significant effect in the determination of the recoverable amounts of these assets.

# Estimation of asset retirement obligations

The Group has provisions for the close-down, restoration and environmental obligations on its solar power plant in Tarlac, geothermal power plant in Batangas and interest in oil fields in Gabon totaling to \$\textstyle{2}66.23\$ million as of December 31, 2022. The Group uses an external technical specialist to assess its share in abandonment cost in the Gabon oil fields, and an internal technical group to estimate the future restoration costs of its solar and geothermal power plant sites. The estimation of the provisions requires significant management judgment in estimating future costs given the nature of each site, the operating activities done, and the facilities constructed, among other considerations. This calculation also requires the management to use a discount and inflation rates for these future costs to bring them to their present value at reporting date.

The Group's disclosures about asset retirement obligations are included in Notes 5 and 19 to the consolidated financial statements.

#### Audit response

We considered the competence, capabilities and objectivity of management's internal and external technical specialists given their qualifications, experience and reporting responsibilities. We reviewed the decommissioning report and obtained an understanding from the internal and external technical specialists about their bases for identifying and estimating the Group's share in abandonment costs in the Gabon oil fields and restoration costs of its solar and geothermal power plant sites. We also evaluated the discount and inflation rates used by comparing these to external data. We also reviewed the Group's disclosures on the assumptions that have the most significant effect in the determination of the amounts of these obligations.

# **Other Information**

Management is responsible for the other information. The other information comprises the information included in the SEC Form 20-IS (Definitive Information Statement), SEC Form 17-A and Annual Report for the year ended December 31, 2022 but does not include the consolidated financial statements and our auditor's report thereon. The SEC Form 20-IS (Definitive Information Statement), SEC Form 17-A and Annual Report for the year ended December 31, 2022 are expected to be made available to us after the date of this auditor's report.

Our opinion on the consolidated financial statements does not cover the other information and we will not express any form of assurance conclusion thereon.





In connection with our audits of the consolidated financial statements, our responsibility is to read the other information identified above when it becomes available and, in doing so, consider whether the other information is materially inconsistent with the consolidated financial statements or our knowledge obtained in the audits, or otherwise appears to be materially misstated.

# Responsibilities of Management and Those Charged with Governance for the Consolidated Financial Statements

Management is responsible for the preparation and fair presentation of the consolidated financial statements in accordance with PFRSs, and for such internal control as management determines is necessary to enable the preparation of consolidated financial statements that are free from material misstatement, whether due to fraud or error.

In preparing the consolidated financial statements, management is responsible for assessing the Group's ability to continue as a going concern, disclosing, as applicable, matters related to going concern and using the going concern basis of accounting unless management either intends to liquidate the Group or to cease operations, or has no realistic alternative but to do so.

Those charged with governance are responsible for overseeing the Group's financial reporting process.

# Auditor's Responsibilities for the Audit of the Consolidated Financial Statements

Our objectives are to obtain reasonable assurance about whether the consolidated financial statements as a whole are free from material misstatement, whether due to fraud or error, and to issue an auditor's report that includes our opinion. Reasonable assurance is a high level of assurance, but is not a guarantee that an audit conducted in accordance with PSAs will always detect a material misstatement when it exists. Misstatements can arise from fraud or error and are considered material if, individually or in the aggregate, they could reasonably be expected to influence the economic decisions of users taken on the basis of these consolidated financial statements.

As part of an audit in accordance with PSAs, we exercise professional judgment and maintain professional skepticism throughout the audit. We also:

- Identify and assess the risks of material misstatement of the consolidated financial statements,
  whether due to fraud or error, design and perform audit procedures responsive to those risks, and
  obtain audit evidence that is sufficient and appropriate to provide a basis for our opinion. The risk of
  not detecting a material misstatement resulting from fraud is higher than for one resulting from error,
  as fraud may involve collusion, forgery, intentional omissions, misrepresentations, or the override of
  internal control.
- Obtain an understanding of internal control relevant to the audit in order to design audit procedures that are appropriate in the circumstances, but not for the purpose of expressing an opinion on the effectiveness of the Group's internal control.
- Evaluate the appropriateness of accounting policies used and the reasonableness of accounting estimates and related disclosures made by management.





- Evaluate the overall presentation, structure and content of the consolidated financial statements, including the disclosures, and whether the consolidated financial statements represent the underlying transactions and events in a manner that achieves fair presentation.
- Obtain sufficient appropriate audit evidence regarding the financial information of the entities or business activities within the Group to express an opinion on the consolidated financial statements. We are responsible for the direction, supervision and performance of the audit. We remain solely responsible for our audit opinion.

We communicate with those charged with governance regarding, among other matters, the planned scope and timing of the audit and significant audit findings, including any significant deficiencies in internal control that we identify during our audit.

We also provide those charged with governance with a statement that we have complied with relevant ethical requirements regarding independence, and to communicate with them all relationships and other matters that may reasonably be thought to bear on our independence, and where applicable, related safeguards.

From the matters communicated with those charged with governance, we determine those matters that were of most significance in the audit of the consolidated financial statements of the current period and are therefore the key audit matters. We describe these matters in our auditor's report unless law or regulation precludes public disclosure about the matter or when, in extremely rare circumstances, we determine that a matter should not be communicated in our report because the adverse consequences of doing so would reasonably be expected to outweigh the public interest benefits of such communication.

The engagement partner on the audit resulting in this independent auditor's report is Ana Lea C. Bergado.

SYCIP GORRES VELAYO & CO.

Ana Lea C. Bergado

Partner

CPA Certificate No. 80470

Tax Identification No. 102-082-670

BOA/PRC Reg. No. 0001, August 25, 2021, valid until April 15, 2024

SEC Partner Accreditation No. 80470-SEC (Group A)

Valid to cover audit of 2021 to 2025 financial statements of SEC covered institutions SEC Firm Accreditation No. 0001-SEC (Group A)

Valid to cover audit of 2021 to 2025 financial statements of SEC covered institutions BIR Accreditation No. 08-001998-063-2020, November 27, 2020, valid until November 26, 2023 PTR No. 9369782, January 3, 2023, Makati City

April 17, 2023



# PETROENERGY RESOURCES CORPORATION AND SUBSIDIARIES CONSOLIDATED STATEMENTS OF FINANCIAL POSITION

	December 31	
	2022	2021
ASSETS		
Current Assets		
Cash and cash equivalents (Note 6)	<b>£1,677,231,584</b>	₽1,241,762,101
Short-term investments (Note 6)	946,044,355	-
Restricted cash (Note 7)	2,063,387,986	572,177,609
Receivables (Note 8)	452,192,649	392,663,453
Financial assets at fair value through profit or loss (Note 9)	7,540,090	7,587,228
Crude oil inventory (Note 23)	14,437,192	12,616,676
Current portion of contract asset (Note 34)	21,949,016	1,229,543
Other current assets (Notes 10)	165,279,803	184,156,623
Total Current Assets	5,348,062,675	2,412,193,233
Noncurrent Assets	, , ,	, , ,
Property, plant and equipment (Notes 5 and 11)	8,196,897,057	7,985,044,039
Deferred oil exploration costs (Notes 5 and 12)	311,883,011	115,806,924
Contract asset (Note 34)	274,409,474	221,008,579
Investments in joint venture (Note 13)	1,877,522,983	1,734,947,347
Right-of-use assets (Note 14)	342,614,655	363,245,358
Deferred tax assets - net (Note 21)	10,927,929	12,460,267
Investment properties (Note 15)	1,611,533	1,611,533
Other noncurrent assets (Notes 5 and 16)	455,882,782	368,875,996
Total Noncurrent Assets	11,471,749,424	10,803,000,043
TOTAL ASSETS	₽16,819,812,099	₽13,215,193,276
	· · · · ·	
LIABILITIES AND EQUITY		
Current Liabilities		
Accounts payable and accrued expenses (Note 17)	<b>P</b> 551,463,206	₽375,051,290
Current portion of loans payable (Note 18)	947,144,643	827,882,504
Lease liabilities - current (Note 14)	22,734,502	6,813,561
Income tax payable (Note 21)	5,995,154	19,775,675
Total Current Liabilities	1,527,337,505	1,229,523,030
Noncurrent Liabilities	, , ,	· · · · · ·
Loans payable - net of current portion (Note 18)	2,530,784,409	3,234,642,692
Lease liabilities - net of current portion (Note 14)	306,059,838	326,015,305
Asset retirement obligations (Note 19)	66,230,330	92,810,843
Other noncurrent liabilities	12,077,639	18,386,746
Total Noncurrent Liabilities	2,915,152,216	3,671,855,586
Total Liabilities	4,442,489,721	4,901,378,616
Equity	, ,	
Attributable to equity holders of the Parent Company		
Capital stock (Note 20)	568,711,842	568,711,842
Additional paid-in capital (Note 20)	2,156,679,049	2,156,679,049
Retained earnings (Note 20)	3,182,613,298	2,662,525,652
Remeasurements of net accrued retirement liability - net of tax	4,104,237	(4,570,914)
Share in other comprehensive income of a Joint Venture (Note 13)	(78,815)	(617,375)
Cumulative translation adjustment (Note 20)	114,499,681	114,499,681
Equity reserve (Note 20)	736,716,986	80,049,238
	6,763,246,278	5,577,277,173
Non-controlling interests (Note 30)	3,963,021,100	2,736,537,487
Deposit for stock subscription (Notes 20 and 30)	1,651,055,000	<u> </u>
Total Equity	12,377,322,378	8,313,814,660
TOTAL LIABILITIES AND EQUITY	P16,819,812,099	₽13,215,193,276

See accompanying Notes to Consolidated Financial Statements.



# PETROENERGY RESOURCES CORPORATION AND SUBSIDIARIES CONSOLIDATED STATEMENTS OF COMPREHENSIVE INCOME

	Years Ended December 31			
	2022	2021	2020	
REVENUES				
Electricity sales (Notes 4 and 34)	₽1,695,931,748	₽1,899,726,215	₽1,923,540,365	
Oil revenues (Note 34)	726,054,534	461,246,131	292,573,199	
Other revenues (Note 34)	129,112,773	61,981,804	116,377,508	
	2,551,099,055	2,422,954,150	2,332,491,072	
COST OF SALES				
Cost of electricity sales (Note 22)	752,403,321	760,968,319	794,473,956	
Oil production (Note 23)	355,336,217	236,284,770	211,527,791	
Depletion (Note 11)	85,286,880	76,513,364	82,236,533	
Change in crude oil inventory (Note 23)	(1,820,516)	22,473,648	(23,926,774)	
Cost of other revenues (Note 34)	127,388,501	61,357,825	115,103,302	
	1,318,594,403	1,157,597,926	1,179,414,808	
GROSS INCOME	1,232,504,652	1,265,356,224	1,153,076,264	
GENERAL AND ADMINISTRATIVE EXPENSES (Note 24)	221,232,231	180,825,547	211,402,211	
OTHER INCOME (CHARGES) – Net				
Share in net income of a joint venture (Note 13)	81,512,921	100,127,158	111,266,383	
Interest income (Notes 6, 7, 8, and 34)	51,154,475	12,913,159	18,362,302	
Net foreign exchange gains (losses)	12,377,485	5,086,734	(3,500,604)	
Fair value changes on financial assets at fair value through profit or	,-,-,-,	2,000,000	(=,==,==,	
loss (Note 9)	(47,138)	55,641	(708,509)	
Accretion expense (Note 19)	(3,622,334)	(3,478,294)	(4,129,022)	
Reversal of (provision for) impairment loss (Notes 5, 11 and 12)	11,299,369	(164,323,294)	_	
Interest expense (Notes 14 and 18)	(292,324,806)	(333,375,545)	(386,788,348)	
Miscellaneous income (Note 25)	30,047,518	18,416,546	11,876,677	
· · · · · · · · · · · · · · · · · · ·	(109,602,510)	(364,577,895)	(253,621,121)	
INCOME BEFORE INCOME TAX	901,669,911	719,952,782	688,052,932	
PROVISION FOR INCOME TAX				
(Note 21)	(38,592,892)	(54,480,634)	(41,861,712)	
NET INCOME	863,077,019	665,472,148	646,191,220	
OTHER COMPREHENSIVE INCOME (LOSS)				
Item not to be reclassified to profit or loss in subsequent periods				
Remeasurement gains (losses) on net accrued retirement				
liability - net of tax	9,668,661	11,191,652	(1,798,279)	
Share in other comprehensive income (loss) of a joint venture	>,000,001	11,171,032	(1,770,277)	
(Note 13)	761,152	(393,255)	214,758	
TOTAL OTHER COMPREHENSIVE INCOME (LOSS)	10,429,813	10,798,397	(1,583,521)	
TOTAL COMPREHENSIVE INCOME	P873,506,832	₽676,270,545	₽644,607,699	

(Forward)



	Years Ended December 31			
	2022	2021	2020	
NET INCOME ATTRIBUTABLE TO:				
Equity holders of the Parent Company	₱548,523,238	₱325,461,592	₽319,412,421	
Non-controlling interests (Note 30)	314,553,781	340,010,556	326,778,799	
	₱863,077,019	₱665,472,148	₽646,191,220	
TOTAL COMPREHENSIVE INCOME ATTRIBUTABLE TO: Equity holders of the Parent Company Non-controlling interests (Note 30)	₱557,736,949 315,769,883	₱329,461,712 346,808,833	₽320,344,697 324,263,002	
	₱873,506,832	₽676,270,545	₽644,607,699	
EARNINGS PER SHARE FOR NET INCOME ATTRIBUTABLE TO EQUITY HOLDERS OF THE				
PARENT COMPANY - BASIC AND DILUTED (Note 29)	<b>₱</b> 0.9645	₽0.5723	₽0.5616	

See accompanying Notes to Consolidated Financial Statements.



# PETROENERGY RESOURCES CORPORATION AND SUBSIDIARIES

# CONSOLIDATED STATEMENTS OF CHANGES IN EQUITY

FOR THE YEARS ENDED DECEMBER 31, 2022, 2021 AND 2020

-		Additional	Unappropriated Retained	Remeasurement of Net Accrued S	hana in OCI of	Cumulative Translation	Emite		Non controlling	Deposit for Stock	
	Capital Stock	Paid-in Capital	Earnings		Joint Venture	Adjustment	Equity Reserve		Non-controlling Interests	Subscription	
	(Note 20)	-	(Note 20)	Liability	(Note 13)	(Note 20)	(Note 20)	Total		Notes 20 and 30)	Total
BALANCES AT DECEMBER 31, 2019	( /	P2,156,679,049	P2,017,651,639	(P9,663,958)	(P456,727)	P114,499,681	( /		( , (	,	P7,265,810,016
Net income			319,412,421					319,412,421	326,778,799	_	646,191,220
Remeasurement gain (loss) on net accrued retirement											
liability	_	_	_	738,994	_	_	_	738,994	(2,537,273)	_	(1,798,279)
Share in OCI of a joint venture	_	_	_	_	193,282	_	-	193,282	21,476	_	214,758
Total comprehensive income	_	_	319,412,421	738,994	193,282	_	_	320,344,697	324,263,002	_	644,607,699
Cash dividends	_	_	_	_	_	_	-	-	(79,500,000)	_	(79,500,000)
BALANCES AT DECEMBER 31, 2020	568,711,842	2,156,679,049	2,337,064,060	(8,924,964)	(263,445)	114,499,681	80,049,238	5,247,815,461	2,583,102,254	-	7,830,917,715
Net income	_	_	325,461,592	-	_	_	_	325,461,592	340,010,556	_	665,472,148
Remeasurement gain on net accrued retirement liability	_	_	_	4,354,050	_	_	_	4,354,050	6,837,602	_	11,191,652
Share in OCI of a joint venture	_	_	_	_	(353,930)	_	_	(353,930)	(39,325)	_	(393,255)
Total comprehensive income (loss)	_	_	325,461,592	4,354,050	(353,930)	_	_	329,461,712	346,808,833	-	676,270,545
Cash dividends	_	_	_	_	_	_	_	_	(201,673,600)	_	(201,673,600)
Increase in non-controlling interests - stock issuances	_	_	_	_	_	_	_	_	8,300,000	_	8,300,000
BALANCES AT DECEMBER 31, 2021	568,711,842	2,156,679,049	2,662,525,652	(4,570,914)	(617,375)	114,499,681	80,049,238	5,577,277,173	2,736,537,487	_	8,313,814,660
Net income	_	_	548,523,238	_	_	_	_	548,523,228	314,553,781	_	863,077,019
Remeasurement gain on net accrued retirement liability	_	_	_	8,675,151	_	_	_	8,675,151	993,510	_	9,668,661
Share in OCI of a joint venture	_	_	_	_	538,560	_	_	538,560	222,592	_	761,152
Total comprehensive income	_	_	548,523,238	8,675,151	538,560	_	_	557,736,949	315,769,883	_	873,506,832
Cash dividends	_	_	(28,435,592)	_	_	_	_	(28,435,592)	(122,800,000)	_	(151,235,592)
Deposit for stock subscription	_	_	_	_	_	_	_	_	_	1,651,055,000	1,651,055,000
Change in ownership without loss of control	-	_	_	_	-	_	656,667,748	656,667,748		_	1,687,431,477
Increase in non-controlling interests - stock issuances						_			2,750,000		2,750,000
BALANCES AT DECEMBER 31, 2022	P568,711,842	P2,156,679,049	₽3,182,613,298	₽4,104,237	( <b>P78,815</b> )	₽114,499,681	₽736,716,986	P6,763,246,278	P3,963,021,100	P1,651,055,000	P12,377,322,378

See accompanying Notes to Consolidated Financial Statements



# PETROENERGY RESOURCES CORPORATION AND SUBSIDIARIES CONSOLIDATED STATEMENTS OF CASH FLOWS

	Years Ended December 31			
	2022	2021	2020	
CASH FLOWS FROM OPERATING ACTIVITIES				
Income before income tax	<b>₽</b> 901,669,911	₽719,952,782	₽688,052,932	
Adjustments for:				
Depletion, depreciation and amortization				
(Notes 11, 14 and 16)	551,078,397	520,848,217	529,123,431	
Interest expense (Notes 14 and 18)	292,324,806	333,375,545	386,788,348	
Provision for (reversal of) impairment loss (Notes 15, 10			_	
and 12)	(11,299,369)	164,323,294		
Share in net income of a joint venture (Note 13)	(81,512,921)	(100, 127, 158)	(111,266,383)	
Interest income (Notes 6, 7, 8 and 34)	(51,154,475)	(12,913,159)	(18,362,302)	
Movement in accrued retirement liability (asset)	(4,343,624)	9,494,154	(3,018,565)	
Provision for probable losses (Note 16, 17, 24)	6,105,757	5,004,048	14,667,316	
Gain on change in estimate of ARO	(1,232,259)	(4,354,636)	_	
Accretion expense (Note 19)	3,622,334	3,478,294	4,129,022	
Net gain on sale of equipment (Note 25)	(337,611)	(530,125)	(662,857)	
Net unrealized foreign exchange loss (gain)	(2,663,406)	(291,553)	816,741	
Fair value changes on financial assets at fair value				
through profit or loss (Note 9)	47,138	(55,641)	708,509	
Dividend income (Note 9)	(79,047)	(38,134)	(71,770)	
Write-off of deferred development costs (Note 16)	_	_	5,959,962	
Operating income before working capital changes	1,602,225,631	1,638,165,928	1,496,864,384	
Decrease (increase) in:				
Receivables	(37,465,978)	(116,826,655)	59,857,904	
Contract asset (Note 34)	(74,120,369)	(89,550,940)	(132,687,182)	
Input VAT	(2,507,220)	(4,938,135)	2,915,446	
Other current assets	(747,059,803)	(39,356,728)	10,638,198	
Increase in accounts payable and accrued expenses	153,102,244	39,323,783	56,274,625	
Cash generated (used) from operations	894,174,505	1,426,817,253	1,493,863,375	
Interest received	28,340,045	12,506,262	19,280,794	
Income taxes paid, including movement in creditable				
withholding taxes	(51,390,749)	(47,760,500)	(33,966,707)	
Net cash provided by operating activities	871,123,801	1,391,563,015	1,479,177,462	
CASH FLOWS FROM INVESTING ACTIVITIES	, ,	, ,		
Payments for:				
Acquisitions of property, plant and equipment				
(Note 11)	(659,351,144)	(203,768,133)	(219,209,060)	
Deferred oil exploration costs (Note 12)	(208,597,575)	(59,035,023)	(39,915,658)	
Deferred development costs (Note 16)	(74,301,563)	(15,482,026)	(3,210,454)	
Acquisitions of intangibles (Note 16)	(8,704,649)	(1,416,833)	(2,102,105)	
Advances to contractors (Note 16)	(45,777,526)	_	_	
Dividends received (Notes 9 and 13)	79,047	38,134	40,071,770	
Proceeds from sale of property, plant and equipment	1,110,936	1,088,425	825,000	
Decrease (increase) in other noncurrent assets	(61,405,058)	73,585,322	3,577,849	
Net cash used in investing activities	(1,056,947,532)	(204,990,134)	(219,962,658)	

(Forward)



	Years Ended December 31			
	2022	2021	2020	
CASH FLOWS FROM FINANCING ACTIVITIES				
Proceeds from:				
Availments of debt - net of deferred financing costs				
(Note 18)	<b>P</b> 561,000,000	<b>£</b> 268,500,000	₽776,349,462	
Subscription of capital stock – NCI (Note 30)	1,693,681,477	_	_	
Payments of:				
Loans (Notes 18 and 31)	(1,155,920,789)	(954,174,350)	(1,369,699,350)	
Interest (Notes 14, 18 and 31)	(291,405,251)	(287,786,290)	(348,317,765)	
Dividends to NCI (Notes 30 and 31)	(122,800,000)	(201,673,600)	(79,500,000)	
Lease liabilities (Note 14)	(37,490,050)	(37,300,137)	(36,596,442)	
Dividends by the Parent Company (Note 20)	(28,435,593)	_		
Net cash generated (used) in financing activities	618,629,794	(1,212,434,377)	(1,057,764,095)	
NET EFFECT OF FOREIGN EXCHANGE RATE				
CHANGES ON CASH AND CASH EQUIVALENTS	2,663,420	291,553	(816,742)	
NET INCREASE (DECREASE) IN CASH AND				
CASH EQUIVALENTS	435,469,483	(25,569,943)	200,633,967	
•	455,407,405	(23,307,743)	200,033,707	
CASH AND CASH EQUIVALENTS AT				
BEGINNING OF YEAR	1,241,762,101	1,267,332,044	1,066,698,077	
CASH AND CASH EQUIVALENTS AT				
END OF YEAR (Note 6)	<b>P</b> 1,677,231,584	<b>₽</b> 1,241,762,101	P1,267,332,044	

See accompanying Notes to Consolidated Financial Statements.



# PETROENERGY RESOURCES CORPORATION AND SUBSIDIARIES NOTES TO CONSOLIDATED FINANCIAL STATEMENTS

# 1. Corporate Information

# a. Organization

PetroEnergy Resources Corporation ("PERC" or "PetroEnergy" or the "Parent Company") is a publicly-listed domestic corporation. Its registered office and principal place of business is 7th Floor, JMT Building, ADB Avenue, Ortigas Center, Pasig City.

PERC was organized on September 29, 1994 as Petrotech Consultants, Inc. to provide specialized technical services to its then parent company, Petrofields Corporation, and to companies exploring for oil in the Philippines.

In 1997, PERC simultaneously adopted its present name and changed its primary purpose to oil exploration and development and mining activities. Subsequently in 1999, PERC assumed Petrofields' oil exploration contracts in the Philippines and the Production Sharing Contract covering the Etame discovery block in Gabon, West Africa.

On August 11, 2004, PERC's shares of stock were listed at the Philippine Stock Exchange (PSE) by way of introduction.

In 2009, following the enactment of Republic Act No. 9513, otherwise known as the "Renewable Energy Act of 2008" (RE Law), PERC amended its articles of incorporation to include among its purposes the business of generating power from renewable sources such as, but not limited to, biomass, hydro, solar, wind, geothermal, ocean and such other renewable sources of power.

On March 31, 2010, PERC incorporated PetroGreen Energy Corporation ("PetroGreen" or "PGEC"), its 77%-owned subsidiary (90%-owned in 2021), to act as its renewable energy arm and holding company. PGEC ventured into renewable energy development and power generation through its subsidiaries and affiliate: (a) Maibarara Geothermal, Inc. ("MGI", 65%-owned) - owner and Renewable Energy (RE) developer of the 20 MW Maibarara Geothermal Power Project (MGPP-1) in Santo Tomas, Batangas and its expansion, the 12 MW MGPP-2; (b) PetroSolar Corporation ("PetroSolar", 56%-owned) - owner and RE developer of the 50 MW<sub>DC</sub> Tarlac Solar Power Project (TSPP-1) in Tarlac City and its 20 MW<sub>DC</sub> expansion (TSPP-2); and (c) PetroWind Energy, Inc. ("PetroWind", 40%-owned associate) - owner and developer of the 36 MW Nabas Wind Power Project (NWPP-1) in Nabas and Malay, Aklan.

MGI and PetroSolar are effectively indirect subsidiaries of PetroEnergy through PetroGreen. PetroGreen owns majority of the voting power of MGI and PetroSolar. PetroEnergy, PetroGreen, MGI and PetroSolar are collectively referred to as the "Group" and were incorporated in the Philippines.

# b. Nature of Operations

The Group's two (2) main energy businesses are: (1) upstream oil exploration and development, and (2) power generation from renewable energy resources such as, (a) geothermal, (b) solar, and (c) wind, through the Group's affiliate, PetroWind.



# <u>Upstream Oil Exploration and Development</u>

Petroleum production is on-going in the Etame (Gabon) concession, while the other petroleum concessions in the Philippines are still in the advanced exploration stages or pre-development stages.

# Renewable Energy

# Geothermal Energy

The geothermal projects are the 20 MW MGPP-1 in Sto. Tomas, Batangas that started commercial operations on February 8, 2014 and its expansion, the 12 MW MGPP-2 that started commercial operations on April 30, 2018.

#### Solar Energy

The Solar power projects are the 50 MWDC TSPP-1 in Tarlac City, Tarlac that started commercial operations on February 10, 2016 and its 20 MWDC expansion (TSPP-2) which has been commissioned and tested on April 22, 2019 and is now awaiting the issuance of a Certificate of Compliance (COC) from the Energy Regulatory Commission (ERC).

#### Wind Energy

The wind energy project is the 36-MW NWPP-1 in Nabas, Aklan, where PetroWind has a wind farm. It started its commercial operations on June 10, 2015.

# c. Approval of Consolidated Financial Statements

The accompanying consolidated financial statements were approved and authorized for issue by the Board of Directors (BOD) on \_\_\_\_\_.

# 2. Basis of Preparation

#### Basis of Preparation

The accompanying consolidated financial statements have been prepared under the historical cost basis, except for financial assets carried at fair value through profit or loss (FVTPL) which are measured at fair value, and crude oil inventory which is valued at net realizable value (NRV).

The financial statements are presented in Philippine Peso (PHP or P), which is the Parent Company's functional currency. All amounts are rounded to the nearest PHP unless otherwise stated.

# Statement of Compliance

The accompanying consolidated financial statements have been prepared in compliance with Philippine Financial Reporting Standards (PFRS).

# 3. Changes in Accounting Policies

The accounting policies adopted are consistent with those of the previous financial year, except that the Group has adopted the following new accounting pronouncements starting January 1, 2022. Adoption of these pronouncements did not have any significant impact on the Group's financial position or performance.

- Amendments to PFRS 3, Reference to the Conceptual Framework
- Amendments to PAS 16, Plant and Equipment: Proceeds before Intended Use
- Amendments to PAS 37, Onerous Contracts Costs of Fulfilling a Contract



- Annual Improvements to PFRSs 2018-2020 Cycle
  - Amendments to PFRS 1, First-time Adoption of Philippines Financial Reporting Standards, Subsidiary as a first-time adopter
     Amendments to PFRS 9, Financial Instruments, Fees in the '10 per cent' test for derecognition of financial liabilities
  - Amendments to PAS 41, Agriculture, Taxation in fair value measurements

# New Accounting Standards, Interpretations and Amendments Effective Subsequent to December 31, 2022

Pronouncements issued but not yet effective are listed below. Unless otherwise indicated, the Group does not expect that the future adoption of the said pronouncements will have a significant impact on its consolidated financial statements. The Group intends to adopt the following pronouncements when they become effective.

Effective beginning on or after January 1, 2023

- Amendments to PAS 12, Deferred Tax related to Assets and Liabilities arising from a Single Transaction
- Amendments to PAS 8, Definition of Accounting Estimates
- Amendments to PAS 1 and PFRS Practice Statement 2, Disclosure of Accounting Policies

Effective beginning on or after January 1, 2024

- Amendments to PAS 1, Classification of Liabilities as Current or Non-current
- Amendments to PFRS 16, Lease Liability in a Sale and Leaseback

Effective beginning on or after January 1, 2025

• PFRS 17, Insurance Contracts

# Deferred effectivity

• Amendments to PFRS 10, Consolidated Financial Statements, and PAS 28, Sale or Contribution of Assets between an Investor and its Associate or Joint Venture

The Group continues to assess the impact of the above new and amended accounting standards and interpretations effective subsequent to 2022 on the Group's financial statements in the period of initial application. Additional disclosures required by these amendments will be included in the consolidated financial statements when these amendments are adopted.

# 4. Summary of Significant Accounting Policies

# **Basis of Consolidation**

The consolidated financial statements comprise the financial statements of the Group as at December 31, 2022 and 2021 and for each of the three years in the period ended December 31, 2022. The financial statements of the subsidiaries are prepared in the same reporting year as the Parent Company, using consistent accounting policies.



Below are the subsidiaries, which are all incorporated in the Philippines, with their respective percentage ownership as of December 31:

	2022	2021	2020
PetroGreen	76.92%	90%	90%
Percentage share of PetroGreen in its subsidiaries:			
MGI	65%	65%	65%
PetroSolar	56%	56%	56%
Navy Road Development Corporation (NRDC) – dormant			
company	100%	100%	100%

Subsidiaries are entities controlled by PERC. PERC controls an investee if and only if PERC has:

- a) power over the investee (i.e. existing rights that give it the current ability to direct the relevant activities of the investee);
- b) exposure, or rights, to variable returns from its involvement with the investee; and
- c) the ability to use its power over the investee the amount of the investor's returns.

When PERC has less than a majority of the voting or similar rights of an investee, PERC considers all relevant facts and circumstances in assessing whether it has power over an investee, including:

- a) the contractual arrangement with the other vote holders of the investee;
- b) rights arising from other contractual arrangements; and
- c) the Group's voting rights and potential voting rights.

PERC re-assesses whether or not it controls an investee if facts and circumstances indicate that there are changes to one or more of the three elements of control. Consolidations of a subsidiary begins when PERC obtains control over the subsidiary and ceases when PERC loses control of the subsidiary. Assets, liabilities, income and expenses of a subsidiary acquired or disposed of during the year are included in the consolidated statement of comprehensive income from the date PERC gains control until the date PERC ceases to control the subsidiary.

The consolidated financial statements are prepared using uniform accounting policies for like transactions and other events in similar circumstances. Adjustments where necessary are made to ensure consistency with the policies adopted by the Group. All intra-group balances and transactions, intra-group profits and expenses and gains and losses are eliminated during consolidation.

A change in the ownership interest of a subsidiary, without loss of control, is accounted for as an equity transaction, as transactions with the owners in their capacity as owners. For purchases from non-controlling interests (NCI), the difference between any consideration paid and the relevant share acquired of the carrying value of net assets of the subsidiary is recorded in equity. Gains or losses on disposals to NCI are also recorded in equity.

If the Group loses control over a subsidiary, it:

- derecognizes the assets (including goodwill) and liabilities of the subsidiary, the carrying amount of any NCI and the cumulative translation differences recorded in equity.
- recognizes the fair value of the consideration received, the fair value of any investment retained and any surplus or deficit in the consolidated statement of comprehensive income.
- reclassifies the parent's share of components previously recognized in other comprehensive income (OCI) to the consolidated statement of comprehensive income or retained earnings, as appropriate.



NCI are presented separately from the Parent Company's equity. The portion of profit or loss and net assets in subsidiaries not wholly owned are presented separately in the consolidated statement of comprehensive income and consolidated statement of changes in equity, and within equity in the consolidated statement of financial position.

# Cash and Cash Equivalents

Cash includes cash on hand and in banks (demand deposits). Cash equivalents are short-term, highly liquid investments that are readily convertible to known amounts of cash with original maturities of three (3) months or less from the dates of acquisition and that are subject to an insignificant risk of change in value.

# **Short-term Investments**

This pertains to interest bearing time deposits with terms of more than 3 months but not more than one year.

# **Restricted Cash**

Restricted cash is recognized when the Group reserves a portion of its cash for a specific purpose such as to pay loan interest charges and loan principal amortization, and that there are contractual restrictions directly related to the use of and access of the bank accounts. This includes cash held under escrow accounts. Restricted cash that are expected to be used for a period of no more than 12 months after the financial reporting period are classified as current assets, otherwise, these are classified as noncurrent assets.

#### **Financial Instruments**

A financial instrument is any contract that gives rise to a financial asset of one entity and a financial liability or equity instrument of another entity.

# Financial assets - Initial recognition and measurement

Financial assets are classified, at initial recognition, as subsequently measured at amortized cost, fair value through other comprehensive income (FVOCI), and FVTPL.

The classification of financial assets at initial recognition depends on the financial asset's contractual cash flow characteristics and the Group's business model for managing them. The Group initially measures a financial asset at its fair value plus, in the case of a financial asset not at fair value through profit or loss, transaction costs.

In order for a financial asset to be classified and measured at amortized cost or fair value through OCI, it needs to give rise to cash flow that are 'solely payments of principal and interest (SPPI)' on the principal amount outstanding. This assessment is referred to as the SPPI test and is performed at an instrument level.

The Group's business model for managing financial assets refers to how it manages its financial assets in order to generate cash flows. The business model determines whether cash flows will result from collecting contractual cash flows, selling the financial assets, or both.

# Subsequent measurement

For purposes of subsequent measurement, financial assets are classified in four categories:

- Financial assets at amortized cost (debt instruments)
- Financial assets at FVOCI with recycling of cumulative gains and losses (debt instruments)



- Financial assets designated at FVOCI with no recycling of cumulative gains and losses upon derecognition (equity instruments)
- Financial assets at FVTPL

The Group has no financial asset classified as financial assets at FVOCI.

Financial assets at amortized cost (debt instruments)

This category is the most relevant to the Group. The Group measures financial assets at amortized cost if both of the following conditions are met:

- the financial asset is held within a business model with the objective to hold financial assets in order to collect contractual cash flows; and
- the contractual terms of the financial asset give rise on specified dates to cash flows that are solely payments of principal and interest on the principal amount outstanding.

Financial assets at amortized cost are subsequently measured using the effective interest (EIR) method and are subject to impairment. Gains and losses are recognized in profit or loss when the asset is derecognized, modified or impaired.

The Group's financial assets at amortized cost include cash and cash equivalents, short-term investments, receivables, restricted cash, and refundable deposits.

#### Financial assets at FVTPL

Financial assets at fair value through profit or loss include financial assets held for trading, financial assets designated upon initial recognition at fair value through profit or loss, or financial assets mandatorily required to be measured at fair value. Financial assets are classified as held for trading if they are acquired for the purpose of selling or repurchasing in the near term. Derivatives, including separated embedded derivatives, are also classified as held for trading unless they are designated as effective hedging instruments. Financial assets with cash flows that are not solely payments of principal and interest are classified and measured at fair value through profit or loss, irrespective of the business model. Notwithstanding the criteria for debt instruments to be classified at amortized cost or at fair value through OCI, as described above, debt instruments may be designated at fair value through profit or loss on initial recognition if doing so eliminates, or significantly reduces, an accounting mismatch.

Financial assets at fair value through profit or loss are carried in the consolidated statement of financial position at fair value with net changes in fair value recognized in the consolidated statement of profit or loss.

This category includes derivative instruments and listed equity investments which the Group had not irrevocably elected to classify at fair value through OCI. Dividends on listed equity investments are also recognized as other income in the consolidated statement of profit or loss when the right of payment has been established.

The Group's financial assets at FVTPL includes marketable equity securities and investment in golf club shares.



# Impairment of financial assets

The Group recognizes an allowance for ECLs for all debt instruments not held at FVTPL. ECLs are based on the difference between the contractual cash flows due in accordance with the contract and all the cash flows that the Group expects to receive, discounted at an approximation of the original effective interest rate. The expected cash flows will include cash flows from the sale of collateral held or other credit enhancements that are integral to the contractual terms.

ECLs are recognized in two stages. For credit exposures for which there has not been a significant increase in credit risk since initial recognition, ECLs are provided for credit losses that result from default events that are possible within the next 12-months (a 12-month ECL). For those credit exposures for which there has been a significant increase in credit risk since initial recognition, a loss allowance is required for credit losses expected over the remaining life of the exposure, irrespective of the timing of the default (a lifetime ECL).

The Group may consider a financial asset to be in default when internal or external information indicates that the Group is unlikely to receive the outstanding contractual amounts in full before taking into account any credit enhancements held by the Group. A financial asset is written off when there is no reasonable expectation of recovering the contractual cash flows.

# Financial Liabilities - Initial recognition and measurement

Financial liabilities are classified, at initial recognition, as financial liabilities at FVTPL, financial liabilities at amortized cost (loans and borrowings) or as derivatives designated as hedging instruments in an effective hedge, as appropriate.

All financial liabilities are recognized initially at fair value and, in the case of loans and borrowings and payables, net of directly attributable transaction costs.

The Group's financial liabilities include accounts payable and accrued expenses, excluding statutory liabilities, loans payable and lease liabilities. The Group does not have financial liabilities at FVTPL.

# Subsequent measurement

After initial recognition, interest-bearing loans and borrowings are subsequently measured at amortized cost using the EIR method. Gains and losses are recognized in profit or loss when the liabilities are derecognized as well as through the EIR amortization process.

Amortized cost is calculated by taking into account any discount or premium on acquisition and fees or costs that are an integral part of the EIR. The EIR amortization is included as finance costs in the statement of comprehensive income.

# Derecognition of Financial Assets and Financial Liabilities

# Financial assets

A financial asset (or where applicable, a part of a financial asset or part of a group of similar financial assets) is derecognized when:

- the rights to receive cash flows from the asset have expired;
- the Group retains the rights to receive cash flows from the asset, but has assumed an obligation to pay them in full without material delay to a third party under a "pass-through" arrangement; or
- the Group has transferred its right to receive cash flows from the asset and either (a) has transferred substantially all the risks and rewards of the asset, or (b) has neither transferred nor retained substantially all the risks and rewards of the asset, but has transferred control of the asset.



When the Group has transferred its rights to receive cash flows from an asset and has neither transferred nor retained substantially all the risks and rewards of the asset nor transferred control of the asset, the asset is recognized to the extent of the Group's continuing involvement in the asset. Continuing involvement that takes the form of a guarantee over the transferred asset is measured at the lower of the original carrying amount of the asset and the maximum amount of consideration that the Group could be required to repay.

#### Financial liabilities

A financial liability is derecognized when the obligation under the liability is discharged, cancelled or has expired.

Where an existing financial liability is replaced by another from the same lender on substantially different terms, or the terms of an existing liability are substantially modified, such an exchange or modification is treated as a derecognition of the original liability and the recognition of a new liability, and the difference in the respective carrying amounts is recognized in profit or loss.

# Offsetting of Financial Instruments

Financial assets and financial liabilities are set off and the net amount is reported in the consolidated statement of financial position if there is a currently enforceable legal right to offset the recognized amounts and there is an intention to settle on a net basis, or to realize the asset and settle the liability simultaneously.

#### Fair Value Measurement

Fair value is the price that would be received to sell an asset or paid to transfer a liability in an orderly transaction between market participants at the measurement date. The fair value measurement is based on the presumption that the transaction to sell the asset or transfer the liability takes place either:

- In the principal market for the asset or liability, or
- In the absence of a principal market, in the most advantageous market for the asset or liability.

The principal or the most advantageous market must be accessible to by the Group. The fair value of an asset or a liability is measured using the assumptions that market participants would use when pricing the asset or liability, assuming that market participants act in their economic best interest.

The Group uses valuation techniques that are appropriate in the circumstances and for which sufficient data are available to measure fair value, maximizing the use of relevant observable inputs and minimizing the use of unobservable inputs.

All assets and liabilities for which fair value is measured or disclosed in the financial statements are categorized within the fair value hierarchy, described as follows, based on the lowest level input that is significant to the fair value measurement as a whole:

- Level 1 Quoted (unadjusted) market prices in active markets for identical assets or liabilities
- Level 2 Valuation techniques for which the lowest level input that is significant to the fair value measurement is directly or indirectly observable
- Level 3 Valuation techniques for which the lowest level input that is significant to the fair value measurement is unobservable

For assets and liabilities that are recognized in the financial statements on a recurring basis, the Group determines whether transfers have occurred between Levels in the hierarchy by re-assessing categorization (based on the lowest level input that is significant to the fair value measurement as a whole) at the end of each reporting period.



#### Crude Oil Inventory

Crude oil inventory is stated at NRV at the time of production. NRV is the estimated selling price less cost to sell. The estimated selling price is the market values of crude oil inventory at the time of production.

# Other Current Assets

This account comprises supplies inventory, refundable deposit, prepayments and advances to suppliers.

Supplies inventory refers to parts purchased for used in operations. Supplies inventory are stated at the lower of cost or NRV. Cost is determined using the specific identification method. NRV is the current replacement cost of supplies inventory.

Prepayments are expenses paid in advance and recorded as asset before these are utilized. The prepaid expenses are apportioned over the period covered by the payment and charged to the appropriate accounts in profit or loss when incurred. Prepayments that are expected to be realized for a period of no more than 12 months after the financial reporting period are classified as current assets, otherwise, these are classified as noncurrent assets.

Advances to suppliers are reclassified to the proper asset or expense account and deducted from the supplier's billings as specified in the provisions of the contract.

# Property, Plant and Equipment

Property, plant and equipment, except for land, are stated at cost less accumulated depletion, depreciation and amortization and any accumulated impairment losses. Land is stated at cost less any accumulated impairment losses. The initial cost of the property, plant and equipment consists of its purchase price, including any import duties, taxes and any directly attributable costs of bringing the assets to its working condition and location for its intended use and abandonment costs.

Expenditures incurred after the fixed assets have been put into operation, such as repairs and maintenance, are normally charged to the consolidated statement of comprehensive income in the period in which the costs are incurred. In situations where it can be clearly demonstrated that the expenditures have resulted in an increase in the future economic benefits expected to be obtained from the use of an item of property, plant and equipment beyond its originally assessed standard of performance, the expenditures are capitalized as an additional cost of property, plant and equipment.

Depreciation of an item of property, plant and equipment begins when it becomes available for use, i.e., when it is in the location and condition necessary for it to be capable of operating in the manner intended by management. Depreciation ceases at the earlier of the date that the item is classified as held for sale (or included in a disposal group that is classified as held for sale) in accordance with PFRS 5, *Non-current Assets Held for Sale and Discontinued Operations*, and the date the asset is derecognized.

Wells, platforms and other facilities related to oil operations are depleted using the units-of-production method computed based on estimates of proved reserves. The depletion base includes the exploration and development cost of the producing oilfields.

Land improvements consist of betterments, site preparation and site improvements that ready land for its intended use. These include excavation, non-infrastructure utility installation, driveways, sidewalks, parking lots, and fences.



Property, plant and equipment are depreciated and amortized using the straight-line method over the estimated useful lives of the assets as follows:

	Number of Years
Power plant, FCRS and production wells	25
Office condominium units	15
Land improvements	5
Transportation equipment	4
Office improvements	3
Office furniture and other equipment	2 to 3

The useful lives and depletion, depreciation and amortization methods are reviewed periodically to ensure that the period and method of depletion, depreciation and amortization are consistent with the expected pattern of economic benefits from items of property, plant and equipment.

Construction in progress represents property, plant and equipment under construction and is stated at cost. This includes the cost of construction to include materials, labor, professional fees, borrowing costs and other directly attributable costs. Construction in progress is not depreciated until such time the construction is completed.

Fully depreciated assets are retained in the accounts until they are no longer in use and no further depreciation is credited or charged to current operations.

When the assets are retired or otherwise disposed of, the cost and the related accumulated depletion, depreciation and amortization and any accumulated impairment losses are removed from the accounts and any resulting gain or loss is recognized in profit or loss.

# **Borrowing Costs**

Borrowing costs directly attributable to the acquisition, construction or production of an asset that necessarily takes a substantial period of time to get ready for its intended use or sale are capitalized as part of the cost of the asset. All other borrowing costs are expensed in the period in which they occur. Borrowing costs consist of interest and other costs that an entity incurs in connection with the borrowing of funds.

# **Deferred Oil Exploration Costs**

PERC follows the full cost method of accounting for exploration costs determined on the basis of each SC area. Under this method, all exploration costs relating to each SC are tentatively deferred pending determination of whether the area contains oil reserves in commercial quantities.

Deferred oil and gas exploration costs are assessed at each reporting period for possible indications of impairment. This is to confirm the continued intent to develop or otherwise extract value from the discovery. When this is no longer the case or is considered as areas permanently abandoned, the costs are written off through the consolidated statement of comprehensive income. Exploration areas are considered permanently abandoned if the related permits of the exploration have expired and/or there are no definite plans for further exploration and/or development.

The exploration costs relating to the SC where oil in commercial quantities are discovered are subsequently reclassified to "Wells, platforms and other facilities" shown under "Property and equipment" account in the consolidated statements of financial position upon substantial completion of the development stage.



# <u>Deferred Development Costs - Geothermal included in Other Noncurrent Assets</u>

All costs incurred in the geological and geophysical activities such as costs of topographical, geological and geophysical studies, rights of access to properties to conduct those studies, salaries and other expenses of geologists, geophysical crews, or others conducting those studies are charged to profit or loss in the year such costs are incurred.

If the results of initial geological and geophysical activities reveal the presence of geothermal resource that will require further exploration and drilling, subsequent exploration and drilling costs are accumulated and deferred under the "Other noncurrent assets" account in the consolidated statement of financial position.

These costs include the following:

- costs associated with the construction of temporary facilities;
- costs of drilling exploratory and exploratory type stratigraphic test wells, pending determination of whether the wells can produce proved reserves; and
- costs of local administration, finance, general and security services, surface facilities and other local costs in preparing for and supporting the drill activities, etc. incurred during the drilling of exploratory wells.

If tests conducted on the drilled exploratory wells reveal that these wells cannot produce proved reserves, the capitalized costs are charged to expense except when management decides to use the unproductive wells for recycling or waste disposal.

Once the project's technical feasibility and commercial viability to produce proved reserves are established, the exploration and evaluation assets shall be reclassified to "Property, plant and equipment" and depreciated accordingly.

# Deferred Development Costs - Solar Power Project included in Other Noncurrent Assets

These are costs incurred in the development of the solar plant expansion project. Costs are capitalized if the technological and economic feasibility is confirmed, usually when a project development has reached a defined milestone according to an established project management model. These costs include the following:

- costs incurred for the expansion of the solar plant project
- costs of administration, finance, general and security services and other costs attributed to the expansion of the project.

Deferred development costs of the Solar Power Project is recognized under "Other noncurrent assets" in the statement of financial position. Once the project's technical feasibility and commercial viability has been established, development costs shall be reclassified to "Property, plant and equipment" and depreciated accordingly.

# Investment in a Joint Venture (JV)

A JV is a type of joint arrangement whereby the parties that have joint control of the arrangement have rights to the net assets of the joint venture. Joint control is the contractually agreed sharing of control of an arrangement, which exists only when decisions about the relevant activities require unanimous consent of the parties sharing control. Investment in a JV is accounted for under the equity method of accounting.

Under the equity method, the investment in a JV is initially recognized at cost. The carrying amount of the investment is adjusted to recognize changes in the Group's share of net assets of the JV since the acquisition date.



The consolidated statement of comprehensive income reflects the Group's share of the financial performance of the joint venture. Any change in OCI of those investees is presented as part of the Group's OCI. In addition, when there has been a change recognized directly in the equity of the JV, the Group recognizes its share of any changes, when applicable, in the consolidated statement of changes in equity. Unrealized gains and losses from transactions between the Group and the JV are eliminated to the extent of the interest of the JV.

The aggregate of the Group's share in profit or loss of a JV is shown under "Other income (charges)" in the consolidated statement of comprehensive income and represents profit or loss after tax and non-controlling interests in the subsidiaries of the JV.

The financial statements of the JV are prepared in the same reporting period of the Group. When necessary, adjustments are made to bring the accounting policies in line with those of the Group.

After application of the equity method for the investment in a JV, the Group determines whether it is necessary to recognize an impairment loss on its investment in a JV. At each reporting date, the Group determines whether there is objective evidence that the investment in JV is impaired. If there is such evidence, the Group calculates the amount of impairment as the difference between the recoverable amount of the JV and its carrying value, then recognizes the loss in the consolidated statement of comprehensive income.

Upon loss of joint control over the JV, the Group measures and recognizes any retained investment at its fair value. Any difference between the carrying amount of the joint venture upon loss of joint control and the fair value of the retained investment and proceeds from disposal is recognized in the consolidated statement of comprehensive income.

#### Contract Assets

A contract asset is recognized for the earned consideration for goods or services transferred to a customer before the customer pays or before payment is due. Contract assets are measured at the present value of future collections to be received over a period of time. Contract assets that are expected to be received within 12 months after the financial reporting period are classified as current assets, otherwise, these are classified as noncurrent assets.

#### **Intangible Assets**

Intangible assets acquired separately are measured on initial recognition at cost. The cost of intangible assets acquired is their fair value as at the date of acquisition. Following initial recognition, intangible assets are carried at cost less accumulated amortization and accumulated impairment losses, if any.

Intangible assets with finite lives are amortized over their useful economic lives and assessed for impairment whenever there is an indication that the intangible asset may be impaired. The amortization period and the amortization method for an intangible asset with a finite useful life are reviewed at least at the end of each reporting period. Changes in the expected useful life or the expected pattern of consumption of future economic benefits embodied in the asset is accounted for by changing the amortization period or method, as appropriate, and are treated as changes in accounting estimates.

The amortization expense on intangible assets with finite lives is recognized in the consolidated statement of comprehensive income in the expense category consistent with the function of the intangible assets.



Intangible assets are amortized using the straight-line method over the estimated useful lives of the assets as follows:

	Number of Years
Land rights	25
Production license	10
Software license	1.5 to 3

Gains or losses arising from derecognition of an intangible asset are measured as the difference between the net disposal proceeds and the carrying amount of the asset and are recognized in the consolidated statement of comprehensive income when the asset is derecognized.

# **Investment Properties**

Investment properties consist of land held for capital appreciation. Land is stated at cost less any impairment in value.

The initial cost of the investment properties comprises its purchase price and any directly attributable costs of bringing the asset to its working condition. Expenditures incurred after the investment properties have been put into operation, such as repairs and maintenance, are normally charged to expense in the year when costs are incurred. In situations where it can be clearly demonstrated that the expenditures have resulted in an increase in the future economic benefits expected to be obtained from the use of an item of investment properties beyond its originally assessed standard of performance, the expenditures are capitalized as an additional cost of investment properties.

Investment property is derecognized when either it has been disposed of or when the investment property is permanently withdrawn from use and no future economic benefit is expected from its disposal. Any gains or losses on the retirement or disposal of investment properties are recognized in the consolidated statement of comprehensive income in the year of retirement or disposal.

Transfers are made to investment properties when, and only when, there is a change in use, evidenced by the end of owner-occupation, commencement of an operating lease to another party or by the end of construction or development. Transfers are made from investment properties when, and only when, there is a change in use, evidenced by commencement of owner-occupation or commencement of development with a view to sell.

# **Interest in Joint Operations**

A joint operation is a joint arrangement whereby the parties that have joint control of the arrangement have rights to the assets, and obligations for the liabilities, relating to the arrangement.

The Group recognized in relation to its interest in a joint operation its:

- assets, including its share of any assets held jointly
- liabilities, including its share of any liabilities incurred jointly
- revenue from the sale of its share of the output arising from the joint operation
- share of the revenue from the sale of the output by the joint operation
- expenses, including its share of any expenses incurred jointly

The Group accounts for the assets it controls and the liabilities it incurs, the expenses it incurs and the share of income that it earns from the sale of crude oil by the joint operations.

The Group's participating interest in the Etame block in Gabon, West Africa and participating interests in Philippine service contracts (SCs) are classified as joint operations.



# Impairment of Nonfinancial Assets

The Group assesses at each reporting date whether there is an indication that an asset (e.g., property, plant and equipment, investment properties, deferred costs, intangible assets and right-of-use assets) may be impaired. If any such indication exists, or when annual impairment testing for an asset is required, the Group estimates the asset's recoverable amount. An asset's recoverable amount is the higher of an asset's or cash-generating unit's fair value less costs to sell and its value in use and is determined for an individual asset, unless the asset does not generate cash inflows that are largely independent of those from other assets or group of assets.

Where the carrying amount of an asset exceeds its recoverable amount, the asset is considered impaired and is written down to its recoverable amount. In assessing value in use, the estimated future cash flows are discounted to their present value using a discount rate that reflects current market assessments of the time value of money and the risks specific to the asset. In determining fair value less costs to sell, an appropriate valuation model is used. These calculations are corroborated by valuation multiples, quoted share prices for publicly traded companies or other available fair value indicators.

An assessment is made at each reporting date as to whether there is any indication that previously recognized impairment losses may no longer exist or may have decreased. If such indication exists, the Group makes an estimate of recoverable amount. A previously recognized impairment loss is reversed only if there has been a change in the estimates used to determine the asset's recoverable amount since the last impairment loss was recognized. If that is the case, the carrying amount of the asset is increased to its recoverable amount. That increased amount cannot exceed the carrying amount that would have been determined, net of depletion, depreciation and amortization had no impairment loss been recognized for the asset in prior years.

# Capital Stock and Additional Paid-in Capital

The Group records common stock at par value and additional paid-in capital in excess of the total contributions received over the aggregate par values of the equity shares. When the Group issues more than one class of stock, a separate account is maintained for each class of stock and the number of shares issued. Incremental costs incurred directly attributable to the issuance of new shares are shown in equity as a deduction from proceeds, net of tax. When any member of the Group purchases the Group's capital stock (treasury shares), the consideration paid, including any attributable incremental costs, is deducted from equity attributable to the Group's equity holders until the shares are cancelled, reissued or disposed of. Where such shares are subsequently sold or reissued, any consideration received, net of any directly attributable incremental transaction costs and the related tax effects, is included in equity.

# **Retained Earnings**

Retained earnings represent the cumulative balance of consolidated net income, effects of changes in accounting policy and other capital adjustments, net of dividend declaration.

# **Cumulative Translation Adjustment**

Cumulative translation adjustment represents the resulting exchange differences in the remeasurement of accounts due to change in functional currency.

# **Equity Reserve**

Equity reserve is made up of equity transactions other than equity contributions such as gain or loss resulting from increase or decrease of ownership without loss of control.

# **Dividend Distribution**

Cash dividends on capital stock are recognized as a liability and deducted from retained earnings when approved by the BOD.



#### Revenue Recognition

Revenue is recognized when the control of petroleum and electricity are transferred to the customer at an amount that reflects the consideration which the Group expects to be entitled in exchange for those goods and services. The Group has generally concluded that it is the principal in its revenue arrangements.

#### Electricity sales

Revenues from sale of electricity using renewable energy is consummated and recognized over time whenever the electricity generated by the Group is transmitted through the transmission line designated by the buyer, for a consideration.

#### Oil revenues

Revenue from crude oil is recognized at a point in time when the control of the goods has transferred from the sellers (Consortium) to the buyer at the delivery point. Revenue is measured at the fair value of the consideration received.

The revenue recognized from the sale of petroleum products pertains to the Group's share in revenue from the joint operations. The revenue sharing is accounted for in accordance with PFRS 11, *Joint Arrangements*.

#### Other Revenues

Revenues from passed on wheeling charges are consummated and recognized over time whenever the electricity generated by the Group is transmitted through MERALCO's distribution system, for a consideration. Revenues from pass-on Wholesale Electricity Spot Market (WESM) transactions are consummated and recognized over time whenever the electricity generated by the Group is traded through WESM, for a consideration.

#### Interest income

Interest income is recognized as the interest accrues taking into account the effective yield on the asset.

#### Dividend income

Dividend income is recognized according to the terms of the contract, or when the right of the payment has been established.

#### Share in Net Income of a Joint Venture

Share in net income of a joint venture represents the Group's share in profit or loss of its joint venture, PWEI.

# Miscellaneous Income

Miscellaneous income is recognized when the Group's right to receive the payment is established.

# Costs and Expenses

# Cost of electricity sales

Costs of electricity sales pertain to direct costs in generating electricity power which includes operating and maintenance costs (O&M) for power plant and fluid collection and reinjection system (FCRS), depreciation and other costs directly attributed to producing electricity.

#### Oil production

Oil production are costs incurred to produce and deliver crude oil inventory, including transportation, storage and loading, among others.



#### Change in crude oil inventory

Change in crude oil inventory pertains to the movement of beginning and ending crude oil inventory charged as part of cost of sales.

# General and administrative expenses

General and administrative expenses constitute costs of administering the business.

Costs and expenses are recognized as incurred.

# **Income Taxes**

#### Current Tax

Current tax assets and liabilities for the current and prior periods are measured at the amount expected to be recovered from or paid to the taxation authorities. The tax rates and tax laws used to compute the amounts are those that are enacted or substantively enacted at the reporting date.

#### Deferred Tax

Deferred tax is provided using the balance sheet liability method on all temporary differences at the reporting date between the tax bases of assets and liabilities and their carrying amounts for financial reporting purposes.

Deferred tax liabilities are recognized for all taxable temporary differences except to the extent that the deferred tax liabilities arise from the: a) initial recognition of goodwill; or b) the initial recognition of an asset or liability in a transaction which is not: i) a business combination; and ii) at the time of the transaction, affects neither accounting profit nor taxable profit or loss.

Deferred tax assets are recognized for all deductible temporary differences with certain exceptions, and carryforward benefits of unused tax credits from excess minimum corporate income tax (MCIT) over regular corporate income tax (RCIT) and unused net operating loss carryover (NOLCO), to the extent that it is probable that sufficient future taxable income will be available against which the deductible temporary differences and carryforward benefits of unused tax credits from excess MCIT and unused NOLCO can be utilized. Deferred tax assets, however, are not recognized when it arises from the: a) initial recognition of an asset or liability in a transaction that is not a business combination; and b) at the time of transaction, affects neither the accounting income nor taxable profit or loss.

The carrying amounts of deferred tax assets are reviewed at each reporting date and reduced to the extent that it is no longer probable that sufficient future taxable income will be available to allow all or part of the deferred tax assets to be utilized. Unrecognized deferred tax assets are reassessed at each reporting date, and are recognized to the extent that it has become probable that future taxable income will allow the deferred tax assets to be recovered. The Group does not recognize deferred tax assets and deferred tax liabilities that will reverse during the income tax holiday (ITH).

Deferred tax assets and liabilities are measured at the tax rates that are applicable to the period when the asset is realized or the liability is settled, based on tax rates (and tax laws) that have been enacted or substantively enacted as of the reporting date.

Deferred tax relating to items recognized outside profit or loss is recognized outside profit or loss. Deferred tax items are recognized in correlation to the underlying transaction either in profit or loss or other comprehensive income.



Deferred tax assets and deferred tax liabilities are offset if a legally enforceable right exists to set off current tax assets against current tax liabilities and the deferred taxes relate to the same taxable entity and the same taxation authority. Subsidiaries operating in the Philippines file income tax returns on an individual basis. Thus, the deferred tax assets and deferred tax liabilities are offset on a per entity basis.

# Value-Added Tax (VAT)

Revenues, expenses and assets are recognized net of the amount of VAT, if applicable.

When VAT from sales of goods or services (output VAT) exceeds VAT passed on from purchases of goods or services (input VAT), the excess is recognized as payable in the consolidated statement of financial position. When VAT passed on from purchases of goods or services (input VAT) exceeds VAT from sales of goods and/or services (output VAT), the excess is recognized as an asset in the consolidated statement of financial position as part of "Other noncurrent assets" to the extent of the recoverable amount.

#### Leases

#### Group as a lessee

The Group assesses at contract inception whether a contract is, or contains, a lease. That is, if the contract conveys the right to control the use of an identified asset for a period of time in exchange for consideration.

# Right-of-use assets

The Group recognizes right-of-use assets at the commencement date of the lease. Right-of-use assets are measured at cost, less any accumulated depreciation and impairment losses, and adjusted for any remeasurement of lease liability. The cost of right-of-use assets includes the amount of lease liability recognized, and lease payments made at or before the commencement date less any lease incentives received and estimate of costs to be incurred by the lessee in dismantling and removing the underlying asset, restoring the site on which it is located or restoring the underlying asset to the condition required by the terms and conditions of the lease, unless those costs are incurred to produce inventories.

Unless the Group is reasonably certain to obtain ownership of the leased asset at the end of the lease term, the recognized right-of-use assets are depreciated on a straight-line basis over the shorter of its estimated useful life and the lease term, as follows:

	Number of Years
Office space	2
Land	18 to 25

# Lease liabilities

At the commencement date of the lease, the Group recognizes lease liability measured at the present value of lease payments to be made over the lease term. The lease payments include fixed payments less any lease incentives receivable, variable lease payments that depend on an index or a rate, and amounts expected to be paid under residual value guarantees. The lease payments also include the exercise price of a purchase option reasonably certain to be exercised by the Group and payments of penalties for terminating a lease, if the lease term reflects the Group exercising the option to terminate. The variable lease payments that do not depend on an index or a rate are recognized as expense in the period on which the event or condition that triggers the payment occurs.

In calculating the present value of lease payments, the Group uses the incremental borrowing rate at the lease commencement date if the interest rate implicit in the lease is not readily determinable. After the commencement date, the amount of lease liability is increased to reflect the accretion of interest and reduced for the lease payments made. In addition, the carrying amount of lease liability is



remeasured if there is a modification, a change in the lease term, a change in the in-substance fixed lease payments or a change in the assessment to purchase the underlying asset.

Short-term leases and leases of low-value assets

The Group applies the short-term lease recognition exemption to its short-term leases (i.e., those leases that have a lease term of 12 months or less from the commencement date and do not contain a purchase option). It also applies to the leases of low-value assets recognition exemption to leases that are considered of low value (i.e., below \$\mathbb{P}250,000\$). Lease payments on short-term leases and leases of low-value assets are recognized as expense on a straight-line basis over the lease term.

#### **Retirement Benefits**

The cost of providing benefits under the defined benefit plans is actuarially determined using the projected unit credit method. The net defined benefit liability or asset is the aggregate of the present value of the defined benefit obligation at the end of the reporting period reduced by the fair value of plan assets (if any), adjusted for any effect of limiting a net defined benefit asset to the asset ceiling. The asset ceiling is the present value of any economic benefits available in the form of refunds from the plan or reductions in future contributions to the plan.

Defined benefit costs comprise the following:

- Service cost
- Net interest on the net defined benefit liability or asset
- Remeasurements of net defined benefit liability or asset

Service costs which include current service costs, past service costs and gains or losses on non-routine settlements are recognized as expense in the consolidated statement of comprehensive income. Past service costs are recognized when plan amendment or curtailment occurs. These amounts are calculated periodically by independent qualified actuaries.

Net interest on the net defined benefit liability or asset is the change during the period in the net defined benefit liability or asset that arises from the passage of time which is determined by applying the discount rate based on government bonds to the net defined benefit liability or asset. Net interest on the net defined benefit liability or asset is recognized as expense or income in the consolidated statement of comprehensive income.

Remeasurements comprising actuarial gains and losses, return on plan assets and any change in the effect of the asset ceiling (excluding net interest on defined benefit liability) are recognized immediately in OCI in the period in which they arise. Remeasurements are not reclassified to consolidated statement of comprehensive income in subsequent periods.

Plan assets are assets that are held by a long-term employee benefit fund. Plan assets are not available to the creditors of the Group nor can they be paid directly to the Group. Fair value of plan assets is based on market price information. When no market price is available, the fair value of plan assets is estimated by discounting expected future cash flows using a discount rate that reflects both the risk associated with the plan assets and the maturity or expected disposal date of those assets (or, if they have no maturity, the expected period until the settlement of the related obligations). If the fair value of the plan assets is higher than the present value of the defined benefit obligation, the measurement of the resulting defined benefit asset is limited to the present value of economic benefits available in the form of refunds from the plan or reductions in future contributions to the plan.



The Group's right to be reimbursed of some or all of the expenditure required to settle a defined benefit obligation is recognized as a separate asset at fair value when and only when reimbursement is virtually certain.

# Asset Retirement Obligation (ARO)

The Group records present value of estimated costs of legal and constructive obligations required to restore the oilfields and plant sites upon termination of its operations. The nature of these restoration activities includes dismantling and removing structures, rehabilitating settling ponds, dismantling operating facilities, closure of plant and waste sites, and restoration, reclamation and re-vegetation of affected areas. The obligation generally arises when the asset is constructed or the ground or environment at the sites are disturbed. When the liability is initially recognized, the present value of the estimated cost is capitalized as part of the carrying amount of the ARO assets (included under "Property, plant and equipment") and ARO liability.

Liability and capitalized costs included in oil properties is equal to the present value of the Group's proportionate share in the total decommissioning costs of the consortium on initial recognition. Additional costs or changes in decommissioning costs are recognized as additions or charges to the corresponding assets and ARO when they occur.

For closed sites or areas, changes to estimated costs are recognized immediately in the consolidated statement of comprehensive income.

If the decrease in liability exceeds the carrying amount of the asset, the excess shall be recognized immediately in profit or loss.

For the oil operation, the Group depreciates ARO assets based on units-of-production method.

For the renewable energy, the Group depreciates ARO assets on a straight-line basis over the estimated useful life of the related asset or the service contract term, whichever is shorter, or written off as a result of impairment of the related asset.

The Group regularly assesses the provision for ARO and adjusts the related liability and asset.

# Foreign Currency-Denominated Transactions and Translation

The consolidated financial statements are presented in PHP, which is the Parent Company's functional and presentation currency. Transactions in foreign currencies are initially recorded in the functional currency using the exchange rate at date of transaction. Monetary assets and liabilities denominated in foreign currencies are reinstated to the functional currency using the closing exchange rate at reporting date.

All exchange differences are taken to the consolidated statement of comprehensive income. Non-monetary items that are measured in terms of historical cost in foreign currency are translated using the exchange rates as at the dates of initial transactions. Non-monetary items measured at fair value in a foreign currency are translated using the exchange rates at the date when the fair value was determined.

# Earnings Per Share

Basic earnings per share is computed on the basis of the weighted average number of shares outstanding during the year after giving retroactive effect to any stock split or stock dividends declared and stock rights exercised during the current year, if any.



Diluted earnings per share is computed on the basis of the weighted average number of shares outstanding during the year plus the weighted average number of ordinary shares that would be issued on the conversion of all the dilutive potential ordinary shares into ordinary shares.

# **Segment Reporting**

The Group's operating businesses are organized and managed separately according to the nature of the products and services provided, with each segment representing a strategic business unit that offers different products and services, serves different markets subject to different risks and returns. Financial information on business segments is presented in Note 28 to the consolidated financial statements.

# **Provisions and Contingencies**

Provisions are recognized when the Group has a present obligation (legal or constructive) as a result of a past event, it is probable that an outflow of resources embodying economic benefits will be required to settle the obligation and a reliable estimate can be made of the amount of the obligation. If the effect of the time value of money is material, provisions are determined by discounting the expected future cash flows at a pre-tax rate that reflects current market assessments of the time value of money and, where appropriate, the risks specific to the liability.

Where discounting is used, the increase in the provision due to the passage of time is recognized as an interest expense. Provisions are reviewed at each reporting date and adjusted to reflect the current best estimate.

Contingent liabilities are not recognized in the financial statements. They are disclosed unless the possibility of an outflow of resources embodying economic benefits is remote. Contingent assets are not recognized in the financial statements but are disclosed when an inflow of economic benefits is probable. Contingent assets are assessed continually to ensure that developments are appropriately reflected in the financial statements. If it has become virtually certain that an inflow of economic benefits will arise, the asset and the related income are recognized in the consolidated financial statements.

#### Events After the Reporting Period

Post year-end events that provide additional information about the Group's situation at the reporting date (adjusting events) are reflected in the financial statements, if any. Post year-end events that are not adjusting events are disclosed in the notes to consolidated financial statements when material.

# 5. Significant Accounting Judgments, Estimates and Assumptions

The preparation of the consolidated financial statements in compliance with PFRS requires the Group to make judgments, estimates and assumptions that affect the reported amounts of assets, liabilities, income and expenses and disclosure of contingent assets and contingent liabilities. Future events may occur which will cause the assumptions used in arriving at the estimates to change. The effects of any change in judgments, estimates and assumptions are reflected in the consolidated financial statements, as they become reasonably determinable.

Judgments, estimates and assumptions are continually evaluated and are based on historical experience and other factors, including expectations of future events that are believed to be reasonable under the circumstances.



#### **Judgments**

In the process of applying the Group's accounting policies, management has made the following judgments, apart from those involving estimations, which has the most significant effect on the amounts recognized in the consolidated financial statements:

# Determination of Functional Currency

The Parent Company determines its functional currency based on economic substance of underlying circumstances relevant to the Parent Company. The functional currency has been determined to be the PHP based on the economic substance of the Parent Company's business circumstances.

# Capitalization of Deferred Oil Exploration Costs and Deferred Development Costs

Initial capitalization of costs is based on management's judgment that technological and economic feasibility is confirmed, usually when a product development project has reached a defined milestone according to an established project management model. If the accounting policy on capitalization of development costs are not met, such costs are expensed.

As of December 31, 2022 and 2021, the carrying value of deferred oil explorations costs amounted to \$\mathbb{P}311.88\$ million and \$\mathbb{P}115.81\$ million, respectively (see Note 12), and the Group's deferred development costs amounted to \$\mathbb{P}74.12\$ and \$\mathbb{P}19.34\$ million as of December 31, 2022 and 2021, respectively (see Note 16).

# Classification of Joint Arrangements

Judgment is required to determine when the Group has joint control over an arrangement, which requires an assessment of the relevant activities and when the decisions in relation to those activities require unanimous consent. The Group assesses their rights and obligations arising from the arrangement and specifically considers:

- the structure of the joint arrangement whether it is structured through a separate vehicle
- when the arrangement is structured through a separate vehicle, the Group also considers the rights and obligations arising from:
  - the legal form of the separate vehicle
  - the terms of the contractual arrangement
  - other facts and circumstances, considered on a case by case basis

This assessment often requires significant judgment. A different conclusion about both joint control and whether the arrangement is a joint operation or a joint venture, may materially impact the accounting of the investment.

The Group's investment in PetroWind and Buhawind Energy are structured in a separate incorporated entity. The Group and the parties to the agreement only have the right to the net assets of the joint venture through the terms of the contractual arrangement. Accordingly, the joint arrangement is classified as a joint venture. As of December 31, 2022 and 2021, the Group's investment in a joint venture amounted to \$\mathbb{P}1.88\$ billion and \$\mathbb{P}1.73\$ billion, respectively (see Note 13).

The Group and the parties to the agreement in investment in Gabon, West Africa and investments in petroleum concessions in the Philippines have joint control over its rights to the assets and obligations for the liabilities, relating to the arrangement. Accordingly, the joint arrangements are classified as joint operations (see Notes 11 and 12).



#### **Estimates and Assumptions**

The key assumptions concerning the future and other key sources of estimation uncertainty at the reporting date that have a significant risk of causing a material adjustment to the carrying amounts of assets and liabilities within the next financial year are discussed below.

# Estimation of Geothermal Field Reserves

The Group performed volumetric reserve estimation to determine the reserves of the Maibarara geothermal field. As a requirement for project financing, the Group engaged at its own cost the New Zealand firm Sinclair Knight Merz (SKM) in 2011 to undertake a comprehensive third-party technical review of the Maibarara geothermal field. This review included analysis of the resource assessment performed in-house by the Group as well as a separate SKM reserve estimation and numerical modeling of the Maibarara reserves.

The Group's simulation indicated a mean (P50) proven reserves of 27.8 MW for 25 years. In contrast, SKM calculated the P50 reserves at 44 MW. At 90% probability (P90), the reserves calculated are 28 MW and 12 MW by SKM and the Group, respectively. SKM concluded that the approach taken by the Group is conservative as it limits reservoir thickness to depths where a maximum thickness of 280°C will be encountered although the measured temperature reached as high as 324°C. There is reasonable confidence that the 20 MW (gross) plant development is feasible as the P90 level appears also conservative as with the Group's approach. In addition, SKM identified indicated reserves, translating to 10 MW-26 MW in the area south of and outside the current area of development.

Also, there is a likely geothermal potential south of the proven area where two old wells were drilled and encountered high fluid temperatures (T ~ 300°C). MGI identified the southern block as a probable reserve area. SKM in 2011 suggested that the southern block can be classified as Indicated Resource based on the Australian Code as high temperatures have been intersected by the two wells. SKM estimated that the stored heat in the Southern Block has a resource potential equivalent to 12 MW for a project life of 25 years.

An updated reserves estimation using the stored-heat calculation was made in 2015 by the Group as a result of reservoir and production performance and the 2014 drilling campaign. The 2014 drilling proved that the current resource area can produce around 33.1 MW, more than enough to meet the steam requirement of the existing 20 MW power plant plus the 12 MW expansion power plant. Using Monte Carlo simulation to estimate the reserves, the proven resource area has an 80% probability of delivering between 18.1 MW to 50.9 MW over a 25-year operating period. This Monte Carlo simulation also showed that the expected mean reserve for the proven resource area is 30.4 MW for 25 years.

The Group engaged a U.S. firm Geothermal Science, Inc. (GSI) in 2015 to perform a third-party technical appraisal of the resource for the planned 12 MW expansion. This third-party review was also made as a requirement for the project financing of MGPP-2 or M2. GSI adopted the technique from the US Geological Survey Circular 790 in making the probabilistic calculation of the geothermal reserves at Maibarara. Based on this approach, GSI estimates that Maibarara has a minimum or proven reserves of 40.2 MW, P90 for 25 years plant life and Most Likely Reserve of 61.6 MW, P50 for 25 years of plant life.

The Group commenced producing power commercially last February 8, 2014. To date, the current production wells of M1 and M2 are capable of producing 41.4 MW at full-bore capacity. These production wells including the complement reinjection wells are concentrated on the proven resource area.

As of December 31, 2022 and 2021, there has been no significant change in the estimated reserves that would affect the carrying value and useful life of the Group's property, plant and equipment.



# Estimation of Proved and Probable Oil Reserves

The Parent Company assesses its estimate of proved and probable reserves on an annual basis. The estimate is based on the technical assumptions and is calculated in accordance with accepted volumetric methods, specifically the probabilistic method of estimation. Probabilistic method uses known geological, engineering and economic data to generate a range of estimates and their associated probabilities.

All proved and probable reserve estimates are subject to revision, either upward or downward, based on new information, such as from development drilling and production activities or from changes in economic factors, including product prices, contract terms or development plans. Estimates of reserves for undeveloped or partially developed fields are subject to greater uncertainty over their future life than estimates of reserves for fields that are substantially developed and depleted. Estimated oil reserves are utilized in the impairment testing and the calculation of depletion expense using the unit of production method of the investments.

As of December 31, 2022 and 2021, the carrying value of "Wells, Platforms and other Facilities" under "Property, Plant and Equipment" amounted to \$\mathbb{P}763.83\$ million and \$\mathbb{P}658.72\$ million, respectively (see Note 11).

# Estimation of Useful Lives of Property, Plant and Equipment

The Group reviews on an annual basis the estimated useful lives of property, plant and equipment based on expected asset utilization as anchored on business plans and strategies that also consider expected future technological developments and market behavior.

It is possible that future results of operations could be materially affected by changes in these estimates brought about by changes in the factors mentioned. A reduction in the estimated useful lives of property, plant and equipment would increase the recorded depletion, depreciation and amortization expense and decrease noncurrent assets.

There is no change in the estimated useful lives of property, plant and equipment as of December 31, 2022, and 2021 (see Note 11).

# Impairment of Nonfinancial Assets

The Group assesses at each reporting date, whether there is an indication that an asset may be impaired. If any indication exists, or when annual impairment testing for an asset is required, the Group estimates the asset's recoverable amount. An asset's recoverable amount is the higher of an asset's or cashgenerating unit's (CGU) fair value less cost of disposal and its value in use.

Facts and circumstances that would require an impairment assessment as set forth in PFRS 6, *Exploration for and Evaluation of Mineral Resources*, are as follows:

- the period for which the Group has the right to explore in the specific area has expired or will expire in the near future, and is not expected to be renewed;
- substantive expenditure on further exploration for and evaluation of mineral resources in the specific area is neither budgeted nor planned;
- exploration for and evaluation of mineral resources in the specific area have not led to the discovery of commercially viable quantities of mineral resources and the entity has decided to discontinue such activities in the specific area; and
- sufficient data exist to indicate that, although a development in the specific area is likely to proceed, the carrying amount of the exploration and evaluation asset is unlikely to be recovered in full from successful development or by sale.



The related balances of the Group's nonfinancial assets as of December 31 follow:

	2022	2021
Property, plant and equipment (Note 11)	P8,196,897,057	₽7,870,583,131
Right-of-use assets (Note 14)	342,614,655	363,245,358
Deferred oil exploration costs (Note 12)	311,883,011	115,806,924
Intangible assets (Note 16)	140,262,493	152,727,719
Deferred development costs (Note 16)	74,115,084	19,337,621
Investment properties (Note 15)	1,611,533	1,611,533
	P9,067,383,833	₽8,523,312,286

There are no indicators of impairment that would trigger impairment review in 2022 and 2021 other than those mentioned below.

#### Gabon, West Africa

The Parent Company believes that the fluctuation in crude oil prices in the market, political risks in Gabon, discount rates and changes in other assumptions such as change in production profile which is based on continued production until the term of the existing PSC are indicators that the assets might be impaired or if there is reversal of prior impairment loss.

In 2018, the Gabonese Government allowed the sixth amendment to the Exploration Production Sharing Contract ("EPSC") that extends the exploitation period for the production licenses by ten (10) years, or from September 2018 until September 2028, extendible by five (5) years and by a final extension of 5 more years. The extension of the EPSC will allow the consortium to maximize the use of the existing facilities that are already in place to increase or maintain production until the field's extended life (see Note 11).

# SC 14-C2 – West Linapacan

SC 14-C2 has not yet expired and was granted with a 15-year extension of the SC as approved by the DOE from December 18, 2010 to December 18, 2025. The SC 14-C2 consortium proceeded with a third-party technical evaluation to assess potential production opportunities. With the SC nearing its expiration in December 2025, the assets were tested for impairment.

#### SC 6A – Octon-Malajon Block

In March 31, 2021, Philodrill, the operator, gave notice to the DOE that the Joint Venture has elected not to enter the 12<sup>th</sup> year of the final 15-year term of SC 61 and consequently surrender the Service Contract.

#### Impairment loss (reversal)

In assessing whether impairment is required, the carrying value of the asset is compared with its recoverable amount. The recoverable amount is the higher of the asset's fair value less costs to sell and value in use. Given the nature of the Parent Company's activities, information on the fair value of an asset is usually difficult to obtain unless negotiations with potential purchasers or similar transactions are taking place. Consequently, unless indicated otherwise, the recoverable amount used in assessing the impairment loss is value in use.

The Parent Company estimates value in use using a discounted cash flow model using a discount rate of 14.64% in 2022 and 10.00% in 2021 and 2020.



The Parent Company recognized impairment (reversal of impairment) loss for the years ended December 31, 2022 and 2021 (nil in 2020) presented on a net basis:

	2022	2021
Wells, platforms and other facilities – net (Note 11)	(P11,893,541)	₽22,489,016
Deferred oil exploration costs – net (Note 12)	594,172	141,834,278
	(P11,299,369)	₽164,323,294

# Estimation of Asset Retirement Obligations

The Group has various legal obligation to decommission or dismantle its assets related to the oil production, geothermal energy project and solar power project at the end of each respective service contract. In determining the amount of provisions for restoration costs, assumptions and estimates are required in relation to the expected costs to restore sites and infrastructure when such obligation exists. The Group recognizes the present value of the obligation to dismantle and capitalizes the present value of this cost as part of the balance of the related property, plant and equipment, which are being depreciated and amortized on a straight-line basis over the useful life of the related assets (for the renewable energy) and based on units-of-production method based on estimates of proved reserves (for the oil operations).

Cost estimates expressed at projected price levels until dismantling date are discounted using rates ranging from 7.13% to 7.16% in 2022 and 4.59% to 5.05% in 2021 to take into account the timing of payments. Each year, the provision is increased to reflect the accretion of discount and to accrue an estimate for the effects of inflation, with charges being recognized as accretion expense (see Note 19).

Changes in the asset retirement obligation that result from a change in the current best estimate of cash flow required to settle the obligation or a change in the discount rate are added to (or deducted from) the amount recognized as the related asset and the periodic unwinding of the discount on the liability is recognized in profit or loss as it occurs.

While the Group has made its best estimate in establishing the asset retirement obligation, because of potential changes in technology as well as safety and environmental requirements, plus the actual time scale to complete decommissioning activities, the ultimate provision requirements could either increase or decrease significantly from the Group's current estimates. The amounts and timing of recorded expenses for any period would be affected by changes in these factors and circumstances.

Asset retirement obligation as of December 31 follows (see Note 19):

	2022	2021
Oil production	<b>P</b> 41,728,602	₽62,193,875
Geothermal energy project	7,509,078	8,315,413
Solar power project	16,992,650	22,301,555
	P66,230,330	₽92,810,843

# Recoverability of input VAT

The Group maintains an allowance for input VAT based on an assessment of the recoverability of these assets using the historical success rate of VAT refunded from the Bureau of Internal Revenue (BIR). A review is made by the Group on a continuing basis annually to determine the adequacy of the allowance for losses. Allowance for probable losses as of December 31, 2022 and 2021 amounted to ₱10.39 million. The carrying value of input VAT amounted to ₱138.32 million and ₱133.92 million as of December 31, 2022 and 2021, respectively (see Note 16).



## Recognition of deferred tax assets

The Group reviews the carrying amounts of deferred tax assets at each reporting date and reduces them to the extent that it is no longer probable that sufficient future taxable profit will be available to allow all or part of the deferred tax assets to be utilized.

As of December 31, 2022 and 2021, the Group did not recognize deferred tax assets on certain temporary differences, NOLCO and MCIT as the Group believes that it may not be probable that sufficient taxable income will be available in the near foreseeable future against which the tax benefits can be realized prior to their expiration (see Note 21).

## 6. Cash and Cash Equivalents and Short-term Investments

	2022	2021
Cash on hand and in banks	<b>£</b> 434,700,436	₽684,886,621
Cash equivalents	1,242,531,148	556,875,480
Cash and Cash Equivalents	1,677,231,584	1,241,762,101
Short-term investments	₽946,044,355	₽–

Cash in banks earn interest at the prevailing bank deposit rates. Cash equivalents are made for varying periods of up to three months depending on the immediate cash requirements of the Group and earn interest at the prevailing short-term investment rates.

In 2022, the Group has \$\mathbb{P}\$946.04 million short-term investments with periods of more than three months but less than one year.

Interest income earned on cash and cash equivalents and short-term investments amounted to \$\mathbb{P}36.29\$ million, \$\mathbb{P}12.91\$ million and \$\mathbb{P}18.03\$ million in 2022, 2021 and 2020, respectively.

#### 7. Restricted Cash

	2022	2021
Cash held under escrow for stock subscription	P1,629,242,070	₽–
Debt service payment and reserve accounts	413,219,105	414,423,370
Share in Etame escrow fund – current portion	20,926,811	3,205,109
Stock Rights Offer (SRO) funds	_	154,549,130
	P2,063,387,986	₽572,177,609

#### Cash held under escrow for stock subscription

This represents the remaining funds held under escrow related to the Share Subscription Agreement between PetroGreen and Kyuden International Corporation (Kyuden), which was released from the escrow fund in January 2023 (Note 30). Interest income earned on restricted cash amounts to \$\textstyle{27.6}\$ million in 2022.

#### Debt service payment and reserve accounts

This refers to the amount of fund that the Group is required to maintain in the Debt Service Payment Account (DSPA) and Debt Service Reserve Account (DSRA) pursuant to the Omnibus Loan and Security Agreement (OLSA) of MGI and PetroSolar, respectively (see Note 18). The funds maintained in these accounts are used to pay the forthcoming debt service scheduled every year until the loan is



fully paid off. Under the OLSA, where the banks are one of the parties, the banks shall have the exclusive control over and exclusive right of withdrawal from the restricted cash accounts.

## Stock Rights Offer (SRO) funds

This refers to the remaining Stock Rights Offering Proceeds held under an escrow account amounting to nil and £154.55 million as of December 31, 2022 and 2021, respectively. On April 18, 2022, the remaining SRO funds were withdrawn from the escrow account and will be used to pay loans and interest.

## Share in Etame escrow fund – current portion

As of December 31, 2022, this represents Parent Company's share in the current portion of the Abandonment Fund related to FPSO decommissioning and Etame Field Asset Retirement Obligations. These funds were released from the escrow account in February 2023.

As of December 31, 2021, this balance includes escrow to secure payment and discharge of the Parent Company's obligations and liabilities under the FPSO contract amounting to \$\mathbb{P}3.03\$ million.

#### 8. Receivables

	2022	2021
Accounts receivable from:		_
Electricity sales and other charges to ACEN		
(formerly PHINMA) [Note 26]	P162,536,100	₽147,560,157
Feed-in-Tariff (FiT) revenue from National		
Transmission Corporation (TransCo)	106,169,169	112,813,280
Electricity sales to Wholesale Electricity Spot		
Market (WESM) and Other Contracts	92,541,594	52,800,531
Consortium operator	40,550,770	47,982,279
PHESCO, Incorporated (PHESCO)	15,245,231	15,245,231
Affiliate (Note 26)	6,232,978	3,992,899
Others	4,585,274	2,122,487
Interest receivables	23,487,736	1,002,791
Subscription receivable	-	8,300,000
Other receivables	3,526,249	3,526,250
	454,875,101	395,345,905
Less allowance for impairment losses	2,682,452	2,682,452
	P452,192,649	P392,663,453

Accounts receivables are generally on 30 days credit term. Interest income earned from the delayed payment of FiT differential and other receivable amounted to \$\mathbb{P}0.45\$ million and \$\mathbb{P}0.22\$ million in 2022 and 2021 (nil in 2020).

Subscription receivable pertains to the receivable from EEI Power Corporation (EEIPC) in relation to equity cash call made by PGEC to be used for the funding of one of its renewable energy projects. EEIPC remitted the amount on January 3, 2022.



## 9. Financial Assets at Fair Value Through Profit or Loss

	2022	2021
Marketable equity securities	<b>P</b> 6,770,090	₽6,817,228
Investment in golf club shares	770,000	770,000
	<b>₽7,540,090</b>	₽7,587,228

Net gain (loss) on fair value changes on financial assets at FVTPL included in profit or loss amounted to (\$\mathbb{P}0.05\$ million), \$\mathbb{P}0.06\$ million, and (\$\mathbb{P}0.71\$ million) in 2022, 2021 and 2020, respectively. Dividend income received from equity securities amounted to \$\mathbb{P}0.08\$ million, \$\mathbb{P}0.04\$ million and \$\mathbb{P}0.07\$ million in 2022, 2021 and 2020, respectively (see Note 25).

#### 10. Other Current Assets

	2022	2021
Supplies inventory	₽116,790,791	₽128,603,181
Prepaid expenses	27,199,944	26,108,789
Prepaid income taxes	11,068,121	13,085,187
Advances to suppliers	8,004,724	12,037,440
Others	2,216,223	4,322,026
	<b>₽</b> 165,279,803	₽184,156,623

## Supplies Inventory

Supplies inventory refers to purchased supplies and parts that are intended to be used for operations and maintenance.

## Prepaid Expenses

Prepaid expenses include various prepaid insurances, services and rent. Prepaid expenses also include advance payment for Real Property Taxes (RPT), Stand-by Letter of Credit (SBLC) charges and operations and maintenance professional fees.



# 11. Property, Plant and Equipment

					2022				
		FCRS and	Wells,		Office		Office		
		production	platforms	Land and	condominium		furniture		
		wells –	and other	land	units and	Transportation	and other	Construction in	
	Power plants	geothermal	facilities	improvements	improvements	equipment	equipment	progress	Total
Cost									
Balances at beginning of year	<b>₽7,266,699,681</b>	P1,617,441,653	₽2,222,351,170	P380,583,987	<b>₽41,590,986</b>	P55,638,192	P164,394,339	₽169,850,551	₽11,918,550,559
Additions	11,781,744	93,661,764	207,643,523	5,349,116	957,006	22,876,865	9,146,697	399,988,315	751,405,030
Change in ARO estimate (Note 19)	(7,356,406)	_	(29,140,538)	_	_	_	_	_	(36,496,944)
Disposal	_	_	_	_	_	(1,556,393)	_	_	(1,556,393)
Reclassifications	82,830,040	268,586,057	_	1,110,796	_	_	_	(352,526,893)	
Balances at end of year	7,353,955,059	1,979,689,474	2,400,854,155	387,043,899	42,547,992	76,958,664	173,541,036	217,311,973	12,631,902,252
Accumulated depletion and									
depreciation									
Balances at beginning of year	1,713,893,490	399,670,764	1,382,485,759	37,091,904	40,719,915	42,357,120	136,141,426	_	3,752,360,378
Depletion and depreciation	326,504,042	77,901,734	85,286,880	4,558,617	452,985	6,810,778	12,708,015	_	514,223,051
Disposals	_	-	_	-	-	(830,835)	_	-	(830,835)
Balances at end of year	2,040,397,532	477,572,498	1,467,772,639	41,650,521	41,172,900	48,337,063	148,849,441	-	4,265,752,594
Accumulated impairment losses									
Balances at beginning of year	_	_	181,146,142	_	_	_	_	_	181,146,142
Impairment loss-net (Note 5)	_	_	(11,893,541)	-	-	_	_	_	(11,893,541)
Balances at end of year	_	_	169,252,601	_	_	_	_	_	169,252,601
Net book values	₽5,313,557,527	P1,502,116,976	₽763,828,915	₽345,393,378	₽1,375,092	P28,621,601	₽24,691,595	₽217,311,973	P8,196,897,057



					2021				
					Office				
		FCRS and	Wells, platforms	Land and	condominium		Office furniture		
		production wells	and other	land	units and	Transportation	and other	Construction in	
	Power plants	– geothermal	facilities	improvements	improvements	equipment	equipment	progress	Total
Cost									
									₽
Balances at beginning of year	₽7,238,918,109	P1,568,607,925	P2,228,718,206	₽296,650,208	£41,574,869	₽50,038,846	₽160,162,006	₽163,574,766	11,748,244,935
Additions	15,951,602	6,601,448	1,086,049	82,483,779	348,568	7,348,203	6,227,439	79,576,567	199,623,655
Change in ARO estimate (Note 18)	7,878,243	(19,603,928)	(7,453,085)	_	-	_	_		(19,178,770)
Disposal	_	(5,560,627)	_	_	(332,451)	(1,748,857)	(1,995,106)	(502,220)	(10,139,261)
Reclassifications	3,951,727	67,396,835		1,450,000	-	-	-	(72,798,562)	<u></u>
Balances at end of year	7,266,699,681	1,617,441,653	2,222,351,170	380,583,987	41,590,986	55,638,192	164,394,339	169,850,551	11,918,550,559
Accumulated depletion and									
depreciation									
Balances at beginning of year	1,406,756,653	330,420,820	1,305,972,395	31,910,941	40,839,701	39,530,569	123,543,684		3,278,974,763
Depletion and depreciation	307,136,837	74,810,571	76,513,364	5,180,963	212,665	4,166,317	14,514,271	_	482,534,988
Disposals	-	(5,560,627)	-	-	(332,451)	(1,339,766)	(1,916,529)	_	(9,149,373)
Balances at end of year	1,713,893,490	399,670,764	1,382,485,759	37,091,904	40,719,915	42,357,120	136,141,426	-	3,752,360,378
Accumulated impairment losses									
Balances at beginning of year	_	_	158,657,126	_	_	_	_	_	158,657,126
Impairment loss-net (Note 5)	_	_	22,489,016	_	_	_	_	_	22,489,016
Balances at end of year	_	_	181,146,142	_	_	_	_	_	181,146,142
Net book values	₽5,552,806,191	₽1,217,770,889	₽658,719,269	₽343,492,083	₽871,071	₽13,281,072	₽28,252,913	P169,850,551	₽7,985,044,039



Power plants represent MGI's geothermal power plant and PetroSolar's photovoltaic plant.

The MGI's construction of the 70/77 MVA Substation started in January 2020 and construction in progress account as of December 31, 2022 mainly includes civil structural, piping and mechanical works for M2, interconnection of MGPP to NGCP 69kV distribution line, design, facilities study and construction of 70/77 MVA MGI Substation related to MGPP-1&2 and Torishima engine driven pump.

Change in ARO estimate and transfers from advances to contractors, deferred oil exploration costs and development costs are considered as noncash investing activities.

Depletion and depreciation expense charged to profit or loss follow:

	2022	2021	2020
Cost of electricity sales (Note 22)	P418,160,625	₽399,787,122	₽394,231,789
Depletion	85,286,880	76,513,364	82,236,533
General and administrative			
expenses (Note 24)	10,775,546	6,234,502	11,814,866
	P514,223,051	£482,534,988	₽488,283,188

Depletion of wells, platforms and other facilities is presented as a separate item under cost of sales in the consolidated statements of comprehensive income.

As of December 31, 2022 and 2021, the participating interest of PERC in various service contracts areas are as follows:

Gabonese Oil Concessions	2.525%
SC 14-C2 – West Linapacan	4.137%

#### **Foreign Operations**

Gabon, West Africa

## **Background**

The Group holds approximately 2.53% participating interest in the Exploration and Production Sharing Contract ("EPSC") covering the Etame block in Gabon, West Africa (the "Etame Marin Permit"). The other parties in the consortium are Addax Petroleum Etame, Inc. (33.90%) and VAALCO Gabon (Etame), Inc. (63.58%) (the "Gabon Consortium"), are leaders in their respective areas of operation. VAALCO is the Consortium's operator, and is in charge of conducting the exploration and production activities in the Gabon contract area.

The EPSC is a contract with the Gabonese Government that gives the holder of the said EPSC exclusive rights and obligations to perform exploration, exploitation, and production activities and in the case of the consortium, within the Etame Marin Permit area.

In August 2021, the Consortium entered into a Bareboat Charter Agreement and Operating Agreement with World Carrier Offshore Services Corporation (World Carrier) to provide and operate a Floating Storage and Offloading (FSO) unit at the Etame Marin field for up to eight (8) years with additional option periods available upon the expiration of the current 20-year Floating Production, Storage and Offloading (FPSO) contract with BW Offshore in September 2022.



In December 2021, the consortium commenced a four-well drilling program in the Etame, Avouma and North Tchibala fields using the Borr Norve jack-up drilling rig, aimed to sustain field production to above 20,000 BOPD.

Etame-8H sidetrack was completed in February 2022. Avouma-3H sidetrack was completed in April 2022, South Tchibala-1HB sidetrack in July 2022, and North Tchibala-2H sidetrack in November 2022. Workovers were also conducted on Ebouri-2H, North Tchibala-1H and Southeast Etame-4H wells within 2022. This resulted in an increase in overall crude production of ~18,000-20,000 BOPD by the end of 2022.

Given the extended EPSC period, the Consortium is currently firming up the most feasible Integrated Field Development Plan (IFDP) to extract the remaining recoverable oil volumes until at least 2028 up to 2038 (final extension). This IFDP may include: 1) production from sour oil reserves, 2) outfield drilling opportunities, and 3) facility maintenance strategies.

#### Update on Production

Production was routed to the Petroleo Nautipa, the spread-moored (FPSO) vessel from the Etame, Avouma-Southeast Etame-North Tchibala and Ebouri platforms, and from the wells tied to the subsea Etame manifold. The produced oils were processed and exported from the FPSO, which had a storage capacity of one million barrels of oil (MMBO).

Throughout 2022, facility reconfiguration works were being completed in parallel for the hook-up and commissioning of the new FSO vessel Teli, which replaced the Petroleo Nautipa FPSO vessel in mid-October 2022. The FSO vessel is now operational and receiving crude from all Etame Marin platform wells. The two (2) old subsea wells – Etame-6H and Etame-7H – which were originally connected directly to the old Petroleo Nautipa FPSO, have been hooked-up to the FSO last December 30, 2022. Final punchlist items are currently being completed.

Crude production comes from four (4) oil fields (Etame, Avouma, Ebouri and North Tchibala).

In 2022, total crude production reached 5.94 MMBO. The Consortium managed 11 liftings, resulting in net crude export of 5.133 MMBO, with crude oil market prices ranging from US\$76 – US\$133 per barrel.

In 2021, total crude production reached 5.42 MMBO. The Consortium managed 11 liftings, resulting in net crude export of 5.867 MMBO, with crude oil market prices ranging from US\$ 50 – US\$85 per barrel.

In 2020, total crude production reached 6.57 MMBO. The Consortium managed 11 liftings, resulting in a net crude export of 6.02 MMBO, with crude oil market prices ranging from US\$ 17 – US\$66 per barrel.

Since the Gabon oilfield has been put on-line in 2002, a total of 130 MMBO have been extracted as of December 31, 2022 over the last 20 years.

As of December 31, 2022 and 2021, PetroEnergy has investments in Gabon, West Africa included in "Wells, platforms and other facilities" account under "Property, plant and equipment" amounting to ₱763.83 million and ₱596.47 million, respectively. With the increase in crude oil prices and recoverable oil reserves, reversal of impairment loss was recognized amounting to ₱74.14 million in 2022, and ₱121.59 million in 2021 (nil in 2020) [see Note 5].



#### **Philippine Operations**

#### SC 14-C2 – West Linapacan, Northwest Palawan

West Linapacan was discovered in the early 1990s. It produced oil from 1992 to 1996, peaking at 18,000 BOPD, before it was shut-in due to early water incursion.

The SC 14C2 Consortium, led by operator Philodrill Corp., negotiated with a potential farmee for the drilling of potential drilling targets, in exchange for a majority share and Operatorship of SC 14C2. This farm-in is subject to the approval of the Department of Energy (DOE).

While the consortium awaited the farmee's completion of the farm-in documentation, Philodrill continued to do in-house G&G work over at the West Linapacan area at the interim. For compliance, a "Transition Work Program and Budget, covering November 2020 to March 2021 was submitted to the DOE in November 2020 and was approved.

Throughout the second half of 2021 and 2022, the SC 14-C2 consortium proceeded with a third-party technical evaluation of the West Linapacan B field, to assess potential production opportunities. SC 14-C2 is due to expire in December 2025.

Due to the limited term remaining, the Group assessed the recoverability of the investment included in "Wells, platforms and other facilities" account under "Property, plant and equipment" and recorded impairment loss amounted to \$\mathbb{P}62.25\$ million and \$\mathbb{P}144.40\$ million in 2022 and 2021, respectively.

As of December 31, 2022 and 2021, PetroEnergy has investments in the West Linapacan Oilfield included in "Wells, platforms and other facilities" account under "Property, plant and equipment" amounts to nil and \$\mathbb{P}62.25\$ million, respectively.

#### Maibarara Geothermal Power Project

## Geothermal Renewable Energy Service Contract (GRESC) No. 2010-02-012

Following the DOE Philippine Energy Contracting Round for Geothermal in 2009, PERC signed the Service Contract for the Maibarara Geothermal Power Project (MGPP) on February 1, 2010. PERC then conducted pre-development activities in 2010 to 2011. In order to carry out the development and operations of the MGPP, PetroEnergy (through its subsidiary, PetroGreen) then created Maibarara Geothermal, Inc. (MGI) along with Trans-Asia Oil and Energy Development Corporation ("Trans-Asia", subsequently renamed as PHINMA Energy Corporation or "PHINMA", and now known as ACEN Corporation or "ACEN") and PNOC Renewable Corporation (PNOC RC), with 65%, 25%, and 10% equity ownerships, respectively.

In June 2019, ACEN, the energy platform of Ayala Corporation, completed the acquisition of PHINMA, including PHINMA's 25% share in MGI.

#### 20 MW Maibarara-1 Geothermal Power Plant (MGPP-1)

The DOE confirmed the commerciality of the 20-MW MGPP-1 in 2011, allowing MGI to proceed with the MGPP's development stage, involving 1) the drilling of two (2) wells to complete the steam production and reinjection well capacities, and 2) the construction of the steamfield and power plant facilities. The MGPP-1's 115kV Transmission Line system was successfully connected to the existing Manila Electric Company (MERALCO) line in September 2013. Upon completion of the reliability and performance testing, the MGPP-1 went on commercial operations on February 8, 2014. All electricity generated are sold to offtaker, ACEN, following the aforementioned acquisition of PHINMA by ACEN.



On February 08-27, 2021, the Maibarara-1 facility had a scheduled minor maintenance shutdown. Various maintenance activities for the unit's mechanical and electrical, and instrumentation facilities, as well as for the switchyard and transmission lines, were carried-out by MGI technical staff and private contractors

MGPP-1 underwent its second major preventive maintenance shutdowns (PMS) in February 2022; the first being conducted in 2016.

On the steamfield side, the two (2) production wells dedicated to MGPP-1 operations—Mai-6D and MB-12D—continued to behave consistently with dynamic but sustainable production.

MGPP-1 transmitted 134.48 GWh and 157.60 GWh of electricity in 2022 and 2021, respectively.

#### 12 MW Maibarara-2 Geothermal Power Plant (MGPP-2)

With the stable performance of the reservoir, MGI decided to pursue an expansion of the MGPP. There was at least 5 MW of excess steam supply from the MGPP-1 wells, and with the ~6 MW capacity of the new well, an expansion of 12 MW was decided and approved in 2015 (MGPP-2).

Major power plant components from Fuji Electric Co. Ltd. ("Fuji", the same supplier as the MGPP-1) were delivered and installed on site from March to April 2017. MGPP-2 was first synchronized to the grid on March 9, 2018, with the full 12 MW attained on March 18, 2018. Reliability tests were then conducted from March 18 to 27, 2018, during which the power plant was on full 12 MW operation.

The Energy Regulatory Commission (ERC) formally notified MGI of the approval of MGPP-2's Certificate of Compliance (COC) application on April 26, 2018. Subsequently, the MGPP-2 was accepted into the Wholesale Electricity Spot Market (WESM) on April 30, 2018 – pegging the MGPP-2's start of Commercial Operations on the same date. This operationally started the application of MGPP-2's Electricity Supply Agreement (ESA) with PHINMA, now ACEN, wherein all of MGPP-2's generated electricity are sold to ACEN.

Workover operations were conducted on production well MB-15D in June 2022. After which, new production well MB-18D was drilled in September 2022 and hooked-up in November 2022. To date, the field's total gross output is now being sustained at ~33 MW.

MGPP-2 transmitted 70.23 GWh and 93.80 GWh of electricity in 2022 and 2021, respectively.

Both the MGPP-1 and the MGPP-2 are registered with the Board of Investments and are enjoying the incentives under the Renewable Energy Act of 2008.

## Tarlac Solar Power Project (TSPP)

#### Solar Energy Service Contract (SESC) No. 2015-03-115

The SESC for the TSPP was awarded by the DOE on March 19, 2015. On June 17, 2015, PGEC and affiliate EEI Power Corporation ("EEIPC", 100% subsidiary of EEI Corporation), incorporated PetroSolar to undertake the development of the TSPP.

## 50 MWDC Tarlac Solar Power Project-1 (TSPP-1)

On June 22, 2015, PetroGreen and solar farm lot owner, Luisita Industrial Park Corporation (LIPCO), executed a Lease Agreement for the 55-hectare solar farm development. This was assigned to PetroSolar on September 15, 2015. As the LIPCO property is within the Central Technopark, which is under the jurisdiction of the Philippine Economic Zone Authority (PEZA), PetroSolar was able to register as an Ecozone Utilities Enterprise on July 28, 2015, entitling it to the incentives available to PEZA locators.



After only four (4) months of ground works, the TSPP-1 was completed by mid-January 2016 and was able to export power to the grid on January 27, 2016. The DOE eventually gave its Certificate of Endorsement (COE) – Feed-in-Tariff (FiT) for TSPP-1, with an official Commercial Operations Date on February 10, 2016. Subsequently, on April 6, 2016, PSC executed its Renewable Energy Payment Agreement (REPA) with the National Transmission Corporation (TransCo), assuring the TSPP-1's revenues from the FiT payment of 8.69/kWh from 2016 to 2036.

The total energy exported to the grid was 70.33 GWh and 73.47 GWh in 2022 and 2021, respectively.

#### 20 MWDC Tarlac Solar Power Project (TSPP-2)

On September 17, 2018, the BOI formally awarded to PetroSolar the latter's Certificate of Registration for the 20 MWDC TSPP-2. This approval entitles the TSPP-2 to enjoy duty-free importations, and a seven-year Income Tax Holiday (ITH), among others.

After the site construction works for the TSPP-2 were completed in March 2019 and its registration with the WESM was secured from the Independent Electricity Market Operator of the Philippines Inc. (IEMOP) on April 21, 2019, the TSPP-2 started exporting power to the grid on April 22, 2019 as part of its testing and commissioning activities. The ERC conducted its technical inspections for the TSPP-2 on May 31, 2019, as part of PetroSolar's Certificate of Compliance (COC) for TSPP-2.

On February 27, 2020 and March 18, 2020, the DOE formally issued to PSC the Certificate of Confirmation of Commerciality (COCOC) and the Certificate of Endorsement (COE) for TSPP-2, respectively. The COE is a prerequisite to the issuance of the Certificate of Compliance (COC) by the ERC. The COC will determine the official Commercial Operations Date (COD) for TSPP-2.

The ERC issued a Provisional Approval to Operate (PAO) to TSPP-2 on December 16, 2021, subject to PSC's compliance to 1) public offering requirement and 2) terms under PSC's Point-to-Point application, once approved. The said PAO is valid until December 15, 2022, and sets TSPP-2's WESM COD to January 25, 2022.

TSPP-2 exported 29.40 GWh and 30.48 GWh in 2022 and 2021, respectively.

#### Collateral to Secured Borrowings

MGI has mortgaged its property classified under property, plant and equipment consisting of real assets and chattel, with a total carrying value of \$\mathbb{P}4.64\$ billion as of December 31, 2022, as collateral in favor of Rizal Commercial Banking Corporation (RCBC) [the Lender], in relation to its two (2) loan facilities (see Note 18). The breakdown of the above value is as follows:

- Real Assets (consisting of land, buildings, land improvements, machinery and equipment) \$\mathbb{P}4.52\$ billion; and
- Chattel (consisting mainly of other machinery and equipment, inventory, furniture and fixtures) \$\mathbb{P}\$117.23 million.



## 12. **Deferred Oil Exploration Costs**

The movements in deferred oil exploration costs follow:

	2022	2021
Cost		_
Balances at beginning of year	<b>£</b> 418,786,296	₽530,976,224
Additions	196,670,258	47,107,706
Write-off / relinquishment (Note 5)	_	(159,297,634)
Balances at end of year	615,456,554	418,786,296
Accumulated impairment losses		_
Balances at beginning of year	302,979,372	320,442,728
Impairment loss (reversal) (Note 5)	594,171	(17,463,356)
Balances at end of year	303,573,543	302,979,372
	P311,883,011	₽115,806,924

Details of deferred oil exploration costs as of December 31 follow:

	2022	2021
Cost		
Gabonese Oil Concessions (Note 11)	P547,199,509	₽387,776,223
SC. No. 75 – Offshore Northwest Palawan	65,175,859	28,381,074
SC. No. 14 – C2 (West Linapacan) -		
Northwest Palawan (Note 11)	3,081,186	2,628,999
	615,456,554	418,786,296
Accumulated impairment losses		
Gabonese Oil Concessions (Note 11)	300,492,357	300,492,357
SC. No. 14 – C2 (West Linapacan) –		
Northwest Palawan (Note 11)	3,081,186	2,487,015
	303,573,543	302,979,372
	P311,883,011	₽115,806,924

#### **Philippine Oil Operations – Development Phase**

Under the SCs entered into with the DOE covering certain petroleum contract areas in various locations in the Philippines, the participating oil companies (collectively known as "Contractors") are obliged to provide, at their sole risk, the services, technology and financing necessary in the performance of their obligations under these contracts. The Contractors are also obliged to spend specified amounts indicated in the contract in direct proportion to their work obligations.

However, if the Contractors fail to comply with their work obligations, they shall pay to the government the amount they should have spent, but did not, in direct proportion to their work obligations. The participating companies have Operating Agreements among themselves which govern their rights and obligations under these contracts.

The full recovery of these deferred costs is dependent upon the discovery of oil in commercial quantities from any of the petroleum concessions and the success of future development thereof.

As of December 31, 2022 and 2021, the remaining participating interest of the Parent Company in Petroleum SC areas is SC 75 – Offshore Northwest Palawan wherein the Parent Company has 15% interest.



## SC 75 - Offshore Northwest Palawan

Service Contract 75 (SC 75) was signed on December 27, 2013 with partners PXP Energy Corporation (PXP energy) [50%] and PNOC-Exploration Corporation (35%). The block covers the West Philippine Sea with an area of 616,000 hectares.

On October 14, 2020, the DOE issued a formal notice to the SC 75 consortium, lifting the Force Majeure imposed since September 2015. Through this letter, the consortium was notified to resume its Work Program commitments under SC 75, including the committed ~1,000 sq.km 3D seismic survey over the identified leads in SC 75.

On January 6, 2022, the SC 75 consortium officially engaged Shearwater Geoservices Ltd. For the ~1,100 sq.km 3D seismic survey over SC 75 using the M/V Geo Coral seismic vessel. However, the programmed 3D seismic acquisition campaign was suspended on April 6, 2022 after Operator PXP Energy received a written directive from the DOE to put all exploration activities on hold until the Security, Justice and Peace Coordinating Cluster (SJPCC) issues the necessary clearance to proceed. On April 11, 2022, PXP declared a Force Majeure event over the suspended seismic survey.

The SC 75 consortium is awaiting further instructions from the DOE, while all contracted vessels and personnel for the seismic survey have since demobilized from the SC 75 area.

#### SC 6A – Octon-Malajon Block

This is one of the first exploration areas in offshore Palawan. It includes about 165,000 hectares of relatively shallow water areas where a string of wells has found non-commercial oil accumulations in varied reservoir horizons. DOE granted in June 2009 the final 15-year extension of the SC-6A service contract.

In 2019, consortium operator Philodrill completed seismic interpretation and mapping works for the northern portion of the Octon-Malajon block, using recent and old SC 6A seismic data and subsurface data from the adjacent Galoc

In 2020, Philodrill engaged Dubai-based consultants LMKR to conduct Quantitative Interpretation (QI) works to determine possible drilling opportunities in the northern portion of the block (Malajon field); the results of which were provided to the consortium in January 2021.

In March 31, 2021, Philodrill gave notice to the DOE that the Joint Venture has elected not to enter the 12<sup>th</sup> year of the final 15-year term of SC 61 and consequently surrender the Service Contract. The limited term remaining in the SC 6-A until its expiry in February 2024 exacerbated by the Covid-19 situation, greatly hampered the timely execution of the programs that the Joint Venture envisage undertaking to pursue appraisal programs and potential development opportunities in the area. Following the above, as of December 31, 2021, the Group has written-off the \$\text{P159.298}\$ million deferred cost.

The DOE formally approved the relinquishment of SC 6-A on September 5, 2022.

PERC held a 16.667% participating interest in SC 6-A.



#### 13. Investments in Joint Venture

#### **PetroWind Energy Inc.**

The investment in joint venture mainly includes PetroGreen's 40% interest in PetroWind or PWEI, a company incorporated in the Philippines. The primary purpose of PetroWind is to carry on the general business of generating, transmitting and/or distributing power derived from renewable energy sources.

The movements in the carrying value of Investment in PetroWind as of December 31 follow:

	2022	2021
Balance at beginning of year	P1,734,947,347	₽1,635,213,444
Share in net income of a joint venture	81,512,921	100,127,158
Additional investment during the year	59,041,563	_
Share in other comprehensive income (loss)	761,152	(393,255)
Balance at end of year	P1,876,262,983	₽1,734,947,347

The cost of the investment in PetroWind amounted to \$\mathbb{P}632.12\$ million and \$\mathbb{P}573.08\$ million as of December 31, 2022 and 2021, respectively.

The carrying value of the investment in PetroWind is equivalent to the Group's 40% share in PetroWind's equity, plus the fair value adjustment of \$\mathbb{P}764.49\$ million recognized when the Group lost control over PetroWind in 2014.

Selected financial information of PetroWind as of December 31 follows:

	2022	2021
Current assets	<b>P734,099,328</b>	₽593,725,081
Noncurrent assets	3,642,274,467	3,650,831,936
Current liabilities	(340,675,980)	(320,971,396)
Noncurrent liabilities	(1,321,010,473)	(1,562,187,361)
Equity	<b>P</b> 2,714,687,342	₽2,361,398,260

Summary of statements of comprehensive income of PetroWind for the years ended December 31 follows:

	2022	2021	2020
Revenue (electricity sales and other			
income)	<b>P735,294,265</b>	₽771,620,028	₽814,551,799
Cost and expenses	(518,807,350)	(523,143,700)	(537,899,312)
Income before tax	216,486,915	248,476,328	276,652,487
Tax benefit (provision)	(12,704,614)	1,841,567	1,513,469
Net income	203,782,301	250,317,895	₽278,165,956
Group's share in net income	<b>P</b> 81,512,921	₽100,127,158	₽111,266,383
			_
Other comprehensive income (loss)	₽1,902,881	( <del>P</del> 983,137)	₽536,894
Group's share other comprehensive			
income (loss)	<b>P761,152</b>	( <del>P</del> 393,255)	₽214,758



#### *Nabas Wind Power Project (NWPP)*

Wind Energy Service Contract (WESC) No. 2009-09-002

The service contract for the Nabas Wind Power Project (NWPP) covers 2,000 hectares of public and private lands in rolling terrain located near the northwestern tip of Panay Island. It lies about 6 km southeast of Caticlan, and electricity-deficient Panay and Boracay islands are natural markets of future power from NWPP.

It was decided that the NWPP will be constructed in two phases: Phase 1 for the existing 36 MW NWPP-1, consisting of 18 Wind Turbine Generators (WTG); while Phase 2 will be a 14 MW development that will have seven (7) WTGs (NWPP-2).

On May 26, 2013, the DOE issued the Confirmation of Commerciality for the 36 MW NWPP-1, making it the third WESC to be declared commercially feasible. Construction of NWPP-1 started in December 2013 and was completed in the first half of 2015.

On June 16, 2015, the DOE released the COE for FIT Eligibility (COE-FIT), endorsing the official start of commercial operation to be June 10, 2015. On August 17, 2015, the ERC approved PWEI's COC for NWPP-1. This confirms the commercial operations date of the wind farm to be June 10, 2015.

The annual total energy exported to the grid were 80.80 GWh, 91.31 GWh and 80.45 GWh in 2022, 2021, and 2020, respectively.

On May 13, 2020, the DOE formally awarded to PetroWind the Certificate of Confirmation of Commerciality (COCOC) for the planned 14-MW Nabas-2 Wind Power Project (NWPP-2). This signifies that NWPP-2 has been approved for construction as being commercially feasible.

In February 17, 2021, the DENR-EMB Region 6 issued the amended Environmental Compliance Certificate (ECC) to PetroWind for NWPP-2, while the Forest Land Use Agreement (FLAg) has been signed by the DENR Central Office in January 4, 2022.

On June 24, 2022, PWEI's NWPP-2 was formally announced as the winning bidder for the 20-MW Visayas wind allocation of the DOE's Green Energy Auction Program (GEAP), for a 20-year offtake term. On September 28, 2022, the DOE issued to PWEI its Certificate of Award for the GEAP wind allocation.

PWEI awarded to VESTAS the WTG Supply, Supervision, and Services Agreements on December 13, 2022 and VESTAS is set to deliver the six (6) NWPP-2 WTGs by the last week of July 2023. On the other hand, PWEI also awarded and issued the Notice to Proceed (NTP) to EEI Corporation for the contract on the Main Balance of Plant (BoP) for the Civil, Electrical (Substation and Switching Station, and Electrical Feeder Lines), including WTG Electro-Mechanical Works installation. Further, the Special Agreement for Protected Areas (SAPA) was signed by DENR in January 2023. It is the tenurial instrument that gives authority to PWEI to develop NWPP-2 in the approved area for at least 25 years.

#### **BuhaWind Energy**

In 2022, the Company made investments totalling \$\mathbb{P}1.26\$ million in three newly incorporated special purpose vehicles namely: BuhaWind Energy Northern Luzon Corporation, BuhaWind Energy Northern Mindoro Corporation and BuhaWind Energy East Panay Corporation.



In 2021, PGEC secured three (3) new Wind Energy Service Contracts (WESC) from the DOE covering three (3) offshore wind blocks, namely 1) Northern Luzon Offshore Wind Power Project (located offshore Ilocos Norte) with WESC No. 2021-05-156, 2) Northern Mindoro Offshore Wind Power Project (located offshore Occidental Mindoro) with WESC No. 2021-06-160, and 3) Easy Panay Offshore Wind Power Project (located offshore Iloilo) with WESC No. 2021-10-183. These projects will be developed by PGEC alongside Danish energy firm Copenhagen Energy A/S (CE) through these entities that were incorporated in November 2022.

On December 28, 2021, the DOE issued to PGEC its formal endorsements for NGCP's conduct of the System Impact Studies (SIS) for the three (3) offshore wind blocks. The early issuance will help both DOE and NGCP to plan their grid improvements to accommodate large-scale capacities from these offshore wind projects. PGEC also secured DOE Endorsement to Local Government Units / National Government Agencies for the Northern Luzon project in January 2022.

Throughout 2022, PGEC and CE proceeded with several feasibility studies for the three (3) offshore wind blocks, namely 1) desktop wind and met-ocean resource studies, 2) power market study, and 3) desktop site characterization studies in preparation for detailed geophysical and geotechnical studies.

Specifically for the Northern Luzon block, PGEC and CE commenced with additional pre-development studies, namely 1) initial environmental pre-scoping study, 2) SIS application with NGCP, and 3) initial discussions with contractors for on-site wind measurement campaign.

As of December 31, 2022, these entities are still in the organization stage and have not yet started its operations.

## 14. Leases

The Group entered into lease contracts for office spaces and land used as geothermal field and photovoltaic (PV) solar power facility. The office space lease agreements are for a period of two (2) years and are renewable by mutual agreement of both parties.

The land lease agreement (LLA) with NPC and PSALM for the geothermal field in Sto. Tomas, Batangas has a lease term of twenty-five (25) years, extendable for another 25 years upon mutual agreement of both parties.

The two lease agreements with Luisita Industrial Park Corporation (LIPCO) for land used for the photovoltaic solar power facility in Ta rlac is for a period of 25 years, renewable by mutual agreement of both parties, generally under the same terms and conditions, with escalation clause of 3% every 2 years.

The Group's obligations under these leases are secured by the lessor's title to the leased assets. The Group is restricted from assigning and subleasing the leased assets.

The Group applies the 'short-term lease' and 'lease of low-value assets' recognition exemptions for all other leases, including leases of vehicles and parking slots.



The rollforward analyses of right-of-use assets follow:

		2022	
	Land	Office Spaces	Total
Cost		•	
Beginning balance	<b>₽</b> 420,180,224	<b>₽9,736,694</b>	<b>£</b> 429,916,918
Additions		3,011,994	3,011,994
Ending balance	420,180,224	12,748,688	432,928,912
Accumulated depreciation	,	,	,
Beginning balance	60,342,680	6,328,880	66,671,560
Depreciation (Notes 21 and 23)	20,144,766	3,497,931	23,642,697
Ending balance	80,487,446	9,826,811	90,314,257
Net Book Value	P339,692,778	₽2,921,877	P342,614,655
		2021	
	Land	Office Spaces	Total
Cost		•	
Beginning balance	₽420,180,224	₽9,722,246	₽429,902,470
Additions	_	3,861,186	3,861,186
Retirement	_	(3,846,738)	(3,846,738)
Ending balance	420,180,224	9,736,694	429,916,918
Accumulated depreciation			
Beginning balance	40,197,914	6,672,431	46,870,345
Depreciation (Notes 21 and 23)	20,144,766	3,503,187	23,647,953
Retirement	_	(3,846,738)	(3,846,738)
Ending balance	60,342,680	6,328,880	66,671,560
Net Book Value	₽359,837,544	₽3,407,814	₽363,245,358

The depreciation of the right-of-use of the lands in Tarlac and Batangas are presented as part of "Cost of electricity sales" while the depreciation of the right-of-use of office spaces are presented as part of "General and administrative expenses" in the consolidated statement of comprehensive income.

No lease liability was recognized for leases of land that have been prepaid. The rollforward analyses of lease liabilities follow:

	2022	2021
Beginning balance	P332,828,866	₽335,451,103
Payments	(37,490,050)	(37,300,137)
Interest expense	30,443,530	30,816,714
Additions	3,011,994	3,861,186
Ending balance	328,794,340	332,828,866
Less current portion	22,734,502	6,813,561
Noncurrent portion	P306,059,838	₽326,015,305

The following are the amounts recognized in the consolidated statements of comprehensive income:

	2022	2021	2020
Interest expense on lease liabilities	P30,443,530	₽30,816,714	₽31,058,783
Depreciation expense of right-of-use assets	23,642,697	23,647,953	23,521,789
Rent expense – short-term leases	1,230,951	5,587,145	5,082,037
Rent expense – low-value assets	868,617	1,040,893	184,500
	P56,185,795	₽61,092,705	₽59,847,109



Shown below is the maturity analysis of the undiscounted lease payments as of December 31:

	2022	2021
Within one year	P34,737,976	₽35,854,570
After one year but not more than five years	142,460,919	140,721,525
More than five years but less than 10 years	511,293,446	547,770,816
	P688,492,341	₽724,346,911

#### 15. **Investment Properties**

As of December 31, 2022 and 2021, this account consists of land and parking lot space (located in Tektite) with cost amounting to \$\mathbb{P}1.61\$ million.

The fair value of the investment properties of the Group is between P1 million to P1.70 million as of December 31, 2022 and 2021. The Group determined the fair values of the Group's investment properties on the basis of recent sales of similar properties in the same areas as the investment properties and taking into account the economic conditions prevailing at the time the valuations were made.

As of December 31, 2022 and 2021, the fair value of the investment properties is classified under the Level 3 category.

Except for insignificant amounts of real property taxes on the investment properties, no other expenses were incurred, and no income was earned in relation to the investment properties in 2022, 2021 and 2020.

## 16. Other Noncurrent Assets

	2022	2021
Input VAT	P148,710,625	₽144,308,592
Intangible assets	140,262,493	152,727,719
Deferred development costs	74,115,084	19,337,621
Advances to contractors	45,777,526	_
Restricted cash	31,451,424	44,183,568
Others	25,956,475	18,709,341
	466,273,627	379,266,841
Less allowance for probable losses (Note 24)	10,390,845	10,390,845
	P455,882,782	₽368,875,996

Provision for probable losses on input VAT amounted to nil in 2022, \$\mathbb{P}3.76\$ million in 2021 and \$\mathbb{P}4.97\$ million in 2020. In 2022, the Group directly written-off input VAT amounting to \$\mathbb{P}6.11\$ million (Note 24).

#### Input VAT

Input VAT represents VAT passed on from purchases of goods and services that can be claimed against any future liability to the BIR for output VAT from sale of goods and services.



Input VAT also includes outstanding input VAT claims that were applied by MGI for refund with the BIR. As of December 31, 2022 and 2021, the outstanding input VAT claims which are still pending with the CTA and SC amounted to \$\mathbb{P}\$123.74 million and \$\mathbb{P}\$126.96 million, respectively.

#### Intangible assets

Intangible assets pertain to land rights, which refers to grant of easement of right of way entered by PetroSolar to construct, operate, maintain, repair, replace and remove poles, wire, cables, apparatus, and equipment and such other apparatus and structures needed for the transmission line. This also includes production license and software for accounting and for geological interpretation of Gabon Etame oil fields.

	2022			
		Production	Software and	
	Land Rights	License	Others	Total
Cost:				
Balances at beginning of year	£152,249,710	P45,074,178	<b>P44,346,200</b>	<b>P241,670,088</b>
Additions	_	_	747,425	747,425
Balances at end of year	152,249,710	45,074,178	45,093,625	242,417,513
Accumulated Amortization:				
Balances at beginning of year	36,032,432	13,868,979	39,040,958	88,942,369
Amortization	6,089,989	4,622,993	2,499,669	13,212,651
Balances at end of year	42,122,421	18,491,972	41,540,627	102,155,020
Net Book Values	P110,127,289	P26,582,206	P3,552,998	P140,262,493

	2021			
		Production	Software and	
	Land Rights	License	Others	Total
Cost:				_
Balances at beginning of year	₽152,249,710	₽45,074,178	₽42,929,367	₽240,253,255
Additions	_	_	1,416,833	1,416,833
Balances at end of year	152,249,710	45,074,178	44,346,200	241,670,088
Accumulated Amortization:				_
Balances at beginning of year	29,942,443	9,245,986	35,088,664	74,277,093
Amortization	6,089,989	4,622,993	3,952,294	14,665,276
Balances at end of year	36,032,432	13,868,979	39,040,958	88,942,369
Net Book Values	₽116,217,278	₽31,205,199	₽5,305,242	₽152,727,719

Amortization expense charged to profit or loss follows:

2022	2021	2020
<b>P</b> 8,062,199	<b>₽</b> 7,886,613	₽8,060,685
527,459	2,155,670	4,634,776
4,622,993	4,622,993	4,622,993
P 13,212,651	₽14,665,276	₽17,318,454
	P8,062,199 527,459 4,622,993	<b>₽8,062,199</b>

#### Advances to contractors

Advances to contractors pertain to the downpayments to various contractors for the purchase of materials and equipment.



#### Restricted cash

This pertains to the Parent Company's share in the non-current portion of escrow fund for the abandonment of the Etame Marine Permit.

#### Deferred development costs

These pertains to costs incurred in the exploration, development, production and expansion of renewable energy projects.

	2022	2021
Balances at beginning of year	₽19,337,621	₽3,855,595
Additions	52,769,183	15,482,026
Write-offs	2,008,280	_
Balances at end of year	<b>₽74,115,084</b>	₽19,337,621

#### Others

Other noncurrent assets pertain to noncurrent portion of prepaid insurance, security deposits, advances to contractors and lot owners and balance of MERALCO account billing deposits.

## 17. Accounts Payable and Accrued Expenses

	2022	2021
Accounts payable	P263,327,290	₽88,644,203
Accrued expenses		
Utilities	167,881,381	166,352,071
Interest (Note 18)	32,622,802	41,463,079
Sick/vacation leaves	19,048,554	16,221,709
Profit share	15,611,876	10,020,088
Professional fees	14,511,222	7,696,128
Due to related party (Note 26)	565,760	1,624,243
Others	6,969,784	28,051,531
Withholding taxes and other tax payables	27,387,054	8,654,111
Due to NRDC	2,269,737	2,269,737
Others	1,267,746	4,054,390
	P551,463,206	₽375,051,290

Accounts payable mainly consists of payable to suppliers and contractors that are currently involved in the development, construction and operations of energy projects. Accounts payable also includes unclaimed checks pertaining to dividends payable amounting to \$\text{P10.96}\$ million and \$\text{P10.66}\$ million as of December 31, 2022 and 2021, respectively (see Note 30).

The Group's accounts payable and accrued expenses are due within one year.



## 18. Loans Payable

The Group's loans payable as of December 31 follow:

	2022	2021
Principal, balance at beginning of year	P4,083,296,429	₽4,768,970,779
Add availments during the year	561,000,000	268,500,000
Less principal payments during the year	1,155,920,789	954,174,350
Principal, balance at end of year	3,488,375,640	4,083,296,429
Less unamortized deferred financing cost	10,446,588	20,771,233
	3,477,929,052	4,062,525,196
Less current portion – net of unamortized deferred		
financing cost	947,144,643	827,882,504
Noncurrent portion	P2,530,784,409	₽3,234,642,692

#### PetroEnergy's short-term loans payable

PetroEnergy entered into unsecured loan agreements to finance its investments in Renewable Energy Projects.

Omnibus Credit Line Agreement (OCLA) with the Development Bank of the Philippines (DBP)

On April 27, 2015, the Parent Company entered into an OCLA with DBP which provides a credit facility in the principal amount not exceeding ₱420.00 million. Effective January 19, 2021, the credit facility was decreased to ₱300.00 million. Loans payable to DBP are as follows:

## As of December 31, 2022:

- \$\mathbb{P}63\$ million with interest rate of 5.8% and maturity on January 10, 2023
- P108 million with interest rate of 5.5% and maturity on January 26, 2023
- \$\mathbb{P}80\$ million with interest rate of 5.8% and maturity on June 23, 2023

## As of December 31, 2021:

• P70 million with interest rate of 5.25% and maturity on May 6, 2022.

## Short-term Loan with Rizal Commercial Banking Corporation (RCBC)

In 2020, the Parent Company obtained a clean loan from RCBC amounting to ₱150.00 million with interest rate of 4.5% and maturity on November 15, 2021.

On November 15, 2021, PetroEnergy obtained a loan from RCBC amounting to £120.00 million with interest of 4.5% and maturity on May 4, 2022.

As of December 31, 2022, the Company has already paid the outstanding short-term loan from RCBC.

Interest expense related to these loans amounted to ₱9.68 million, ₱11.98 million and ₱17.02 million in 2022, 2021 and 2020, respectively. Accrued interest payable amounted to ₱0.56 million and ₱1.21 million as of December 31, 2022 and 2021, respectively (see Note 16).

#### PetroGreen's long-term loans payable

## Credit Line Facility with Chinabank

On November 17, 2015, PetroGreen entered into a 5-year credit line facility with Chinabank amounting to \$\mathbb{P}500.00\$ million, subject to repricing on the third anniversary. On the same date, \$\mathbb{P}400.00\$ million out of the total loan facility were drawn by PetroGreen. The loan has an annual interest rate of 5.24% and has no collateral.



The loan is payable every 17<sup>th</sup> of May and November beginning on May 2017. The agreement further specifies that 96.50% of the aggregate principal amount shall be paid on the due date of the loan.

On November 29, 2016, PetroGreen has drawn an additional \$\mathbb{P}30.00\$ million out of the total loan facility. The additional loan from Chinabank has an annual interest rate of 5.33%.

On November 17, 2018, the P400.00 million and P30.00 million long-term loans payable with interest rate of 5.24% and 5.33%, respectively, were repriced to 8.28% and 8.47%.

In 2019, PetroGreen negotiated for the reduction in the interest rates of the aforementioned loans from 8.28% and 8.47% to 7.14% for both loans. The reduced interest rate was approved by the bank and made effective starting September 19, 2019. This amendment did not result to an extinguishment of the loan.

On November 17, 2020, PetroGreen fully paid the outstanding loans from ChinaBank.

## Long-term loan with RCBC

On November 16, 2020, PetroGreen obtained a new long-term unsecured loan with RCBC amounting to \$\mathbb{P}400.00\$ million. The loan bears interest at a fixed rate of 4.74% payable semi-annually. The principal amount is payable in five equal annual installments starting November 11, 2021.

As of December 31, 2022 and 2021, the outstanding balance of these loans, net of unamortized deferred financing costs, amounted to 239.16 million and 318.61 million, respectively.

Interest expense of PetroGreen related to these loans amounted to ₱16.24 million, ₱20.40 million and, ₱31.8 million in 2022, 2021 and 2020, respectively. Accrued interest payable amounted to ₱1.27 million and ₱1.70 million as of December 31, 2022 and 2021, respectively (see Note 14).

#### MGI's long-term loans payable

#### Project Loan Facility Agreements with RCBC

On May 19, 2016, MGI, together with PetroGreen, PHINMA and PNOC RC executed the Project Loan Facility Agreement with RCBC for a P1,400.00 million project loan to finance the design, development and construction of MGPP-2 or M2.

On September 5, 2016, MGI, together with PetroGreen, PHINMA and PNOC RC executed another Project Loan Facility Agreement with RCBC for a \$\mathbb{P}2,100.00\$ million project loan to finance the design, development and construction of MGPP-1 or M1. This was done to consolidate the outstanding principal of the term loan under the 2011 OLSA with RCBC and BPI, incidental costs, general corporate expenditures and working capital requirement.

#### a. MGPP-1 or M1 new Loan

The new MGPP-1 or M1 loan amounting to \$\text{P2}\$,100.00 million has a term of ten (10) years from the drawdown date of October 10, 2016. Interest and principal are payable semi-annually. Interest payment started on October 12, 2016, while the twenty (20) semi-annual principal payments started on April 12, 2017.

Interest rate is fixed for the first five (5) years from drawdown date, based on the sum of the prevailing 5-year fixed benchmark rate on the pricing date and the margin of 1.75% (the "Initial Interest Rate"). On the repricing date, the interest for the remaining five (5)-year term of the loan will be the higher of (i) the sum of then prevailing 5-year fixed benchmark rate plus the margin of 1.75%, or (ii) the initial interest rate.



As of December 31, 2022 and 2021, the outstanding balance of this loan amounted to \$\mathbb{P}1,034.90\$ million and \$\mathbb{P}1,226.17\$ million, respectively. Interest expense recognized from the new M1 Loan amounted to \$\mathbb{P}71.52\$ million, \$\mathbb{P}82.86\$ million, \$\mathbb{P}94.05\$ million in 2022, 2021 and 2020, respectively.

## b. MGPP-2 or M2 Expansion Loan

The MGPP-2 or M2 Expansion Loan amounting to \$\mathbb{P}\$1,400.00 million has a term of twelve (12) years including thirty-six (36) months grace period from initial drawdown date of June 2, 2016. Interest and principal are payable semi-annually. Interest payment started on October 12, 2016, while the eighteen (18) semi-annual principal payments started on October 12, 2019.

Interest rate is fixed for the first seven (7) years from the initial drawdown date based on the sum of the prevailing 7-year fixed benchmark rate on the pricing date and the applicable margin of (1) 2.25% per annum prior to commercial operations date, or (2) 1.75% per annum from and after the Commercial Operations Date (the "Initial Interest Rate"). For subsequent drawdowns, interest rate will be the three (3) –day simple average interpolated rate based on the remaining tenor and computed using the straight-line method. On the repricing date, the interest for the remaining five (5)-year term of the loan will be the higher of (i) the sum of the then prevailing 5-Year fixed benchmark rate plus the applicable margin, or (ii) the weighted average interest rate during the first seven (7) years of the loan.

As of December 31, 2022 and 2021, the outstanding balance of this loan amounted to \$\mathbb{P}943.84\$ million and \$\mathbb{P}1,097.14\$ million respectively. Interest expense amounted to \$\mathbb{P}75.00\$ million, \$\mathbb{P}83.46\$ million and \$\mathbb{P}92.71\$ million in 2022, 2021 and 2020 respectively.

Accrued interest payable of MGI's loans amounted to \$\mathbb{P}22.89\$ million and \$\mathbb{P}31.66\$ million and as of December 31, 2022 and 2021, respectively (see Note 16).

The loan covenants covering the outstanding debt of MGI include, among others, the following conditions: maintenance at all times of Debt-to-Equity (DE) Ratio of not greater than 70:30, Default Debt Service Coverage Ratio (DSCR) of at least 1.10x both until full payment of the Loans, and Dividend DSCR of at least 1.20x. MGI is also required to transfer in the DSPA equivalent to one-sixth (1/6) of the amount sufficient to pay for the forthcoming debt service scheduled in April and October of every year until the loan is fully paid off (see Note 9). As of December 31, 2022 and 2021, MGI has been compliant with the above conditions.

## PetroSolar's long-term loans payable

On November 12, 2015, the PetroSolar, together with PetroGreen and EEIPC, as third party mortgagors and pledgors, entered into a \$\text{P2},600.00\$ million OLSA with PNB and DBP specifically to partially finance the design, development, procurement, construction, operation and maintenance of its TSPP.

PetroSolar shall fully pay the loan for the pro-rata account of each lender within twelve (12) years from and after the date of the initial drawdown. Interest and principal are payable semi-annually. Interest payment started on May 27, 2016, while the twenty-two (22) semi-annual principal payments started on November 27, 2016.

The rate of the interest applicable to the facility or the relevant part thereof for each interest period shall be fixed for the first seven periods (7) from the initial drawdown date (the Initial Interest Rate). Prior to the FIT entitlement and collection of FIT revenues of the borrower, the rate shall be the higher of: (i) the aggregate of the seven (7) year PDST-R2 and the initial credit spread of 2.25%, or (ii) the minimum interest rate of 5.75%. Upon FIT entitlement of at least 40MW and collection of FIT revenues by the borrower equivalent to an aggregate of at least \$\mathbb{P}473.00\$ million within a period not exceeding twelve (12) consecutive months, the rate shall be the higher of (i) the weighted average interest rate in



previous drawdowns less the step down credit spread of 0.25%, or (ii) minimum interest rate, and which interest rate shall be applied beginning the following month immediately succeeding the month wherein the aforesaid FIT entitlement and FIT revenue collection thresholds were satisfied. PetroSolar met the criteria for FIT entitlement and aggregate collection of at least \$\mathbb{P}473\$ million within 12 months which resulted to a lower interest rate effective July 2017. The applicable interest rate as of December 31, 2022 and 2021 is equal to 9.12% and 6.71%, respectively.

The loan covenants covering the outstanding debt of PetroSolar include, among others, maintenance of debt-to-equity ratio of 75:25 and establishment of DSPA required balance (see Note 7). As of December 31, 2022 and 2021, PetroSolar is in compliance with the said loan covenants.

As of December 31, 2022 and 2021, the outstanding balance of this loan amounted to ₱1,007.42 million and ₱1,228.64 million, respectively.

Interest expense of PetroSolar related to the loans amounted to ₱89.81 million, ₱104.23 million and ₱120.94 million in 2022, 2021 and 2020, respectively. Accrued interest payable amounted to ₱7.89 million and ₱6.90 million as of December 31, 2022 and 2021, respectively (see Note 16).

PetroSolar mortgaged all of its property and equipment related to TSPP-1 as collateral in connection with the loan (see Note 11).

#### Deferred financing costs

Deferred financing costs are incidental costs incurred in obtaining the loan which includes documentary stamp tax, transfer tax, chattel mortgage, real estate mortgage, professional fees, arranger's fee and other costs directly attributable in obtaining the loan. The balance of unamortized deferred financing costs is presented as a deduction from the loans payable account and is amortized over the term of the loan using the effective interest rate method.

Details of the Groups' unamortized deferred financing costs follow:

	2022	2021
Balance at beginning of year	<b>P</b> 20,771,233	£40,766,823
Less amortization during the year	(10,324,645)	(19,995,590)
Balance at end of year	P10,446,588	₽20,771,233

### 19. Asset Retirement Obligation

The Group has recognized its share in the abandonment costs associated with the Etame, Avouma and Ebouri oilfields located in Gabon, West Africa, geothermal field located in Sto. Tomas Batangas, and photovoltaic (PV) solar power facility in Tarlac.

Movements in this account follow:

	2022	2021
Balance at beginning of year	P92,810,843	₽109,159,679
Additions	921,276	_
Change in estimates (Note 11)	(37,729,203)	(23,533,406)
Accretion expense	3,622,334	3,478,294
Foreign exchange adjustment	6,605,080	3,706,276
Balance at end of year	P66,230,330	₽92,810,843



Discount rates ranging from 7.13% to 7.16% as of December 31, 2022 and 4.59% to 5.05% as of December 31, 2021 were used in estimating the provisions (see Note 5).

## 20. Equity

Under the existing laws of the Republic of the Philippines, at least 60% of the Parent Company's issued capital stock should be owned by citizens of the Philippines for the Parent Company to own and hold any mining, petroleum or renewable energy contract area. As of December 31, 2022, the total issued and subscribed capital stock of the Parent Company is 99.77% Filipino and 23% non-Filipino as compared to 99.83% Filipino and 0.17% non-Filipino as of December 31, 2021.

As of December 31, 2022 and 2021, paid-up capital consists of:

Capital stock – ₱1 par value
Authorized – 700,000,000 shares
Issued and outstanding
Additional paid-in capital

P568,711,842 2,156,679,049

₽2,725,390,891

The Group's track record of capital stock follows:

	Number of shares registered	Issue/offer price	Date of SEC approval	Number of holders as of year-end
Listing by way of introduction -				
August 11, 2004	84,253,606	₽3/share	August 4, 2004	
Add (deduct):				
25% stock dividend	21,063,402	₽1/share	September 6, 2005	
30% stock dividend	31,595,102	₽1/share	September 8, 2006	
1:1 stock rights offering	136,912,110	₽5/share	May 26, 2010	
December 31, 2010	273,824,220			2,149
Deduct: Movement	_			(26)
December 31, 2011	273,824,220			2,123
Deduct: Movement	_			(10)
December 31, 2012	273,824,220			2,113
Deduct: Movement	_			(41)
December 31, 2013	273,824,220			2,072
Deduct: Movement				(29)
December 31, 2014	273,824,220			2,043
Add (Deduct):				
2:1 stock rights offering	136,912,110	₽4.38/share	June 3, 2015	(15)
December 31, 2015	410,736,330			2,028
Deduct: Movement	_			(1)
December 31, 2016	410,736,330			2,027
Deduct: Movement	_			(15)
December 31, 2017	410,736,330			2,012
Add (Deduct):				
1.2:6 stock rights offering	157,975,512	₽4.8/share	January 8, 2018	(8)
December 31,2018	568,711,842			2004
Deduct: Movement	_			(5)
December 31,2019	568,711,842			1,999
Deduct: Movement	_			(1)
December 31,2020	568,711,842			1,998
Deduct: Movement	-			(5)
December 31,2021	568,711,842			1,993
Deduct: Movement				(2)
December 31,2022	568,711,842	-		1,991



On July 26, 2017, at the BOD meeting, the Parent Company was authorized to raise approximately one billion pesos (\$\mathbb{P}1,000,000,000\$) in capital, by offering and issuing to all eligible stockholders as of record date, the rights to subscribe up to all of the existing unissued common shares of the Parent Company ("Stock Rights Offer").

On September 29, 2017, the Parent Company filed its application for the listing and trading of rights shares with the PSE. On December 13, 2017, the PSE approved the application to list the Rights Shares.

The rights offer entitled eligible stockholders as of record date of January 12, 2018 to subscribe to one rights share for every 2.6 shares held at an offer price of \$\mathbb{P}4.80\$ per share.

The rights offer was undertaken on January 22 to 26, 2018. Following the close of the offer period, the Parent Company successfully completed the stock rights offer for 157,975,512 common shares with gross proceeds of \$\mathbb{P}758.28\$ million and was subsequently listed on the PSE on February 2, 2018.

The proceeds from the stock rights offer were used for the development and expansion plans of the Group's renewable energy projects, general corporate requirements, and payments of loans and the related interest.

#### Cumulative Translation Adjustment

In 2018, because of the change in business circumstances of the Parent Company, management changed its functional currency from United States Dollar (USD) to PHP effective January 31, 2018. All resulting exchange differences in the remeasurement of USD balances to PHP balances were recognized as 'Cumulative Translation Adjustment'.

## Equity Reserve

On June 9, 2015, PetroEnergy sold its 10% interest in PetroGreen to EEIPC, bringing its ownership in PetroGreen from 100% to 90%. The transaction was accounted as an equity transaction since there was no change in control.

The effect of change in the ownership interest in PetroGreen on the equity attributable to owners of PetroEnergy as a result of the sale of 10% to EEI is summarized as follows:

Consideration received from NCI	₽206,000,000
Carrying amount of NCI sold	(125,950,762)
Excess of consideration received recognized in equity	₽80,049,238

On October 14, 2022, PetroGreen issued 363,244,840 shares to Kyuden (Note 30) resulting to the decrease in the ownership interest of PetroEnergy in PetroGreen from 90% to 76.92%. The transaction was accounted as an equity transaction since there was no loss of control.

The effect of change in the ownership interest in PetroGreen on the equity attributable to owners of PetroEnergy is summarized as follows:

Consideration received from NCI	₽1,687,431,477
Carrying amount of NCI sold	(1,030,763,729)
Excess of consideration received recognized in equity	£656,667,748

As of December 31, 2022 and 2021, the balance of equity reserve account amounts to \$\mathbb{P}736.71\$ million and \$\mathbb{P}80.05\$ million, respectively.



#### Deposit for Stock Subscription

This account amounting to \$\P\$1.63 billion as of December 31, 2022, represents the amount received from Kyuden under escrow fund (see Note 7) that will be applied as payment for a fixed number of PGEC's shares of stock. In January 2023, the Group classified the deposit for stock subscription into NCI and Equity Reserve (excess of consideration over carrying value of NCI sold) under equity after the NCI, which is Kyuden, acquired the additional ownership interest through completion of all the requirements in the subscription agreement (see Note 30). The deposit for future stock subscription is considered a non-cash financing activity.

#### Capital Management

The primary objective of the Group's capital management is to ensure that it maintains a strong credit rating and healthy capital ratios in order to support its business and maximize shareholders' value.

The Group manages its capital structure and makes adjustments to it, in light of changes in economic conditions. To maintain or adjust the capital structure, the Group may increase its debt from creditors, adjust the dividend payment to shareholders or issue new shares.

As of December 31, 2022 and 2021, the Group monitors capital using a debt-to-equity ratio, which is total liabilities divided by total equity.

The Group's sources of capital as of December 31 are as follows:

Retained earnings Equity reserve	3,182,613,298 736,716,986	2,662,525,652 80,049,238
Additional paid-in capital	2,156,679,049	2,156,679,049
Loans payable Capital stock	P3,477,929,052 568,711,842	₽4,062,525,195 568,711,842
	2022	2021

The table below demonstrates the debt-to-equity ratio of the Group as of December 31:

	2022	2021
Total liabilities	<b>£</b> 4,442,489,721	£4,901,378,616
Total equity	12,377,322,378	8,313,814,660
Debt-to-equity ratio	0.36:1	0.59:1

Based on the Group's assessment, the capital management objectives were met in 2022 and 2021.

## 21. **Income Taxes**

The provision for (benefit from) income tax consists of:

	2022	2021	2020
Current	P39,621,178	₽61,593,316	₽35,668,914
Deferred	(1,028,286)	(7,112,682)	6,192,798
	P38,592,892	P54,480,634	₽41,861,712



The components of the Group's net deferred tax assets (liabilities) are as follows:

	2022	2021
Deferred income tax assets on:		
Asset retirement obligation	P15,866,420	₽13,251,358
Accrued retirement liability	354,528	1,994,896
Interest on FIT adjustment	2,096,435	1,331,211
Past service cost and provision	805,369	_
	19,122,752	16,577,465
Deferred income tax liabilities on:		
Oil production revenue	(3,609,298)	(3,154,170)
Unrealized foreign exchange gain	(2,019,574)	(963,028)
Net retirement asset	(2,565,951)	_
	(8,194,823)	(4,117,198)
Deferred income tax assets - net	P10,927,929	₽12,460,267

As of December 31, 2022 and 2021, the Group did not recognize deferred tax assets on NOLCO, MCIT and allowance for impairment losses, with details as follow as of December 31.

	2022	2021
Allowance for impairment loss	P207,243,532	₽144,403,009
NOLCO	165,677,258	377,080,656
MCIT	6,040,694	4,884,684
	P378,961,484	₽526,368,349

As of December 31, 2022 and 2021, the Group did not recognize deferred tax assets on the above as the Group believes that it may not be probable that sufficient taxable income will be available in the near foreseeable future, prior to their expiration, against which the tax benefits can be realized.

Details of the NOLCO and MCIT follow:

	NOLCO		MCIT	
	2022	2021	2022	2021
Beginning balance	P377,080,656	₽311,510,414	P4,864,684	₽5,655,412
Additions	28,868,005	123,676,688	3,505,526	1,968,511
Applied	(181,031,532)	_	_	_
Expiration	(59,239,871)	(58,106,446)	(2,349,516)	(2,759,239)
Ending balance	P165,677,258	₽377,080,656	P6,040,694	₽4,864,684

NOLCO				M	CIT	
	Year of			Year of		
Year Incurred	Expiration	2022	2021	Expiration	2022	2021
2022	2025	P28,868,005	₽–	2025	P3,505,526	₽–
2021	2026	72,333,602	123,676,688	2024	1,968,511	1,968,511
2020	2025	64,475,651	173,227,910	2023	566,657	566,657
2019	2022	_	80,176,058	2022	_	2,349,516
		P165,677,258	₽377,080,656		P6,040,694	<b>£</b> 4,884,684



On September 30, 2020, the BIR issued Revenue Regulations No. 25-2020 implementing Section 4 of "Bayanihan to Recover As One Act" which states that the NOLCO incurred for taxable years 2020 and 2021 can be carried over and claimed as a deduction from gross income for the next five (5) consecutive taxable years immediately following the year of such loss.

The taxable income of the Parent Company is subject to regular income tax rate.

On January 30, 2009, RA No. 9513, An Act Promoting the Development, Utilization and Commercialization of Renewable Energy Resources and for Other Purposes, known as the "Renewable Energy Act of 2008" (the Act), became effective. As provided for in the Act, RE developers of RE facilities, including hybrid systems, in proportion to and to the extent of the RE component, for both power and non-power applications, as duly certified by the DOE, in consultation with the BOI, shall pay a corporate tax of ten percent (10%) on its net taxable income as defined in the National Internal Revenue Code of 1997, after the seven (7) years of Income Tax Holiday (ITH), which commences from the first year of operations. MGI started its commercial operations on February 8, 2014 and April 30, 2018 for its BOI registered projects MGPP-1 and MGPP-2, respectively. Taxable income generated from MGPP-1 beginning February 8, 2021 is now subject to corporate tax of 10%. While taxable income from MGPP-2 for 2022 and 2021 is under ITH.

For PetroSolar, on July 28, 2015, the PSC registered with PEZA as an Economic Zone Utilities Enterprise to establish, operate and maintain its 50MW Solar Facility project at the Central Technopark and the sale of electricity in accordance with the representations, commitments and proposals set forth in its application.

PetroSolar shall pay the special tax rate of 5% on its gross income earned from sources within the PEZA economic zone in lieu of paying all national and local income taxes. Gross income earned refers to gross sales derived from any business activity, net of returns, discounts and allowances, less cost of sales, cost of production and allowable expenses as defined by PEZA. Income generated by TSPP-1 from sources outside of PEZA economic zone shall be subject to RCIT.

On January 30, 2009, Republic Act No. 9513, An Act Promoting the Development, Utilization and Commercialization of Renewable Energy Resources and for Other Purposes, known as the "Renewable Energy Act of 2008" (the Act), became effective. As provided for in the Act, Renewable Energy (RE) developers of RE facilities, including hybrid systems, in proportion to and to the extent of the RE component, for both power and non-power applications, as duly certified by the DOE, in consultation with the Board of Investments, shall pay a corporate tax of ten percent (10%) on its net taxable income as defined in the National Internal Revenue Code of 1997, after the seven (7) years of Income Tax Holiday (ITH), which commences from the first year of commercial operations.

On December 16, 2021, the Energy Regulatory Commission issued TSPP-2's Provisional Authority to Operate (PAO) pending the ERC's approval of the Certificate of Compliance (COC). Due to the receipt of PAO, TSPP-2 is now entitled to ITH incentive.



The reconciliation of the statutory tax rate to the effective income tax rate shown in the consolidated statements of income follows:

	2022	2021	2020
Statutory tax rate	25.00%	25.00%	30.00%
Add (deduct) reconciling items:			
Income from entities subjected to			
lower rate	(13.96)	(29.14)	(31.51)
Nondeductible expenses	(2.17)	0.73	1.05
Movement in unrecognized deferred			
tax assets	(3.76)	4.54	7.65
Income subjected to final tax	(0.83)	(0.33)	(0.78)
Unrealized loss (gain) on FVTPL	-	(0.01)	(0.03)
Effect or remeasurement of current			
and deferred income tax arising			
from change in tax rate due to			
CREATE Act	_	(0.20)	_
Others	-	6.98	(0.30)
Effective income tax rate	4.28%	7.57%	6.08%

## 22. Cost of Electricity Sales

	2022	2021	2020
Electricity sales:			
Depreciation and amortization			
(Notes 11, 14 and 16)	P446,660,175	₽427,818,501	₽422,437,239
Purchased services and utilities	32,057,441	56,297,222	125,158,126
Rental, insurance and taxes	104,970,100	114,032,759	113,001,690
Personnel costs	74,305,149	66,962,387	67,663,684
Repairs and maintenance	32,076,687	34,315,079	29,031,090
Materials and supplies	19,233,303	19,932,253	14,768,942
Business and other related			
expenses	31,758,703	27,166,918	8,554,125
Government share and royalty			
fees	11,341,763	14,443,200	13,859,060
	P752,403,321	₽760,968,319	₽794,473,956

#### Government share

Under the GRESC No. 2010-02-012, the RE Developer shall pay the government share equivalent to one and a half percent (1.5%) of the gross income. For this purpose, gross income shall include all proceeds resulting from the sale of renewable energy produced and such other income incidental to and arising from renewable energy generation, transmission and sale of electric power generated from geothermal energy within the Contract Area.

## Energy Regulation No. 1-94 (ER 1-94)

Based on ER 1-94, all power producer shall set aside one-centavo per kilowatt-hour (\$\mathbb{P}0.01/kwh)\$ of the total electricity sales of the energy-generating facility which shall be applied to Generation Facilities and/or energy resource development projects located in all barangays, municipalities, cities, provinces and regions. This is included under "Rental, insurance and taxes."



## Cost of Other revenues

This pertains to the cost of Pass-on charges to ACEN.

	2022	2021	2020
Cost of other revenues:			
Wheeling and Ancillary &			
Transmission Charges	P40,128,180	₽61,357,825	₽115,103,302
Trading Costs & Market Fees	87,260,321	_	
	P127,388,501	₽61,357,825	₽115,103,302

## 23. Crude Oil Inventory and Oil Production

## Crude Oil Inventory

Crude oil inventory is stated at NRV at the time of production. Change in crude oil inventory amounting to (\$\mathbb{P}\$1.82 million), \$\mathbb{P}\$22.47 million and (\$\mathbb{P}\$23.93 million) is included in "Cost of Sales" in the profit or loss in 2022, 2021 and 2020, respectively.

## Cost of Oil Production

	2022	2021	2020
Production, transportation and			_
other related expenses	P278,136,016	₽178,665,694	₽154,375,753
Storage and loading expenses	67,099,781	48,992,296	48,958,540
Amortization (Note 16)	4,622,993	4,622,993	4,622,993
Supplies and facilities	443,012	284,802	245,499
Others	5,034,415	3,718,985	3,325,006
	P355,336,217	₽236,284,770	₽211,527,791

## 24. General and Administrative Expenses

2022	2021	2020
P111,609,430	₽83,722,515	82,296,126
20,354,280	22,921,901	22,170,875
14,498,696	11,893,360	19,826,663
9,131,360	6,808,337	12,981,759
7,767,044	3,107,931	20,732,859
5,767,198	5,092,354	3,864,188
4,569,197	2,560,284	2,592,010
4,021,898	4,826,918	4,899,998
3,306,506	3,302,799	3,275,568
2,526,327	3,225,513	1,462,835
2,154,736	1,522,627	1,207,607
1,960,593	542,124	1,721,551
1,879,197	4,739,978	1,641,585
1,774,800	882,678	1,130,369
1,719,038	2,620,513	97,920
	P111,609,430 20,354,280 14,498,696 9,131,360 7,767,044 5,767,198 4,569,197 4,021,898 3,306,506 2,526,327 2,154,736 1,960,593 1,879,197 1,774,800	P111,609,430       P83,722,515         20,354,280       22,921,901         14,498,696       11,893,360         9,131,360       6,808,337         7,767,044       3,107,931         5,767,198       5,092,354         4,569,197       2,560,284         4,021,898       4,826,918         3,306,506       3,302,799         2,526,327       3,225,513         2,154,736       1,522,627         1,960,593       542,124         1,879,197       4,739,978         1,774,800       882,678



	2022	2021	2020
Transportation and travel	1,669,377	442,783	2,788,254
Donation and contribution	1,525,747	1,529,759	2,438,521
Condominium dues	1,156,762	1,327,547	1,344,109
Rent expense (Note 14)	889,816	863,638	894,632
Security and janitorial services	845,118	1,255,840	1,858,409
Business meetings	694,206	348,210	392,771
Training and seminar	647,303	672,039	166,739
Stock transfer expense	644,577	615,696	1,248,905
Dues and subscriptions	382,266	271,803	325,755
Provision for probable losses			
(Notes 16 and 17)	_	5,004,048	14,667,316
Others (Note 16)	19,736,759	10,724,352	5,374,887
	P221,232,231	₽180,825,547	₽211,402,211

Others, include miscellaneous expenses such as development assistance, notarization, bank charges, and reproduction expenses.

## 25. Miscellaneous Income (Charges)

	2022	2021	2020
Management income and			_
timewriting fees (Note 26)	₽18,199,133	₽13,958,678	₽13,252,890
Sale of carbon emission credits	10,649,201	_	_
Rental income (Note 26)	1,818,027	1,474,996	857,143
Professional fees (Note 26)	610,000	610,000	550,000
Gain on sale of equipment	338,503	588,606	662,857
Dividend income (Note 9)	79,047	38,134	71,770
Trustee fees	(3,441,674)	(3,649,996)	(4,169,361)
Others	1,795,281	5,396,128	651,378
	P30,047,518	₽18,416,546	₽11,876,677

Trustee fees pertain to payments of the Group to the facility agent and account trustees for the M1 and M2 loans (see Note 18).

## 26. Related Party Transactions

Parties are considered to be related if one party has the ability, directly or indirectly, to control the other party or exercise significant influence over the other party in making financial and operating decisions. Parties are considered to be related if one party has the ability, directly or indirectly, to control the other party in making financial and operating decisions or the parties are subject to common control or common significant influence (referred to as 'Affiliates'). Related parties may be individuals or corporate entities.



Significant transactions with related parties are as follows:

	Outstanding Balance				
	Transactions for the Years		Receivables (Payables)		
	Ended De	ecember 31	(see Note	s 8 and 17)	Terms and
Related Party/Nature	2022	2021	2022	2021	<b>Conditions</b>
Investor					_
<b>House of Investments, Inc</b>					
Internal audit services	₽873,600	₽1,483,821	( <b>P509,600</b> )	(P1,192,620)	Note a
Joint Venture					
PetroWind					
Rental income	857,143	857,143	_	_	Note b
Timewriting fee	16,199,133	12,441,140	4,615,734	2,563,521	Note c
Management income	2,000,000	2,000,000	_	_	Note c
Advances – receivable	9,764,078	8,102,188	340,792	354,644	Note d
Advances – payables	56,160	_	(56,160)	_	Note d
			4,900,366	2,918,165	
Affiliate					
AC Energy Corporation					
(ACEN)					
Electricity sales	823,196,490	1,013,536,108	102,355,875	102,769,904	Note e
Wheeling Charges	129,112,773	61,981,804	60,180,225	45,609,302	Note e
			162,536,100	148,379,206	
Affiliate					
<b>EEI Power Corporation</b>					
Other income	₽610,000	₽610,000	₽683,200	₽683,200	Note f
Affiliate					
LIPCO					
Land lease	34,513,550	34,298,221	_	_	Note g
Affiliate					
Enrique T. Yuchengco,					
Inc.					
Rental income	906,884	617,853	593,251	391,534	Note j

- a. PetroEnergy has an Internal Audit Engagement arrangement with House of Investments, Inc. (HI). These are non-interest bearing and are due and demandable.
- b. PetroGreen charges rental fees to PetroWind amounting to \$\mathbb{P}71,429\$ every month. These are non-interest bearing and payable when due and demandable.
- c. Timewriting fees are charged by PetroGreen for accounting, legal management and other support services rendered to PetroWind. Management income refers to charges by PetroEnergy to PetroWind. These are non-interest bearing and are due and demandable.
- d. Advances represent reimbursements of costs and expenses.
- e. Electricity sales to ACEN (formerly PHINMA) is pursuant to the Electricity Supply Agreement (see Note 34). This is due and payable on the last business day of the month succeeding the billing period and non-interest bearing if paid within the due date.



- f. PetroGreen charged EEI Power Corporation (EEIPC) amounting to ₱550,000 plus VAT representing charges for the equity valuation study.
- g. The Group leased 77 hectares of land area from LIPCO (Note 14). These are non-interest bearing and payable when due and demandable.
- h. On November 12, 2015, PetroSolar entered into a \$\mathbb{P}\$2.6 billion OLSA with PNB and DBP. PetroGreen and EEIPC signed as the third party mortgagors and pledgors (see Note 18).
- i. PetroWind executed an OLSA with DBP for a loan facility amounting to ₱3.0 billion. PetroEnergy signed as guarantor and PetroGreen signed as guarantor, pledgor and third-party mortgagor (see Note 18).
- j. On April 29, 2021, PGEC completed its first commercial and industrial (C&I) rooftop solar power project for the Enrique T. Yuchengco Bldg. in Binondo, Manila.

The building owner E.T. Yuchengco Inc. (ETY) and project owner PGEC signed a 15-year Rent-to-Own Agreement for a 140.8-kWp solar rooftop facility last January 14, 2021. The rental period commenced upon the project's completion in April 2021. After said 15-year cooperation period, PGEC will turn-over the said rooftop solar facility to ETY free of charge.

## Compensation of Key Management Personnel

The Group has a profit-sharing plan for directors, officers, managers and employees as indicated in its by-laws. The amount, the manner and occasion of distribution is at the discretion of the BOD, provided that profit share shall not exceed 5% of the audited income before income tax and profit share.

The remuneration of the Group's directors and other members of key management are as follows:

	2022	2021	2020
Salaries and wages and other			
short-term benefits	P24,751,739	₽20,810,412	₽20,962,298
Directors' fees	8,775,037	5,438,567	5,674,198
Retirement expense	927,633	1,935,011	2,242,667
	P34,454,409	₽28,183,990	₽28,879,163

## 27. Financial Instruments

The Group's principal financial instruments include cash and cash equivalents, short-term investments, financial assets at FVTPL, receivables, restricted cash, loans payable, accounts payable, accrued expenses and dividends payable. The main purpose of these financial instruments is to fund the Group's working capital requirements.

## Categories and Fair Values of Financial Instruments

As of December 31, 2022 and 2021, the carrying amounts of the Group's financial assets and financial liabilities approximate their fair values except for loans payable and lease liabilities. The fair value of the loans payable as of December 31, 2022 and 2021 amounted to \$\mathbb{P}3.49\$ billion and \$\mathbb{P}4.13\$ billion compared to their carrying value of \$\mathbb{P}3.48\$ billion and \$\mathbb{P}4.06\$ billion, respectively.



The methods and assumptions used by the Group in estimating the fair value of financial instruments are:

Financial instruments	Considerations
Cash and cash equivalents, short-term investments, restricted cash, receivables, accounts payable and accrued expenses, and short-term loans payable	Due to the short-term nature of the instruments, carrying amounts approximate fair values as at the reporting date.
Equity securities	Fair values are based on published quoted prices (Level 1).
Golf club shares	Fair values are based on quoted market prices at reporting date (Level 1).
Long-term loans payable	Fair value is based on the discounted value of expected future cash flows using the applicable interest rate for similar type of instruments. The fair value is derived using the prevailing PH BVAL rate in 2022 and 2021.
Lease liabilities	Estimated fair value is based on the discounted value of future cash flows using the prevailing PH BVAL rate in 2022 and 2021.

The fair value is based on the source of valuation as outlined below:

- quoted prices in active markets for identical assets or liabilities (Level 1);
- those involving inputs other than quoted prices included in Level 1 that are observable for the asset or liability, either directly or indirectly (Level 2); and
- those with inputs for the asset or liability that are not based on observable market data (unobservable inputs) (Level 3).

In 2022 and 2021, there were no transfers of financial instruments among all levels.

#### Financial Risk Management Objectives and Policies

The Group manages and maintains its own portfolio of financial instruments in order to fund its own operations and capital expenditures. Inherent in using these financial instruments are the following risks on liquidity, market and credit.

#### Financial Risks

The main financial risks arising from the Group's financial instruments are liquidity risk, market risk and credit risk.

#### a. Liquidity Risk

Liquidity risk is the risk that the Group is unable to meet its financial obligations when due. The Group monitors its cash flow position and overall liquidity position in assessing its exposure to liquidity risk. The Group maintains a level of cash and cash equivalents deemed sufficient to finance its operations and to mitigate the effects of fluctuation in cash flows. To cover its short-term and long-term funding requirements, the Group intends to use internally generated funds as well as to obtain loan from financial institutions. As of December 31, 2022 and 2021, the Group has existing credit line facilities from which they can draw funds from (see Note 18).



The tables below summarize the maturity profile of the Group's financial assets and financial liabilities as of December 31, 2022 and 2021 based on contractual payments:

		202	22	
			More than	
	On demand	1 year or less	1 year	Total
Financial Assets				
Financial assets at FVTPL	₽7,540,090	₽–	₽–	₽7,540,090
Financial assets at amortized cost:				
Cash and cash equivalents	1,677,231,584	_	_	1,677,231,584
Short-term investments	_	946,044,355	_	946,044,355
Accounts receivable	26,063,483	401,797,633	_	427,861,116
Subscription receivable	_	-	_	_
Other receivables	3,526,249	_	_	3,526,249
Interest receivable	23,487,736	_	_	23,487,736
Refundable deposits	_	449,351	5,323,862	5,773,213
Restricted cash	_	2,063,387,986	31,451,424	2,094,839,410
	1,737,849,142	3,411,679,325	36,775,286	5,186,303,753
Financial Liabilities	, , ,	, , , ,	, ,	, , ,
Financial liabilities at amortized cost:				
Loans payable**	_	1,171,962,383	2,483,851,603	3,655,813,986
Lease liabilities	_	34,737,976	653,754,365	688,492,341
Accounts payable and accrued		- , - , -	, . , ,	, . , .
expenses*	524,076,152	_	_	524,076,152
	524,076,152	1,206,700,359	3,137,605,968	4,868,382,479
Net financial assets (liabilities)	P1,213,772,990	P2,204,978,966	(P3,100,830,682)	₽317,921,274
		200	21	
		202	More than	
	On demand	1 year or less		Total
Financial Assets	On demand	1 year of less	1 year	10141
Financial assets at FVTPL	D7 507 220	D	D	D7 507 220
	₽7,587,228	₽–	₽–	₽7,587,228
Financial assets at amortized cost:	1 241 762 101			1 241 762 101
Cash and cash equivalents	1,241,762,101	_	1 607 160	1,241,762,101
Accounts receivable	378,227,252	_	1,607,160	379,834,412
Subscription receivable	8,300,000	_	2.526.250	8,300,000
Other receivables	-	_	3,526,250	3,526,250
Interest receivable	1,002,791	-	-	1,002,791
Refundable deposits	-	349,721	7,817,412	8,167,133
Restricted cash	154,549,130	414,423,370	47,388,677	616,361,177
	1,791,428,502	414,773,091	60,339,499	2,266,541,092
Financial Liabilities				
Financial liabilities at amortized cost:				
Loans payable**	-	1,159,482,944	3,182,263,490	4,341,746,434
Lease liabilities	37,198,620	688,492,341	725,690,961	1,451,381,922
Accounts payable and accrued				
expenses*	289,788,494			289,788,494
	326,987,114	1,847,975,285	3,907,954,451	6,082,916,850
Net financial assets (liabilities)	P1,464,441,388	(P1,433,202,194)	(P3,847,614,952)	(£3,816,375,758)

<sup>\*</sup>Excluding statutory payables

#### b. Market Risk

Market risk is the risk of loss on future earnings, on fair values or on future cash flows that may result from changes in market prices. The value of a financial instrument may change as a result of changes in equity prices, foreign currency exchanges rates, interest rates and other market changes.

## Foreign Exchange Risk

Foreign currency risk is the risk that the value of the Group's financial instruments denominated other than the Group's functional currency diminishes due to unfavorable changes in foreign exchange rates. The Group's transactional currency exposures arise from cash and cash equivalents, receivables and accounts payable and accrued expenses.



<sup>\*\*</sup>Includes future interest payments

The Group's foreign currency-denominated financial instruments as of December 31, 2022 and 2021 follow:

	2022		2021	
	US	Peso	US	Peso
	Dollar	Equivalent	Dollar	Equivalent
Financial assets				
Cash and cash				
equivalents	\$2,316,003	<b>£</b> 129,974,085	\$2,096,605	₽106,453,022
Receivables	674,774	37,868,318	892,186	45,299,852
Advances to suppliers	_	_	216,720	11,003,741
Restricted Cash	933,326	52,378,235	933,326	47,388,694
	3,924,103	220,220,638	4,138,837	210,145,309
Financial liabilities				
Accounts payable and				
accrued expenses	1,187,125	66,621,466	190,197	9,657,062
Net exposure	\$2,736,978	₽153,599,172	\$3,948,640	₽200,488,247

As of December 31, 2022, and 2021, the exchange rates used for conversion are \$\mathbb{P}56.120\$ and \$\mathbb{P}50.774\$ per \$1, respectively.

The following table demonstrates the sensitivity to a reasonably possible change in US dollar exchange rates. With all other variables held constant, the effect on the Group's income before income tax is as follows:

	Increase/(decrease) in	Effect on income before
	foreign currency	income tax
2022	+11%	(P23,332,043)
	-11%	<b>P23,332,043</b>
2021	+6%	( <del>P</del> 11,427,613)
	-6%	₽11,427,613

There is no other impact on the Group's equity other than those already affecting income before income tax.

## **Interest Rate Risk**

The Group's exposure to market risk for changes in interest rates relates primarily to the Group's loans payable. Interest rate of loans payable is fixed for the first five (5) years or first seven (7) years and will be repriced thereafter.

The table demonstrates the sensitivity to a reasonably possible change in interest rates, with all other variables held constant, of the Group's net income. The Group used the forecasted one-year Treasury bill rate in performing the analysis.

Loans payable

2022		
Increase/decrease	Impact on	
in interest rate	income	
(in basis points)	before tax	
+3% to +161%	( <del>P</del> 83,086,922)	
-3% to -161%	83,086,922	



2021	
Increase/decrease	Impact on
in interest rate	income
(in basis points)	before tax
+40% to +228%	(£40,878,466)
-40% to -228%	40.878.466

There is no other impact on the Group's equity other than those already affecting income before income tax.

#### c. Credit Risk

Credit risk is the possibility of loss for the Group if its receivable counterparties fail to discharge their contractual obligations. With respect to credit risk arising from the other financial assets of the Group, which comprise of cash and cash equivalents, short-term investments, receivables, financial assets at FVTPL, and restricted cash, the Group's exposure to credit risk could arise from default of the counterparty.

The Group trades only with recognized, creditworthy third parties. However, the Group's credit risk exposure is concentrated on a few counterparties as inherent in the oil exploration and production and renewable energy businesses. The Group has a well-defined credit policy and established credit procedures. In addition, receivable balances are being monitored on a regular basis to ensure timely execution of necessary intervention efforts.

The table below summarizes the Group's gross maximum credit risk exposure from its financial instruments and contract asset. These amounts are gross of collateral and credit enhancements, but net of any amounts offset and allowance for impairment losses:

	2022	2021
Financial assets:		_
Cash in banks and cash equivalents	P1,673,197,584	₽1,237,738,101
Short-term investments	946,044,355	_
Receivables	452,192,649	392,663,453
Financial assets at FVTPL	7,540,090	7,587,228
Refundable deposits	5,323,862	5,213,672
Restricted cash	2,094,839,410	616,361,177
Contract asset	296,358,490	222,238,121
	P5,475,496,440	₽2,481,801,752

An impairment analysis is performed at each reporting date using a provision matrix to measure ECL. The mechanics of the ECL calculations and the key elements are, as follows:

- a. Probability of default (PD) is an estimate of the likelihood of default over a given time horizon.
- b. Exposure at default (EAD) is an estimate of the exposure at a future default date taking into account expected changes in the exposure after the reporting date.
- c. Loss given default (LGD) is an estimate of the loss arising in the case where a default occurs at a given time.

ECLs are recognized in two stages. For credit exposures for which there has not been a significant increase in credit risk since initial recognition, ECLs are provided for credit losses that result from default events that are possible within the next 12-months (a 12-month ECL). For those credit exposures for which there has been a significant increase in credit risk since initial recognition, a



loss allowance is required for credit losses expected over the remaining life of the exposure, irrespective of the timing of the default (a lifetime ECL). In its ECL models, the Group relies on a broad range of forward-looking information as economic inputs.

b. The inputs and models used for calculating ECLs may not always capture all characteristics of the market at the date of the financial statements. To reflect this, qualitative *adjustments* or overlays are occasionally made as temporary adjustments when such differences are significantly material.

The table below shows the aging by class of asset for the Group's financial assets and contract asset as of December 31, 2022 and 2021:

	2022						
	Current	More than 90 days	Credit	_			
	(High grade)	(Standard grade)	impaired	Total			
Financial assets:							
Cash and cash							
equivalents*	<b>P1,673,197,584</b>	₽-	₽–	<b>£1,673,197,584</b>			
Short-term							
investments	946,044,355	_	_	946,044,355			
Accounts receivable	425,178,664	_	2,682,452	427,861,116			
Other receivables	3,526,249	_	_	3,526,249			
Interest receivable	23,487,736	_	_	23,487,736			
Financial assets at							
FVTPL	7,540,090	_	_	7,540,090			
Refundable deposits	5,773,213	_	_	5,773,213			
Restricted cash	2,094,839,410	_	_	2,094,839,410			
Contract asset	296,358,490	_	_	296,358,490			
	₽5,475,945,791	₽–	P2,682,452	P5,478,628,243			

<sup>\*</sup>excluding cash on hand

	2021					
	Current	More than 90 days	Credit			
	(High grade)	(Standard grade)	impaired	Total		
Financial assets:						
Cash and cash						
equivalents*	₽1,237,738,101	₽–	₽-	₽1,237,738,101		
Accounts receivable	379,834,412	_	2,682,452	382,516,864		
Subscription receivable	8,300,000	_	_	8,300,000		
Other receivables	3,526,250	_	_	3,526,250		
Interest receivable	1,002,791	_	_	1,002,791		
Financial assets at						
FVTPL	7,587,228	_	_	7,587,228		
Refundable deposits	8,167,133	_	_	8,167,133		
Restricted cash	616,361,177	_	_	616,361,177		
Contract asset	248,862,335	_	_	248,862,335		
	₽2,511,379,427	₽–	₽2,682,452	₽2,514,061,879		

<sup>\*</sup>excluding cash on hand

Financial assets are classified as high grade if the counterparties are not expected to default in settling their obligations. Thus, credit risk exposure is minimal. Financial assets are classified as a standard grade if the counterparties settle their obligation with the Group with tolerable delays. Low grade accounts are accounts, which have probability of impairment based on historical trend. These accounts show propensity of default in payment despite regular follow-up actions and



extended payment terms. The Group's cash in banks, cash equivalents, accounts receivable, interest receivable and restricted cash have high grade credit quality.

### 28. Segment Information

For management purposes, the Group is organized into business units based on their products and has four reportable segments as follows:

- The oil production segment is engaged in the oil and mineral exploration, development and production.
- The geothermal energy segment develops and operates geothermal steamfields and power plants.
- The solar energy segment carries out solar energy operations of the Group.
- Other activities pertain to research and investment activities.

No operating segments have been aggregated to form the above reportable operating segments.

Management monitors the operating results of its business units separately for the purpose of making decisions about resource allocation and performance assessment. Segment performance is evaluated based on operating profit or loss and is measured consistently with operating profit or loss in the consolidated financial statements.

			202	22		
		Geothermal		Other		
	Oil Production	Energy	Solar Energy	Activities	Elimination	Consolidated
Segment revenue	P726,054,533	₽952,309,263	P872,735,258	₽-	₽-	₽2,551,099,055
Net income (loss)	226,622,580	146,845,509	459,345,015	216,801,086	(186,537,152)	863,077,038
Other comprehensive income (loss)	6,865,326	2,179,169	437,411	947,907		10,429,813
Other information:						
Segment assets except deferred tax						
assets	₽3,745,736,291	₽5,687,240,312	₽4,132,932,701	₽6,143,372,796		P16,808,890,286
Deferred tax assets - net	₽6,539,828	₽1,809,192	₽2,578,909	₽–	₽-	₽10,927,929
Segment liabilities except deferred tax						
liabilities	₽413,796,718	₽2,376,124,993	₽1,400,771,566	₽270,625,881	(P18,823,341)	₽4,442,495,817
Deferred tax liabilities - net	₽–	₽–	₽–	₽–	₽-	₽–
Provision for (benefit from) income tax	P2,997,940	₽15,707,772	₽19,431,127	P456,037	₽–	P38,592,876
			202	21		
		Geothermal		Other		
	Oil Production	Energy	Solar Energy	Activities	Elimination	Consolidated
Segment revenue	P461,246,131	₽1,075,517,911	P886,190,108	₽–	₽–	P2,422,954,150
Net income (loss)	29,010,846	281,723,739	435,683,914	321,013,201	(401,959,552)	665,472,148
Other comprehensive income (loss)	(4,038,649)	16,898,918	(21,687)	(2,040,185)	_	10,798,397
Other information:						
Segment assets except deferred tax assets	₽3,433,954,763	₽5,785,063,823	P4,162,761,665	₽2,806,477,864	( <del>P</del> 2,985,525,106)	₽13,202,733,009
Deferred tax assets - net	₽8,776,720	₽2,000,319	₽1,683,228	₽–	₽–	₽12,460,267
Segment liabilities except deferred tax						
liabilities	₽309,304,397	₽2,623,164,309	₽1,625,737,275	₽349,078,108	(P5,905,473)	₽4,901,378,616
Deferred tax liabilities - net	₽–	₽–	₽–	₽–	₽–	₽–
Provision for (benefit from) income tax	(P4,871,122)	₽19,624,852	₽39,503,620	₽223,284	₽-	P54,480,634
· · · · · · · · · · · · · · · · · · ·	•					
			203	20		
		Geothermal	202	Other		
	Oil Production	Energy	Solar Energy	Activities	Elimination	Consolidated
Segment revenue	£292,573,199	P1,160,627,466	P879,290,407	P-	P-	P2,332,491,072
Net income (loss)	(93,295,082)	282,923,201	413.412.580	197.987.673	(154,837,152)	646.191.220
Other comprehensive income (loss)	3,490,089	(6,516,645)	111.889	1,331,146	(10.,007,102)	(1,583,521)
Other information:	-,,,	(-) /	,	, , -		( ) /- /
Segment assets except deferred tax assets	₽3,446,590,391	₽5,910,320,833	₽4,294,097,136	£2,759,679,512	(£3,016,663,233)	P13,394,024,639
Deferred tax assets - net	₽777,332	₽3,969,332	P905,161	₽–	P-	P5,651,825
Segment liabilities except deferred tax	1,552	10,707,002	1,00,101	<u>-</u>	<u> </u>	10,001,020
liabilities	₽338,912,834	₽2,969,012,990	₽1,835,356,905	£425,683,647	(£207,627)	£5,568,758,749
Deferred tax liabilities - net	P-	P-	₽-	P-	P-	P-
Deferred tax madifices - flet	F-	r-	r-	r-	r-	¥-



Provision for (benefit from) income tax P7,384,343 P70,287 P33,707,896 P699,186 P- P41,861,712	Provision for (benefit from) income tax	P / 384 343	₽70,287	₽33,707,896	₽699,186	P- P4	1,861,712
--	---	-------------	---------	-------------	----------	-------	-----------

InterGroup investments, revenues and expenses are eliminated during consolidation.

### 29. Basic/Diluted Earnings Per Share

The computation of the Group's earnings per share follows:

	2022	2021	2020
Net income attributable to equity			
holders of the Parent			
Company	<b>P</b> 548,523,247	₽325,461,592	₽319,412,421
Weighted average number of			
shares	568,711,842	568,711,842	568,711,842
Basic/diluted earnings per share	P0.9645	₽0.5723	₽0.5616

Earnings per share are calculated using the net income attributable to equity holders of the Parent Company divided by the weighted average number of shares.

PERC does not have potentially dilutive common stock.

### 30. Non-controlling Interests

As of December 31, 2021, non-controlling interests (NCI) pertain to the 10% shareholdings of EEIPC in PetroGreen, total shareholdings of ACEN (formerly PHINMA) [25%] and PNOC-RC (10%) in MGI and 44% shareholdings of EEIPC in PetroSolar.

As of December 31, 2022, the investment of Kyuden in PGEC resulted to an increase in NCI as discussed below (see Notes 20 and 34). As of December 31, 2022, Kyuden owned 14.53% of PGEC, bringing down the ownership interest of PERC in PGEC from 90% to 76.92%.

As of December 31, 2022 and 2021, the accumulated balances of and net income attributable to non-controlling interests are as follows:

	2022	2021
Accumulated balances of non-controlling		
interests:		
PetroSolar	P1,203,285,619	₽1,117,031,352
MGI	1,159,523,579	1,107,364,941
PetroGreen	1,600,211,911	512,141,194
	P3,963,021,109	₽2,736,537,487
	2022	2021
Net income attributable to non-controlling		
interests:		
PetroSolar	<b>£</b> 202,111,799	₽191,700,922
MGI	51,395,928	98,603,308
PetroGreen	61,046,054	49,706,326
	P314,553,781	₽340,010,556



The summarized financial information of these subsidiaries is provided below based on amounts before intercompany eliminations.

MGI

	2022	2021
<b>Statements of Financial Position</b>		
Current assets	<b>₽</b> 949,606,062	₽1,258,330,126
Noncurrent assets	4,739,443,442	1,258,330,126
Current liabilities	780,539,299	626,099,558
Noncurrent liabilities	1,595,585,695	1,997,064,752
Equity	3,312,924,510	3,163,899,832
<b>Statements of Comprehensive Income</b>		
Revenue	952,309,263	1,075,517,911
Net income	146,845,509	281,723,740
Total comprehensive income	149,024,678	298,622,658
Statements of Cash Flows		
Net cash from (used in):		
Operating activities	590,771,702	668,723,802
Investing activities	(401,387,822)	(102,389,460)
Financing activities	(501,481,196)	(579,341,111)
Effect of foreign exchange rate	81,362	4,636
Net increase (decrease) in cash and cash		
	(212.015.054)	(13,002,133)
equivalents oSolar	(312,015,954)	
roSolar	2022	2021
Statements of Financial Position	2022	2021
Statements of Financial Position Current assets	2022 P629,908,294	2021 P612,446,169
Statements of Financial Position Current assets Noncurrent assets	2022 P629,908,294 3,505,603,317	2021 P612,446,169 3,551,998,724
Statements of Financial Position Current assets Noncurrent assets Current liabilities	2022 P629,908,294 3,505,603,317 292,131,968	2021 P612,446,169 3,551,998,724 268,487,074
Statements of Financial Position Current assets Noncurrent assets Current liabilities Noncurrent liabilities	2022 P629,908,294 3,505,603,317 292,131,968 1,108,639,614	2021 P612,446,169 3,551,998,724 268,487,074 1,357,250,201
Statements of Financial Position Current assets Noncurrent assets Current liabilities Noncurrent liabilities Equity	2022 P629,908,294 3,505,603,317 292,131,968	2021 P612,446,169 3,551,998,724 268,487,074
Statements of Financial Position Current assets Noncurrent assets Current liabilities Noncurrent liabilities	2022 P629,908,294 3,505,603,317 292,131,968 1,108,639,614	2021 P612,446,169 3,551,998,724 268,487,074 1,357,250,201
Statements of Financial Position Current assets Noncurrent assets Current liabilities Noncurrent liabilities Equity Statements of Comprehensive Income	2022 P629,908,294 3,505,603,317 292,131,968 1,108,639,614 2,734,740,029	2021 \$\mathbb{P}612,446,169\\ 3,551,998,724\\ 268,487,074\\ 1,357,250,201\\ 2,538,707,618
Statements of Financial Position Current assets Noncurrent assets Current liabilities Noncurrent liabilities Equity Statements of Comprehensive Income Revenue	2022 P629,908,294 3,505,603,317 292,131,968 1,108,639,614 2,734,740,029 872,735,258	2021 P612,446,169 3,551,998,724 268,487,074 1,357,250,201 2,538,707,618 886,190,108
Statements of Financial Position Current assets Noncurrent assets Current liabilities Noncurrent liabilities Equity Statements of Comprehensive Income Revenue Net income	2022 P629,908,294 3,505,603,317 292,131,968 1,108,639,614 2,734,740,029 872,735,258 435,683,914	2021 P612,446,169 3,551,998,724 268,487,074 1,357,250,201 2,538,707,618 886,190,108 435,683,914
Statements of Financial Position Current assets Noncurrent assets Current liabilities Noncurrent liabilities Equity Statements of Comprehensive Income Revenue Net income Total comprehensive income	2022 P629,908,294 3,505,603,317 292,131,968 1,108,639,614 2,734,740,029 872,735,258 435,683,914	2021 P612,446,169 3,551,998,724 268,487,074 1,357,250,201 2,538,707,618 886,190,108 435,683,914
Statements of Financial Position Current assets Noncurrent assets Current liabilities Noncurrent liabilities Equity Statements of Comprehensive Income Revenue Net income Total comprehensive income Statements of Cash Flows	2022 P629,908,294 3,505,603,317 292,131,968 1,108,639,614 2,734,740,029 872,735,258 435,683,914	2021 P612,446,169 3,551,998,724 268,487,074 1,357,250,201 2,538,707,618 886,190,108 435,683,914
Statements of Financial Position Current assets Noncurrent assets Current liabilities Noncurrent liabilities Equity Statements of Comprehensive Income Revenue Net income Total comprehensive income Statements of Cash Flows Net cash from (used in):	2022 P629,908,294 3,505,603,317 292,131,968 1,108,639,614 2,734,740,029 872,735,258 435,683,914 459,782,411	2021 P612,446,169 3,551,998,724 268,487,074 1,357,250,201 2,538,707,618 886,190,108 435,683,914 435,662,227
Statements of Financial Position Current assets Noncurrent assets Current liabilities Noncurrent liabilities Equity Statements of Comprehensive Income Revenue Net income Total comprehensive income Statements of Cash Flows Net cash from (used in): Operating activities Investing activities Financing activities	2022 P629,908,294 3,505,603,317 292,131,968 1,108,639,614 2,734,740,029 872,735,258 435,683,914 459,782,411 645,944,095 (80,352,055) (607,631,619)	2021 P612,446,169 3,551,998,724 268,487,074 1,357,250,201 2,538,707,618 886,190,108 435,683,914 435,662,227 593,614,382 68,413,319 (715,412,499)
Statements of Financial Position Current assets Noncurrent assets Current liabilities Noncurrent liabilities Equity Statements of Comprehensive Income Revenue Net income Total comprehensive income Statements of Cash Flows Net cash from (used in): Operating activities Investing activities Financing activities Effect of foreign exchange rate	2022 P629,908,294 3,505,603,317 292,131,968 1,108,639,614 2,734,740,029 872,735,258 435,683,914 459,782,411 645,944,095 (80,352,055)	2021 P612,446,169 3,551,998,724 268,487,074 1,357,250,201 2,538,707,618 886,190,108 435,683,914 435,662,227 593,614,382 68,413,319
Statements of Financial Position Current assets Noncurrent assets Current liabilities Noncurrent liabilities Equity Statements of Comprehensive Income Revenue Net income Total comprehensive income Statements of Cash Flows Net cash from (used in): Operating activities Investing activities Financing activities	2022 P629,908,294 3,505,603,317 292,131,968 1,108,639,614 2,734,740,029 872,735,258 435,683,914 459,782,411 645,944,095 (80,352,055) (607,631,619)	2021 P612,446,169 3,551,998,724 268,487,074 1,357,250,201 2,538,707,618 886,190,108 435,683,914 435,662,227 593,614,382 68,413,319 (715,412,499)



#### PetroGreen

	2022	2021
<b>Statements of Financial Position</b>		
Current assets	P3,371,584,178	₽145,870,144
Noncurrent assets	2,690,275,698	2,560,480,561
Current liabilities	103,032,041	98,588,309
Noncurrent liabilities	167,593,841	250,489,801
Equity	5,791,233,994	2,357,272,595
Statements of Comprehensive Income		
Revenue	218,146,744	292,411,438
Net income	135,288,165	220,886,044
Total comprehensive income	135,474,922	219,239,113
Statements of Cash Flows		
Net cash from (used in):		
Operating activities	(2,432,557,848)	238,808,568
Investing activities	(136,137,258)	(108,494,106)
Financing activities	3,200,364,448	(195,162,844)
Effect of foreign exchange rate	961,426	13,712
Net increase (decrease) in cash and cash		
equivalents	632,630,768	(64,834,670)

Dividends paid to non-controlling interests amounted to ₱122.80 million and ₱201.67 million in 2022 and 2021, respectively.

### Increase in non-controlling interests from stock issuances

PetroGreen

### December 31, 2022

In September 2022, PetroGreen, PetroEnergy and Kyuden Internation Corporation (Kyuden), a wholly-owned subsidiary of Japan's Kyushu Electric Power Co., Inc., executed the Subscription Agreement and Shareholders' Agreement. Pursuant to the said documents, PetroGreen will issue 712,251,720 shares in two tranches in favor of Kyuden equivalent to 25% ownership interest in PetroGreen upon completion of the conditions precedent for the transaction.

In October 2022, PetroGreen received from Kyuden the payment for the subscription amounting to \$\mathbb{P}3.37\$ billion, which is maintained in an escrow fund with a bank to be release based on the terms of the escrow agreement.

On October 14, 2022, transaction for the "Initial Closing" was completed. The subscription amount of P1.72 billion was released from the escrow account and the 363,244,840 shares coming from unissued shares of PetroGreen was issued in favor of Kyuden representing 14.53% ownership interest in PetroGreen.

On November 18, 2022, another \$\mathbb{P}21.81\$ million was released from the escrow account representing the required 25% payment of the 25% subscribed shares for the increase in PetroGreen's authorized capital stock as part of the "Pre-Approval Second Closing". On December 14, 2022, SEC approved the application for increase in authorized capital stock from 2,500,000,000 shares at \$\mathbb{P}1.0\$ par value to 2,849,006,880 shares with same par value.



As of December 31, 2022, the "Second Closing" under the Subscription Agreement is not yet completed since the fulfilment of the Conditions Precedent and the payment/release of the \$\text{P}1.63\$ billion remaining escrow fund was completed only on January 10, 2023. Effectively, Kyuden has 14.53% equity ownership in PetroGreen as of December 31, 2022. This resulted in an increase in non-controlling interest as of December 31, 2022 (see Note 20).

The amount of \$\mathbb{P}1.65\$ billion representing the subscription amount for the "Pre-approval Second Closing" and "Second Closing" transactions are presented as separate line item as Deposit for Stock Subscription under the 2022 Equity section.

On January 10, 2023, the date of "Second Closing", the remaining balance of the escrow account amounting to \$\mathbb{P}\$1.63 billion was released and the stock certificate for the 349,006,880 subject shares was issued in favor of Kyuden. After the Second Closing on January 10, 2023, Kyuden already holds 25% ownership interest in PetroGreen.

### December 31, 2021:

• In 2021, stockholders of PetroGreen subscribed to \$\mathbb{P}83.00\$ million from its unissued stocks which increased the non-controlling interest by \$\mathbb{P}8.30\$ million.

### PetroSolar

On March 28, 2022, the BOD and Stockholders approved the increase in PetroSolar's authorized capital stock from \$\mathbb{P}\$1,800,000,000 consisting of 18,000,000 shares at \$\mathbb{P}\$100 par value per share, to \$\mathbb{P}\$1,900,000,000 consisting of 19,000,000 shares at \$\mathbb{P}\$100 par value per share. In compliance with Sec. 37 of the Revised Corporation Code, 25% or 250,000 shares of the authorized capital stock increase must be subscribed, and 25% or 62,500 shares of the subscribed capital stock must be paid up. Of the total subscribed capital stock amounting to \$\mathbb{P}\$25,000,000, cash amounting to \$\mathbb{P}\$6,250,000 equivalent to 62,500 shares was received by PetroSolar on April 6, 2022 as subscription payment for the proposed increase in authorized capital stock. PetroSolar filed its application for the approval of the proposed increase in authorized capital stock with the SEC on May 23, 2022. The said application was approved by the SEC on May 30, 2022. Upon approval, the 62,500 shares subscribed were treated as outstanding shares.

### 31. Consolidated Statements of Cash Flows

Changes in the Group's liabilities arising from financing activities follow:

### <u>2022</u>

		Non-cash Changes					
		Additional			Dividend		
		lease liabilities	Interest	Interest	declarations to	Cash	
	2021	(Note 13)	accretion	expense	NCI	flows	2022
Loans payable	P4,062,525,196	₽-	P10,324,645	₽-	₽-	(P594,920,789)*	P3,477,929,052
Accrued interest payable	41,463,079	_	_	259,673,768	_	(291,405,251)	9,731,596
Lease liabilities	332,828,866	3,011,994	_	30,443,530	_	(37,490,050)	328,794,340
Dividends payable	10,657,014	_	_	_	151,538,743	(151,235,593)	10,960,164
	₽4,447,474,155	₽3,011,994	P10,324,645	₽290,117,298	₽151,538,743	(P1,233,816,090)	₽3,827,415,152

\*availments - \$\mathbb{P}561,000,000 and payments - \$\mathbb{P}1,155,920,789



### 2021

		_	1				
		Additional lease			Dividend		
		liabilities (Note	Interest	Interest	declarations to	Cash	
	2020	13)	accretion	expense	NCI	flows	2021
Loans payable	₽4,728,203,956	₽–	₽19,995,590	₽–	₽–	(£685,674,350)	£4,062,525,196
Accrued interest payable	46,686,129		_	282,563,240	_	(287,786,290)	41,463,079
Lease liabilities	335,451,103	3,861,186	_	30,816,714	_	(37,300,137)	332,828,866
Dividends payable	10,657,014		_		201,673,600	(201,673,600)	10,657,014
·	£5,120,998,202	₽3,861,186	₽19,995,590	₽313,379,954	₽201,673,600	(P1.212.434.377)	£4,447,474,155

### 2020

	_			Non-cash	Changes		_	
		Additional						
		lease				Dividend		
		liabilities	Deferred	Interest	Interest	declarations	Cash	
	2019	(Note 13)	financing costs	accretion	expense	to NCI	flows	2020
Loans payable	P5,299,838,863	₽–	₽2,150,538	P19,564,443	₽–	₽–	(P593,349,888)	P4,728,203,956
Accrued interest payable	54,130,576	_	_	_	340,873,318	_	(348,317,765)	46,686,129
Lease liabilities	337,829,549	3,159,213	_	_	31,058,783	_	(36,596,442)	335,451,103
Dividends payable	10,666,514	_	_	_	_	79,500,000	(79,500,000)	10,657,014
	₽5,702,456,002	₽3,159,213	₽2,150,538	₽19,564,443	₽371,932,101	₽79,500,000	(P1,057,764,095)	₽5,120,998,202

### 32. Renewable Energy Act of 2008

On January 30, 2009, Republic Act No. 9513, An Act Promoting the Development, Utilization and Commercialization of Renewable Energy Resources and for Other Purposes, otherwise known as the "Renewable Energy Act of 2008" (the "Act"), became effective. The Act aims to (a) accelerate the exploration and development of renewable energy resources such as, but not limited to, biomass, solar, wind, hydro, geothermal and ocean energy sources, including hybrid systems, to achieve energy self-reliance, through the adoption of sustainable energy development strategies to reduce the country's dependence on fossil fuels and thereby minimize the country's exposure to price fluctuations in the international markets, the effects of which spiral down to almost all sectors of the economy; (b) increase the utilization of renewable energy by institutionalizing the development of national and local capabilities in the use of renewable energy systems, and promoting its efficient and cost-effective commercial application by providing fiscal and non-fiscal incentives; (c) encourage the development and utilization of renewable energy resources as tools to effectively prevent or reduce harmful emissions and thereby balance the goals of economic growth and development with the protection of health and environment; and (d) establish the necessary infrastructure and mechanism to carry out mandates specified in the Act and other laws.

As provided for in the Act, Renewable Energy (RE) developers of RE facilities, including hybrid systems, in proportion to and to the extent of the RE component, for both power and non-power applications, as duly certified by the DOE, in consultation with the Board of Investments (BOI), shall be entitled to the following incentives, among others:

- i. Income Tax Holiday (ITH) For the first seven (7) years of its commercial operations, the duly registered RE developer shall be exempt from income taxes levied by the National Government;
- ii. Duty-free Importation of RE Machinery, Equipment and Materials Within the first ten (10) years upon issuance of a certification of an RE developer, the importation of machinery and equipment, and materials and parts thereof, including control and communication equipment, shall not be subject to tariff duties;



- iii. Special Realty Tax Rates on Equipment and Machinery Any law to the contrary notwithstanding, realty and other taxes on civil works, equipment, machinery, and other improvements of a registered RE developer actually and exclusively used for RE facilities shall not exceed one and a half percent (1.5%) of their original cost less accumulated normal depreciation or net book value:
- iv. NOLCO the NOLCO of the RE developer during the first three (3) years from the start of commercial operation which had not been previously offset as deduction from gross income shall be carried over as deduction from gross income for the next seven (7) consecutive taxable years immediately following the year of such loss;
- v. Corporate Tax Rate After seven (7) years of ITH, all RE developers shall pay a corporate tax of ten percent (10%) on its net taxable income as defined in the National Internal Revenue Code of 1997, as amended by Republic Act No. 9337;
- vi. Accelerated Depreciation If, and only if, an RE project fails to receive an ITH before full operation, it may apply for accelerated depreciation in its tax books and be taxed based on such;
- vii. Zero Percent VAT Rate The sale of fuel or power generated from renewable sources of energy, the purchase of local goods, properties and services needed for the development, construction and installation of the plant facilities, as well as the whole process of exploration and development of RE sources up to its conversion into power shall be subject to zero percent (0%) VAT;
- viii. Cash Incentive of RE Developers for Missionary Electrification An RE developer, established after the effectivity of the Act, shall be entitled to a cash generation-based incentive per kilowatthour rate generated, equivalent to fifty percent (50%) of the universal charge for power needed to service missionary areas where it operates the same;
- ix. Tax Exemption of Carbon Credits All proceeds from the sale of carbon emission credits shall be exempt from any and all taxes; and
- x. Tax Credit on Domestic Capital Equipment and Services A tax credit equivalent to one hundred percent (100%) of the value of the VAT and custom duties that would have been paid on the RE machinery, equipment, materials and parts had these items been imported shall be given to an RE operating contract holder who purchases machinery, equipment, materials, and parts from a domestic manufacturer for purposes set forth in the Act.

RE developers and local manufacturers, fabricators and suppliers of locally-produced RE equipment shall register with the DOE, through the Renewable Energy Management Bureau (REMB). Upon registration, a certification shall be issued to each RE developer and local manufacturer, fabricator and supplier of locally-produced renewable energy equipment to serve as the basis of their entitlement to the incentives provided for in the Act. All certifications required to qualify RE developers to avail of the incentives provided for under the Act shall be issued by the DOE through the REMB.

### 33. Electric Power Industry Reform Act (EPIRA)

After emerging from the crippling power crisis that occurred in the early 1990s, the Philippine Government embarked on an industry privatization and restructuring program envisioned to ensure the adequate supply of electricity to energize its developing economy. This restructuring scheme is embodied in RA No. 9136, the EPIRA. Approved on June 8, 2001, the EPIRA seeks to ensure quality, reliable, secure and affordable electric power supply; encourage free and fair competition; enhance the inflow of private capital; and broaden the ownership base of power generation, transmission and distribution.

The Government viewed restructuring and reform as a long-term solution to the problems of the power sector. The huge investment requirement for new generation capacity and expansion of the necessary transmission and distribution network was estimated at an annual average of \$1.0 billion. Given its own fiscal constraints, the Government recognized the need for greater private sector involvement in the



power sector. Even though some private sector participation was successfully introduced earlier between the NPC and private investors, this time, the Government is envisioning addressing the power sector inefficiencies and the monopoly in the generation business. EPIRA mandated the overall restructuring of the Philippine electric power industry and called for the privatization of NPC. The restructuring of the electricity industry calls for the separation of the different components of the power sector, namely: generation, transmission, distribution, and supply. On the other hand, the privatization of the NPC involves the sale of the state-owned power firm's generation and transmission assets (e.g. power plants and transmission facilities) to private investors. These two reforms are aimed at encouraging greater competition and attracting more private-sector investments in the power industry.

A more competitive power industry will in turn result in lower power rates and a more efficient delivery of electricity supply to end-users.

Specifically, the EPIRA has the following objectives:

- Achieve transparency with the unbundling of the main components of electricity services, which will be reflected in the consumers' electricity rates;
- Opening up of the electricity market to competition at the wholesale (generation) level to improve efficiency in the operation of power plants and redound to lower electricity prices;
- Enhance further inflow of private capital and broaden ownership base in generation, transmission distribution, and supply of electric power;
- Establish a strong and independent regulatory body that will balance the interest of both the investors by promoting competition through creation of a level playing field and protect the electricity end-users from any market power abuses and anti-competitive behaviors; and
- Accelerate and ensure the total electrification of the country.

### 34. Other Material Contracts and Agreements

### **Foreign Petroleum Operations**

### Joint Operating Agreement - Gabon

The Joint Operating Agreement (JOA) establishes the respective rights and obligations of the members of the Consortium with regard to the operations under the EPSC, including the joint exploration, appraisal, development and production of hydrocarbon reserves from the contract area. VAALCO has been appointed as the Operator of the field and shall continue to act as such until such time that all the JV Partners decide to appoint a new Operator from among them.

<u>Crude Oil Sales and Purchase and Services Agreement (COSPA) with Glencore Energy UK Ltd and Mercuria Energy Trading S.A.</u>

In 2015, the JV Partners signed a COSPA with Glencore Energy UK Ltd., a company incorporated in England. The initial agreement was effective from August 1, 2015 to July 31, 2016. There were several extensions until January 31, 2019. In January 2019, the JV Partners entered into a COSPA with Mercuria Energy Trading S.A., a company incorporated in Switzerland. The agreement is effective from February 1, 2019 to January 31, 2020.



# <u>Crude Oil Sales and Purchase and Services Agreement (COSPA) with Exxon Mobil Sales and Supply LLC</u>

On December 20, 2019, the JV Partners signed a COSPA with Exxon Mobil Sales and Supply LLC (Exxon), a company incorporated under the laws of the State of Delaware and having its registered office at 251 Little Falls Drive, Wilmington DE 19808. The agreement is effective from February 1, 2020 until January 31, 2021. On December 14, 2020, the first amendment to the COSPA was executed, amending and extending the term of the COSPA with Exxon effective February 1, 2021 until July 31, 2021.

This was further amended on July 2021, effective August 1 2021 to extend the term until January 31, 2022. In January 2022, this was further amended effective February 1, 2022 until July 31, 2022.

### Crude Oil Sales and Marketing Agreement (COSMA) with Glencore Energy UK Ltd

On August 16, 2022, PetroEnergy signed a COSMA with Glencore Energy UK Ltd. The agreement is effective from August 16, 2022 to July 31, 2023.

### **Renewable Energy Projects**

Revenues from sale of electricity using renewable energy is consummated and recognized over time whenever the electricity generated by the Group is transmitted through the transmission line designated by the buyer, for a consideration.

Set out below is the disaggregation of the Group's revenue from contracts with customers for the years ended December 31, which are presented as Electricity Sales and Other revenues in the statement of comprehensive income:

	2022	2021	2020
Revenue from electricity supply agreement	P1,016,281,052	₽1,175,250,772	₽1,044,249,958
Revenue sales under Feed-in-Tariff (FIT)	679,650,696	724,475,443	879,290,407
Wheeling charges and trading and market fees	129,112,773	61,981,804	116,377,508
	P1,825,044,521	₽1,961,708,019	₽2,039,917,873

### Renewable Energy Payment Agreement (REPA)

Consequent to the issuance of FIT COC in its favor, PetroSolar entered into a REPA with the TransCo on April 6, 2016. Under the REPA, TransCo shall pay the FIT Rate of 8.69/kWh for all metered generation of PSC for a period of twenty (20) years from start of Commercial Operations.

### FIT rate adjustment

On May 26, 2020, the ERC approved Resolution No. 6 series of 2020 approving the adjustment to Feed in Tariff for the years 2016 to 2020 using 2014 as the base year for the consumer price index and foreign exchange. The resolution was published in a newspaper of general circulation on November 17, 2020 and became effective 15 days after.

Total retroactive FIT revenue adjustment recognized in 2020 by PetroSolar measured at present value amounted to \$\mathbb{P}\$132.69 million which will be recovered from TransCo for a period of five (5) years starting 2022. In 2021, PetroSolar recognized additional \$\mathbb{P}\$86.02 million FIT arrears covering the adjustment of the FIT rate for the current year. Interest earned amounted to \$\mathbb{P}\$6.86 million and \$\mathbb{P}\$3.27 million in 2022 and 2021, respectively.



### ESA for MGPP-1 and MGPP-2

On September 16, 2011 MGI executed an Electricity Supply Agreement (ESA-1) with Trans-Asia (now ACEN), wherein MGI agreed to sell to Trans-Asia (now ACEN) the entire generated output of MGPP-1 for a period of 20 years commencing from commercial operations on February 8, 2014. On April 26, 2016, MGI entered into another Electricity Supply Agreement (ESA-2) with Trans-Asia (then renamed as PHINMA Energy Corporation and now ACEN), wherein MGI agreed to sell to PHINMA (now ACEN) the entire generated output of the MGPP-2 for a period of 20 years from start of commercial operations on April 30, 2018.

On August 23, 2019, MGI and PHINMA (now ACEN) executed the Amendment to the Unit 1 ESA and Unit 2 ESA which, among others, extended the effectivity of both ESA-1 and ESA-2 until June 25, 2039.

### MGI's Interconnection Agreement

MGI signed an Interconnection Agreement (ICA) with Manila Electric Company (MERALCO) for the physical interconnection of the generation and connection facilities of MGI's 20 MW power plant to MERALCO's distribution system. The power facility constructed in Brgy. San Rafael, Sto. Tomas, Batangas is currently connected to MERALCO's existing 115 kV line in Calamba, Laguna.

On July 2014, MGI, Trans-Asia and MERALCO signed a Memorandum of Agreement which effectively waived the payment for MGPP-1's wheeling charges amounting to around 4.30 million per month, beginning 2014 until December 26, 2019.

In a letter dated February 8, 2021, MERALCO informed MGI about its Wheeling Charges Rationalization Program for embedded generators (Program), giving the latter the opportunity to be billed reduced Distribution Wheeling Service (DWS) Charges corresponding to the supply of electricity to Contestable Customers (CCs) within the franchise area of MERALCO, subject to submission of documentary requirements.

On August 25, 2022 and November 17, 2022, MGI received billing adjustment letters from MERALCO to deduct the Bilateral Contract Quantities (BCQ) data that MGI supplied to CCs within the MERALCO franchise area. The adjustments resulted in differential amount of \$\mathbb{P}\$14.05 million for billing periods March to June 2022. This was subsequently billed to MGI by ACEN to recover the amount of Meralco Distribution Wheeling Charges Refund.

### Service cum Trade Agreement (Carbon Credits)

On September 7, 2021, MGI (the Party/Seller/Project Owner) entered into a Service cum Trade Agreement with Enking International Energy Services Limited (EKIESL) (the Service Provider/Buyer) in which the latter offered its services on Clean Development Mechanism (CDM) Verification, Issuance and Trading of MGI's Carbon Credits.

For the first crediting period of January 1, 2014 to December 31, 2020, United Nations Framework Convention on Climate Change (UNFCCC)-issued net carbon credits totaled 622,068 tCO2e. EKIESL monetized said carbon credits bringing in a net revenue to MGI of US\$192,328 (10,649,201) and remitted to MGI's account on December 23, 2022.

### **WESM Transactions**

On July 1, 2022, MGI entered into an agreement with ACEN to update the current billing and settlement protocols, practices, and procedures to ensure consistency and compliance with the Guidelines and Procedures for Implementation of BIR Ruling OT-323-2021 for WESM Transactions issued by the Independent Electricity Market Operator of the Philippines (IEMOP). This includes trading costs, market fees and pass-on taxes and charges to ACEN in accordance with the agreement. Revenue from



sale derived from WESM transactions with other Market Participants amounted to P11.41 million for the period December 26, 2021 to December 25, 2022.

### Renewable Energy Payment Agreement (REPA)

Consequent to the issuance of FIT COC in its favor, PetroSolar entered into a REPA with the TransCo on April 6, 2016. Under the REPA, TransCo shall pay the FIT Rate of 8.69/kWh for all metered generation of PSC for a period of twenty (20) years from start of Commercial Operations.

### Solar Energy Service Contract (SESC) No. 2017-01-360 – Puerto Princesa, Palawan

The Service Contract for the Puerto Princesa Solar Power Project (PPSPP) was signed by DOE Secretary Alfonso Cusi on February 27, 2017. The PPSPP aims to put up a 10-20 MW off-grid solar hybrid power facility in Puerto Princesa City, Palawan to meet the increasing electricity demand and address the fluctuating electricity situation in the city through solar power.

PetroGreen has secured all local government endorsements needed for eventual facility development. In January 2020, PGEC was among seven (7) pre-qualified bidders for the 20-MW Palawan Main Grid Competitive Selection Process (CSP) of the Palawan Electric Cooperative (PALECO).

On March 12, 2020, PALECO issued a bulletin which states that the submission and opening of bids was postponed until further notice.

On January 18, 2021, PALECO issued a bulletin resuming the Palawan Main Grid 20-MW CSP after a 10-month postponement, with minor revisions to the bid terms as approved by the DOE and the National Electrification Administration (NEA). However, PGEC decided to withdraw from the said bidding process, owing to PALECO's final Terms of Reference (TOR), which severely limit the economic feasibility of PGEC's planned investment.

On September 7, 2022, PGEC has sent a letter to DOE for the intention to Relinquish the Service Contract and settled the remaining financial obligations under the SESC. As of December 31, 2022 the DOE has not yet given their official approval of the relinquishment of the said SESC.

### Wind Energy Service Contract (WESC) No. 2017-09-118 - San Vicente, Palawan

On November 11, 2019, the DOE officially awarded to PetroGreen the San Vicente, Palawan WESC. The WESC, effective October 9, 2019, vests PetroGreen with the rights and responsibilities to harness wind energy and develop and operate the corresponding renewable energy facility in the area. The proposed project is situated in the municipality of San Vicente, Palawan, approximately 130 km north of Puerto Princesa.

Activities for the meteorological mast installation program for the San Vicente Wind Hybrid Power Project (SVWHPP) have been put on-hold due to COVID-19-related travel restrictions. Nonetheless, PGEC has secured on May 07, 2020 a Certificate of Non-Coverage (CNC) from the Department of Environment and Natural Resources (DENR) for the mast installation. PGEC also secured a Special Land Use Permit (SLUP) from the DENR on March 09, 2021 for the mast installation in San Vicente.

In December 2020, PGEC's contractor has mobilized to San Vicente, Palawan to carry out the installation works for the 60-meter meteorological mast to be used for the wind measurement campaign of the SVWHPP. The said mast is expected to be commissioned and turned-over to PGEC in July, 2021. Since July 2021 up to present, PGEC is continuing with the wind measurement campaign for the SVWHPP to assess the long-term wind resource to support a potential wind-hybrid power project in San Vicente.



### Enrique T. Yuchengco Bldg. Rooftop Solar Power Project (ETY) – Binondo, City of Manila

On April 29, 2021, PGEC completed its first commercial and industrial (C&I) rooftop solar project for the Enrique T. Yuchengco Bldg. in Binondo, Manila.

The building owner E.T. Yuchengco Inc. (ETY) and project owner PGEC signed a 15-year Rent-to-Own Agreement for a 140.8-kWp solar rooftop facility last January 14, 2021. The rental period commenced upon the project's completion in April 2021. After said 15-year cooperation period, PGEC will turn-over the said rooftop solar facility to ETY free of charge.

The ETY rooftop solar facility exported 0.140 GWh and 0.096 GWh of electricity in 2022 and 2021, respectively.

### Bugallon Solar Power Project (BSPP)

On May 05, 2022, PGEC was awarded a Solar Energy Operating Contract (SEOC) by the DOE for its Bugallon Solar Power Project (BSPP) in Brgy. Salomague Sur, ugallon, Pangasinan.

For the year, PGEC has completed the Distribution Impact Study (DIS) for the BSPP, which has been approved by the Central Pangasinan Electric Cooperative (CENPELCO), and subsequently endorsed to the National Electrification Administration (NEA) for their approval.

PGEC also secured the Certificate of Non-Overlap (CNO) from the National Commission on Indigenous Peoples (NCIP) for the project, confirming that the project site is outside any ancestral domain and free from any tribal claims.

In parallel, the issuance of the Municipal Resolution endorsing the land reclassification for the BSPP site is still being undertaken by an external legal counsel. Once this is secured, PGEC will lodge its application for the project endorsement by the Pangasinan Sangguniang Panlalawigan (SP) and the Zoning Clearance.

### <u>Dagohoy Solar Power Project (DSPP)</u>

On June 28, 2022, PGEC was awarded a Solar Energy Operating Contract (SEOC) by the DOE for its Dagohoy Solar Power Project (DSPP) in Brgy. San Vicente, Dagohoy, Bohol.

To date, PGEC has secured favorable endorsements for the land reclassification of the DSPP site from the Dagohoy Sangguniang Bayan (SB) last October 2022 and by the Bohol SP last December 2022. Said resolutions are needed to secure the requisite Locational Clearance and Building Permit applications for the DSPP.

NGCP has approved PGEC's application to conduct the SIS for the DSPP via NGCP's Online Transmission Connection Application (OTCA) portal, with the DSPP's SIS proper tentatively scheduled for mid-2023.

While awaiting the SIS conduct, PGEC awarded to Media Construction and Development Corporation (MCDC) the contract for the initial site development works (site grading, access road and drainage construction, perimeter fence and gate). MCDC is targeting completion of site development works by August 2023.





SyCip Gorres Velayo & Co. Tel: (632) 8891 0307 6760 Ayala Avenue Fax: (632) 8819 0872 1226 Makati City Philippines

ev.com/ph

### INDEPENDENT AUDITOR'S REPORT ON SUPPLEMENTARY SCHEDULES

The Board of Directors and Stockholders PetroEnergy Resources Corporation 7th floor, JMT Building, ADB Avenue Ortigas Center, Pasig City

We have audited in accordance with Philippine Standards on Auditing, the consolidated financial statements of PetroEnergy Resources Corporation and its subsidiaries (the Group) as at and for the years ended December 31, 2022 and 2021, and for each of the three years in the period ended December 31, 2022, and have issued our report thereon dated April 17, 2023. Our audits were made for the purpose of forming an opinion on the basic financial statements taken as a whole. The schedules listed in the Index to the Consolidated Financial Statements and Supplementary Schedules are the responsibility of the Group's management. These schedules are presented for purposes of complying with the Revised Securities Regulation Code Rule 68 and are not part of the basic financial statements. These schedules have been subjected to the auditing procedures applied in the audit of the basic financial statements and, in our opinion, fairly state, in all material respects, the financial information required to be set forth therein in relation to the basic financial statements taken as a whole.

SYCIP GORRES VELAYO & CO.

One Lea C. Bergado Ana Lea C. Bergado

Partner

CPA Certificate No. 80470

Tax Identification No. 102-082-670

BOA/PRC Reg. No. 0001, August 25, 2021, valid until April 15, 2024

SEC Partner Accreditation No. 80470-SEC (Group A)

Valid to cover audit of 2021 to 2025 financial statements of SEC covered institutions SEC Firm Accreditation No. 0001-SEC (Group A)

Valid to cover audit of 2021 to 2025 financial statements of SEC covered institutions BIR Accreditation No. 08-001998-063-2020, November 27, 2020, valid until November 26, 2023 PTR No. 9369782, January 3, 2023, Makati City

April 17, 2023





SyCip Gorres Velayo & Co. Tel: (632) 8891 0307 6760 Ayala Avenue Fax: (632) 8819 0872 1226 Makati City Philippines

ey.com/ph

### INDEPENDENT AUDITOR'S REPORT ON COMPONENTS OF FINANCIAL SOUNDNESS INDICATORS

The Board of Directors and Stockholders PetroEnergy Resources Corporation 7th floor, JMT Building, ADB Avenue Ortigas Center, Pasig City

We have audited in accordance with Philippine Standards on Auditing, the consolidated financial statements of PetroEnergy Resources Corporation and its subsidiaries (the Group) as at December 31, 2022 and 2021 and for each of the three years in the period ended December 31, 2022, and have issued our report thereon dated April 17, 2023. Our audits were made for the purpose of forming an opinion on the basic financial statements taken as a whole. The Supplementary Schedule on Financial Soundness Indicators, including their definitions, formulas, calculation, and their appropriateness or usefulness to the intended users, are the responsibility of the Group's management. These financial soundness indicators are not measures of operating performance defined by Philippine Financial Reporting Standards (PFRS) and may not be comparable to similarly titled measures presented by other companies. This schedule is presented for the purpose of complying with the Revised Securities Regulation Code Rule 68 issued by the Securities and Exchange Commission, and is not a required part of the basic financial statements prepared in accordance with PFRS. The components of these financial soundness indicators have been traced to the Group's consolidated financial statements as at December 31, 2022 and 2021 and for each of the three years in the period ended December 31, 2022 and no material exceptions were noted.

SYCIP GORRES VELAYO & CO.

Ana Lea C. Bergado

Partner

CPA Certificate No. 80470

Tax Identification No. 102-082-670

BOA/PRC Reg. No. 0001, August 25, 2021, valid until April 15, 2024

SEC Partner Accreditation No. 80470-SEC (Group A)

Valid to cover audit of 2021 to 2025 financial statements of SEC covered institutions SEC Firm Accreditation No. 0001-SEC (Group A)

Valid to cover audit of 2021 to 2025 financial statements of SEC covered institutions BIR Accreditation No. 08-001998-063-2020, November 27, 2020, valid until November 26, 2023 PTR No. 9369782, January 3, 2023, Makati City

April 17, 2023



### PETROENERGY RESOURCES CORPORATION AND SUBSIDIARIES

# SUPPLEMENTARY INFORMATION AND DISCLOSURES REQUIRED ON REVISED SRC RULE 68

**DECEMBER 31, 2022** 

Philippine Securities and Exchange Commission (SEC) issued the revised Securities Regulation Code Rule SRC Rule 68 which consolidates the two separate rules and labeled in the amendment as "Part I" and "Part II", respectively. It also prescribed the additional information and schedule requirements for issuers of securities to the public.

Below are the additional information and schedules required by Revised SRC Rule 68 that are relevant to the Group. This information is presented for purposes of filing with the SEC and is not required part of the basic financial statements.

### Schedule A. Financial Assets

The Group is not required to disclose the financial assets in equity securities as the total financial assets at fair value through profit and loss securities amounting to \$\mathbb{P}7.54\$ million do not constitute 5% or more of the total current assets of the Group as at December 31, 2022.

# Schedule B. Amounts Receivable from Directors, Officers, Employees, Related Parties and Principal Stockholders (Other than Related Parties)

As of December 31, 2022, there are no amounts receivable from directors, officers, employees, related parties and principal stockholders that aggregates each to more than \$\mathbb{P}\$100,000 or 1% of total assets whichever is less.

# <u>Schedule C. Amounts Receivable from Related Parties which are Eliminated during the Consolidation of Financial Statements</u>

The following is the schedule of receivables from related parties, which are eliminated in the consolidated financial statements as at December 31, 2022:

	Balance at					
	beginning of		Amounts	Amounts		Balance at
Name and Designation of debtor	period	Additions	Collected	written off	Not Current	end of period
PetroGreen Energy Corporation	₽111,310	₽4,916,990	₽4,701,856	₽–	₽–	₽326,444
Maibarara Geothermal, Inc.	9,529	4,665,294	3,750,547	_	_	924,276
PetroSolar Corporation	9,529	4,091,038	3,860,760	_	_	239,807
	₽130,368	₽13,673,322	₽12,313,163	₽–	₽-	₽1,490,527

### Schedule D. Long-term Debt

Please refer to the Consolidated Audited Financial Statement, Note 18 for details of the loans.

### Schedule E. Indebtedness to Related Parties (Long-Term Loans from Related Companies)

The Group has no outstanding long-term indebtedness to related parties as of December 31, 2022.

### Schedule F. Guarantees of Securities of Other Issuers

The Group does not have guarantees of securities of other issuers as of December 31, 2022.

### Schedule G. Capital Stock

		Number of	Number of			
		shares issued	Shares			
		and	reserved for			
		outstanding	options,			
		as shown	warrants,	Number of		
	Number of	under related	conversion	shares held	Directors,	
	shares	balance sheet	and other	by related	Officers and	
Title of issue	authorized	caption	rights	parties	Employees	Others
Common Shares	700,000,000	568,711,842	_	165,468,725	6,029,534	397,213,583

### PETROENERGY RESOURCES CORPORATION AND SUBSIDIARIES

# SCHEDULE OF FINANCIAL SOUNDNESS INDICATORS AS OF DECEMBER 31, 2022 and 2021

Financial Soundness Indicators

Below are the financial ratios that are relevant to the Group for the year ended December 31, 2022 and 2021:

Financial ratios		2022	2021
Current ratio	Total current assets	3:50:1	1.96:1
Acid test ratio	Total current liabilities  Total current assets – inventories – other current assets  Total current liabilities	3.38:1	1.35:1
Solvency ratio	After tax net profit + depreciation  Long-term + short-term liabilities	0.32:1	0.24:1
Debt-to-Equity Ratio	Total liabilities  Total stockholder's equity	0.36:1	0.59:1
Asset-to-Equity Ratio	Total assets Total stockholder's equity	1.36:1	1.69:1
Interest rate coverage ratios	Earnings before interest and taxes (EBIT)  Interest expense*	4.05:1	3.16:1
Return on equity	Net income  Average shareholder's equity	8.34%	8.24%
Return on assets	Net income Average assets	5.75%	5.00%
Return on revenue	Net income Total revenue	33.83%	27.47%
Earnings per share	Net income Weighted average no. of shares	₽0.9645	₽0.5723
Price Earnings Ratio	Closing price Earnings per share	₽4.98	₽7.08
(Forward)  Long term debt-to-equity ratio	Long term debt	0.24:1	0.44:1

	Equity		
EBITDA to total interest paid	EBITDA**	4.94	4.94
	Total interest paid	4.94	4.94

<sup>\*</sup>Interest expense is capitalized as part of the construction-in-progress account under PPE.

\*\*Earnings before interest, taxes, depreciation and amortization (EBITDA)

### PETROENERGY RESOURCES CORPORATION AND SUBSIDIARIES

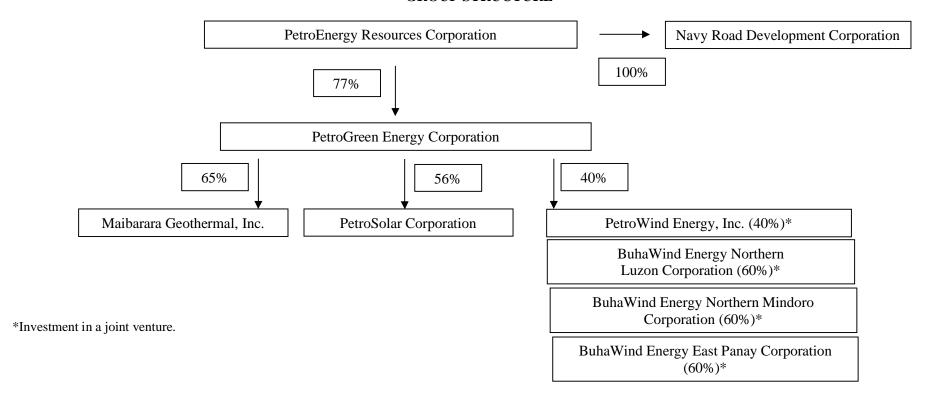
### MAP OF RELATIONSHIPS OF THE COMPANIES WITHIN THE GROUP

Group Structure

Below is a map showing the relationship between and among the Group and its subsidiaries as of December 31, 2022:

### PETROENERGY RESOURCES CORPORATION

### **GROUP STRUCTURE**



### PETROENERGY RESOURCES CORPORATION

# INDEX TO CONSOLIDATED FINANCIAL STATEMENTS AND SUPPLEMENTARY SCHEDULES

### SUPPLEMENTARY SCHEDULES

Schedule	Content
I	Annex 68-D Reconciliation of Retained Earnings Available for Dividend Declaration
II	Annex 68-J Schedules
	Schedule A. Financial Assets
	• Schedule B. Amounts Receivable from Directors, Officers, Employees, Related
	Parties, and Principal Stockholders (Other than Related Parties)
	Schedule C. Amounts Receivable from Related Parties which are Eliminated
	During the Consolidation of Financial Statements
	Schedule D. Long-term Debt
	Schedule E. Indebtedness to Related Parties
	• Schedule F. Guarantees of Securities of Other Issuers
	Schedule G. Capital Stock
III	Group Structure

### PETROENERGY RESOURCES CORPORATION AND SUBSIDIARIES

# SCHEDULE OF RETAINED EARNINGS AVAILABLE FOR DIVIDEND DECLARATION\* DECEMBER 31, 2022

Unappropriated retained earnings, beginning	₽53,226,723
Prior year adjustments:	
Recognized gross deferred income tax assets, beginning	(16,269,027)
Unrealized marked-to-market gain on FVTPL	(4,183,915)
Unappropriated retained earnings, as adjusted, January 1, 2022	32,773,781
Net income for the year	226,622,580
Movement in gross deferred tax assets	1,534,375
Unrealized foreign exchange loss - net (except those	
attributable to cash and cash equivalents)	(1,473,216)
Fair value adjustment - marked-to-market loss	47,138
Net income actual/realized	226,730,877
Less dividend declaration	(28,435,592)
TOTAL RETAINED EARNINGS AVAILABLE FOR DIVIDEND	
DECLARATION, DECEMBER 31, 2022	₽231,069,066

<sup>\*</sup>Based on December 31, 2022 Parent Company Supplementary Schedule.

# Annex A to SEC 17-A: Sustainability Report

### **Contextual Information**

Company Details	
Name of Organization	PetroEnergy Resources Corporation (PERC)
Location of Headquarters	7F JMT Bldg. ADB Avenue, Ortigas Center, Pasig City
Location of Operations	Pasig City, Metro Manila; Batangas, Tarlac, and Aklan, Philippines
Report Boundary: Legal entities (e.g. subsidiaries and affiliate) included in this report*	This report mainly covers information on the following operations of PERC:  PetroGreen Energy Corporation (PGEC) – the renewable energy
·	<ul> <li>subsidiary of PERC</li> <li>Maibarara Geothermal, Inc. (MGI) - developer and operator of Maibarara-1 (20 MW) and Maibarara-2 (12 MW) Geothermal Power Projects (MGPP) in Sto. Tomas, Batangas</li> <li>PetroWind Energy, Inc. (PWEI) - developer and operator of Nabas-1 (36 MW) and Nabas-2 (13.2 MW) Wind Power Project (NWPP) in Nabas-Malay, Aklan</li> <li>PetroSolar Corporation (PSC), developer and operator of Tarlac-1 (50 MW<sub>DC</sub>) and Tarlac-2 (20 MW<sub>DC</sub>) Solar Power Projects (TSPP) in Tarlac City</li> </ul>
Business Model, including Primary Activities, Brands, Products, and Services	Renewable energy development and power generation and oil exploration and development
Reporting Period	January 1 to December 31, 2022
Highest Ranking Person responsible for this report	Milagros V. Reyes (President)

### **Materiality Process**

# Explain how you applied the materiality principle (or the materiality process) in identifying your material topics

PERC's Sustainability Team conducted several meetings on what the material topics are for PERC, while reviewing the direction and focus of sustainability within the Company. Sustainability issues and several perspectives were discussed to determine financial and non-financial performance drivers. PERC employed the following materiality determination processes:

- Understanding the Sustainability Context: The first step was to study and understand sustainability
  frameworks and models and to assess how the Company could design its own or adopt existing
  frameworks. Sustainability and related concepts were defined to identify applicable financial and nonfinancial metrics. This exercise helped the Sustainability Team to focus on how PERC could positively
  contribute to the economy, environment, and society.
- 2. Identifying Material Topics: The Sustainability Team came up with an initial list of material topics, which were further validated through group discussions with sustainability point persons per unit, including middle management, power plant heads, stakeholder touch points (to grasp stakeholder perspectives), and data handlers and verifiers. In finalizing the material topics, the following guide questions were used:
  - (a) Is it a key capital/risk/opportunity?
  - (b) Does our key business of power development and generation impact it?
  - (c) Do our business processes directly affect it?
  - (d) Does our product/service contribute significant impact to it?
  - (e) Is there a trend that will make it (the topic) material in the future?
- 3. Defining Performance and Management Approach: Once the list of material topics were identified, relevant metrics were identified. The Sustainability Team also referred to the Global Reporting Initiative (GRI) standards, a globally recognized sustainability reporting tool, to craft PERC's own management approaches. These approaches were aimed at mitigating risks and improving the performance metrics. The UN Sustainable Development Goals (SDGs) were also used as a guide for identifying the Company's societal, environmental, and economic impact and value.

### **ECONOMIC**

### **Economic Performance**

### Direct Economic Value Generated and Distributed

Disclosure	Amount	Units
Direct economic value generated (revenue)*	2,717,255,644	PhP
Direct economic value retained	558,723,189	PhP
Direct economic value distributed:	2,158,532,455	PhP
a. Employee wages and benefits	183,265,013	PhP
b. Payments to suppliers, other operating costs	1,462,756,564	PhP
c. Dividends given to stockholders and interest payments to loan providers	442,640,844	PhP
d. Taxes given to government	65,585,218	PhP
e. Investments to community (e.g. donations, CSR)	4,284,816	PhP

<sup>\*</sup>Direct economic value generated (revenue) and operating costs includes PERC's oil revenues and operating costs from four (4) oil fields located in Gabon, West Africa. However, these oil fields are not included in the scope of this Sustainability Report since PERC is not the operator of the Gabon petroleum operations. VAALCO Energy Inc., the operator of Gabon operations, promotes sustainable practices as indicated in their Sustainable Report available at <a href="https://www.vaalco.com/sustainability/sustainability-report">https://www.vaalco.com/sustainability/sustainability-report</a>

The Philippine government has committed to accelerate the utilization of renewable energy resources in order to reduce harmful greenhouse gas emissions and achieve economic development while protecting the environment. As proof of this commitment, the Renewable Energy Act of 2008 (RE Law) gave incentives and privileges to support renewable energy development.

#### **Direct Economic Value**

### Discussion on Impacts and Risks: Where they occur, stakeholders affected, and management approach

In 2022, PERC generated ₱2.72 billion of direct economic impact, of which 79.44% (₱2.16 billion) was distributed among suppliers, employees, providers of capital, government, and community investments/donations.

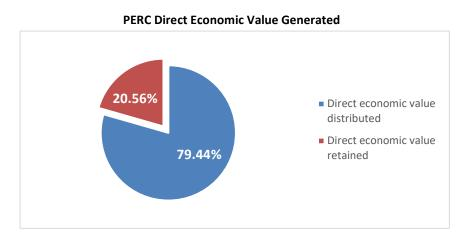


Figure 1: PERC Direct Economic Value Generated. PERC distributed 79.44% of economic value generated, and retained 20.56%

#### **Breakdown of PERC Direct Economic Value Distribution**

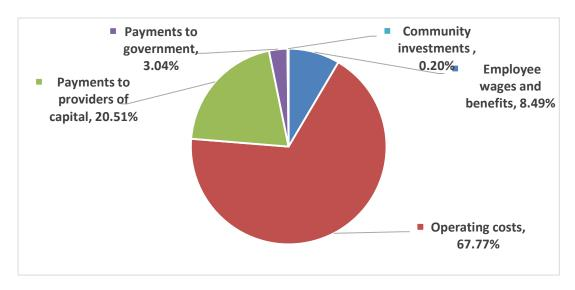


Figure 2: Breakdown of PERC Direct Economic Value Distribution shows the distribution of impact per stakeholder.

In relation to economic impact, PERC recognizes the following risks, which affect the Company's shareholders, employees, and other stakeholders:

### (1) Risks related to operational preparedness due to climate-related risks

The Philippines is one of the most susceptible countries to climate-related hazards, including extreme warming events, extreme rainfall, sea level rise, and increase in ocean temperature. In 2013, the Philippines was hit by *Typhoon Haiyan* (locally *Super Typhoon Yolanda*), one of the most powerful typhoons ever recorded. Haiyan caused approximately US\$2.98 billion in damages. Scientists agree that weather disturbances and natural calamities could adversely affect a Company's ability to generate revenue and perform its operations.

For PERC, actual and potential impacts of climate-related risks include plant outages, damage to major power plant components, damage to road network and offices, loss of means of communication, sub-optimal performance of power plant components, and general business interruption.

To manage these risks, PERC ensures that these risks are considered during financial and business strategic planning so that appropriate and reasonable protection, redundancy, and mitigating measures can be put in place. Specifically, PERC practices the following mitigating measures:

- Taking advantage of existing technologies, such as wind turbines that can withstand extreme winds, installation of lightning arresters, bio-engineering measures for slope and road protection, etc., to mitigate impact;
- Reinforcing and strengthening of major power plant components such as transmission poles, WTG foundations, and ground cables;
- Implementing monitoring protocols for climatic parameters such as ambient temperature, humidity, rainfall, and wind patterns;
- Institutionalizing disaster-preparedness and crisis-response protocols; and
- Regularly reviewing and ensuring that insurance coverages are adequate and up-to-date.

### (2) Uncertainty in government regulations particularly in issuance of Feed-in-Tariff (FiT)

The Feed-in-Tariff (FiT) is a fixed-rate per kWh that electricity consumers pay to finance renewal energy incentives in the Philippines. The FiT was included in the Renewable Energy (RE) Act of 2008 to increase investments in renewable energy. Changes in regulations and different policy interpretations may result in reduction of FiT, and therefore may affect the Company's revenue and income.

To mitigate this risk, PERC constantly monitors policy directions to anticipate changes in regulations that could affect its projects. Also, PERC continuously strengthens ties with government agencies such as the Department of Energy (DOE) and the Energy Regulatory Commission (ERC) by participating in seminars and meetings to be abreast with new rules and regulations and by maintaining its advocacy efforts through industry associations.

### (3) Inability to get returns on capital investments

PERC may also be exposed to equity partnership risk. For its RE projects, PERC partners with other firms to form Joint Venture (JV) operating companies. Business decisions made by these JV partnerships have a crucial effect on the sound operation and financial success of PERC's business. Although the Company maintains good relationships with its partners, there is no assurance that these relationships will be sustained in the future or that problems would not develop. For example, the Company's joint venture partners may be unable or unwilling to fulfil their obligations, take actions contrary to its policies or objectives, or may experience financial difficulties. If any of these events occur, the businesses of these joint ventures could be severely disrupted, which could have a material adverse effect on PERC's business, financial condition, and operations.

In order to avoid or mitigate these risks, PERC employs care and prudence in selecting its partners. The background of potential partners is heavily scrutinized, attention paid to the personalities behind the potential partners, their culture, reputation, and track record. The shareholders' agreements or joint venture agreements also contain penalty provisions in case a partner refuses or fails to fulfil its obligations. There are likewise exit mechanisms that could be utilized in case the relations among partners become unfavorable.

#### (4) Inability to retain key people

Due to high competitiveness in the power industry, key people may be pirated by other energy companies. This is a risk when PERC is unable to provide competitive compensation and benefits to its employees. Since PERC operates in a lean structure, there are risks on business continuity in case of resignations in key positions. Since the required skill sets are highly technical or specific, there could be a longer or steeper learning curve among new hires.

To manage this risk, the Company employs a strong mentor-mentee approach where coaching and in-house trainings are extensively practiced. Reporting lines among senior management, middle management, and rank-and-file are kept simple and non-bureaucratic to encourage constant communication and learning among all levels of function. A stringent and non-discriminatory screening among applicants is implemented to ensure skills and job match. The Company also continuously studies industry practices on compensation and benefits to offer a competitive package to potential employees.

### (5) Risks related to opposition from local communities

Without proper social preparations, PERC may be exposed to opposition from local communities. This may arise when the community does not understand the importance and benefits of the energy project. Opposition may also be a result of the Company's inability to foster a mutually-beneficial relationship with the communities.

To manage this risk, PERC cultivates a good relationship with the communities and implements an extensive and integrated Corporate Social Responsibility (CSR) Program with focus on health, education, and livelihood. This program is designed, implemented, and reviewed in partnership with community members to ensure input from the community, incorporating their own desires and constraints. PERC's CSR program is also subject to occasional third-party reviews by NGOs and academics, when needed. This approach has helped PERC achieve a high degree of host community acceptance and partnership engagement in the project sites.

### (6) Risks due to health crisis or pandemic

Risks related to health crisis were widely experienced when COVID-19 pandemic hit the world. There were disruptions in economic activities, global supply, and working environment. Like any other companies, PERC also recognized these risks and had to introduce innovation in its operations and working arrangements.

To manage this risk, PERC activated its Crisis Management Team (CMT) to implement protocols and guidelines to ensure business continuity while prioritizing the health of its employees and their families. Flexible working arrangements were introduced, IT infrastructure was strengthened to enable employees to work remotely, regular COVID-19 testing and monitoring were implemented, and strict health protocols were observed in the project sites and head office. In 2022, although COVID-19 cases were significantly reduced, PERC still implements health and safety protocols in offices and project sites.

### (7) Cyber security risks

Because of the rapid technological and digital transformations around the world, cyber security risks and attacks also increased tremendously. PERC's business may also be affected by common cyber attacks such as phishing, malwares, social engineering, and ransomware among others. Such attacks may possibly result in interruption of business, unavailability of services, or unauthorized disclosure of information.

To mitigate this risk, PERC implements cyber security measures such as firewall, endpoint protection, security policies and controls, as well as maintains a regular security information and awareness campaigns.

### **Discussion on Opportunities**

While PERC ensures multiple and strategic management of risks for business continuity, taking advantage of opportunities would also allow it to expand in the coming years.

PERC's main opportunity for continued growth is the increase in the Philippines' electricity demand. And with the current climate crisis, there will be more calls for investments in renewable energy. Already major multilateral financial institutions, such as the World Bank and the Asian Development Bank (ADB), as well as large private banks, have declared moratorium on loans for new coal-powered facilities. PERC could tap into this

opportunity by focusing its growth towards RE. PERC's growth strategy is anchored on judiciously selecting and developing viable projects, promoting resiliency to climate-related risks, and contributing to the country's need for indigenous and cleaner energy sources.

PERC also recognizes the opportunity to enhance investors' confidence by maintaining efficient operations of its power plants. This can be achieved through the use of technology that would optimize revenue and reduce operating costs. With a stronger connection with investors, PERC can leverage on the Company's credibility and good reputation to attract more investments, gain access to increased credit, and reduce risks related to equity partnership.

Opportunities also exist in interactions with key stakeholders such as with employees, suppliers, and host communities. By identifying each employee's abilities and providing suitable paths for professional growth, PERC will attract more talents and increase employee retention. Building trust and maintaining a professional relationship with suppliers will help in ensuring that PERC gets quality products and services as needed. Fostering good and mutually beneficial relationships with the surrounding communities through continuous, effective, and impactful CSR programs will likewise improve business sustainability and showcase the Company's commitment to being a good corporate citizen.

### Climate-related risks and opportunities

Governance - Disclose the organization's governance around climate-related risks and opportunities.

### 1. Describe the board's oversight of climate-related risks and opportunities

To manage risks, which include climate-related risks, the PERC Board has established the Board Risk Oversight Committee (BROC) whose function is to oversee the risk management processes being performed at each operating level. The BROC monitors the effectiveness of the policies, procedures, and practices adopted by PERC and decides on measures to adopt to enable the Company to prepare for climate-related risks.

#### 2. Describe management's role in assessing and managing climate- related risks and opportunities

The management, in coordination with BROC, has the following roles to address climate-related risks:

- a. Reinforcing the importance of risk management and internal control by integrating them in organizational governance;
- b. Communicating opportunities for strategic or business objectives so the staff can contribute in identifying and managing risks; and
- c. Promoting a clear message for all staff on the importance of managing risks and their impact.

**Strategy** - Disclose the actual and potential impacts of climate-related risks and opportunities on the organization's businesses, strategy, and financial planning where such information is material.

# 1. Describe the climate-related risks and opportunities the organization has identified over the short, medium and long term

The following are some of the climate-related risks that may have significant impact to the Company's business, financial condition, and results of operations:

- a. Equipment breakage due to natural disasters (e.g. typhoon, flooding);
- b. Sub-optimal performance of major power plant components (e.g. cooling tower, PV panels, etc.) due to climate-related factors (e.g. increase in temperature);
- c. Grid disruptions due to typhoons and other weather disturbances;
- d. Loss of communication lines;
- e. Breakdown of IT and networking facilities used for plant monitoring; and
- f. Damage to access roads due to natural erosion or landslides.

Amidst these risks, PERC recognizes the following opportunities that the Company may explore:

- a. Merging technology, energy systems, and advanced analytics to be able to predict outages due to temperature, humidity, precipitation changes, among others;
- b. Incorporating reinforcements in the design of power plants to curb effects of climate change;
- c. Designing a more comprehensive disaster preparedness, crisis response, and business continuity protocols;
- d. Investing more on in-house talent development to reduce dependency on third-party suppliers or service providers; and
- e. Institutionalizing further the environmental protection program for each site/project.

Risk Management - Disclose how the organization identifies, assesses, and manages climate-related risks

### 1. Describe the organization's processes for identifying and assessing climate- related risks

During pre-development stage of power projects, PERC conducts a social and environmental impact assessment to determine possible risks and impacts, including those coming from climatic risks, and plan for the necessary mitigation. Aside from the baseline assessments, another stage wherein risks are also considered is during the financial and business strategy planning. This is to ensure that governance measures are in place to identify, monitor, and mitigate risks.

#### 2. Describe the organization's processes for managing climate- related risks

PERC's renewable energy facilities are exposed to climate-related risks, such as stronger and more frequent weather disturbances. These risks are taken into account as early as the facility's designing and planning stage. Thus, PERC practices the following climate-related risk management approaches:

- a. Taking advantage of existing technologies to mitigate impacts such as wind turbines that can withstand extreme winds, installation of lightning arresters, and other bio-engineering measures;
- b. Reinforcing and strengthening of major power plant components such as transmission poles, WTG foundations, and ground cables;
- c. Implementing protocols to monitor changes in temperature, weather, and wind patterns;
- d. Institutionalizing disaster-preparedness response protocols; and
- e. Maintaining adequate insurance coverage.

## 3. Describe how processes for identifying, assessing, and managing climate- related risks are integrated into the organization's overall risk management

The Board of Directors, through the BROC, is responsible for providing oversight to PERC's fulfilment of management accountability and governance expectations in relation to management of climate-related risks. The line management is responsible for implementing the policy standards, management of

mitigating measures through periodic assessments, development of direct channels for communication with employees, and monitoring and reporting of business challenges encountered in the course of managing the climate-related risks.

PERC also engages an internal auditor to regularly review the controls and progress in implementing the mitigating measures. All employees are responsible for the proactive assessment and documentation of significant climate-related risks and taking prompt action to manage and communicate to the management for needed business decisions.

**Metrics and Targets**- Disclose the metrics and targets used to assess and manage relevant climate-related risks and opportunities where such information is material

# 1. Disclose the metrics used by the organization to assess climate- related risks and opportunities in line with its strategy and risk management process

Since PERC's objective is to avoid plant outage or minimize plant shutdown due to climate-related risks, the most important metric used in managing risks is continuous and efficient power generation. The latter is assessed in terms of daily gross and net electricity produced, capacity factor, availability factor, and outages experienced. PERC also uses other metrics like its compliance with environmental laws, its utilized budget for repairs, and its insurance claims due to these risks, to assess how well the Company manages these climate-related risks and opportunities.

### **Procurement Practices**

### Proportion of spending on local suppliers

Disclosure	Quantity	Units
Percentage of procurement budget used for significant locations of operations that is spent on local suppliers	55	%

### **Procurement Practices**

### Discussion on Impacts and Risks: Where they occur, stakeholders affected, and management approach

PERC's primary risk regarding supply chain is the limited choices among local suppliers due to highly technical project requirements that are often not available locally. As a consequence, many items must be sourced abroad. This leads to inventory, transport/logistics, and foreign-exchange -related risks, where PERC may stockpile items (and thus invest more capital in non-moving items), as future deliveries of these imported items may be delayed due to uncontrollable circumstances.

To manage these risks, PERC accredits various suppliers to broaden choices and ensure supplier reliability. There is also proper coordination among business units to ensure the availability of inventory, when needed; and that enough spare parts of key components are sourced in advance. PERC follows accreditation policies and processes to assess its suppliers. As a general rule, PERC partners only with credible and globally known suppliers for its major equipment to ensure that PERC gets products with global standards and quality.

Due to certain equipment being highly technical in nature, PERC has to source machinery like generators, solar PV panels, and transformers and their spare parts from overseas suppliers. An Operations and Management (O&M) agreement is entered between the equipment supplier and operating company to ensure efficient operations and ready availability of critical imported equipment and parts. On the other hand, day-to-day

supplies and simple maintenance materials and products are all sourced locally.

In 2022, there were lesser procurement-related activities due to the pandemic.

### **Discussion on Opportunities**

There is an opportunity to increase the Company's support to local suppliers. At present, there is no formal or institutionalized program for such initiative. However, prioritizing purchase from local suppliers and service providers is done as a matter of practice. PERC may improve the practice by putting the preference for local suppliers into a formal policy. In addition, the RE Act of 2008 provides incentives to local RE suppliers and manufacturers in the form of VAT exemptions. If these incentives can be promoted, these local suppliers can save hundreds of millions in VAT payments.

### **Anti-corruption**

### Training on Anti-corruption Policies and Procedures

Disclosure	Quantity	Units
Percentage of employees to whom the organization's anti- corruption policies and procedures have been communicated to	100	%
Percentage of business partners to whom the organization's anti- corruption policies and procedures have been communicated to	100	%
Percentage of directors and management that have received anti-corruption training	100	%
Percentage of employees that have received anti-corruption training	10%	%

### **Incidents of Corruption**

Disclosure	Quantity	Units
Number of incidents in which directors were removed or disciplined for corruption	0	#
Number of incidents in which employees were dismissed or disciplined for corruption	0	#
Number of incidents when contracts with business partners were terminated due to incidents of corruption	0	#

### **Anti-Corruption**

### Discussion on Impacts and Risks: Where they occur, stakeholders affected, and management approach

Corruption, whether it is committed by internal, external, or colluding parties, remains a risk despite policies and procedures in place designed to prevent it. Corruption results in diluted economic impact and loss of confidence in the Company by both internal and external partners.

PERC communicates its anti-corruption policies and procedures to its external partners via PERC's Supplier Accreditation Policy. All potential suppliers must abide by the Accreditation Policy, which requires suppliers to declare relatives and friends employed with PERC and its affiliates.

PERC abides by the highest ethical and legal standards set by the House of Investments (HI) and the Yuchengco Group of Companies (YGC). PERC sets and enforces its own policies as follows (more information posted in <a href="https://www.petroenergy.com.ph">www.petroenergy.com.ph</a>):

- PERC Code of Business Conduct
- PERC Related Party Transactions
- PERC Conflict of Interest
- PERC Insider Trading
- PERC Whistleblowing Policy

The above-mentioned policies cover all of PERC's directors, officers, employees, consultants, and contractors, including those of its subsidiaries.

PERC's Whistleblowing Policy enables employees to submit to their immediate manager/superior written reports and documentation on incidents of corruption or inappropriate conduct. If the employee has reason to believe that they will not receive a fair hearing and objective treatment, they may submit their written reports to the Human Resource Department (HRD). All concerns will be treated in confidence. Complaints or concerns given anonymously will be ignored unless there is a document or other corroborating evidence given together with the anonymous allegation.

All PERC employees, from rank-and-file to director-level, are made aware of PERC's anti-corruption policies during the mandatory employee orientation/reorientation. All the new employees are briefed on the Company's Code of Ethics which they have to sign-off and acknowledge. Current employees receive reorientations about the Company policies so they are reminded to comply with the Company's standards and ethics. The directors and managers of the Company also attend annual seminars on corporate governance to refresh and update their knowledge on anti-corruption measures.

In 2022, there were no incidents of corruption committed by PERC's directors, employees, nor business partners.

### **Discussion on Opportunities**

At present, only directors and managers receive training on anti-corruption. This will be extended to include other employees as part of PERC's training program. Also, suppliers are only accredited once, as a requirement for their inclusion in the supplier database. The Company may consider regular supplier audits to ensure their continued compliance with relevant laws and regulations.

### ENVIRONMENT

### Resource Management

### Energy consumption within the organization:

Disclosure	Quantity	Units
Energy consumption (gasoline)	9,127	Liters
Energy consumption (LPG)**	0	m³
Energy consumption (diesel)	818,145	Liters
Energy consumption (electricity)	19,847,317	kWh

In 2022, there was a significant increase in total energy consumption for gasoline and diesel because employees were transported to and from work as part of continuing health and safety protocol against COVID-19.

### **Energy consumption within the organization**

Discussion on Impacts and Risks: Where they occur, stakeholders affected, and management approach

PERC experiences reduced risk in energy availability, because it obtains most of its electricity requirement from its own renewable energy operations.

Among PERC's power plants, MGPP consumes the most electricity for its operational needs. This is mainly due to the 24/7 operations of this baseload geothermal power plant. PERC has no formal program yet in reducing energy consumption across the Company. However, PERC implements practical means to save on consumption. Air-conditioning units are maintained at 24°C and run for only nine (9) hours in the staff's quarters and for eight (8) hours in office/logistics offices. Signs and reminders to conserve electricity are also installed around the office premises. During lunch break, a 1.5 hour lights-off is also observed daily. Energy management trainings for employees are also conducted to raise awareness on energy conservation and to help in establishing systems and processes to improve energy efficiency and usage.

### **Discussion on Opportunities**

PERC is planning to implement formal monitoring guidelines and schemes to keep track of energy reduction initiatives. The baseline information can be a tool for financial and administrative planning and for designing energy management innovations.

### Water consumption within the organization

Disclosure	Quantity	Units
Water withdrawal	263,438.51	$m^3$
Water consumption	264,355.51	m³
Water recycled and reused	0	m³

In 2022, there was a significant increase in water consumption and withdrawal compared to 2021 specifically in the project sites because the employees started to report on site. This resulted in increased domestic water consumption. In addition, major preventive maintenance works particularly in the Maibarara power plant was conducted, which contributed to the increase in water consumption.

#### Water consumption within the organization

### Discussion on Impacts and Risks: Where they occur, stakeholders affected, and management approach

PERC sites withdraw water from the local aquifers via deep wells. These deep wells have the necessary permits from the National Water Resources Board (NWRB). The maximum amount of water allowed to be withdrawn from the aquifer is set by the permit. The risks of water consumption are from over-extraction (which may lead to ground subsidence) and competition with the local community for the water resource (which may lead to negative community relations).

To manage the risk, PERC ensures that there is proper monitoring of water use in all power plants through a water flow meter. PSC also uses a water withdrawal logbook. MGPP uses water holding tanks in both of its Fluid Collection Reinjection System (FCRS) and power plant operations.

The biggest consumer of water among PERC's projects is MGPP, where freshwater is used to dilute and quickly cool the hot brine in the open thermal ponds before being reinjected back into the reservoir. Otherwise, water consumption within PERC is limited to domestic use in the power plants and offices.

Water reduction strategies include consistent preventive maintenance of water equipment and facilities and the rapid repair of leaks or damage in the water system. NWPP also reuses its non-potable water for other non-operational activities on site.

### **Discussion on Opportunities**

PERC will implement formal monitoring schemes to closely manage and conserve water consumption. PERC will also continue to help in management of watershed areas such as in Makiling Forest Reserve adjacent to the MGPP and in the Bamban watershed a few km south of TSPP.

### Materials used by the organization

N/A – no construction of new power plant in 2022

Disclosure	Quantity	Units
Materials used by weight or volume		
Renewable	Not Applicable	kg/liters
non-renewable		
Solar PV panels	0	panels
<ul> <li>Aggregates and back-filling materials (gravel, sand, basecourse, backfill)</li> </ul>	0	m³
Cement	0	tons
• Steel	0	kg
• Oil	0	liters

### Materials used by the organization

Discussion on Impacts and Risks: Where they occur, stakeholders affected, and management approach

The quantity of materials used per year is dependent on the Company's growth plan. Materials consumption is strictly monitored, because any wasted material translates to additional cost. Materials consumption is estimated based on previous projects'/previous years' consumption and activities for that particular year.

Another risk in using such materials is the generation of hazardous wastes, such as used oil from the maintenance of the turbines. Hazardous wastes have a potential impact on the environment and human health if not handled, stored, or treated properly. More in-depth discussion on hazardous waste management is found in the Hazardous Waste Management section.

### **Discussion on Opportunities**

PERC will start monitoring the renewable and non-renewable materials used in day-to-day operations, such as the reams of paper, printer ink cartridges, and other office supplies used in the Head Office, so there is awareness of the amount of materials used and the Company can plan on how to save on usage.

# Ecosystems and biodiversity (whether in upland/watershed or coastal/marine)

Disclosure	Quantity	Units
Operational sites owned, leased, managed in, or adjacent to, protected areas and areas of high biodiversity value outside protected areas	Tomas Batangas	Power plants
Habitats protected or restored	<ul> <li>Maibarara: 1 hectare through three planting activity</li> <li>Nabas: 7.14 hectares through tree planting activity</li> </ul>	ha
IUCN Red List species and national conservation list species with habitats in areas affected by operations	See separate tables below	

# For Maibarara Geothermal Power Project:

**Flora**: Seven species are listed in the 2006 IUCN Red List of Threatened Species and DENR DAO 2007-01 (National Red List of Threatened Philippine Plants) as either vulnerable or critically endangered species (See table below). All the seven threatened species are trees.

Threatened Species recorded in the study area	Common name	Conservation status
Artocarpus blancoi	Antipolo	Vulnerable
Celtis luzonica	Magabuyo	Vulnerable
Drynaria quercifolia	Pakpak lawin	Vulnerable
Koordersiondendron pinnatum	Amugis	Vulnerable
Macaranga grandifolia	Takip asin	Vulnerable
Parashorea malaanonan	Bagtikan	Critically endangered
Pterocarpus indicus	Narra	Critically endangered

**Fauna:** No threatened species listed in the IUCN Red List and CITES List were recorded in the study area. Most of the recorded species are common and wide in distribution.

#### For Nabas Wind Power Project:

**Flora**: Only one (1) species is listed in the 2006 IUCN Red List of Threatened Species and DENR DAO 2007-01 (National Red List of Threatened Philippine Plants): narra (*Pterocarpus indicus*)

**Fauna** Seven (7) species are listed in the IUCN Red List and CITES. This means that hunting and trade of these species are strictly prohibited and is punishable by law under RA 9147 or the Philippine Wildlife Act of 1995.

Threatened Species recorded in the study area	Common name	Conservation status
Sus cebifrons	Visayan Warty Pig	Critically Endangered
Macaca fascicularis	Long-tailed macaque	CITES App. II
Prionailurus bengalensis	Leopard Cat	CITES II
Spilornis cheela	Crested Serpent Eagle	CITES II
Haliastur indus	Brahminy kite	CITES II
Varanus salvator	Water monitor lizard	CITES II
Malayopython reticulatus	Reticulated python	CITES II

#### **Ecosystems and biodiversity**

Discussion on Impacts and Risks: Where they occur, stakeholders affected, and management approach

Since PERC operates renewable energy power plants, attached risks related to biodiversity and ecosystem are inherently lower compared to operating fossil fuel power plants. However, these RE plants still have environmental risks. Examples of which are some changes in surrounding landscapes during the construction process, bird strikes on wind turbine towers during operations, etc.

PERC uses technological measures and cooperation with the local community to reduce impact to biodiversity and ecosystems.

PERC has two (2) facilities located adjacent to protected areas and areas of high biodiversity value: Maibarara Geothermal Power Project (adjacent to Mount Makiling Forest Reserve [MMFR]) and Nabas Wind Power Project (adjacent to Northwest Panay Peninsula Natural Park [NPPNP]). The MMFR covers 4,244 hectares and is under the jurisdiction of the University of the Philippines-Los Baños (UPLB). The NPPNP covers 12,009 hectares and is under the jurisdiction of the Northwest Panay Biodiversity Management Council (NPBMC).

For NWPP, bird strikes are mitigated through DTBird - a shutdown-on-demand technology that was installed in the wind turbines to minimize bird mortality. This system consists of several modules including the detection, dissuasion, stoppage, and collision control when the presence of birds is detected near the turbines. As important, prior to development, the environmental impact assessment study revealed that the wind farm's project site is not a path for migratory birds.

The RE plants also take steps to be good partners with the protected area management agencies and with the local communities. MGPP has an ongoing Memorandum of Understanding (MOU) with UPLB to protect the Makiling forest through tree planting and allocation of support funds. The project funded the construction of two (2) watchtowers inside the MMFR to help in the protection and conservation of the area. The towers, similar to a lookout tower, serve as a forest station of MMFR forest guards so they can patrol the area against illegal activities, such as cutting of trees, slash and burn farming, etc.

MGPP also promotes habitat protection, which includes maintenance and protection of trees planted during the previous year. Planting and maintenance of flowering trees (fire trees *Delonix regia*) along the boundary of MMFR is covered by MOA between MGI and LGU of Sto. Tomas, Batangas in accordance with the policies of UPLB -College of Forestry and Natural Resources (UPLB-CFNR) which has jurisdiction over the area. The nearby communities were tapped for the tree planting activities, as well as the maintenance and protection of planted trees inside the MMFR.

In NWPP, the staff and communities partner together for an annual tree planting activity with continuous monitoring, protection, and maintenance of the planted trees. Information Education Campaign (IEC) on biodiversity and wildlife and forest protection for the host community are likewise conducted.

# **Discussion on Opportunities**

The Nabas wind farm has been identified as a potential ecotourism site, and NWPP is already constructing a viewing deck to promote and enhance the ecotourism features of the wind farm. PERC is looking forward to developing an ecotourism plan with the LGUs and local communities, alongside the current construction of the view deck. The planned ecotourism development aims to increase awareness in environment protection and to provide additional sources of income for the local government and communities.

# Environmental impact management

#### Air Emissions

# GHG \*

Disclosure	Quantity	Units
Direct (Scope 1) GHG Emissions	155	Tons CO₂e
Energy indirect (Scope 2) GHG Emissions	1,986	Tons CO₂e
Emissions of ozone-depleting substances (ODS)	0	Tons

<sup>\*</sup> GHG calculations from https://www.epa.gov/energy/greenhouse-gas-equivalencies-calculator

#### **Air Emissions**

# Discussion on Impacts and Risks: Where they occur, stakeholders affected, and management approach

As a developer and operator of renewable energy facilities, majority of PERC's overall GHG emissions are Scope 1 due to the fuel consumption of necessary equipment and vehicles. MGPP generates and uses its own electricity 24/7. NWPP also operates 24 hours, while TSPP generates its own electricity during the day and get feedback power from the main grid at night.

Basic energy reduction initiatives are already in place, such as use of energy-efficient lighting and equipment, scheduled operation of air conditioners in offices and staff quarters, and regular preventive maintenance of equipment for efficient usage.

The 20 MW Maibarara Geothermal Power Project has been approved under the Clean Development Scheme of the UN Framework Convention on Climate Change and is qualified for carbon credits. This approval signifies PERC's commitment to lower carbon emission through its renewable energy operations.

#### **Discussion on Opportunities**

PERC is targeting emissions reduction from transportation such as from fuel use through proper vehicle assignment (maximum seating capacity), carpooling in going to office, or by telecommuting, if applicable. At present, there is no explicit policy on reducing emissions.

PERC recognizes the opportunities in telecommuting as an alternative working arrangement to reduce GHG emissions. Although this is not possible for staff assigned in the power plant operations and maintenance, this can be applied to the staff in the business support units. PERC will continue to strengthen the robustness and security of its IT to allow for safe and efficient remote work for the staff whenever possible or needed. In addition, PERC will also increase its investments in online collaboration tools and platforms to enable staff engagement in a remote work setting.

#### Air pollutants

Disclosure	Quantity	Units
NO <sub>X</sub> (NO <sub>2</sub> )	104	mg/Nm³
SO <sub>X</sub>	Not Applicable	μg/Nm³
Persistent organic pollutants (POPs)	Not Applicable	Kg
Volatile organic compounds (VOCs)	Not Applicable	Kg
Hazardous air pollutants (HAPs)	Not Applicable	μg/Nm³
Particulate matter (PM)	Not Applicable	μg/Nm³
СО	273	mg/Nm³
H <sub>2</sub> S	Below 0.007	ppm

<sup>\*</sup>Air pollutant disclosure from MGPP only. NWPP and TSPP do not emit air pollutants during operations.

# Air pollutants

#### Discussion on Impacts and Risks: Where they occur, stakeholders affected, and management approach

As a developer and operator of renewable energy power plants, PERC emits much less air pollutants compared to power plants using fossil fuel. PERC's major source of air pollutants during operations is the MGPP. The NWPP and TSPP do not emit air pollutants during operations. PERC also does not use ozone-depleting substances in its operations.

MGPP emits 97% less sulfur compounds and 99% less  $CO_2$  compared to fossil fuel plants of similar size. In particular, geothermal plants emit NOx, CO, and  $H_2S$  as part of its operations. Hydrogen sulfide is naturally found in geothermal reservoirs and is the source of the "rotten egg" smell in geothermal facilities.

In MGPP,  $NO_2$  and CO are tested annually, while  $H_2S$  levels are monitored regularly through Continuous Air Monitoring Stations (CAMS) located upwind and downwind the project site. Results show that the levels of  $NO_2$ , CO, and  $H_2S$  are compliant with regulatory requirements and are below the limits set by the Department of Environment and Natural Resources (DENR).

# **Discussion on Opportunities**

PERC will continue to monitor emissions and ensure compliance with the standards set by regulatory agencies. The Company will also look into, and study, available applicable technologies and process improvements that could help reduce air pollutants.

PERC is also studying the viability of  $H_2S$  abatement systems. These systems, however, have not yet been installed in any local geothermal plants and have unconvincing success rates abroad. More information can be found in the Significant Impacts to Local Communities section.

# Solid and Hazardous Wastes

#### Solid Waste

Disclosure	Quantity	Units
Total solid waste generated	61,909.62	kg
Reusable	0	kg
Recyclable	4,262	kg
Composted (landscaping waste + composted food waste)	1,353	kg
Incinerated	0	kg
Residuals/Landfilled	3,242	kg

In 2022, there was a significant increase in solid waste generated due to the scheduled preventive maintenance of Maibarara geothermal power plant. Waste monitoring and management are in place to ensure that effects of these wastes are mitigated.

#### Solid waste management

Discussion on Impacts and Risks: Where they occur, stakeholders affected, and management approach

Solid waste is a risk to both human health and the environment as a whole. Improper disposal of solid waste could lead to the spread of diseases and release of harmful substances into the environment. It also opens the Company to legal and financial repercussions.

The power plants are able to either compost or reuse food and garden waste. Food waste from the kitchen of the Control Buildings and the power plants is collected and composted or given to community members to be used as feed for domestic animals. Fruit and vegetable peelings and garden wastes are also composted.

The power plants also generate recyclable waste such as scrap tires, PET bottles, and cans. Scrap tires are donated to schools to be converted into planters. PET bottles are turned into eco-bricks as part of a community recycling initiative with nearby schools and communities.

All other recyclable materials and non-recyclable materials are disposed through DENR-accredited waste haulers. At present, the waste generation in the head office is not monitored. Overall, all power plants strictly comply with the proper management and disposal of wastes in relation to RA 9003 and RA 6969 of DENR EMB.

#### **Discussion on Opportunities**

PERC is looking forward to implementing more projects focused on upscaling wastes to be converted into more useful materials. The Company will also look at expanding the eco-brick project to involve more stakeholders. Another project under study is the provision of mobile libraries converted from a container van. These and other recycling initiatives will be more formalized and monitored.

#### Hazardous Waste

Disclosure	Quantity	Units
Total weight of hazardous waste generated		
Used lead acid batteries (D406)	80	kg
Used oil (I101)	11,745	Liters
Busted fluorescent lamps (D407)	75	kg
Waste electrical and electronic equipment (M506)	1,478	kg
Other hazardous waste	48,532	kg
Total weight of hazardous waste transported/disposed properly	60,905	kg

#### Hazardous waste management

Discussion on Impacts and Risks: Where they occur, stakeholders affected, and management approach

Renewable energy power plants generate much less hazardous wastes compared to fossil fuel power plants. Such wastes have potential impact on the environment and human health if not properly handled. Risks applicable to PERC's operations include accidental spills, deliberate releases into the environment, improper storage, and improper disposal.

All PERC power plant operations comply with DENR rules and regulations on hazardous waste handling, storage, transport, and treatment/disposal. Each project site has a Pollution Control Officer (PCO) who is responsible for organizing the collection, transportation, , and disposal of hazardous waste off-site. In MGPP, the monitoring and management of hazardous waste has been formalized in the *Management of Waste from Geothermal Operation* manual.

Prior to disposal, all hazardous wastes are stored in impermeable and covered bins within a designated onsite hazardous waste storage facility. Training for hazardous waste handling and storage is also provided for personnel such as security, janitorial, and third party contractors, who may come into contact with the hazardous waste.

Used oil from the wind and geothermal power plants are disposed in partnership with *Bantay Langis*, the used oil recycling program of ABS-CBN Lingkod Kapamilya Foundation, Inc. (ALKFI). PERC donates the monetary value of the used oil to ALKFI, which goes to the Foundation's environmental protection programs.

All other hazardous wastes are transported and treated by hazardous waste transporters and treaters accredited by DENR. All treated wastes are issued with a Certificate of Treatment/Disposal by the partner treater.

#### **Discussion on Opportunities**

PERC may extend the partnership with ALKFI for hazardous waste to other projects. Current protocols, procedures, and technologies used may also be assessed to see if there are ways to minimize the generation of hazardous waste. An onsite audit of hazardous waste treaters' facilities may also be conducted to ensure that the hazardous wastes are treated properly.

#### **Effluents**

Disclosure	Quantity	Units
Total volume of water discharges	8,085	m³
Percent of wastewater recycled	0	%

#### **Effluents**

#### Discussion on Impacts and Risks: Where they occur, stakeholders affected, and management approach

Improper wastewater discharge has a negative effect on the environment through pollution, increased sedimentation, and potentially spreading of diseases. It also opens the Company to legal repercussions.

All the power plants generate domestic wastewater. The wastewater goes through a three-chambered septic tank with concrete flooring. Once full, the septic tank is siphoned by an accredited third party contractor for proper disposal. The building where the head office is located also has its own septic tank.

In addition to effluents, MGPP also monitors the water quality of the brine used in its turbines.

MGPP uses a single-flash, condensing steam power cycle. The setup pumps hot water at high pressure from the reservoir into a "flash tank" on the surface. Because the flash tank is at a much lower temperature, the hot water quickly "flashes" into steam. The steam powers the turbines that generate electricity. Afterwards, the steam is cooled and condenses back into water (the brine). The brine is dumped into a thermal pond to allow further cooling, before it is reinjected into the ground through the reinjection wells.

The brine is not considered "effluent" because it is not discharged into the environment after use, but is still monitored because it may contain heavy metals that could contaminate groundwater. It is monitored through regular sampling and checking of its components.

#### **Discussion on Opportunities**

PERC will continue to research on and study available technologies that may help in managing water discharges. The Company will also continue to ensure compliance with regulatory obligations and ensure that any water discharge will not harm the environment and surrounding communities.

# Environmental compliance

# **Non-compliance with Environmental Laws and Regulations**

Disclosure	Quantity	Units
Total amount of monetary fines for non-compliance with environmental laws and/or regulations	0	PhP
No. of non-monetary sanctions for non-compliance with environmental laws and/or regulations	0	#
No. of cases resolved through dispute resolution mechanism	0	#

#### **Environmental compliance**

# Discussion on Impacts and Risks: Where they occur, stakeholders affected, and management approach

PERC prioritizes compliance with all environmental laws applicable to the Company's operations. Any non-compliance has regulatory risk, resulting in fines and/or sanctions which would affect the Company's credibility or worse disrupt the Company's operations. More importantly, the risk of actual environmental damage may also affect the Company's relationship with surrounding communities. Reputational risk is also present, as non-compliance may result in the stakeholders losing confidence in PERC.

PERC's approach in implementing compliance is to ensure that each project site has a DENR-accredited Pollution Control Officer (PCO) who is responsible for complying with permitting and reportorial requirements. An annual strategic and assessment planning is conducted with the PCOs in order to assess and strategize plans and programs for the coming year. PERC's good relationship with the local community also gives it the opportunity to investigate or remedy potential complaints before it becomes a regulatory issue.

In 2022, PERC did not receive any monetary fines nor non-monetary sanctions for non-compliance with environmental laws.

# **Discussion on Opportunities**

PERC will continue to foster good relationships with regulating agencies and local communities to ensure that environmental issues are easily monitored, documented, and remedied. PERC will also capitalize on existing collaborative and online tools to allow for a centralized monitoring and documentation among the PCOs. PERC will also explore on how to use analytics to better understand environmental data and enable the Company to predict and anticipate possible environmental issues.

# SOCIAL

# **Employee Management**

# **Employee Hiring and Benefits**

# Employee data

Disclosure	Quantity	Units
Total number of employees <sup>1</sup>	154	
a. Number of female employees	47	#
b. Number of male employees	107	#
Attrition rate <sup>2</sup>	6.49	%
Ratio of lowest paid employee against minimum wage	1.55:1*	ratio

<sup>\*</sup>Lowest-paid employee is paid 1.43x the minimum wage.

# Employee benefits

List of Donofits	V/NI	FEMALE		M	ALE
List of Benefits	Y/N	% coverage	% availed	% coverage	% availed
SSS	Υ	100%	33%	100%	44%
PhilHealth	Υ	100%	9%	100%	0%
Pag-ibig	Υ	100%	15%	100%	7%
Parental leaves <sup>1</sup>	Υ	80%	21%	90%	6%
Vacation leaves	Υ	100%	87%	100%	81%
Sick leaves	Υ	100%	50%	100%	44%
Medical benefits (aside from PhilHealth)	Y	100% coverage for female and male 516 utilization of Principal members 306 utilization of Dependents As of August 2021 to December 2022			
Housing assistance (aside from Pag-ibig)	N				
Retirement fund (aside from SSS)	Υ	100%	P53.545M	100%	0
Further education support	Υ	Certification trainings			
Company stock options	N				
Telecommuting	N				
Flexible-working Hours	Υ	85%	68%	68%	47%

COVERAGE – Proportion of employees who are entitled to receive that benefit. Unless otherwise stated, discussion on coverage is based on total number of male and female permanent employees.

AVAILED – Proportion of covered permanent employees who used the benefit

#### **Employee hiring and benefits**

Discussion on Impacts and Risks: Where they occur, stakeholders affected, and management approach

Due to its technical operations, PERC requires personnel with highly technical skill sets. Because of this, there is high competition among energy companies for skilled personnel.

<sup>1</sup> Disclosure includes permanent employees only

<sup>2</sup> Attrition rate = (no. of new hires – no. of turnover)/(average of total no. of employees of previous year and total no. of employees of current year. May also be considered as Labor Turnover.

<sup>1</sup> Parental Leaves include Maternity, Paternity, and Solo Parent leaves

The Company implements stringent, non-discriminatory applicant screenings to ensure not only skills and job match, but diversity in the workforce. The Company also continuously studies industry best practices in compensation and benefits to create competitive and attractive employment offers to new hires.

Once hired, employees benefit from a strong mentor-mentee approach, where coaching and in-house training are extensively practiced. Reporting lines among senior management, middle management, and rank-and-file employees are kept simple and non-bureaucratic to encourage constant communication and learning across all levels. These ensure that strong work ethics are passed on and cultivated among the staff.

PERC offers competitive compensation and employee benefits and promotes work-life balance. To keep talents within the Company, PERC invests in employee well-being programs to maintain high morale and keep employee turn-over low. The Company also promotes teamwork by ensuring proper turnover of tasks during leaves of absence. This allows the employee to take time off when needed, while ensuring continued function of the business unit during his/her absence. Employees are also provided with career and professional growth opportunities to maximize their talents and abilities.

PERC also provides further educational support by sending its staff to various certification trainings. Key staff are sent to supervisory and managerial training courses in the Asian Institute of Management (AIM). Engineers are also sent to attend technical courses overseas in geothermal, wind, and solar power plant operations and management.

# **Discussion on Opportunities**

To further promote work-life balance among employees, PERC will explore the applicability of telecommuting to allow the staff to have more time with their families. Furthermore, as the Company grows and become more profitable, PERC will study how it can provide additional incentives and long-term benefits to its employees.

# **Employee Training and Development**

Disclosure	Quantity	Units
Total training hours provided to employees	5,087	hours
a. Female employees	693	hours
b. Male employees	4,394	hours
Average training hours provided to employees	33.04	hours/employee
a. Female employees	41.07	hours/employee
b. Male employees	14.75	hours/employee

# **Employee training and development**

Discussion on Impacts and Risks: Where they occur, stakeholders affected, and management approach

As a Company operating in a highly technical field, PERC needs to constantly update its employees' knowledge and expertise. Since PERC personnel consists of highly trained individuals with a specific set of technical skills, the Company identifies employee piracy by other energy companies as a risk.

To address this, the Company continuously provides in-house and external trainings to employees to promote career and professional growth. There is also a service bond for every training rendered, depending on the total training cost.

#### **Discussion on Opportunities**

PERC will continue to provide trainings to the employees. This will also serve as venues to identify future leaders of the Company to ensure business sustainability. Career development activities also allow the HR Department to review career gaps and design more effective training programs for employees.

# **Labor-Management Relations**

Disclosure	Quantity	Units
% of employees covered with Collective Bargaining Agreements	0	%
Number of consultations conducted with employees concerning employee-related policies	Not Applicable	#

PERC employees are not covered by a Collective Bargaining Agreement.

#### **Labor-Management relations**

Discussion on Impacts and Risks: Where they occur, stakeholders affected, and management approach

Good relationships between PERC management and employees is necessary to PERC's business sustainability. Risks related to labor-management relation include business disruptions due to potential negative impact of employee-employer or employee-employee conflicts. To address these risks, PERC ensures that platforms for grievances are well-established and communicated to employees.

PERC employs a peace mechanism to resolve employees' grievances and concerns with other employees. In the mechanism, the employees are advised to try to resolve the grievances as close to the source as possible through informal or verbal means. If the matter still cannot be resolved, the process continues and becomes formal, wherein complainants must submit a written complaint to be followed by a mediation meeting. Should the parties fail to reach amicable settlement, the grievance shall be elevated before a panel of three (3) members to finally resolve the dispute.

At the management level, employees are consulted, usually informally or through direct communication, if there are issues or concerns that could affect how they work, such as policy changes. To ensure a good working environment, the Company also organizes teambuilding sessions and social gatherings among employees. These activities enable the group to form a strong bond among one another and to promote teamwork.

#### **Discussion on Opportunities**

To further strengthen labor-management relations, PERC will promote more open dialogues and communication across all levels of function. PERC will also design and distribute a PERC Employee Handbook to help the employees understand PERC's corporate culture, core values, and principles. The Handbook will also contain operational guidelines that will equip the staff to work harmoniously with others and to help them adapt, innovate, and evolve as a PERC employee and as a person. Furthermore, PERC will continue to offer career improvement and work-life balance opportunities so the employees will feel valued and inspired.

# **Diversity and Equal Opportunity**

Disclosure	Quantity	Units
% of female workers in the workforce	47	%
% of male workers in the workforce	107	%
Number of employees from indigenous communities and/or vulnerable sector*	0	#

<sup>\*</sup>Vulnerable sector includes, elderly, persons with disabilities, vulnerable women, refugees, migrants, internally displaced persons, people living with HIV and other diseases, solo parents, and the poor or the base of the pyramid (BOP; Class D and E).

#### Diversity and equal opportunity

# Discussion on Impacts and Risks: Where they occur, stakeholders affected, and management approach

PERC values diversity by observing non-discriminatory practices in the hiring process. PERC focuses on capabilities, skills, and qualifications of potential employees. This allows PERC to reduce risks associated with lack of diversity, including unwanted limitations in perspectives that can affect effective product and service development and highly-informed decision making. Promoting diversity can also help manage risks to brand and reputation.

The Company has started providing more local and international training in management and energy systems for female employees. Female engineers are also assigned to take on more supervisory roles in resource management and operations.

PERC is also providing opportunities to hire from local communities for the upkeep and simple maintenance works in the power plant sites. In PWEI, local communities were trained to install the geotextile and cocofibers used for slope stabilization.

### **Discussion on Opportunities**

PERC recognizes that there are still opportunities to explore in terms of increasing female participation in traditionally male-dominated units such as in operations, which can positively impact brand and reputation and organizational perspectives.

The Company will continue the increased training opportunities and availability of supervisory/managerial roles for female engineers.

# Workplace Conditions, Labor Standards, and Human Rights

# Occupational Health and Safety

occupational fredict and ourcey				
Disclosure	Quantity	Units		
Safe Man-Hours <sup>1</sup>	517,378	Man-hours		
No. of work-related injuries	1	#		
No. of work-related fatalities	0	#		
No. of work related ill-health	0	#		
No. of safety drills/trainings	406	hours		

<sup>&</sup>lt;sup>1</sup> Safe man-hours for 2022.

#### Occupational health and safety

#### Discussion on Impacts and Risks: Where they occur, stakeholders affected, and management approach

Given the nature of renewable energy power plants, there are several safety-related risks. For example, there are risks associated with working on heights for wind farm operations. The plants are also exposed to risks like earthquakes, fires, typhoons, and other natural disasters, which may result in safety incidents. There are also manmade risks such as risks in operating large equipment and working with chemicals and hazardous materials.

To mitigate these risks, standard operating procedures for health and safety of the highest standards are observed. This is to ensure a safe working environment for employees. There are Safety and Security Officers assigned to all sites to ensure that safety and health standards are implemented. Since there is a risk in working at heights, PERC provides trainings and certifications specifically for that job. Annual first-aid drills are done in all sites.

There are also annual OHS seminars and trainings to ensure that employees are updated on best practices in health and safety. In 2022, 406 employee training hours were dedicated to health and safety training. To further promote a culture of safety, the Company gives incentive tokens to employees if they are able to perform with no lost time accident.

As a result of PERC's safety program and initiatives, PERC's operating power facilities have been recognized for excellence in occupational safety by the DOE and Safety and Health Association of the Philippine Energy Sector, Inc. (SHAPES, Inc.).

#### **Discussion on Opportunities**

PERC will continue to cultivate the culture of health and safety across its operations. The Company will work continuously with other OHS practitioners to enable a sharing of best practices in OHS.

# **Labor Laws and Human Rights**

Disclosure	Quantity	Units
No. of legal actions or employee grievances involving forced or child labor	0	#

# Do you have policies that explicitly disallows violations of labor laws and human rights (e.g. harassment, bullying) in the workplace?

Topic	Y/N	If Yes, cite reference in the Company policy
Forced labor	No	
Child labor	No	
Human rights	No	

#### Labor laws and human rights

#### Discussion on Impacts and Risks: Where they occur, stakeholders affected, and management approach

PERC ensures ethical business by abiding by its Code of Ethics and Business Conduct. While forced labor, child labor, and human rights are not explicitly discussed in formal policies, existing laws and regulations on labor and human rights are deemed written in the Company's policies and are strictly observed as part of the Company's compliance with all national and local laws and regulations around these issues.

#### **Discussion on Opportunities**

There is an opportunity for PERC to strengthen its commitment to the promotion of human rights. PERC could include in its Company policies, specific provisions on human rights, including anti-child labor, anti-forced labor, and respect for vulnerable groups.

# **Supply Chain Management**

# Do you have a supplier accreditation policy? If yes, please attach the policy or link to the policy: YES

Procurement Shared Services (PSS) is a shared procurement services organization for all YGC members, including PERC and its subsidiaries. It is responsible for providing essential procurement shared services to YGC members including, but not limited to, vendor management, strategic sourcing of repetitive items, management of big ticket purchases, enterprise spend analysis, and procurement risk management. It also develops, implements, and enforces procurement policies, procedures, guidelines, and practices for all YGC members. Aside from this, PERC also has its own Supplier Accreditation Policy.

# **Procurement Shared Services (PSS) Supplier Accreditation Policy:**

Topic	Y/N	Link or reference to policy
Environmental performance	N	Not explicitly mentioned in the PSS Supplier Accreditation Policy, but potential suppliers must submit copies of relevant valid environmental permits as part of the Supplier Profile Form required for accreditation.
Forced labor	N	Not explicitly mentioned in the PSS Supplier Accreditation Policy, but it is implicit due to suppliers being required to comply with all laws.
Child labor	N	Not explicitly mentioned in the PSS Supplier Accreditation Policy, but it is implicit due to suppliers being required to comply with all laws.
Human rights	N	Not explicitly mentioned in the PSS Supplier Accreditation Policy, but it is implicit due to suppliers being required to comply with all laws.
Bribery and corruption	Υ	Code of Ethics for Suppliers, section on Bribes, Kickbacks, and Gifts from Suppliers

# **PERC Supplier Accreditation Policy:**

Topic	Y/N	Link or reference to policy
Environmental	N	PERC-OP-01A Accreditation of Suppliers
performance	IN	Required environmental permits, if any
Forced labor N		Not explicitly mentioned in the PERC Supplier Accreditation Policy, but it is
Forced labor	IN	implicit due to suppliers being required to comply with all laws.
Child labor	N	Not explicitly mentioned in the PERC Supplier Accreditation Policy, but it is
Ciliu iabol	IN	implicit due to suppliers being required to comply with all laws.

Human rights	N	Not explicitly mentioned in the PERC Supplier Accreditation Policy, but it is implicit due to suppliers being required to comply with all laws.
Bribery and corruption	Υ	Section 18: Bribery as cause for blacklisting of accredited supplier

#### Supply chain management

# Discussion on Impacts and Risks: Where they occur, stakeholders affected, and management approach

PERC identifies possible risks related to uncontrollable external factors (e.g. a pandemic) that have a large impact on the general economy and could possibly affect PERC's supply schedules and availability. To mitigate this, PERC partners with international and local suppliers with good track record and credibility. These firms are known to have good practices in business continuity and are backed by strong financial and management foundation.

The PERC supplier accreditation process is subject to the following:

- 1. Supplier's submission of required documents;
- 2. Site visit of PERC Purchasing and Logistics;
- 3. Report on site visit, quality of items delivered, and interview of the Supplier's various suppliers and other customers; and
- 4. Review and approval by the Accreditation Committee.

Suppliers are assessed based on credentials of the company, including its track record on compliance with existing laws and regulations, price and credit terms, span of business to other clientele, years in business, capitalization, and successful transactions with others.

PERC reviews the list of accredited suppliers annually. Product and service review include the following criteria: quality of products and services in compliance with requirements, compliance with delivery time, competitive prices and terms of payments, timely responses to queries, and after-sales service. In addition, under provision No. 18 of the PERC's Supplier Accreditation Policy, suppliers are blacklisted if found to be bribing anybody in the Company.

At present, the PERC accreditation policy does not include assessment of environmental and social risks, aside from required regulatory compliance (e.g. DENR permits, DOLE clearance, etc.). The policy is also limited to Tier 1 suppliers, so this may affect the effectiveness of suppliers' assessment and key supply chain risks may be overlooked.

# **Discussion on Opportunities**

PERC may explore enhancing supplier assessment to include other sustainability criteria. Moreover, PERC can also work on including Tier 2 suppliers (sub-suppliers) to enhance evaluation and minimize exposure to supply chain risks.

# Relationship with Community Significant Impacts on Local Communities

Operations with significant (positive or negative) impacts on local communities (exclude CSR projects; this has to be business operations)	Location	Vulnerable groups (if applicable)	Does the particular operation have impacts on indigenous people (Y/N)?	Collective or individual rights that have been identified that or particular concern for the community	Mitigating measures (if negative) or enhancement measures (if positive)
Maibarara Geothermal Power Project	Sto. Tomas, Batangas	Not Applicable	No	Odor coming from the geothermal plant caused by H <sub>2</sub> S	Continuous Air quality Monitoring System (CAMS) installed near facility, shows H <sub>2</sub> S concentrations are within or below DENR standards  Constant engagement with community to educate them on plant operations and reassure compliance with DENR
Nabas Wind Power Project	Nabas- Malay, Aklan	Not Applicable	No	Local hiring for applicable jobs	Health, Education, and Livelihood Projects
Tarlac Solar Power Project	Tarlac City	Not Applicable	No	Local hiring for applicable jobs	Health, Education, and Livelihood Projects

<sup>\*</sup>Vulnerable sector includes children and youth, elderly, persons with disabilities, vulnerable women, refugees, migrants, internally displaced persons, people living with HIV and other diseases, solo parents, and the poor or the base of the pyramid (BOP; Class D and E)

For operations that are affecting IPs, indicate the total number of Free and Prior Informed Consent (FPIC) undergoing consultations and Certification Preconditions (CPs) secured and still operational and provide a copy or link to the certificates if available: **NOT APPLICABLE** 

Certificates	Quantity	Units
FPIC process is still undergoing	Not Applicable	#

# Significant impacts on local communities

Discussion on Impacts and Risks: Where they occur, stakeholders affected, and management approach

As an operator of RE generation facilities, PERC has much less impact on the local community compared to standard fossil fuel power plants. However, impacts still exist through potential air pollution from the power

plants (geothermal) and competition for water resources. PERC mitigates these by complying with all environmental regulations and consistent engagement with the community.

An example of this is the engagement between MGPP and a nearby residential community. The residential community complained of foul odor coming from operations. The odor was hydrogen sulfide ( $H_2S$ ), which is a gas that is inherent in all geothermal fields and is not "generated". In 2013, MGPP installed two Continuous Air Quality Monitoring Stations (CAMS) to monitor  $H_2S$ : one in the upwind and one in the downwind side of the project area, about 400-500m from the power plant complex.

Results of the CAMS show that  $H_2S$  levels are below the DENR ambient limit of 0.07ppm. Additional air quality monitoring through the services of an independent third-party has been implemented since 2015, even if complaints were not coming from residents nearest the community, but from an affluent gated community farther away from the project site. MGPP continues to hold dialogues with the community by giving numerous presentations explaining how a geothermal power plant operates and how its environmental and social impact are mitigated and managed.

PERC's projects involving the local communities have also received recognition both locally and internationally. Some of these include:

- 2017: PWEI was awarded by Asian Power Magazine with the 2017 Environmental Upgrade of the Year
  Award for its innovative environmental protection program that simultaneously enhances the
  ecotourism value of the area while providing livelihood and skills development for its host
  communities;
- 2018: PWEI received a citation from DENR, commending its efforts on the site rehabilitation and restoration. In the citation, DENR requested to present its environmental programs to other contractors and project developers in Aklan to serve as guide and model;
- 2019: PSC was chosen by ASEAN Business Awards as the Philippine winner; and
- **2017 to 2019**: PERC received the Outstanding Community Awards from PEZA for three (3) consecutive years.
- **2020**: PWEI received the Top Community Care Award from MORS' Asia Corporate Excellence & Sustainability Awards (ACES)
- 2020: PSC became a Hall of Fame Awardee of PEZA's Outstanding Community Awards

#### **Discussion on Opportunities**

To improve further the relationship with communities, PERC will continue its CSR program under the *We Power H.E.L.P.* banner. The Company will also assist the communities so that they could access RE incentives, such as the ER1-94 Benefit to Host Communities from the DOE. PERC will assist them in terms of drafting project proposals, opening bank accounts, and implementing and monitoring approved projects.

# **Customer Management**

# **Customer Satisfaction**

Disclosure	Score	Did a third party conduct the customer satisfaction study (Y/N)?
Customer satisfaction	None	Not Applicable

# **Customer management**

Discussion on Impacts and Risks: Where they occur, stakeholders affected, and management approach

As an energy generator, PERC's customers are retail electricity suppliers, Wholesale Electricity Spot Market (WESM) participants, and the government as represented by the National Transmission Corporation (TransCo). Risks in customer management include being unable to meet contractual demands due to force majeure or abrupt changes in government policies, which may lead to decreased customer satisfaction and possible termination of supply contract.

To mitigate this risk, PERC ensures a good relationship with its customers through constant meetings and dialogues.

#### **Discussion on Opportunities**

Currently, PERC does not have a formal survey questionnaire to score customer satisfaction, but this can be included as one area for improving future customer management.

# **Health and Safety**

Disclosure	Quantity	Units
No. of substantiated complaints on product or service health and safety*	0	#
No. of complaints addressed	0	#

<sup>\*</sup>Substantiated complaints include complaints from customers that went through the organization's formal communication channels and grievance mechanisms as well as complaints that were lodged to and acted upon by government agencies.

#### **Health and Safety**

**Discussion on Impacts and Risks: Where they occur, stakeholders affected, and management approach**PERC considers the health and safety of its product (electricity from renewable energy) to be a top priority.
Risks include potential damage to equipment and loss of life.

PERC supplies electricity from renewable energy to the grid. Prior to the start of any project, a Grid Impact Study is done with the National Grid Corporation of the Philippines (NGCP) to ensure that the grid can handle the generated electricity. From the geothermal steam turbines, wind turbines, and solar panels, the electricity goes to the switchyard then to a substation so it can be safely (with correct voltage) distributed through the transmission lines, and finally to household and industrial end-users.

#### **Discussion on Opportunities**

PERC is currently evaluating its policies to ensure that it continues to protect customer health and safety and that the policies are updated and compliant with current laws and regulations.

# Marketing and labelling

Disclosure	Quantity	Units
No. of substantiated complaints on marketing and labelling*	0	#
No. of complaints addressed	0	#

<sup>\*</sup>Substantiated complaints include complaints from customers that went through the organization's formal communication channels and grievance mechanisms as well as complaints that were lodged to and acted upon by government agencies.

Company marketing and labelling is not material to PERC, as its customers are retail electricity suppliers, WESM participants, and TRANSCO.

# **Customer privacy**

Disclosure	Quantity	Units
No. of substantiated complaints on customer privacy*	0	#
No. of complaints addressed	0	#
No. of customers, users and account holders whose information is used for secondary purposes	0	#

<sup>\*</sup>Substantiated complaints include complaints from customers that went through the organization's formal communication channels and grievance mechanisms as well as complaints that were lodged to and acted upon by government agencies.

# **Customer privacy**

# Discussion on Impacts and Risks: Where they occur, stakeholders affected, and management approach

As a matter of policy, PERC respects and upholds data privacy rights and ensure that all personal data collected from customers, suppliers, and other third parties are processed pursuant to the provisions of the Data Privacy Act of 2012. Risks due to loss of customer privacy include damage to the companies' reputation, disruption in operations, possible legal liabilities, and financial loss.

To mitigate the risk, PERC puts utmost importance to the privacy of its external and internal customers through the following data handling guidelines:

- PERC only collects data for the Company's business purpose and interest
- PERC receives consent from customers through signed Data Protection and Confidentiality Agreements
- The access to and use of collected data are only allowed by authorized representatives of PERC and are protected by adequate physical and digital protection.
- Data that are no longer necessary are deleted, except in cases identified by PERC's Legal and HR Departments.

PERC is also covered with Cyber Insurance Policy that includes protection to Data Privacy exposures. In 2022, PERC did not receive any substantiated complaints on customer privacy. PERC has also designated a Data Privacy Officer (DPO) and has implemented a Data Privacy Manual.

#### **Discussion on Opportunities**

PERC can still improve its adherence to the Data Privacy Act by strengthening its policies on data privacy and constant awareness promotion and education among its employees.

# **Data Security**

Disclosure	Quantity	Units
No. of data breaches, including leaks, thefts and losses of data	0	#

# **Data security**

# Discussion on Impacts and Risks: Where they occur, stakeholders affected, and management approach

Increased use of technology also increases the risks in cyberattacks and data breaches. This is a risk that is also recognized by PERC for its power plant and business operations. To mitigate the risk, PERC strengthened its IT infrastructure and processes. This includes security hardening, standardization, and implementation of IT policies and guidelines for all employees. PERC also ensures that Cyber Insurance is in place and up-to-date to mitigate cyber fraud and cybersecurity risks.

# **Discussion on Opportunities**

PERC's data security can be improved further by strengthening adherence to Data Privacy Act and ensuring that employees are aware on how to avoid data breaches and leaks.

# **UN SUSTAINABLE DEVELOPMENT GOALS**

# Product or Service Contribution to UN SDGs

Key products and services and its contribution to sustainable development.

Key Products and Services	Societal Value / Contribution to UN SDGs	Potential Negative Impact of Contribution	Management Approach to Negative Impact
	7.2 Increase in global percentage of		Environmental Impact Assessment (EIA) for project sites
	7.B Expand and	•	Site rehabilitation and protection through bioengineering measures
	services for developing	community for freshwater sources	Partnership with PAMB, LGUs, NGOs, local community, and other stakeholders for biodiversity protection
			Controlled usage of freshwater

PetroEnergy Resources Corporation (PERC) renewable energy (RE) subsidiary PetroGreen Energy Corporation, has equity ownership in three (3) companies that operate five (5) separate power stations:

- Maibarara Geothermal, Inc. (MGI), developer and operator of Maibarara-1 (20 MW) and Maibarara-2 (12 MW) Geothermal Power Project in Sto. Tomas, Batangas;
- PetroWind Energy, Inc. (PWEI), developer and operator of Nabas-1 (36 MW) and Nabas-2 (13.2 MW) Wind Power Project in Nabas-Malay, Aklan
- PetroSolar Corporation (PSC), developer and operator of Tarlac-1 (50 MWpc) and Tarlac-2 (20 MWpc Tarlac-2) Solar Power Project in Tarlac

Control No.:	
Form Type:	GFFS (rev 2006)

 NAME OF CURRENT ADDRESS:
 PETROENERGY RESOURCES CORPORATION AND SUBSIDIARIES

 TEL. NO.: COMPANY
 637-2917
 FAX NO.: PSIC: PSIC: 1193

If these are based on consolidated financial statements, please so indicate in the caption.

#### Table 1.Consolidated Statements of Financial Position

Г	51NANGIAL BATA 2022 2021		
l	FINANCIAL DATA	( in P'000 )	( in P'000 )
A.	ASSETS (A.1 + A.2 + A.3 + A.4 + A.5 + A.6 + A.7 + A.8 + A.9 + A.10)	16,819,812	13,215,193
Ë	A.1 Current Assets (A.1.1 + A.1.2 + A.1.3 + A.1.4 + A.1.5)	5,348,063	2,412,193
H	A.1.1 Cash and cash equivalents (A.1.1.1 + A.1.1.2 + A.1.1.3)	1,677,232	1,241,762
	A.1.1.1 On hand	4,034	4,024
	A.1.1.2 In domestic banks/entities	1,673,198	1,237,738
	A.1.1.3 In foreign banks/entities	1,010,100	-,,
	A.1.2 Trade and Other Receivables (A.1.2.1 + A.1.2.2)	452,193	392,663
	A.1.2.1 Due from domestic entities (A.1.2.1.1 + A.1.2.1.2 + A.1.2.1.3 + A.1.2.1.4)	414.324	347,364
	A.1.2.1.1 Due from customers (trade)	361,247	313,174
$\vdash$	A.1.2.1.2 Due from related parties	6,233	3,993
Н	A.1.2.1.3 Others, specify (A.1.2.1.3.1+A.1.2.1.3.2)	49,527	32,879
H	A.1.2.1.3.1 Accounts receivable - OPMC	2.682	2,682
	A.1.2.1.3.2 Subscription Receivables	2,002	8,300
Н	A.1.2.1.3.3 Others	46,844	21,897
Н	A.1.2.1.4 Allowance for doubtful accounts (negative entry)	-2,682	-2,682
⊢	A.1.2.2 Due from foreign entities, specify	37,868	45,300
l	(A.1.3.2.1 + A.1.3.2.2 + A.1.3.2.3 + A.1.3.2.4)	37,000	43,300
Н	A.1.2.2.1 Accounts receivable - Vaalco	37,868	45,300
Н	A.1.2.2.2	01,000	10,000
Н	A.1.2.2.3		
	A.1.2.2.4		
Н	A.1.3 Inventories (A.1.3.1 + A.1.3.2 + A.1.3.3 + A.1.3.4 + A.1.3.5 + A.1.3.6)	14.437	12.617
Н	A.1.3.1 Raw materials and supplies	11,101	12,011
Н	A.1.3.2 Goods in process (including unfinished goods, growing crops, unfinished		
Н	A.1.3.4 Merchandise/Goods in transit		
H	A.1.3.5 Unbilled Services (in case of service providers)		
Н	A.1.3.6 Others, specify (A.1.3.6.1+A.1.3.6.2)	14,437	12,617
⊢	A.1.3.6.1 Crude oil inventory	14,437	12,617
⊢	A.1.4 Financial Assets other than Cash/Receivables/Equity investments (A.1.4.1 +	7,540	7,587
	A.1.4.2 + A.1.4.3 + A.1.4.4+A.1.4.5+A.1.4.6)	7,040	7,307
	A.1.4.1 Financial Assets at Fair Value through Profit or Loss - issued by domestic	7,540	7,587
	entities (A.1.4.1.1 + A.1.4.1.2 + A.1.4.1.3 + A.1.4.1.4 + A.1.4.1.5)	·	•
Г	A.1.4.1.1 National Government		
	A.1.4.1.2 Public Financial Institutions		
	A.1.4.1.3 Public Non-Financial Institutions	7,540	7,587
	A.1.4.1.4 Private Financial Institutions		
ᆫ	A.1.4.1.5 Private Non-Financial Institutions		
	A.1.4.2 Held to Maturity Investments - issued by domestic entities		
_	(A.1.4.2.1 + A.1.4.2.2 + A.1.4.2.3 + A.1.4.2.4 + A.1.4.2.5)		
L	A.1.4.2.1 National Government		
⊢	A.1.4.2.2 Public Financial Institutions		
L	A.1.4.2.3 Public Non-Financial Institutions		
$\vdash$	A.1.4.2.4 Private Financial Institutions		
<b>—</b>	A.1.4.2.5 Private Non-Financial Institutions	I	

#### NOTE:

This general form is applicable to companies engaged in Agriculture, Fishery, Forestry, Mining, and Quarrying, Manufacturing, Electricity, Gas and Water, Construction, Wholesale and Retail Trade, Transportation, Storage and Communications, Hotels and Restaurants, Real Estate, Community, Social and Personal Services, other forms of production, and general business operations. This form is also applicable to other companies that do not have industry-specific Special Forms. Special forms shall be used by publicly-held companies and those engaged in non-bank financial intermediation activities, credit granting, and activities auxiliary to financial intermediation, which require secondary license from SEC.

Domestic corporations are those which are incorporated under Philippine laws or branches/subsidiaries of foreign corporations that are licensed to do business in the Philippines where the center of economic interest or activity is within the Philippines. On the other hand, foreign corporations are those that are incorporated abroad, including branches of Philippine corporations operating abroad.

Financial Institutions are corporations principally engaged in financial intermediation, facilitating financial intermediation, or auxiliary financial services. Non-Financial institutions refer to corporations that are primarily engaged in the production of market goods and non-financial services.

Control No.:

GFFS (rev 2006) Form Type:

1193

SPECIAL FORM FOR FINANCIAL STATEMENTS OF PUBLICLY-HELD AND INVESTMENT COMPANIES NAME OF PETROENERGY RESOURCES CORPORATION AND SUBSIDIARIES

CURRENT ADDRESS: 7th Floor JMT Building, ADB Avenue, Ortigas Center, Pasig City
TEL. NO.: 637-2917 FAX NO.: TEL. NO.: 637-2917
COMPANY OIL EXPLORATION PSIC:

If these are based on consolidated financial statements, please so indicate in the caption.

# **Table 1. Consolidated Statements of Financial Position**

FINANCIAL DATA	2022 (in P'000)	<b>2021</b> ( in P'000 )
A.1.4.3 Loans and Receivables - issued by domestic entities:		
(A.1.4.3.1 + A.1.4.3.2 + A.1.4.3.3 + A.1.4.3.4 + A.1.4.3.5) A.1.4.3.1 National Government	+	
A.1.4.3.2 Public Financial Institutions	1	
A.1.4.3.3 Public Non-Financial Institutions		
A.1.4.3.4 Private Financial Institutions		
A.1.4.3.5 Private Non-Financial Institutions A.1.4.4 Available-for-sale financial assets - issued by domestic entities:		
A. 1.4.4 Available-for-sale linancial assets - issued by domestic entities: (A.1.4.4.1 + A.1.4.4.2 + A.1.4.4.3 + A.1.4.4.4 + A.1.4.4.5)		
A.1.4.4.1 National Government		
A.1.4.4.2 Public Financial Institutions		
A.1.4.4.4 Private Financial Institutions	+	
A.1.4.4.4 Private Financial Institutions A.1.4.4.5 Private Non-Financial Institutions		
A.1.4.5 Financial Assets issued by foreign entities:		
A.1.4.5.1 Financial Assets at fair value through profit or loss		
A.1.4.5.2 Held-to-maturity investments A.1.4.5.3 Loans and Receivables		
A.1.4.5.4 Available-for-sale financial assets		
A.1.4.6 Allowance for decline in market value (negative entry)		
A.1.5 Other Current Assets (state separately material items) (A.1.5.1 + A.1.5.2 +	3,196,661	757,564
A.1.5.1 Advances to Contractor A.1.5.2 Supplies inventory	8.005 116,791	12.037 128,603
A.1.5.3 Restricted cash	2,063,388	572,178
A.1.5.4 Prepaid expenses	27,200	26,109
A.1.5.5 Short-term investments	946,044	40.00
A.1.5.6 Others - Prepaid Taxes, Refundable Deposit, Advances to Employees A.2 Property, plant, and equipment (A.2.1 + A.2.2 + A.2.3 + A.2.4 + A.2.5 + A.2.6 +	35,233 8,196,897	18,637 7,985,044
A.2. Property, plant, and equipment (A.2.1 + A.2.2 + A.2.3 + A.2.3 + A.2.5 + A.2.5 + A.2.5 + A.2.5 + A.2.6 + A.2.7 Building and improvements including leasehold improvement	42,548	7,965,044 41,591
A.2.3 Machinery and equipment (on hand and in transit)	173,541	164,394
A.2.4 Transportation/motor vehicles, automotive equipment, autos and trucks, and	76,959	55,638
A.2.5 Land and land improvements	385,933	380,584
A.2.5 Others, specify (A.2.5.1 + A.2.5.2 + A.2.5.3 + A.2.5.4 + A.2.5.5)  A.2.5.1 Wells, platforms and other facilities	11,952,921 2,400,854	11,276,343 2,222,351
A.2.5.2 FCRS and production Wells- Geothermal	1,711,103	1,617,442
A.2.5.3 Construction in Progess	569,839	169,851
A.2.5.4 Power plant	7,271,125	7,266,700
A.2.6 Appraisal increase, specify (A.2.6.1 + A.2.6.2 + A.2.6.3 + A.2.6.4)	+ +	
A.2.6.1 Cumulative translation adjustments	+	
A.2.6.3		
A.2.6.4		
A.2.7 Accumulated Depreciation/Depletion (negative entry)  A.2.8 Accumulated Impairment Loss or Reversal (if loss, negative entry)	-4.265.753 -169.253	-3.752.360 -181.146
A.3 Investments accounted for using the equity method (A.3.1 + A.3.2 + A.3.3 )	1,877,523	1,734,947
A.3.1 Equity in domestic subsidiaries/affiliates	1.877.523	1.734.947
A.3.2 Equity in foreign branches/subsidiaries/affiliates A.3.3 Others, specify (A.3.1.1 + A.3.2.1 + A.3.3.1 + A.3.3.4)	1	
A.3.3.1  A.3.3.1	1	
A.3.3.2		
A.3.3.3		
A.3.3.4	1 2/2	1010
A.4 Investment Property A.5 Biological Assets	1,612	1,612
A.6 Intangible Assets (A.6.1 + A.6.2)		
A.6.1 Major item/s, specify (A.6.1.1 + A.6.1.2 + A.6.1.3 + A.6.1.4)		
A.6.1.1 Software Licenses	1	
A.6.1.2 A.6.1.3	+ +	
A.6.1.4	+ +	
A.6.2 Others, specify (A.6.2.1 + A.6.2.2 + A.6.2.3 + A.6.2.4)		
A.6.2.1 Software Licenses - Accumulated Amortization		
A.6.2.2		
A.6.2.3	+	
A.7 Assets Classified as Held for Sale  A.8 Assets included in Disposal Groups Classified as Held Percentage	+ +	

Control No.:	
Form Type:	GEES (rov 2006)

NAME OF CORPORATION: PETROENERGY RESOURCES CORPORATION AND SUBSIDIARIES
CURRENT ADDRESS: 7th Floor JMT Building, ADB Avenue, Ortigas Center, Pasig City

TEL. NO.: 637-2917 FAX NO.:

COMPANY TYPE: OIL EXPLORATION PSIC: 1193

If these are based on consolidated financial statements, please so indicate in the caption.

# **Table 1. Consolidated Statements of Financial Position**

FINANCIAL DATA	2022 ( in P'000 )	<b>2021</b> (in P'000)
A.9 Long-term receivables (net of current portion) (A.9.1 + A.9.2 + A.9.3)		
A.9.1. From domestic entities, specify (A.9.1.1 + A.9.1.2 + A.9.1.3 + A.9.1.4)		
A.9.1.1		
A.9.1.2		
A.9.1.3		
A.9.1.4		
A.9.3 Allowance for doubtful accounts, net of current portion (negative entry)		
A.10 Other Assets (A.10.1 + A.10.2 + A.10.3 + A.10.4+A.10.5)	1,395,718	1,081,397
A.10.1 Deferred charges - net of amortization		
A.10.2 Deferred Income Tax	10,928	12,460
A.10.3 Advance/Miscellaneous deposits		
A.10.4 Others, specify (A.10.4.1 + A.10.4.2 + A.10.4.3 + A.10.4.4)	1,384,790	1,068,937
A.10.4.1 Deferred oil exploration costs	311,883	115,807
A.10.4.2 Input Vat, Intangibles and Other Non-Current Assets	455,883	368,876
A.10.4.3 Right of use of asset	342,615	363,245
A.10.4.4 Contract Assets	274,409	221,009
A.10.5 Allowance for write-down of deferred charges/bad accounts (negative entry)		
B. LIABILITIES (B.1 + B.2 + B.3 + B.4 + B.5)	4,442,490	4,901,379
B.1 Current Liabilities (B.1.1 + B.1.2 + B.1.3 + B.1.4 + B.1.5 + B.1.6 + B.1.7)	1,527,338	1,229,523
B.1.1 Trade and Other Payables to Domestic Entities	1,488,720	1,168,284
B.1.1.1 Loans/Notes Payables	947,145	827,883
B.1.1.2 Trade Payables		
B.1.1.4 Others, specify (B.1.1.4.1 + B.1.1.4.2 + B.1.1.4.3)	541,575	340,402
B.1.1.4.1 Accrued expenses	224,589	229,966
B.1.1.4.2 Withholding taxes payable	27,387	8,654
B.1.1.4.3 Accounts payable	263,327	88,644
B.1.1.4.4 Lease Liability-current	22,735	6,814
B.1.1.4.5 Others	3,537	6,324
B.1.3 Provisions		
B.1.4 Financial Liabilities (excluding Trade and Other Payables and Provisions)		
B.1.4.1		
B.1.4.4		
B.1.5 Liabilities for Current Tax	5,995	19,776
B.1.6 Deferred Tax Liabilities		
B.1.7 Others, specify (If material, state separately; indicate if the item is payable to	32,623	41,463
B.1.7.1 Dividends declared and not paid at balance sheet date		
B.1.7.2		
B.1.7.3		
B.1.7.4		
B.1.7.5		
B.1.7.2 Accrued Interest payable	32,623	41,463
B.1.7.6 Any other current liability in excess of 5% of Total Current Liabilities,		
B.1.7.6.1		
B.1.7.6.2		
B.1.7.6.3		

Control	No.:
---------	------

Form Type: GFFS (rev 2006)

1193

SPECIAL FORM FOR FINANCIAL STATEMENTS OF PUBLICLY-HELD AND INVESTMENT COMPANIES NAME OF CORPORATION: PETROENERGY RESOURCES CORPORATION AND SUBSIDIARIES

**CURRENT ADDRESS:** 

7th Floor JMT Building, ADB Avenue, Ortigas Center, Pasig City FAX NO.: TEL. NO.: 637-2917 OIL EXPLORATION PSIC: **COMPANY TYPE:** 

If these are based on consolidated financial statements, please so indicate in the caption.

# **Table 1. Consolidated Statements of Financial Position**

FINANCIAL DATA	2022 ( in P'000 )	<b>2021</b> ( in P'000 )
B.2 Long-term Debt - Non-current Interest-bearing Liabilities (B.2.1 + B.2.2 + B.2.3 + B.2.4 + B.2.5)	2,530,784	3,234,643
B.2.1 Domestic Public Financial Institutions		
B.2.2 Domestic Public Non-Financial Institutions	2,530,784	3,234,643
B.2.3 Domestic Private Financial Institutions		
B.2.4 Domestic Private Non-Financial Institutions		
B.2.5 Foreign Financial Institutions		
B.3 Indebtedness to Affiliates and Related Parties (Non-Current)		
B.4 Liabilities Included in the Disposal Groups Classified as Held for Sale		
B.5 Other Liabilities (B.5.1 + B.5.2)	384,368	437,213
B.5.1 Deferred Income Tax		
B.5.2 Others, specify (B.5.2.1 + B.5.2.2 + B.5.2.3 + B.5.2.4)	384,368	437,213
B.5.2.1 Asset retirement obligation	66,230	92,811
B.5.2.2 Accrued retirement liability		
B.5.2.3 Derivative liability		
B.5.2.4 Lease Liability- Non Current	306,060	326,015
B.5.2.5 Others	12,078	18,387
C. EQUITY (C.3 + C.4 + C.5 + C.6 + C.7 + C.8 + C.9+C.10)	12,377,322	8,313,815
C.1 Authorized Capital Stock (no. of shares, par value and total value; show details)	700,000	700,000
(C.1.1+C.1.2+C.1.3)	·	,
C.1.1 Common shares 700,000,000 shares, \$0.0245 par value	700,000	700,000
C.1.2 Preferred Shares		
C.1.3 Others		
C.2 Subscribed Capital Stock (no. of shares, par value and total value) (C.2.1 + C.2.2 + C.2.3)		
C.2.1 Common shares		
C.2.2 Preferred Shares		
C.3 Paid-up Capital Stock (C.3.1 + C.3.2)	568,712	568,712
C.3.1 Common shares	568,712	568,712
C.3.2 Preferred Shares		
C.4 Additional Paid-in Capital / Capital in excess of par value / Paid-in Surplus	2,156,679	2,156,679
C.5 Minority Interest	3,963,021	2,736,537
C.6 Others, specify (C.6.1 + C.6.2 + C.6.3 + C.6.4 + C.6.5)	2,506,297	189,361
C.6.1 Remeasurements of net accrued retirement liability	3,958	-4,571
C.6.2 Share in other comprehensive income of a Joint Venture	68	-617
C.6.3 Cumulative translation adjustment	114,500	114,500
C.6.4 Equity	736,717	80,049
C.6.5 Deposit for stock subscription	1,651,055	
C.7 Appraisal Surplus/Revaluation Increment in Property/Revaluation Surplus		
C.8 Retained Earnings (C.8.1 + C.8.2)	3,182,613	2,662,526
C.8.1 Appropriated		
C.8.2 Unappropriated	3,182,613	2,662,526
C.9 Head / Home Office Account (for Foreign Branches only)		
C.10 Cost of Stocks Held in Treasury ( <u>negative entry</u> )		
D. TOTAL LIABILITIES AND EQUITY (B + C)	16,819,812	13,215,193

Control No.:	
Form Type:	GFFS (rev 2006)

NAME OF CORPORATION: PETROENERGY RESOURCES CORPORATION AND SUBSIDIARIES 7th Floor JMT Building, ADB Avenue, Ortigas Center, Pasig City **CURRENT ADDRESS:** FAX NO.: TEL. NO.: 637-2917 PSIC: **COMPANY TYPE:** OIL EXPLORATION 1193

If these are based on consolidated financial statements, please so indicate in the caption.

# **Table 2: Consolidated Statements of Income**

	Table 2: Consolidated Statements of Inc		2024	2020	
	FINANCIAL DATA	2022	2021	2020	
<u> </u>		( in P'000 )	( in P'000 )	( in P'000 )	
Α.	REVENUE / INCOME (A.1 + A.2 + A.3)	2,733,821	2,391,752	2,465,658	
	A.1 Net Sales or Revenue / Receipts from Operations (manufacturing, mining, utilities, trade,	2,551,099	2,422,954	2,332,491	
-	services, etc.) (from Primary Activity)	24.542	100 107	444.000	
	A.2 Share in the Profit or Loss of Associates and Joint Ventures accounted for using the	81,513	100,127	111,266	
	A.3 Other Revenue (A.3.1 + A.3.2 + A.3.3 + A.3.4 + A.3.5)				
-	A.3.1 Rental Income from Land and Buildings				
_	A.3.2 Receipts from Sale of Merchandise (trading) (from Secondary Activity)				
$\vdash$	A.3.3 Sale of Real Estate or other Property and Equipment				
$\vdash$	A.3.4 Royalties, Franchise Fees, Copyrights (books, films, records, etc.)				
	A.3.5 Others, specify (A.3.5.1 + A.3.5.2 + A.3.5.3 + A.3.5.4 + A.3.5.5 +				
$\vdash$	A.3.5.6 + A.3.5.7) A.3.5.1 Rental Income, Equipment				
$\vdash$	A.3.5.2 Share in net income of a joint venture				
$\vdash$	·				
_	A.3.5.3 A.3.5.4				
$\vdash$					
_	A.3.5.5				
$\vdash$	A.3.5.6				
-	A.3.5.7	404 000	424 220	24.004	
	A.4 Other Income (non-operating) (A.4.1 + A.4.2 + A.4.3 + A.4.4)  A.4.1 Interest Income	101,209 51,154	-131,330 12,913	21,901 18,362	
_		51,154	12,913	18,362	
_	A.4.2 Dividend Income A.4.3 Gain / (Loss) from selling of Assets, specify				
$\vdash$	(A.4.3.1 + A.4.3.2 + A.4.3.3 + A.4.3.4 + A.4.3.5 + A.4.3.6 + A.4.3.7)  A.4.3.1 Gain on disposal of investment and derivative liability				
$\vdash$	A.4.3.2				
$\vdash$	A.4.3.4				
_	A.4.4 Others, specify (A.4.4.1 + A.4.4.2 + A.4.4.3 + A.4.4.4)	38,756	20,081	3,539	
-	A.4.4.1 Net unrealized gain on financial assets at FVPL	-47	20,001	-709	
$\vdash$	A.4.4.1 Net ullrealized gain on illiandial assets at FVFL  A.4.4.2 Miscellaneous	30,048	18,417	11,877	
$\vdash$	A.4.4.3 Net gain on foreign exchange	12,377	5,087	-3,501	
$\vdash$	A.4.4.4 Accretion expense	-3,622	-3,478	-3,501 -4,129	
$\vdash$	A.4.5 Impairment loss	11,299	-164,323	-4,123	
$\vdash$	COST OF GOODS SOLD (B.1 + B.2 + B.3)	11,299	-104,323		
<u>P.</u>	B.1 Cost of Goods Manufactured (B.1.1 + B.1.2 + B.1.3 + B.1.4 + B.1.5)				
$\vdash$	B.1.1 Direct Material Used				
$\vdash$	B.1.2 Direct Material Osed  B.1.2 Direct Labor				
	B.1.3 Other Manufacturing Cost / Overhead				
$\vdash$	B.1.4 Goods in Process, Beginning				
	B.1.5 Goods in Process, End (negative entry)				
	B.2 Finished Goods, Beginning				
	B.3 Finished Goods, End (negative entry)				
	COST OF SALES (C.1 + C.2 + C.3)				
<u>ان</u>	C.1 Purchases				
	C.2 Merchandise Inventory, Beginning				
	C.3 Merchandise Inventory, End (negative entry)				
$\vdash$	COST OF SERVICES, SPECIFY (D.1 + D.2 + D.3 + D.4 + D.5 + D.6)				
۳.	D.1				
$\vdash$	D.2				
Г	D.3				
	D.4				
	D.5				
	D.6				

Control No.:

Form Type: GFFS (rev 2006)

# SPECIAL FORM FOR FINANCIAL STATEMENTS OF PUBLICLY-HELD AND INVESTMENT COMPANIES

NAME OF CORPORATION: PETROENERGY RESOURCES CORPORATION AND SUBSIDIARIES

CURRENT ADDRESS: 7th Floor JMT Building, ADB Avenue, Ortigas Center, Pasig City

TEL. NO.: 637-2917 FAX NO.:

COMPANY TYPE: OIL EXPLORATION PSIC: 1193

If these are based on consolidated financial statements, please so indicate in the caption.

**Table 2: Consolidated Statements of Income** 

FINANCIAL DATA	2022	2021	2020
FINANCIAL DATA	( in P'000 )	( in P'000 )	( in P'000 )
E. OTHER DIRECT COSTS, SPECIFY (E.1 + E.2 + E.3 + E.4 + E.5 + E.6)	1,318,594	1,157,598	1,179,415
E.1 Oil production operating expenses	355,336	236,285	211,528
E.2 Depletion	85,287	76,513	82,237
E.3 Cost of electricity	879,792	822,326	909,577
E.4 Change in crude oil inventory	-1,821	22,474	-23,927
F. GROSS PROFIT (A - B - C - D - E)	1,415,227	1,234,154	1,286,243
G. OPERATING EXPENSES (G.1 + G.2 + G.3 + G.4)	221,232	180,826	211,402
G.1 Selling or Marketing Expenses			
G.2 Administrative Expenses	221,232	180,826	211,402
G.3 General Expenses			
G.4 Other Expenses, specify (G.4.1 + G.4.2 + G.4.3 + G.4.4 + G.4.5 +	G.4.6)		
G.4.1 Share in net loss of a joint venture			
G.4.2 Miscellaneous expense			
G.4.3 Research costs			
G.4.4			
G.4.5			
G.4.6			
H. FINANCE COSTS	292,325	333,376	386,788
I. NET INCOME (LOSS) BEFORE TAX ( F - G - H)	901,670	719,953	688,053
J. INCOME TAX EXPENSE (negative entry)	-38,593	-54,481	-41,862
L. Amount of (i) Post-Tax Profit or Loss of Discontinued Operations; a	ind		
(ii) Post-Tax Gain or Loss Recognized on theMeasurement of Fair Va	alue		
less Cost to Sell or on the Disposal of the Assets or Disposal Group	(s)		
constituting the Discontinued Operation (if any)			
L.1			
L.2			
M. Profit or Loss Attributable to Minority Interest	314,554	340,011	326,779
N. Profit or Loss Attributable to Equity Holders of the Parent	548,523	325,462	319,412

Control No.:

Form Type: GFFS (rev 2006)

# SPECIAL FORM FOR FINANCIAL STATEMENTS OF PUBLICLY-HELD AND INVESTMENT COMPANIES

NAME OF CORPORATION: PETROENERGY RESOURCES CORPORATION AND SUBSIDIARIES CURRENT ADDRESS: 7th Floor JMT Building, ADB Avenue, Ortigas Center, Pasig City

TEL. NO.: 637-2917 FAX NO.:

COMPANY TYPE: OIL EXPLORATION PSIC: 1193

If these are based on consolidated financial statements, please so indicate in the caption.

# Table 3. Consolidated Statements of Cash Flows

	Table 3. Consolidated Statements of	Casii Flows		
FINA	NCIAL DATA	2022 (in P'000)	2021 (in P'000)	<b>2020</b> ( in P'000 )
CASH FLOWS FROM OPERATING ACT	IVITIES	<u> </u>	` '	, ,
Net Income (Loss) Before Tax and	Extraordinary Items	901,670	719,953	688,053
	ome to Net Cash Provided by Operating Activities			
Net unrealized loss on derivati	ves			
Impairment loss		-11,299	164,323	500.400
Depreciation, depletion and ar		551,078	520,848	529,123
Share in net loss (income) of ju	oint venture	-81,513	-100,127	-111,266
Interest income Interest expense		-51,154 292.325	-12,913 333,376	-18,362 386,788
Net unrealized (gain) loss on fi	inancial accets at EVDI	292,325	-56	709
Write-off of deferred developm		71	-30	5,960
Accretion expense	ont oost	3,622	3,478	4,129
Dividend income		-79	-38	-72
Net unrealized forex (gain) los	S	-2,663	-292	817
	Gain on sale of property and equipment	-338	-530	-663
	Gain on disposal of investment			
Ţ.	Gain on change in estimate of ARO	-1,232	-4,355	
	Provision for probable losses	6,106	5,004	14,667
Changes in Assets and Liabilit	ies:			
Decrease (Increase) in:				
Receivables		-37,466	-116,827	59,858
Inventories				
Other Current Asse		-2,398,115	-39,357	10,638
Others, specify:	It is a	-2,507	-4,938	2,915
_	Contract asset	-74,120	-89,551	-132,687
Increase (Decrease) in:		450 400	20.004	50.075
Trade and Other P		153,102	39,324 9,494	56,275
Interest income received	Accrued retirement liability	-4,344 28,340	12,506	-3,019 19,281
Income taxes paid		-51,391	-47,761	-33,967
	Operating Activities (sum of above rows)	-779,931	1,391,563	1,479,177
CASH FLOWS FROM INVESTING ACTIV		-113,331	1,331,303	1,473,177
Net cash inflow from deconsolidation				
Proceeds from sale of property, plan		1,111	1,088	825
Additional investment in a joint ventu		1,111	1,000	020
Acquisitions of property, plant and e		-659,351	-203,768	-219,209
Acquisitions of intangibles	To Provide the Control of the Contro	-8,705	-1,417	-2,102
Decrease in short term investment		,	,	*
Others, specify: Increase in deferre	d oil exploration costs	-208,598	-59,035	-39,916
Deferred developm		-74,302	-15,482	-3,210
Dividends received		79	38	40,072
Increase in capitali				
	e) in other noncurrent assets	-61,405	73,585	3,578
Advances to contra		-45,778		
T.	contribution to) restricted cash			
	Investing Activities (sum of above rows)	-1,056,948	-204,990	-219,963
CASH FLOWS FROM FINANCING ACTI	VITIES			
Proceeds from:				
Loans		504.000	000 500	770 040
Long-term Debt	e form incurance of charge by the Derent Company	561,000	268,500	776,349
	s form issuance of shares by the Parent Company s subscription of capital stock to NCI	1,693,681		
	s subscription of capital stock to NCI s from deposits for future stock subscriptions	1,693,681		
	s from sale of interest to NCI	1,001,000	<del></del>	
Increase in Noncurrent liabilitie		+	<u> </u>	
Payments of:		+		
Others, specify (negative enti	v):	†	<u> </u>	
Dividence	ds paid by the Parent Company			
Dividence	ds to non-controlling interests	-122,800	-201,674	-79,500
Interest		-291,405	-287,786	-348,318
loan pay	ments	-1,155,921	-954,174	-1,369,699
Principa	I portion of lease liabilities	-37,490	-37,300	-36,596
Addition	al capital from noncontrolling interest			
	ds by the Parent Company	-28,436		
C. Net Cash Provided by (Used in	Financing Activities (sum of above rows)	2,269,685	-1,212,434	-1,057,764
FFECT OF FOREIGN EXCHANGE RAT	E CHANGES IN CASH AND CASH EQUIVALENTS	2,663	292	-817
NET INCREASE IN CASH AND CASH E	QUIVALENTS (A + B + C)	435,469	-25,570	200,634
Cash and Cash Equivalents				
Beginning of year End of year		1,241,762 1,677,232	1,267,332 1,241,762	1,066,698 1,267,332

Control No.:	
Form Type:	GFFS (rev 2006)

SPECIAL FORM FOR FINANCIAL STATEMENTS OF PUBLICLY-HELD AND INVESTMENT COMPANIES

NAME OF CORPORATION:
CURRENT ADDRESS:
The Floor JMT Building, ADB Avenue, Ortigas Center, Pasig City

TEL NO.:

637-2917
FAX NO.: TEL NO: 637-2917

COMPANY TYPE: OIL EXPLORATION

If these are based on consolidated financial statements, please so indicate in the caption. PSIC: 1193

	T	T	able 4. Cons	olidated Statem	ents of Change		1000				
FINANCIAL DATA	Capital Stock	Additional Paid- in Capital	Cumulative Translation	Retained Earnings Appropriated	Retained Earnings Unappropriated	(Amount in P	Remeasurement of Net Accrued Retirement	Share in OCI of a	Noncontrolling interest	Deposit for Stock Subscription	TOTAL
			Adjustment				Liability				
A. Balance, 31-Dec-19 A.1 Correction of Error (s)	568,712	2,156,679	114,500		2,017,652	80,049	-9,664	-457	2,338,339		7,265,810
A.1 Correction of Error (s)  A.2 Changes in Accounting Policy											
B. Restated Balance	568,712	2,156,679	114,500		2,017,652	80,049	-9,664	-457	2,338,339		7,265,810
C. Surplus							739	193	-2,516		-1,584
C.1 Surplus (Deficit) on Revaluation of Properties											
C.2 Surplus ( <u>Deficit</u> ) on Revaluation of Investments											
C.3 Currency Translation Differences C.4 Other Surplus (specify)							739	193	-2,516		-1,584
C.4.1 NCI attributed to the deconsolidated subsidiary							700		2,010		1,001
C.4.2 Remeasurement loss on net accrued liability							739		-2,537		-1,798
C.4.3 Share in OCI of a joint venture								193	21		215
C.4.4											
C.4.5  D. Net Income (Loss) for the Period					319,412				326,779		646,191
E. Dividends (negative entry)					319,412				-79,500		-79,500
F. Appropriation for (specify)									,		,
F.1 Reversal of appropriated RE											
F.2											
F.3											
F.4 F.5	1			-							
F.5 G. Issuance of Capital Stock	1			<del>                                     </del>	<del> </del>				<del>                                     </del>		
G.1 Common Stock									<u> </u>		
G.2 Preferred Stock											
G.3 Others											
H. Balance, 31-Dec-20	568,712	2,156,679	114,500		2,337,064	80,049	-8,925	-263	2,583,102		7,830,918
H.1 Correction of Error (s)											
H.2 Changes in Accounting Policy  I. Restated Balance	568,712	2,156,679	114,500		2,337,064	80,049	-8,925	-263	2,583,102		7,830,918
J. Surplus	300,712	2,130,079	114,300		2,337,004	00,049	4,354	-263	6,798		10,798
J.1 Surplus ( <u>Deficit</u> ) on Revaluation of Properties							1,001		0,100		10,700
J.2 Surplus (Deficit) on Revaluation of Investments											
J.3 Currency Translation Differences											
J.4 Other Surplus (specify)							4,354	-354	6,798		10,798
J.4.1 NCI attributed to the deconsolidated subsidiary							4054		0.000		44.400
J.4.2 Remeasurement loss on net accrued liability J.4.3 Share in OCI of a joint venture							4,354	-354	6,838		11,192
J.4.4 Share in Oct of a joint venture								-334	-39		-393
J.4.5											
K. Net Income (Loss) for the Period					325,462				340,011		665,472
L. Dividends (negative entry)									-201,674		-201,674
M. Appropriation for (specify)											
M.1 Reversal of appropriated RE											
M.2 M.3											
M.4											
M.5											
N. Issuance of Capital Stock									8,300		8,300
N.1 Common Stock									8,300		8,300
N.2 Preferred Stock											
N.3 Others  O. Balance, 31-Dec-21	568,712	2,156,679	114,500		2,662,526	80,049	-4,571	-617	2,736,537		8,313,815
O.1 Correction of Error (s)	500,712	2,100,019	114,300	-	2,002,320	00,049	-4,5/1	-017	2,100,001		0,010,010
0.2 Changes in Accounting Policy				1							
P. Restated Balance	568,712	2,156,679	114,500		2,662,526	80,049	-4,571	-617	2,736,537		8,313,815
Q. Surplus							8,676	539	1,216		10,431
Q.1 Surplus (Deficit) on Revaluation of Properties	1								-		
Q.2 Surplus (Deficit) on Revaluation of Investments		-		-	<u> </u>				-		
Q.3 Currency Translation Differences Q.4 Other Surplus (specify)							8,676	539	1,216		10,431
Q.4 Other Surplus (specify)  Q.4.1 NCI attributed to the deconsolidated subsidiary							0,076	539	1,210		10,431
Q.4.2 Remeasurement loss on net accrued liability				1			8,676		994		9,670
Q.4.3 Share in OCI of a joint venture								539			761
Q.4.4											
Q.4.4 Q.4.5											
Q.4.4 Q.4.5 R. Net Income (Loss) for the Period					548,523				314,554		863,077
Q.4.4 Q.4.5 R. Net Income (Loss) for the Period S. Dividends (negative entry)					548,523 -28,436	656 668			-122,800		-151,236
Q.4.4 Q.4.5 R. Net Income (Loss) for the Period S. Dividends (negative entry) T. Appropriation for (specify)						656,668					
Q.4.4 Q.4.5 R. Net Income (Loss) for the Period S. Dividends (negative entry)						656,668			-122,800		-151,236
0.4.4 0.4.5  R. Net Income (Loss) for the Period S. Dividends (negative entry) T. Appropriation for (specify) T.1 Reversal of appropriated RE T.2 Deposit for stock subscription T.3 Change in ownership without loss of control						656,668 656,668			-122,800 2,684,569 1,651,055 1,030,764	1,651,055	-151,236 3,341,236 1,651,055 1,687,431
Q.4.4 Q.4.5 R. Net Income (Loss) for the Period S. Dividends (negative entry) T. Appropriation for (specify) T.1 Reversal of appropriated RE T.2 Deposit for stock subscription T.3 Change in ownership without loss of control T.4 Interest in non-controlling interests - stock issuances									-122,800 2,684,569 1,651,055	1,651,055	-151,236 3,341,236 1,651,055
Q.4.4 Q.4.5 R. Net Income (Loss) for the Period S. Dividends (negative entry) T. Appropriation for (specify) T.1 Reversal of appropriated RE T.2 Deposit for stock subscription T.3. Change in ownership without loss of control T.4. Interest in non-controlling interests - stock issuances T.5									-122,800 2,684,569 1,651,055 1,030,764	1,651,055	-151,236 3,341,236 1,651,055 1,687,431
Q.4.4 Q.4.5 R. Net Income (Loss) for the Period S. Dividends (negative entry) T. Appropriation for (specify) T.1 Reversal of appropriated RE T.2 Deposit for slock subscription T.3 Change in ownership without loss of control T.4 Interest in non-controlling interests - stock issuances T.5 U. Issuance of Capital Stock									-122,800 2,684,569 1,651,055 1,030,764	1,651,055	-151,236 3,341,236 1,651,055 1,687,431
Q.4.4 Q.4.5 R. Net Income (Loss) for the Period S. Dividends (negative entry) T. Appropriation for (specify) T.1 Reversal of appropriated RE T.2 Deposit for stock subscription T.3 Change in ownership without loss of control T.4 Interest in non-controlling interests - stock issuances T.5 U. Issuance of Capital Stock U.1 Common Stock									-122,800 2,684,569 1,651,055 1,030,764	1,651,055	-151,236 3,341,236 1,651,055 1,687,431
Q.4.4 Q.4.5 R. Net Income (Loss) for the Period S. Dividends (negative entry) T. Appropriation for (specify) T.1 Reversal of appropriated RE T.2 Deposit for slock subscription T.3 Change in ownership without loss of control T.4 Interest in non-controlling interests - stock issuances T.5 U. Issuance of Capital Stock									-122,800 2,684,569 1,651,055 1,030,764	1,651,055	-151,236 3,341,236 1,651,055 1,687,431

NAME OF CORPORATION: PETROENERGY RESOURCES CORPORATION

CURRENT ADDRESS: 7th Floor JMT Building, ADB Avenue, Ortigas Center, Pasig City

TEL. NO.: 637-2917 FAX NO.:

COMPANY TYPE: OIL EXPLORATION

If these are based on consolidated financial statements, please so indicate in the caption.

**Table 1. Statements of Financial Position** 

	FINANCIAL BATA	2022	2021
	FINANCIAL DATA	( in P'000 )	( in P'000 )
Α.	ASSETS (A.1 + A.2 + A.3 + A.4 + A.5 + A.6 + A.7 + A.8 + A.9 + A.10)	3,752,276	3,442,731
	A.1 Current Assets (A.1.1 + A.1.2 + A.1.3 + A.1.4 + A.1.5)	406,898	403,427
	A.1.1 Cash and cash equivalents (A.1.1.1 + A.1.1.2 + A.1.1.3)	316,111	159,365
	A.1.1.1 On hand	1,608	1,608
	A.1.1.2 In domestic banks/entities	314,504	157,757
	A.1.1.3 In foreign banks/entities		
	A.1.2 Trade and Other Receivables (A.1.2.1 + A.1.2.2)	40,343	45,536
	A.1.2.1 Due from domestic entities (A.1.2.1.1 + A.1.2.1.2 + A.1.2.1.3 +	2,474	237
	A.1.2.1.1 Due from customers (trade)		
	A.1.2.1.2 Due from related parties		
	A.1.2.1.3 Others, specify (A.1.2.1.3.1+A.1.2.1.3.2)	5,157	2,919
	A.1.2.1.3.1 Accounts receivable - OPMC	2,682	2,682
	A.1.2.1.3.2 Interest receivable	146	39
	A.1.2.1.3.3 Others	2,328	198
	A.1.2.1.4 Allowance for doubtful accounts (negative entry)	-2,682	-2,682
	A.1.2.2 Due from foreign entities, specify	37,868	45,300
	A.1.2.2.1 Accounts receivable - Vaalco	37,868	45,300
	A.1.2.2.2		·
	A.1.2.2.3		
	A.1.2.2.4 Allowance for doubtful accounts (negative entry)		
	A.1.3 Inventories (A.1.3.1 + A.1.3.2 + A.1.3.3 + A.1.3.4 + A.1.3.5 + A.1.3.6)	14,437	12,617
	A.1.3.1 Raw materials and supplies		
	A.1.3.2 Goods in process (including unfinished goods, growing crops,		
	A.1.3.4 Merchandise/Goods in transit		
	A.1.3.5 Unbilled Services (in case of service providers)		
	A.1.3.6 Others, specify (A.1.3.6.1+A.1.3.6.2)	14,437	12,617
	A.1.3.6.1 Crude oil inventory	14,437	12,617
	A.1.3.6.2		
	A.1.4 Financial Assets other than Cash/Receivables/Equity investments (A.1.4.1 +	7,540	7,587
	A.1.4.1 Financial Assets at Fair Value through Profit or Loss - issued by	11,190	6,696
	A.1.4.1.1 National Government		
	A.1.4.1.2 Public Financial Institutions		
	A.1.4.1.3 Public Non-Financial Institutions	11,190	6,696
	A.1.4.1.4 Private Financial Institutions		
	A.1.4.1.5 Private Non-Financial Institutions		
	A.1.4.2 Held to Maturity Investments - issued by domestic entities		
	A.1.4.2.1 National Government		
	A.1.4.2.2 Public Financial Institutions		
	A.1.4.2.3 Public Non-Financial Institutions		
	A.1.4.2.4 Private Financial Institutions		
	A.1.4.2.5 Private Non-Financial Institutions		

#### NOTE:

This general form is applicable to companies engaged in Agriculture, Fishery, Forestry, Mining, and Quarrying, Manufacturing, Electricity, Gas and Water, Construction, Domestic corporations are those which are incorporated under Philippine laws or branches/subsidiaries of foreign corporations that are licensed to do business in the Financial Institutions are corporations principally engaged in financial intermediation, facilitating financial intermediation, or auxiliary financial services. Non-Financial institutions refer to corporations that are primarily engaged in the production of market goods and non-financial services.

NAME OF CORPORATION: PETROENERGY RESOURCES CORPORATION

CURRENT ADDRESS: 7th Floor JMT Building, ADB Avenue, Ortigas Center, Pasig City

TEL. NO.: 637-2917 FAX NO.:

COMPANY TYPE : OIL EXPLORATION

If these are based on consolidated financial statements, please so indicate in the caption.

# **Table 1. Statements of Financial Position**

FINANCIAL DATA	2022 (in P'000)	<b>2021</b> (in P'000)
A.1.4.3 Loans and Receivables - issued by domestic entities:	(	(
A.1.4.3.1 National Government		
A.1.4.3.2 Public Financial Institutions		
A.1.4.3.3 Public Non-Financial Institutions		
A.1.4.3.4 Private Financial Institutions		
A.1.4.3.5 Private Non-Financial Institutions		
A.1.4.4 Available-for-sale financial assets - issued by domestic entities:		
A.1.4.4.1 National Government		
A.1.4.4.2 Public Financial Institutions		
A.1.4.4.3 Public Non-Financial Institutions		
A.1.4.4.4 Private Financial Institutions		
A.1.4.4.5 Private Non-Financial Institutions		
A.1.4.5 Financial Assets issued by foreign entities: (A.1.4.5.1+A.1.4.5.2+A.1.4.5.3+A.1.4.5.4)		
A.1.4.5.1 Financial Assets at fair value through profit or loss		
A.1.4.5.2 Held-to-maturity investments		
A.1.4.5.3 Loans and Receivables		
A.1.4.5.4 Available-for-sale financial assets		
A.1.4.6 Allowance for decline in market value (negative entry)	-3,650	892
A.1.5 Other Current Assets (state separately material items) (A.1.5.1 + A.1.5.2 + A.1.5.3)	28,467	178,322
A.1.5.1 Short term investements more than 90days		
A.1.5.2 Creditable input VAT		
A.1.5.3 Others	28,467	178,322
A.2 Property, plant, and equipment (A.2.1 + A.2.2 + A.2.3 + A.2.4 + A.2.5 + A.2.6 + A.2.7+A.2.8)	790,481	671,254
A.2.2 Building and improvements including leasehold improvement	42,383	41,591
A.2.3 Machinery and equipment (on hand and in transit)	28,793	26,379
A.2.4 Transportation/motor vehicles, automotive equipment, autos and trucks, and delivery equipment	45,107	27,369
A.2.5 Others, specify (A.2.5.1 + A.2.5.2 + A.2.5.3 + A.2.5.4 + A.2.5.5)	2,231,602	2,041,205
A.2.5.1 Wells, platforms and other facilities	2,231,602	2,041,205
A.2.5.2		, ,
A.2.5.3		
A25.4		
A255		
A.2.6 Appraisal increase, specify (A.2.6.1 + A.2.6.2 + A.2.6.3 + A.2.6.4)		
A26.1		
A.2.6.2		
A.2.6.3		
A.2.6.4		
A.2.7 Accumulated Depreciation (negative entry)	-1,557,404	-1,465,290
A.2.8 Impairment Loss or Reversal (if loss, negative entry)		
A.3 Investments accounted for using the equity method (A.3.1 + A.3.2 + A.3.3)	2,165,058	2,165,058
A.3.1 Equity in domestic subsidiaries/affiliates	2,165,058	2,165,058
A.3.2 Equity in foreign branches/subsidiaries/affiliates		
A.3.3 Others, specify (A.3.1.1 + A.3.2.1 + A.3.3.1 + A.3.3.4)		
A.3.3.1		
A.3.3.2		
A.3.3.3		
A.3.3.4		
A.3.3.4 A.4 Investment Property	1 640	1 640
	1,612	1,612
A.5 Biological Assets		
A.6 Intangible Assets (A.6.1 + A.6.2)		
A.6.1 Major item/s, specify (A.6.1.1 + A.6.1.2 + A.6.1.3 + A.6.1.4)		
A.6.1.1		
A.6.1.2		
A.6.1.3		
A.7 Assets Classified as Held for Sale		
A.8 Assets included in Disposal Groups Classified as Held for Sale		

NAME OF CORPORATION:	PETROENERGY RESOURCES CORPORATION
CURRENT ADDRESS:	7th Floor JMT Building, ADB Avenue, Ortigas Center, Pasig City
TEL. NO.: 637-2917	FAX NO.:
COMPANY TYPE · OIL EXPLO	ORATION

If these are based on consolidated financial statements, please so indicate in the caption.

# **Table 1. Statements of Financial Position**

A.10.1 Deferred Tax asset	FINANCIAL DATA	2022 ( in P'000 )	<b>2021</b> (in P'000)
A.9.1. From domestic entities, specify (A.9.1.1 + A.9.1.2 + A.9.1.3 + A.9.1.4)  A.9.1.2  A.9.1.3  A.9.1.4  A.9.3. Allowance for doubtful accounts, net of current portion (negative entry)  A.10 Other Assets (A.10.1 + A.10.2 + A.10.3 + A.10.4+A.10.5)  388,227  201.3  A.10.1 Deferred Tax asset  6.5.40  8.7  A.10.2 Restricted Cash  A.10.2 Restricted Cash  A.10.4 Due from subsidiaries  A.10.4 Others, specify (A.10.4.1 + A.10.4.2 + A.10.4.3 + A.10.4.4 + A.10.4.5)  3.50,236  A.10.4 Due from subsidiaries  A.10.4 Others, specify (A.10.4.1 + A.10.4.2 + A.10.4.3 + A.10.4.4 + A.10.4.5)  3.50,236  A.10.4 Long term investment  A.10.4 Long term investment  A.10.4 Socrued retirement asset  4.10.5 Accrued retirement asset  4.10.5 Accrued retirement asset  5.10.4 Allowance for wither down of deferred charges/bad accounts (negative entry)  8. LABILITIES (B.1 + B.2 + B.3 + B.4 + B.5)  8. LABILITIES (B.1 + B.2 + B.3 + B.4 + B.5)  8. LABILITIES (B.1 + B.2 + B.3 + B.4 + B.5)  8. LABILITIES (B.1 + B.2 + B.3 + B.4 + B.5)  8. L.1.1 Trade and Other Payables to Domestic Entities  8. B.1.1 Trade and Other Payables to Domestic Entities  8. B.1.1 Trade and Other Payables to Domestic Entities  8. B.1.1 Trade and Other Payables to Related Parties, specify (B.1.1.3.1 + B.1.1.3.2 + B.1.1.3.3)  8. B.1.1.2 Trade Payables  8. B.1.1.3 Payables to Related Parties, specify (B.1.1.3.1 + B.1.1.3.2 + B.1.1.3.3)  8. B.1.1.3 Payables to Related Parties, specify (B.1.1.3.1 + B.1.1.3.2 + B.1.1.3.3)  8. B.1.1.3 Payables to Related Parties, specify (B.1.1.3.1 + B.1.1.3.2 + B.1.1.3.3)  8. B.1.1.3 Payables to Related Parties, specify (B.1.1.3.1 + B.1.1.3.2 + B.1.1.3.3)  8. B.1.1.4 Accrused expenses  3. 3.533  8. B.1.1.5 Deferred Tax Liabilities (Excluding Trade and Other Payables and Provisions)  8. B.1.4 Financial Liabilities for Current Tax  8. B.1.5 Liabilities for Current Tax  8. B.1.6 Deferred Tax Liabilities  8. B.1.7.3  8. B.1.7.4  8. B.1.7.5  8. B.1.7.5  8. B.1.7.5  8. B.1.7.5  8. B.1.7.5	A.9 Long-term receivables (net of current portion) (A.9.1 + A.9.2 + A.9.3)		
A.9.1.2 A.9.1.3 A.9.1.4 A.9.3.3 Allowance for doubtful accounts, net of current portion (negative entry) A.10 Other Assets (A10.1 + A.10.2 + A.10.3 + A.10.4+A.10.5) 388.227 201.3 A.10.1 Deferred Tax asset 6,540 8,7 A.10.2 Restricted Cash 31,451 44,1 A.10.3 VAT input A.10.4 Due from subsidiaries A.10.4 Others, specify (A.10.4.1 + A.10.4.2 + A.10.4.3 + A.10.4.4+A.10.4.5) 350,236 148,4 A.10.4.1 Deferred oil exploration costs 311,833 115,8 A.10.4.2 Intangible assets 26,851 314, A.10.4.2 Intangible assets 26,851 314, A.10.4.3 Long term investment 1,238 1,1 A.10.4 Advances to contractors-noncurrent A.10.4.5 Accrued retirement asset 10,264 A.10.5 Allowance for write-down of deferred charges/bad accounts (negative entry) B. LIABILITIES (B.1 + B.2 + B.3 + B.4 + B.5) B.1 Current Liabilities (B.1 + B.1 + B.1 + B.1 + B.1 + B.1 + B.1.5 + B.1.6 + B.1.7) 303,3 B.1 Current Liabilities (B.1 + B.1 +			
A.9.1.3 A.9.1.4 A.9.3 Allowance for doubtful accounts, net of current portion (negative entry) A.10 Other Assets (A.10.1 + A.10.2 + A.10.3 + A.10.4+A.10.5) 38.2.27 20.1.3 A.10.1 Deferred Tax asset A.10.2 Restricted Cash A.10.2 Restricted Cash A.10.3 VAT input A.10.4 Due from subsidiaries A.10.4 Others, specify (A.10.4.1 + A.10.4.2 + A.10.4.3 + A.10.4.4+A.10.4.5) A.10.4 Due from subsidiaries A.10.4 Others, specify (A.10.4.1 + A.10.4.2 + A.10.4.3 + A.10.4.4+A.10.4.5) A.10.4 Deferred oil exploration costs A.10.4.2 Intangible assets A.10.4.2 Intangible assets A.10.4.2 Intangible assets A.10.4.2 Intangible assets A.10.4.4 Advances to contractors-noncurrent A.10.4.4 Advances to contractors-noncurrent A.10.4.5 Accrued retirement asset A.10.5 Allowance for write-down of deferred charges/bad accounts (negative entry) B. LIABILITES (B.1 + B.2 + B.3 + B.4 + B.5) B.1 LIABILITES (B.1 + B.2 + B.3 + B.4 + B.5) B.1.1 Trade and Other Payables to Domestic Entities 372.068 244.2 B.1.1 Loans/loces Payables B.1.1.3 Payables to Related Parties, specify (B.1.1.3.1 + B.1.1.3.2 + B.1.1.3.3) B.1.1.1 Lans. Accounts payable B.1.1.3 Payables to Related Parties, specify (B.1.1.3.1 + B.1.1.3.2 + B.1.1.3.3) B.1.1.4 Dene to NRDC 2.270 B.1.1.4 Dene to NRDC 2.270 B.1.1.4 Dene to NRDC 2.270 B.1.1.4 Dene to NRDC B.1.4 Financial Liabilities (excluding Trade and Other Payables and Provisions) B.1.4 Financial Liabilities (excluding Trade and Other Payables and Provisions) B.1.5 Liabilities for Current Tax B.1.6 Deferred Tax Liabilities B.1.7 Dividends declared and not paid at balance sheet date B.1.7.2 B.1.7.3 B.1.7.4 B.1.7.5			
A.9.1.3 A.9.1.4 A.9.3 Allowance for doubtful accounts, net of current portion (negative entry) A.10 Other Assets (A.10.1 + A.10.2 + A.10.3 + A.10.4+A.10.5) 38.2.27 20.1.3 A.10.1 Deferred Tax asset A.10.2 Restricted Cash A.10.2 Restricted Cash A.10.3 VAT input A.10.4 Due from subsidiaries A.10.4 Others, specify (A.10.4.1 + A.10.4.2 + A.10.4.3 + A.10.4.4+A.10.4.5) A.10.4 Due from subsidiaries A.10.4 Others, specify (A.10.4.1 + A.10.4.2 + A.10.4.3 + A.10.4.4+A.10.4.5) A.10.4 Deferred oil exploration costs A.10.4.2 Intangible assets A.10.4.2 Intangible assets A.10.4.2 Intangible assets A.10.4.2 Intangible assets A.10.4.4 Advances to contractors-noncurrent A.10.4.4 Advances to contractors-noncurrent A.10.4.5 Accrued retirement asset A.10.5 Allowance for write-down of deferred charges/bad accounts (negative entry) B. LIABILITES (B.1 + B.2 + B.3 + B.4 + B.5) B.1 LIABILITES (B.1 + B.2 + B.3 + B.4 + B.5) B.1.1 Trade and Other Payables to Domestic Entities 372.068 244.2 B.1.1 Loans/loces Payables B.1.1.3 Payables to Related Parties, specify (B.1.1.3.1 + B.1.1.3.2 + B.1.1.3.3) B.1.1.1 Lans. Accounts payable B.1.1.3 Payables to Related Parties, specify (B.1.1.3.1 + B.1.1.3.2 + B.1.1.3.3) B.1.1.4 Dene to NRDC 2.270 B.1.1.4 Dene to NRDC 2.270 B.1.1.4 Dene to NRDC 2.270 B.1.1.4 Dene to NRDC B.1.4 Financial Liabilities (excluding Trade and Other Payables and Provisions) B.1.4 Financial Liabilities (excluding Trade and Other Payables and Provisions) B.1.5 Liabilities for Current Tax B.1.6 Deferred Tax Liabilities B.1.7 Dividends declared and not paid at balance sheet date B.1.7.2 B.1.7.3 B.1.7.4 B.1.7.5			
A.10 Other Assets (A.10.1 + A.10.2 + A.10.3 + A.10.4+A.10.5)  A.10.1 Deferred Tax asset  A.10.2 Restricted Cash  A.10.3 VAT input  A.10.4 Due from subsidiaries  A.10.4.1 Deferred oil exploration costs  311.833  115.8  A.10.4.2 Intangible assets  A.10.4.3 Long term investment  1,238  1,1  A.10.4.3 Long term investment  1,238  1,1  A.10.4.5 Accrued retirement asset  A.10.5 Allowances to contractors-noncurrent  A.10.5 Allowance for write-down of deferred charges/bad accounts (negative entry)  B. LIABILITIES (B.1 + B.2 + B.3 + B.4 + B.5)  B.1 Lurent Liabilities (B.1 + B.1.2 + B.3.1.4 + B.1.5 + B.1.6 + B.1.7)  372.068  244.2  B.1.1 Tade and Other Payables to Domestic Entities  372.068  34.1.2 Trade Payables  B.1.1.3 Payables to Related Parties, specify (B.1.1.3.1 + B.1.1.3.2 + B.1.1.3.3)  B.1.1.3.1  B.1.1.3.2  B.1.1.3.1  B.1.1.3.2  B.1.1.4 Others, specify (B.1.1.4.1 + B.1.1.4.2 + B.1.1.4.3)  B.1.1.4 Due to NRDC  2.270  2.270  2.271  2.3  B.1.4 Financial Liabilities (excluding Trade and Other Payables and Provisions)  B.1.4 Financial Liabilities (excluding Trade and Other Payables and Provisions)  B.1.4.1  B.1.5 Liabilities for Current Tax  B.1.6 Deferred Tax Liabilities  B.1.7.4  B.1.7.5			
A.10 Other Assets (A.10.1 + A.10.2 + A.10.3 + A.10.4+A.10.5)  A.10.1 Deferred Tax asset  A.10.2 Restricted Cash  A.10.3 VAT input  A.10.4 Due from subsidiaries  A.10.4.1 Deferred oil exploration costs  311.833  115.8  A.10.4.2 Intangible assets  A.10.4.3 Long term investment  1,238  1,1  A.10.4.3 Long term investment  1,238  1,1  A.10.4.5 Accrued retirement asset  A.10.5 Allowances to contractors-noncurrent  A.10.5 Allowance for write-down of deferred charges/bad accounts (negative entry)  B. LIABILITIES (B.1 + B.2 + B.3 + B.4 + B.5)  B.1 Lurent Liabilities (B.1 + B.1.2 + B.3.1.4 + B.1.5 + B.1.6 + B.1.7)  372.068  244.2  B.1.1 Tade and Other Payables to Domestic Entities  372.068  34.1.2 Trade Payables  B.1.1.3 Payables to Related Parties, specify (B.1.1.3.1 + B.1.1.3.2 + B.1.1.3.3)  B.1.1.3.1  B.1.1.3.2  B.1.1.3.1  B.1.1.3.2  B.1.1.4 Others, specify (B.1.1.4.1 + B.1.1.4.2 + B.1.1.4.3)  B.1.1.4 Due to NRDC  2.270  2.270  2.271  2.3  B.1.4 Financial Liabilities (excluding Trade and Other Payables and Provisions)  B.1.4 Financial Liabilities (excluding Trade and Other Payables and Provisions)  B.1.4.1  B.1.5 Liabilities for Current Tax  B.1.6 Deferred Tax Liabilities  B.1.7.4  B.1.7.5	A.9.1.4		
A.10 Chier Assets (A.10.1 + A.10.2 + A.10.3 + A.10.4+A.10.5)  A.10.1 Deferred Tax asset  A.10.2 Restricted Cash A.10.3 VAT input  A.10.4 Due from subsidiaries  A.10.4 Due from subsidiaries  A.10.4 Others, specify (A.10.4.1 + A.10.4.2 + A.10.4.3 + A.10.4.4+A.10.4.5)  A.10.4 Due from subsidiaries  A.10.4 Due from subsidiaries  A.10.4 Lord interval of exploration costs  A.10.4 Ship and the exploration costs  A.10.5 Allowance for write-down of deferred charges/bad accounts (negative entry)  B. LIABILITIES (B.1 + B.2 + B.3 + B.4 + B.5)  B.1 Current Liabilities (B.1.1 + B.1.2 + B.1.3 + B.1.4 + B.1.5 + B.1.6 + B.1.7)  B.1.1 Trade and Other Payables to Domestic Entities  B.1.1.1 Loans/Notes Payables  B.1.1.2 Trade Payables  B.1.1.3 Payables to Related Parties, specify (B.1.1.3.1 + B.1.1.3.2 + B.1.1.3.3)  B.1.1.3 B.1.1.3.1  B.1.1.3.2  B.1.1.4 Others, specify (B.1.1.4.1 + B.1.1.4.2 + B.1.1.4.3)  B.1.1.4 Others, specify (B.1.1.4.1 + B.1.1.4.2 + B.1.1.4.3)  B.1.1.4 Due to NRDC  2.270  2.2  B.1.1.4 Due to NRDC  2.270  2.2  B.1.4 Financial Liabilities (excluding Trade and Other Payables and Provisions)  B.1.4 Financial Liabilities (excluding Trade and Other Payables and Provisions)  B.1.4 Financial Liabilities  B.1.7 Dividends declared and not paid at balance sheet date  B.1.7.2  B.1.7.3  B.1.7.4  B.1.7.5			
A.10.1 Deferred Tax asset		388.227	201,381
A.10.2 Restricted Cash	·		8,777
A.10.3 VAT input A.10.4 Due from subsidiaries A.10.4 Others, specify (A.10.4.1 + A.10.4.2 + A.10.4.3 + A.10.4.4+A.10.4.5) 350.236 148,4 A.10.4.1 Deferred oil exploration costs 311,883 115,8 A.10.4.2 Intangible assets 26,851 31,4 A.10.4.3 Long term investment 1,238 1,1 A.10.4.4 Advances to contractors-noncurrent A.10.4.5 Accrued retirement asset 10,264 A.10.5 Allowance for write-down of deferred charges/bad accounts (negative entry) B. LIABILITIES (B.1+ B.2+ B.3+ B.4 + B.5) 413,797 309,3 B.1 Current Liabilities (B.1.1 + B.1.2 + B.3 + B.1.4 + B.1.5 + B.1.6 + B.1.7) 372,068 244,2 B.1.1 Trade and Other Payables to Domestic Entities 372,068 244,2 B.1.1.1 Loans/Notes Payables B.1.1.3 Payables to Related Parties, specify (B.1.1.3.1 + B.1.1.3.2 + B.1.1.3.3) B.1.1.3 Payables to Related Parties, specify (B.1.1.3.1 + B.1.1.3.2 + B.1.1.3.3) B.1.1.3 Payables to Related Parties, specify (B.1.1.3.1 + B.1.1.3.2 + B.1.1.3.3) B.1.1.4 Others, specify (B.1.1.4.1 + B.1.1.4.2 + B.1.1.4.3) 121,068 54,2 B.1.1.4 Others, specify (B.1.1.4.1 + B.1.1.4.2 + B.1.1.4.3) 121,068 54,2 B.1.1.4.3 Accounts payable B.1.3 Provisions B.1.4 Financial Liabilities (excluding Trade and Other Payables and Provisions) B.1.4 Financial Liabilities (excluding Trade and Other Payables and Provisions) B.1.5 Deferred Tax Liabilities B.1.7 Others, specify (If material, state separately; indicate if the item is payable to B.1.7.2 B.1.7.3 B.1.7.4 B.1.7.5			44,184
A.10.4 Due from subsidiaries			,
A.10.4 Others, specify (A.10.4.1 + A.10.4.2 + A.10.4.3 + A.10.4.4+A.10.4.5)  A.10.4.1 Deferred oil exploration costs  A.10.4.2 Intagible assets  A.10.4.3 Long term investment  A.10.4.4 Advances to contractors-noncurrent  A.10.4.5 Accrued retirement asset  A.10.5 Allowance for write-down of deferred charges/bad accounts (negative entry)  B. LIABILITIES (B.1 + B.2 + B.3 + B.4 + B.5)  B.1 Current Liabilities (B.1.1 + B.1.2 + B.1.3 + B.1.4 + B.1.5 + B.1.6 + B.1.7)  B.1.1 Trade and Other Payables to Domestic Entities  B.1.1.1 Loans/Notes Payables  B.1.1.1 Payables to Related Parties, specify (B.1.1.3.1 + B.1.1.3.2 + B.1.1.3.3)  B.1.1.1.2 Trade Payables  B.1.1.3.1  B.1.1.3.2  B.1.1.3.3  B.1.1.4.1 Others, specify (B.1.1.4.1 + B.1.1.4.2 + B.1.1.4.3)  B.1.1.4 Others, specify (B.1.1.4.1 + B.1.1.4.2 + B.1.1.4.3)  B.1.1.4 Others, specify (B.1.1.4.1 + B.1.1.4.2 + B.1.1.4.3)  B.1.1.4 Financial Liabilities (excluding Trade and Other Payables and Provisions)  B.1.4 Financial Liabilities (excluding Trade and Other Payables and Provisions)  B.1.5 Liabilities for Current Tax  B.1.6 Deferred Tax Liabilities  B.1.7 Univers, specify (If material, state separately; indicate if the item is payable to  B.1.7.2  B.1.7.3  B.1.7.4  B.1.7.5			
A.10.4.1 Deferred oil exploration costs   311,883   115.8		350 236	148,421
A.10.4.2 Intangible assets			115,807
A.10.4.3 Long term investment			31,480
A.10.4.4 Advances to contractors-noncurrent A.10.4.5 Accrued retirement asset  A.10.5 Allowance for write-down of deferred charges/bad accounts (negative entry)  B. LIABILITIES (B.1+ B.2+ B.3 + B.4 + B.5)  B.1 Current Liabilities (B.1.1 + B.1.2 + B.1.3 + B.1.4 + B.1.5 + B.1.6 + B.1.7)  B.1 Current Liabilities (B.1.1 + B.1.2 + B.1.3 + B.1.4 + B.1.5 + B.1.6 + B.1.7)  B.1.1 Trade and Other Payables to Domestic Entities  B.1.1.1 Loans/Notes Payables  B.1.1.2 Trade Payables  B.1.1.3 Payables to Related Parties, specify (B.1.1.3.1 + B.1.1.3.2 + B.1.1.3.3)  B.1.1.3 Payables to Related Parties, specify (B.1.1.3.1 + B.1.1.3.2 + B.1.1.3.3)  B.1.1.3 Payables to Related Parties, specify (B.1.1.3.1 + B.1.1.3.2 + B.1.1.3.3)  B.1.1.4 Others, specify (B.1.1.4.1 + B.1.1.4.2 + B.1.1.4.3)  B.1.1.4 Others, specify (B.1.1.4.1 + B.1.1.4.2 + B.1.1.4.3)  B.1.1.4 Due to NRDC  2.270  2.2  B.1.1.4.2 Due to NRDC  2.270  2.2  B.1.1.4.3 Accounts payable  82.294  24.3  B.1.1.4 Others  2.971  2.3  B.1.4 Financial Liabilities (excluding Trade and Other Payables and Provisions)  B.1.4 Financial Liabilities (excluding Trade and Other Payables and Provisions)  B.1.4.1  B.1.4.1  B.1.5 Liabilities  B.1.7 Others, specify (If material, state separately; indicate if the item is payable to  B.1.7.1 Dividends declared and not paid at balance sheet date  B.1.7.2  B.1.7.3  B.1.7.4  B.1.7.5			1,134
A.10.4.5 Accrued retirement asset  A.10.5 Allowance for write-down of deferred charges/bad accounts (negative entry)  B. LIABILITIES (B.1 + B.2 + B.3 + B.4 + B.5)  B.1 Current Liabilities (B.1.1 + B.1.2 + B.1.3 + B.1.4 + B.1.5 + B.1.6 + B.1.7)  372.068  244.2  B.1.1 Trade and Other Payables to Domestic Entities  372.068  244.2  B.1.1.1 Loans/Notes Payables  B.1.1.2 Trade Payables  B.1.1.3 Payables to Related Parties, specify (B.1.1.3.1 + B.1.1.3.2 + B.1.1.3.3)  B.1.1.3.1  B.1.1.3.2  B.1.1.3.3  B.1.1.4 Others, specify (B.1.1.4.1 + B.1.1.4.2 + B.1.1.4.3)  B.1.1.4 Corued expenses  33.533  25.3  B.1.1.4.1 Accrued expenses  33.533  25.3  B.1.1.4.2 Due to NRDC  2,270  2,2  B.1.1.4.3 Accounts payable  82,294  24,3  B.1.3 Provisions  B.1.4 Financial Liabilities (excluding Trade and Other Payables and Provisions)  B.1.4.1  B.1.4.4  B.1.5 Liabilities for Current Tax  B.1.6 Deferred Tax Liabilities  B.1.7 Others, specify (If material, state separately; indicate if the item is payable to  B.1.7.2  B.1.7.3  B.1.7.4  B.1.7.5	V	1,230	1,104
A.10.5 Allowance for write-down of deferred charges/bad accounts (negative entry)   B. LIABILITIES (B.1 + B.2 + B.3 + B.4 + B.5)   413,797   309,3     B.1 Current Liabilities (B.1.1 + B.1.2 + B.1.3 + B.1.4 + B.1.5 + B.1.6 + B.1.7)   372,068   244,2     B.1.1 Trade and Other Payables to Domestic Entities   372,068   244,2     B.1.1.1 Loans/Notes Payables   251,000   190,0     B.1.1.2 Trade Payables   Related Parties, specify (B.1.1.3.1 + B.1.1.3.2 + B.1.1.3.3)     B.1.1.3 Payables to Related Parties, specify (B.1.1.3.1 + B.1.1.3.2 + B.1.1.3.3)     B.1.1.3 Payables to Related Parties, specify (B.1.1.4.1 + B.1.1.4.2 + B.1.1.3.3)     B.1.1.3 Payables to Related Parties, specify (B.1.1.3.1 + B.1.1.3.2 + B.1.1.3.3)     B.1.1.4 Others, specify (B.1.1.4.1 + B.1.1.4.2 + B.1.1.4.3)   121,068   54,2     B.1.1.4.1 Accrued expenses   33,533   25,3     B.1.1.4.2 Due to NRDC   2,270   2,2     B.1.1.4.3 Accounts payable   82,294   24,3     B.1.1.4.4 Others   2,971   2,3     B.1.3 Provisions   B.1.4 Financial Liabilities (excluding Trade and Other Payables and Provisions)     B.1.4 B.1.5 Liabilities for Current Tax   B.1.6 Deferred Tax Liabilities     B.1.7 Others, specify (if material, state separately; indicate if the item is payable to     B.1.7.1 Dividends declared and not paid at balance sheet date     B.1.7.2   B.1.7.3   B.1.7.4     B.1.7.5   B.1.7.5		10.264	
B. LIABILITIES (B.1+ B.2 + B.3 + B.4 + B.5)  B.1 Current Liabilities (B.1.1 + B.1.2 + B.1.3 + B.1.4 + B.1.5 + B.1.6 + B.1.7)  B.1.1 Trade and Other Payables to Domestic Entities  B.1.1 Trade and Other Payables  B.1.1.2 Trade Payables  B.1.1.3 Payables to Related Parties, specify (B.1.1.3.1 + B.1.1.3.2 + B.1.1.3.3)  B.1.1.3 Payables to Related Parties, specify (B.1.1.3.1 + B.1.1.3.2 + B.1.1.3.3)  B.1.1.3 Payables to Related Parties, specify (B.1.1.3.1 + B.1.1.3.2 + B.1.1.3.3)  B.1.1.4 Others, specify (B.1.1.4.1 + B.1.1.4.2 + B.1.1.4.3)  B.1.1.4.1 Accrued expenses  B.1.1.4.2 Due to NRDC  B.1.1.4.3 Accounts payable  B.1.1.4.4 Others  B.1.3 Provisions  B.1.4 Financial Liabilities (excluding Trade and Other Payables and Provisions)  B.1.4.1  B.1.4.2 B.1.5 Liabilities for Current Tax  B.1.6 Deferred Tax Liabilities  B.1.7 Others, specify (if material, state separately; indicate if the item is payable to  B.1.7.3  B.1.7.4  B.1.7.5		10,204	
B.1 Current Liabilities (B.1.1 + B.1.2 + B.1.3 + B.1.4 + B.1.5 + B.1.6 + B.1.7)   372,068   244,2     B.1.1 Trade and Other Payables to Domestic Entities   372,068   244,2     B.1.1 Loans/Notes Payables   251,000   190,0     B.1.1.2 Trade Payables   B.1.1.3 Payables to Related Parties, specify (B.1.1.3.1 + B.1.1.3.2 + B.1.1.3.3)     B.1.1.3.1   B.1.1.3.2   B.1.1.3.3     B.1.4.1 Others, specify (B.1.1.4.1 + B.1.1.4.2 + B.1.1.4.3)   121,068   54,2     B.1.1.4.1 Accrued expenses   33,533   25,3     B.1.1.4.2 Due to NRDC   2,270   2,2     B.1.1.4.3 Accounts payable   82,294   24,3     B.1.3 Provisions   B.1.4 Others   2,971   2,3     B.1.4 Financial Liabilities (excluding Trade and Other Payables and Provisions)     B.1.4.1   B.1.4.1   B.1.4.1   B.1.4.1     B.1.5 Liabilities for Current Tax   B.1.6 Deferred Tax Liabilities     B.1.7.1 Dividends declared and not paid at balance sheet date   B.1.7.2     B.1.7.3   B.1.7.4   B.1.7.5		440.707	200 204
B.1.1 Trade and Other Payables to Domestic Entities   372,068   244,2			
B.1.1.1 Loans/Notes Payables   251,000   190,0			
B.1.1.2 Trade Payables			
B.1.1.3 Payables to Related Parties, specify (B.1.1.3.1 + B.1.1.3.2 + B.1.1.3.3)   B.1.1.3.1     B.1.1.3.2     B.1.1.4 Others, specify (B.1.1.4.1 + B.1.1.4.2 + B.1.1.4.3)     B.1.1.4.1 Accrued expenses   33,533   25,3     B.1.1.4.2 Due to NRDC   2,270   2,2     B.1.1.4.3 Accounts payable   82,294   24,3     B.1.4.4 Others   2,971   2,3     B.1.5 Provisions     B.1.6 Deferred Tax Liabilities (excluding Trade and Other Payables and Provisions)     B.1.6 Deferred Tax Liabilities     B.1.7 Others, specify (If material, state separately; indicate if the item is payable to     B.1.7.1 Dividends declared and not paid at balance sheet date     B.1.7.3     B.1.7.4     B.1.7.5		251,000	190,000
B.1.1.3.1   B.1.1.3.2   B.1.1.3.3   B.1.1.4.1 + B.1.1.4.2 + B.1.1.4.3)   121,068   54,2   B.1.1.4.1   Accrued expenses   33,533   25,3   B.1.1.4.2   Due to NRDC   2,270   2,2   B.1.1.4.3   Accounts payable   82,294   24,3   B.1.1.4.4   Others   2,971   2,3   B.1.3   Provisions   B.1.4   Financial Liabilities (excluding Trade and Other Payables and Provisions)   B.1.4.1   B.1.4.4   B.1.5   Liabilities for Current Tax   B.1.6   Deferred Tax   Liabilities   B.1.7   Others, specify (If material, state separately; indicate if the item is payable to   B.1.7.1   Dividends declared and not paid at balance sheet date   B.1.7.2   B.1.7.3   B.1.7.4   B.1.7.5			
B.1.1.3.2   B.1.1.3.3			
B.1.1.3.3   B.1.1.4 Others, specify (B.1.1.4.1 + B.1.1.4.2 + B.1.1.4.3)   121,068   54,2   B.1.1.4.1 Accrued expenses   33,533   25,3   B.1.1.4.2 Due to NRDC   2,270   2,2   B.1.1.4.3 Accounts payable   82,294   24,3   B.1.1.4.4 Others   2,971   2,3   B.1.3 Provisions   B.1.4 Financial Liabilities (excluding Trade and Other Payables and Provisions)   B.1.4.1   B.1.4.4   B.1.5 Liabilities for Current Tax   B.1.6 Deferred Tax Liabilities   B.1.7 Others, specify (If material, state separately; indicate if the item is payable to   B.1.7.1 Dividends declared and not paid at balance sheet date   B.1.7.2   B.1.7.3   B.1.7.4   B.1.7.5			
B.1.1.4 Others, specify (B.1.1.4.1 + B.1.1.4.2 + B.1.1.4.3)			
B.1.1.4.1 Accrued expenses       33,533       25,3         B.1.1.4.2 Due to NRDC       2,270       2,2         B.1.1.4.3 Accounts payable       82,294       24,3         B.1.3 Provisions       2,971       2,3         B.1.4 Financial Liabilities (excluding Trade and Other Payables and Provisions)       B.1.4.1       B.1.4.4         B.1.5 Liabilities for Current Tax       B.1.6 Deferred Tax Liabilities       B.1.7 Others, specify (If material, state separately; indicate if the item is payable to         B.1.7.1 Dividends declared and not paid at balance sheet date       B.1.7.2         B.1.7.3       B.1.7.4         B.1.7.5       B.1.7.5			
B.1.1.4.2 Due to NRDC       2,270       2,2         B.1.1.4.3 Accounts payable       82,294       24,3         B.1.3 Provisions       2,971       2,3         B.1.4 Financial Liabilities (excluding Trade and Other Payables and Provisions)       8.1.4.1       8.1.4.1         B.1.5 Liabilities for Current Tax       8.1.6 Deferred Tax Liabilities       8.1.7 Others, specify (If material, state separately; indicate if the item is payable to       8.1.7.1 Dividends declared and not paid at balance sheet date         B.1.7.2       8.1.7.3       8.1.7.4         B.1.7.5       8.1.7.5			54,228
B.1.1.4.3 Accounts payable 82,294 24,3 B.1.1.4.4 Others 2,971 2,3 B.1.3 Provisions B.1.4 Financial Liabilities (excluding Trade and Other Payables and Provisions) B.1.4.1 B.1.4.4 B.1.5 Liabilities for Current Tax B.1.6 Deferred Tax Liabilities B.1.7 Others, specify (If material, state separately; indicate if the item is payable to B.1.7.1 Dividends declared and not paid at balance sheet date B.1.7.2 B.1.7.3 B.1.7.4 B.1.7.5	·		25,301
B.1.1.4.4 Others  B.1.3 Provisions  B.1.4 Financial Liabilities (excluding Trade and Other Payables and Provisions)  B.1.4.1  B.1.4.4  B.1.5 Liabilities for Current Tax  B.1.6 Deferred Tax Liabilities  B.1.7 Others, specify (If material, state separately; indicate if the item is payable to  B.1.7.1 Dividends declared and not paid at balance sheet date  B.1.7.2  B.1.7.3  B.1.7.4  B.1.7.5			2,270
B.1.3 Provisions B.1.4 Financial Liabilities (excluding Trade and Other Payables and Provisions) B.1.4.1 B.1.4.4 B.1.5 Liabilities for Current Tax B.1.6 Deferred Tax Liabilities B.1.7 Others, specify (If material, state separately; indicate if the item is payable to B.1.7.1 Dividends declared and not paid at balance sheet date B.1.7.2 B.1.7.3 B.1.7.4 B.1.7.5			24,332
B.1.4 Financial Liabilities (excluding Trade and Other Payables and Provisions)  B.1.4.1  B.1.4.4  B.1.5 Liabilities for Current Tax  B.1.6 Deferred Tax Liabilities  B.1.7 Others, specify (If material, state separately; indicate if the item is payable to  B.1.7.1 Dividends declared and not paid at balance sheet date  B.1.7.2  B.1.7.3  B.1.7.4  B.1.7.5		2,971	2,326
B.1.4.1 B.1.5 Liabilities for Current Tax B.1.6 Deferred Tax Liabilities B.1.7 Others, specify (If material, state separately; indicate if the item is payable to B.1.7.1 Dividends declared and not paid at balance sheet date B.1.7.2 B.1.7.3 B.1.7.4 B.1.7.5			
B.1.4.4  B.1.5 Liabilities for Current Tax  B.1.6 Deferred Tax Liabilities  B.1.7 Others, specify (If material, state separately; indicate if the item is payable to  B.1.7.1 Dividends declared and not paid at balance sheet date  B.1.7.2  B.1.7.3  B.1.7.4  B.1.7.5	B.1.4 Financial Liabilities (excluding Trade and Other Payables and Provisions)		
B.1.5 Liabilities for Current Tax B.1.6 Deferred Tax Liabilities B.1.7 Others, specify (If material, state separately; indicate if the item is payable to B.1.7.1 Dividends declared and not paid at balance sheet date B.1.7.2 B.1.7.3 B.1.7.4 B.1.7.5			
B.1.6 Deferred Tax Liabilities  B.1.7 Others, specify (If material, state separately; indicate if the item is payable to  B.1.7.1 Dividends declared and not paid at balance sheet date  B.1.7.2  B.1.7.3  B.1.7.4  B.1.7.5	B.1.4.4		
B.1.7 Others, specify (If material, state separately; indicate if the item is payable to  B.1.7.1 Dividends declared and not paid at balance sheet date  B.1.7.2  B.1.7.3  B.1.7.4  B.1.7.5	B.1.5 Liabilities for Current Tax		
B.1.7.1 Dividends declared and not paid at balance sheet date B.1.7.2 B.1.7.3 B.1.7.4 B.1.7.5	B.1.6 Deferred Tax Liabilities		
B.1.7.2 B.1.7.3 B.1.7.4 B.1.7.5	B.1.7 Others, specify (If material, state separately; indicate if the item is payable to		
B.1.7.2 B.1.7.3 B.1.7.4 B.1.7.5	B.1.7.1 Dividends declared and not paid at balance sheet date		
B.1.7.3 B.1.7.4 B.1.7.5			
B.1.7.4 B.1.7.5			
B.1.7.5			
The property of the content industry in excess of 5 % of 10 in Content Fractions. Specify in the content industry in excess of 5 % of 10 in the content in a content in the	B.1.7.6 Any other current liability in excess of 5% of Total Current Liabilities, specify:		
B.1.7.6.1			
B.1.7.6.2		<del>                                     </del>	
B.1.7.6.3		<del>                                     </del>	

Control No.:	
Form Type:	GFFS (rev 2006)

1193

PSIC:

# SPECIAL FORM FOR FINANCIAL STATEMENTS OF PUBLICLY-HELD AND INVESTMENT COMPANIES

NAME OF CORPORATION: PETROENERGY RESOURCES CORPORATION

COMPANY TYPE :

**CURRENT ADDRESS:** 7th Floor JMT Building, ADB Avenue, Ortigas Center, Pasig City

TEL. NO.: 637-2917 FAX NO.: OIL EXPLORATION

If these are based on consolidated financial statements, please so indicate in the caption.

# **Table 1. Statements of Financial Position**

FINANCIAL DATA	2022 ( in P'000 )	<b>2021</b> ( in P'000 )
B.2 Long-term Debt - Non-current Interest-bearing Liabilities (B.2.1 + B.2.2 + B.2.3 + B.2.4 +		
B.2.1 Domestic Public Financial Institutions		
B.2.2 Domestic Public Non-Financial Institutions		
B.2.3 Domestic Private Financial Institutions		
B.2.4 Domestic Private Non-Financial Institutions		
B.2.5 Foreign Financial Institutions		
B.3 Indebtedness to Affiliates and Related Parties (Non-Current)		
B.4 Liabilities Included in the Disposal Groups Classified as Held for Sale		
B.5 Other Liabilities (B.5.1 + B.5.2)	41,729	65,076
B.5.1 Deferred Income Tax		
B.5.2 Others, specify (B.5.2.1 + B.5.2.2 + B.5.2.3 + B.5.2.4)	41,729	65,076
B.5.2.1 Asset retirement obligation	41,729	62,194
B.5.2.2 Accrued retirement liability		2,882
B.5.2.3		
B.5.2.4		
C. EQUITY (C.3 + C.4 + C.5 + C.6 + C.7 + C.8 + C.9+C.10)	3,338,479	3,133,427
C.1 Authorized Capital Stock (no. of shares, par value and total value; show details)	700,000	700,000
C.1.1 Common shares 700,000,000 shares, \$0.0245 par value		
C.1.2 Preferred Shares		
C.1.3 Others		
C.2 Subscribed Capital Stock (no. of shares, par value and total value) (C.2.1 + C.2.2 + C.2.3)		
C.2.1 Common shares	568,712	568,712
C.2.2 Preferred Shares		
C.3 Paid-up Capital Stock (C.3.1 + C.3.2)		
C.3.1 Common shares		
C.3.2 Preferred Shares		
C.4 Additional Paid-in Capital / Capital in excess of par value / Paid-in Surplus	2,156,679	2,156,679
C.5 Minority Interest	2,.00,0.0	_,.00,0.0
C.6 Others, specify (C.6.1 + C.6.2 + C.6.3 + C.6.4 + C.6.5)	361,675	354,809
C.6.1 Remeasurement loss on defined benefit obligation	5,197	-1,669
C.6.2 Cumulative translation adjustment	356,478	356.478
C.6.3	333,	000,
C.6.4		
C.6.5		
C.7 Appraisal Surplus/Revaluation Increment in Property/Revaluation Surplus		
C.8 Retained Earnings (C.8.1 + C.8.2)	251,414	53,227
C.8.1 Appropriated		,
C.8.2 Unappropriated	251,414	53,227
C.9 Head / Home Office Account (for Foreign Branches only)	- , , , , , ,	1
C.10 Cost of Stocks Held in Treasury (negative entry)		
D. TOTAL LIABILITIES AND EQUITY (B + C)	3,752,276	3,442,731

NAME OF CORPORATION:		PETROENERGY RESOURCES CORPORATION
CURRENT ADDRESS:		7th Floor JMT Building, ADB Avenue, Ortigas Center, Pasig City
TEL. NO.: 637-29	17	FAX NO.:
COMPANY TYPE :	OIL EXPI	ORATION

If these are based on consolidated financial statements, please so indicate in the caption.

# Table 2. Statements of Income

	Table 2. Statements of Inc		2024	2020
	FINANCIAL DATA	2022 ( in P'000 )	2021 ( in P'000 )	2020 (in P'000)
Α.	REVENUE / INCOME (A.1 + A.2 + A.3)	778,656	620,172	292,968
<u>A.</u>	A.1 Net Sales or Revenue / Receipts from Operations (manufacturing, mining, utilities, trade,	726,055	461,246	292,573
	services, etc.) (from Primary Activity)	720,000	401,240	292,513
-	A.2 Share in the Profit or Loss of Associates and Joint Ventures accounted for using the			
$\vdash$				
-	A.3 Other Revenue (A.3.1 + A.3.2 + A.3.3 + A.3.4 + A.3.5)			
<u> </u>	A.3.1 Rental Income from Land and Buildings			
$\vdash$	A.3.2 Receipts from Sale of Merchandise (trading) (from Secondary Activity)			
_	A.3.3 Sale of Real Estate or other Property and Equipment			
_	A.3.4 Royalties, Franchise Fees, Copyrights (books, films, records, etc.)			
	A.3.5 Others, specify (A.3.5.1 + A.3.5.2 + A.3.5.3 + A.3.5.4 + A.3.5.5 +			
<u> </u>	A.3.5.6 + A.3.5.7)			
_	A.3.5.1 Rental Income, Equipment			
_	A.3.5.2 Gain on Sale of Investment			
_	A.3.5.3			
_	A.3.5.4			
_	A.3.5.5			
	A.3.5.6			
	A.3.5.7			
	A.4 Other Income (non-operating) (A.4.1 + A.4.2 + A.4.3 + A.4.4)	52,601	158,926	395
	A.4.1 Interest Income	3,071	821	2,588
	A.4.2 Dividend Income	36,079	150,965	72
	A.4.3 Gain / (Loss) from selling of Assets, specify			
	(A.4.3.1 + A.4.3.2 + A.4.3.3 + A.4.3.4 + A.4.3.5 + A.4.3.6 + A.4.3.7)			
	A.4.3.1			
	A.4.3.2			
	A.4.3.4			
	A.4.4 Others, specify (A.4.4.1 + A.4.4.2 + A.4.4.3 + A.4.4.4)	13,451	7,140	-2,265
	A.4.4.1 Net unrealized gain on financial assets at FVPL	-47	56	-709
	A.4.4.2 Accretion expense	-2,070	-1,870	-2,383
	A.4.4.3 Net gain on foreign exchange	11,187	4,941	-3,182
	A.4.4.4 Miscellaneous income	4,381	4,013	4,009
B.	COST OF GOODS SOLD (B.1 + B.2 + B.3)			·
	B.1 Cost of Goods Manufactured (B.1.1 + B.1.2 + B.1.3 + B.1.4 + B.1.5)			
	B.1.1 Direct Material Used			
	B.1.2 Direct Labor			
	B.1.3 Other Manufacturing Cost / Overhead			
	B.1.4 Goods in Process, Beginning			
	B.1.5 Goods in Process, End (negative entry)			
	B.2 Finished Goods, Beginning			
	B.3 Finished Goods, End (negative entry)			
c.	COST OF SALES (C.1 + C.2 + C.3)			
<u> </u>	C.1 Purchases			
$\vdash$	C.2 Merchandise Inventory, Beginning			
	C.3 Merchandise Inventory, End (negative entry)			
D.	COST OF SERVICES, SPECIFY (D.1 + D.2 + D.3 + D.4 + D.5 + D.6)			
<u>ٿ</u>	D.1			
	D.2			
$\vdash$	D.3			
	D.4			
	D.5			
_	2.0			

Control No.:	
Form Type:	GFFS (rev 2006)

NAME OF CORPORAT	ΓΙΟΝ:	PETROENER	GY RESOURCES CORPORAT	TION
<b>CURRENT ADDRESS:</b>		7th Floor JMT Building, ADB Avenue, Ortigas Center, Pasig City		
TEL. NO.: 637-2	917	FAX NO.:		
COMPANY TYPE :	OIL EXPLORATION		PSIC:	1193

If these are based on consolidated financial statements, please so indicate in the caption.

# Table 2. Statements of Income

FINANCIAL DATA	2022	2021	2020
FINANCIAL DATA	( in P'000 )	( in P'000 )	( in P'000 )
E. OTHER DIRECT COSTS, SPECIFY (E.1 + E.2 + E.3 + E.4 + E.5 + E.6)	438,803	335,272	269,838
E.1 Oil production operating expenses	355,336	236,285	211,528
E.2 Depletion, depreciation and amortization	85,287	76,513	82,237
E.3 Change in net realizable value of inventory	-1,821	22,474	-23,927
E.4			
E.5			
E.6			
F. GROSS PROFIT (A - B - C - D - E)	339,853	284,900	23,131
G. OPERATING EXPENSES (G.1 + G.2 + G.3 + G.4)	100,554	248,780	92,021
G.1 Selling or Marketing Expenses			
G.2 Administrative Expenses	111,853	84,457	92,021
G.3 General Expenses			
G.4 Other Expenses, specify (G.4.1 + G.4.2 + G.4.3 + G.4.4 + G.4.5 + G.4.6)	-11,299	164,323	
G.4.1 Impairment loss on property and equipment	-11,299	164,323	
G.4.2			
G.4.3			
G.4.4			
G.4.5			
G.4.6			
H. FINANCE COSTS	9,679	11,980	17,020
I. NET INCOME (LOSS) BEFORE TAX ( F - G - H)	229,621	24,140	-85,911
J. INCOME TAX EXPENSE (negative entry)	-2,998	4,871	-7,384
L. Amount of (i) Post-Tax Profit or Loss of Discontinued Operations; and (ii)			
Post-Tax Gain or Loss Recognized on theMeasurement of Fair Value less			
Cost to Sell or on the Disposal of the Assets or Disposal Group(s)			
constituting the Discontinued Operation (if any)			
L.1			
L.2			
M. Profit or Loss Attributable to Minority Interest			
N. Profit or Loss Attributable to Equity Holders of the Parent	226,623	29,011	-93,295

NAME OF CORPORATION: PETROENERGY RESOURCES CORPORATION

CURRENT ADDRESS: 7th Floor JMT Building, ADB Avenue, Ortigas Center, Pasig City

 TEL. NO.:
 637-2917
 FAX NO.:

 COMPANY TYPE :
 OIL EXPLORATION
 PSIC:
 1193

If these are based on consolidated financial statements, please so indicate in the caption.

# Table 3. Statements of Cash Flows

FINANCIAL DATA	2022 (in P'000)	2021 (in P'000)	2020 (in P'000)
CASH FLOWS FROM OPERATING ACTIVITIES	(111 P 000)	(111 P 000)	(111 P 000)
Net Income (Loss) Before Tax and Extraordinary Items	229,621	24,140	-85,911
Adjustments to Reconcile Net Income to Net Cash Provided by Operating Activities	223,021	27,170	-00,011
Depreciation	97.013	83,814	95,845
Interest expense	9,679	11,980	17,020
Net unrealized (gain) loss on financial assets at FVPL	47	-56	709
Accretion expense	2,070	1,870	2,383
Net unrealized forex (gain) loss	-1,473	-146	498
Others, please specify: Loss (Gain) on sale of interest			
Loss (Gain) on sale of property and equipment		61	
Impairtment loss (reversal)	-11,299	164,323	
Write off/relinquishment			
Reversal of input tax			
Dividend income	-36,079	-150,965	-72
Interest income	-3,071	-821	-2,588
Changes in Assets and Liabilities:			
Decrease (Increase) in:			
Receivables	6,927	-15,219	40,545
Inventories	-1,821	22,474	-23,927
Short-term investments			
Others, specify: Other current assets	168,342	-15,355	34
Increase (Decrease) in:			
Trade and Other Payables	79,976	12,064	-27,499
Others, specify: Increase in accrued retirement liability	-3,992	2,921	-1,755
Interest income received	2,963	813	2,810
Interest paid			
Income taxes paid	-609	-600	-600
A. Net Cash Provided by (Used in) Operating Activities (sum of above rows)	538,293	141,298	17,493
CASH FLOWS FROM INVESTING ACTIVITIES			
Acquisitions of property and equipment	-221,984	-4,094	-45,915
Disposal of: Property and equipment			
Financial assets at fair value through protif or loss		7,170	
Additional investment in subsidiary	20.000	-74,700	
Dividends received	36,079	150,965	72
Interest received from loans to subsidiary			
Withdrawal from (contribution to)	000 500	50.005	20.040
Others, specify: Increase in deferred oil exploration costs	-208,598	-59,035	-39,916
Increase in other noncurrent assets	-8,568 -1.626	571 814	1,954 -954
Decrease (increase) in due from subsidiaries	-1,020	014	-954
Proceeds from sale of investment in subsidiaries  B. Net Cash Provided by (Used in) Investing Activities (sum of above rows)	-404,696	14,521	-84,759
	-404,090	14,321	-04,739
CASH FLOWS FROM FINANCING ACTIVITIES  Proceeds from loans	561.000	268,500	378,500
Issuance of Securities	301,000	200,500	370,300
	-500,000	-307,000	-418,500
Payments of loans Others, specify:	-500,000	-307,000	-410,000
Payments of:			
(Stock Subscriptions)			
Others, specify (negative entry):			
Dividends paid	-28,436		
Interest paid	-10,888	-11,940	-18,070
intorout paid	-10,000	-11,040	-10,070
C. Net Cash Provided by (Used in) Financing Activities (sum of above rows)	21,677	-50,440	-58,070
EFFECT OF FOREIGN EXCHANGE RATE CHANGES IN CASH AND CASH EQUIVALENTS	1,473	146	-498
NET INCREASE IN CASH AND CASH EQUIVALENTS (A + B + C)	156,747	105,524	-125,834
Cash and Cash Equivalents			
Beginning of year	159,365	53,840	179,675
End of year	316,111	159,365	53,840

Control No.:	
Form Type:	GFFS (rev 2006)

SPECIAL FORM FOR FINANCIAL STATEMENTS OF PUBLICLY-HELD AND INVESTMENT COMPANIES

NAME OF CORPORATION:
CURRENT ADDRESS:
TEL NO:
COMPANY TYPE:
OIL EXPLORATION
OIL EXPLORATION
OIL EXPLORATION 1193

Table 4. Statements of Changes in Equity

	Table 4. S	tatements of C	hanges in Equit				
FINANCIAL DATA	Capital Stock	Additional Paid-in Capital	Remeasurement on Defined Benefit Obligation	(Amount in \$'000)  Translation Differences	Retained Earnings Appropriated	Retained Earnings Unappropriated	TOTAL
A. Balance, 1-Jan-20 A.1 Correction of Error (s)	568,712	2,156,679	-1,120	356,478		117,511	3,198,260
A.1 Correction or Error (s)  A.2 Changes in Accounting Policy							
B Restated Balance							
C. Surplus			3,490				3,490
C.1 Surplus (Deficit) on Revaluation of Properties							
C.2 Surplus (Deficit) on Revaluation of Investments							
C.3 Currency Translation Differences C.4 Other Surplus (specify)			3,490				3,490
C.4 Other Surplus (specify)  C.4.1 Remeasurement loss on retirement liability			3,490				3,490
C.4.2 Remeasurement loss on defined benefit obligation			3,490				3,490
C.4.3			5,125				-,
C.4.4							
C.4.5							
D. Net Income (Loss) for the Period						-93,295	-93,295
E. Dividends (negative entry)							
F. Appropriation for (specify)							
F.1 Reversal of appropriation F.2							
F.3	<b>+</b>						
F.4							
F.5							
G. Issuance of Capital Stock							
G.1 Common Stock							
G.2 Preferred Stock							
G.3 Others H. Balance. 31-Dec-20							
1 1 1 1 1	568,712	2,156,679	2,370	356,478		24,216	3,108,455
H.1 Correction of Error (s) H.2 Changes in Accounting Policy							
I. Restated Balance							
J. Surplus			-4,039				-4,039
J.1 Surplus ( <b>Deficit</b> ) on Revaluation of Properties			,,,,				,
J.2 Surplus (Deficit) on Revaluation of Investments							
J.3 Currency Translation Differences							
J.4 Other Surplus (specify)			-4,039				-4,039
J.4.1 Remeasurement loss on retirement liability							
J.4.2 Remeasurement loss on defined benefit obligation			-4,039				-4,039
J.4.3 J.4.4							
J.4.5							
K. Net Income (Loss) for the Period						29,011	29,011
L. Dividends (negative entry)						,	
M. Appropriation for (specify)							
M.1 Reversal of appropriation							
M.2							
M.3							
M.4							
M.5							
N. I Ssuance of Capital Stock N.1 Common Stock							
N.2 Preferred Stock							
N.3 Others							
O. Balance, 31-Dec-21	568,712	2.156.679	-1,669	356,478		53,227	3,133,427
O.1 Correction of Error (s)		, ,	,,,,,			,	.,,
O.2 Changes in Accounting Policy							
P. Restated Balance							
Q. Surplus			6,865				6,865
Q.1 Surplus (Deficit) on Revaluation of Properties							
Q.2 Surplus ( <u>Deficit</u> ) on Revaluation of Investments	<del>                                     </del>						
Q.3 Currency Translation Differences	-		6,865				6 000
Q.4 Other Surplus (specify)  Q.4.1 Remeasurement loss on retirement liability	<del>                                     </del>		0,005				6,865
Q.4.1 Remeasurement loss on defined benefit obligation	<b>†</b>		6,865				6,865
Q.4.3			.,,,,				-,
Q.4.4	1						
Q.4.5							
R. Net Income (Loss) for the Period						226,623	226,623
S. Dividends (negative entry)						-28,436	-28,436
T. Appropriation for (specify)							
T.1 Reversal of appropriation	-						
T.2	-						
T.3 T.4	-						
	-						
I T5	1				1		
T.5 U. Issuance of Capital Stock							
U. Issuance of Capital Stock							
U. Issuance of Capital Stock U.1 Common Stock							

#### **COVER SHEET**

																					A	S	0		4		0			8	8
P	E	т	D	Ω	E	N	E	D	C	V		D	E	S	Λ	U	D	C	E	C		C		SEC R			R			1	O
1	Ľ	1	I	0	II.	14	IL.	V	G	1		<u> </u>	IL.	b	U	U	N.		E	3			<u>U</u>	I		U		A	1	1	U
																														ı	
_		T			1_		I _	I_		T_		1	omp		1	ıll N			I _	T				l							
7	T	H		F	L	O	0	R			M	T		В			L	D	Ι	N	1										
A	D	В		A	V	E	N	U	E		O	R	T	I	G	A	S		C	E	N	T	E	R							
P	A	S	I	G		C	I	T	Y																						
	3.7	4 TO	<b>T</b> 7 1				<u> </u>	<u> </u>		ısine	ess A	.ddr	ess: l	No.	Stree	et Ci	ty/T	own/	/Pro	vince	e)					04=				_	
LE			ntact		Son)		OL	<u> 10</u>	C												((	Comp		637 Tel				ıber	)		
	3 1 Day													17	C										0		7 Onth		2 8	3 ay	
Yea																			_								Annu				
										(S	econ	ndar	y Lic	ens	е Ту	pe, I	f Ap	plica	able)	)											
Dep	ot. R	equi	ring	this	Doc																		Aı	menc	led A	Artic	eles N	Num	ber/S	Secti	on
																								Tota	al Aı	mou	nt of	Boı	row	ings	
Tot	al N	o. of	f Sto	ckho	older	s																	D	omes	stic				F	orei	gn
									 То	 be	acco	mpl	ishe	 d by	SEC	Per	soni	nel c	once	ernec	 I										
														Ĭ																	
			F	ile N	Vuml	ber	1	1		7					L	CU					=										
			D	OCIII	nent	ID									Cas	shier					_										
			_			_									241																
		ç ı	ГАТ	ИD	ç			į																							

Remarks: Please use BLACK ink for scanning purposes.



7F JMT Building, ADB Avenue, Ortigas Center, Pasig City 1600, Metro Manila, Philippines

Tel: (+632) 8637-2917 Fax: (+632) 8634-6066

A YGC Member
The Power of Synergy Visit: www.petroenergy.com.ph

#### November 14, 2022

#### PHILIPPINE STOCK EXCHANGE

9th Floor, Philippine Stock Exchange Tower 28th Street corner 5th Avenue, BGC Taguig City

Attention: Ms. Alexandra D. Tom Wong

Officer-in-Charge, Disclosure Department

Subject: **PetroEnergy Resources Corporation** 

Consolidated Net Income Up 24% for 3Q 2022

Gentlemen:

Please see attached copy of the SEC Form 17C on PetroEnergy's Group Consolidated Net Income Up 24% for 3Q 2022.

Thank you.

Very truly yours,

Atty. Louig Mark R. Limcolioc Assistant Corporate Secretary Compliance Officer

#### **SECURITIES AND EXCHANGE COMMISSION SEC FORM 17-C CURRENT REPORT UNDER SECTION 17 OF** THE SECURITIES REGULATION CODE AND SRC RULE 17.2(c) THEREUNDER

1. November 14, 2022

Date of Report (Date of earliest event reported)

2. SEC Identification Number: AS094-008880

3. BIR Tax Identification Number: **004-471-419-000** 

PETROENERGY RESOURCES CORPORATION 4.

Exact name of issuer as specified in its charter

5. Metro Manila. Philippines 6. (SEC Use Only)

Province, country or other jurisdiction Industry Classification Code:

of incorporation

7. 7F JMT BUILDING, ADB AVE., ORTIGAS CENTER, PASIG CITY

<u>1605</u> Postal Code Address of principal office

8. **(632) 86372917** 

Issuer's telephone number, including area code

9. **N/A** 

Former name or former address, if changed since last report

10. Securities registered pursuant to Sections 8 and 12 of the SRC or Sections 4 and 8 of the RSA

> Title of Each Class Outstanding and Amount of Debt

Outstanding 568,711,842

Number of Shares of Common Stock

Common stock

shares

11. Indicate the item numbers reported herein:

Item No. 9 - Other Events

Yuchengo-led PetroEnergy Resources Corporation's (PERC) consolidated net income as of September 30, 2022 improved by 24% to P677MM from P544MM over the same period last year.

The bulk of PERC's revenues is derived from electricity sales of its RE operating units under holding firm PetroGreen Energy Corporation (PGEC). These include the 32MW Maibarara Geothermal Project of Maibarara Geothermal, Inc., the 70MW Tarlac Solar Project of PetroSolar Corporation, and the 36MW Nabas-1 Wind Project of PetroWind Energy Inc. Oil revenues from its minority stake in the Etame oil concession in offshore Gabon, West Africa provide the balance of steady earnings for the company.

PERC posted P1.92B revenues for the nine months of 2022, a 10% increase from P1.74B revenues last year. This healthy financial growth is due largely to higher global crude oil prices, and to higher offtake rates for PSC's Tarlac-2 solar power plant. This resulted in a 44% increase in Net Income attributable to PERC Parent.

#### **SIGNATURES**

Pursuant to the requirements of the Securities Regulation Code, the issuer has duly caused this report to be signed on behalf by the undersigned hereunto duly authorized.

PETROENERGY RESOURCES CORPORATION

Issuer

By: Atty. Louis Mark R. Limcolioc

Assistant Corporate Secretary/

Compliance Officer

Date: **November 14, 2022** 

### SECURITIES AND EXCHANGE COMMISSION SEC FORM 17-C

OF THE SECURITIES REGULATION CODE AND SRC RULE 17.2(c) THEREUNDER

- Date of Report (Date of earliest event reported)
   Nov 14, 2022
- SEC Identification Number ASO94-08880
- BIR Tax Identification No. 004-471-419-000
- Exact name of issuer as specified in its charter PETROENERGY RESOURCES CORPORATION
- Province, country or other jurisdiction of incorporation Metro Manila, Philippines
- Industry Classification Code(SEC Use Only).
- Address of principal office
   7th Floor, JMT Building ADB Ave., Ortigas Center, Pasig City 1605.
   Postal Code
   1605.
- B. Issuer's telephone number, including area code (632) 86372917
- Former name or former address, if changed since last report
- 10. Securities registered pursuant to Sections 8 and 12 of the SRC or Sections 4 and 8 of the RSA

Title of Each Cines Number of Shares of Common Stock Outstanding and Amount of Debt Outstanding COMMON 563,711,842

 Indicate the item numbers reported herein Item No. 9.

The Exchange does not warrant and holds no responsibility for the volacity of the facts and representations contained in all comparate disclosures, including financial reports. All data contained became are prepared and submitted by the disclosure party to the Exchange, and are disseminated surely for corposes of information. Any questions on the data contained turiers around be addressed disclosure to the Corporate Information Officer of the disclosure party.

Name Designation



# PetroEnergy Resources Corporation PERC

PSE Disclosure Form 4-30 - Material Information/Transactions References: SRC Rule 17 (SEC Form 17-C) and Sections 4.1 and 4.4 of the Revised Disclosure Rules

Asst Corporate Secretary

Subject of the Disclosure	
PetroEnergy's Group Consolidated Net Income Up 24% for 3Q 2	2022
Background/Description of the Disclosure	
Please see attached.	
Other Relevant Information	
444	
Filed on behalf by:	

#### **COVER SHEET**

																					A	S	0	9	4	-	0	0		8	8	0
																								SEC	Reg	gistra	ition	Nui	nber			
P	E	T	R	o	E	N	E	R	G	Y		R	E	S	O	U	R	C	E	S		$\mathbf{C}$	O	R	P	O	R	A	T	I	O	N
L																																
													(	Com	non	v'a I	Full 1	Jom	a)													
		11	1	TC.	Ī		_	Ъ		Τ.	ъ л	T	1	1	1	1	1	1	1	ът												
7		H		F	L	1	<u>                                     </u>	R	1	1	M	l	<u>                                     </u>	В	<u> </u>	<u> </u>	L	ע	1	1 1	1 1	<u> </u>										
A	D	В		A	V	E	N	U	Е		0	R	T	I	G	A	S		C	E	N	Т	E	R								
P	A	S	I	G		C	I	T	Y																							
													Add	ress:	No.	Str	eet C	City/	Γow	n/Pro	ovin	ce)										
	(Business Address: No. Street City/Town/Province)  LOUIE MARK R. LIMCOLIOC  (Contact Person)  (Company Telephone Number)																															
	(Contact Person) (Company Telephone Number)																															
1	2		3	1													17(	2										0	7		2	8
Mon		Yea	Day																									Mo	nth nnua	al M		ay
(-																				7								(				-6/
											(	Seco	onda	ry L	icen	se T	ype,	If A	pplic	cable	e)											
										1																						
Dej	ot. R	equi	ring	this	Doc	÷.																	A	mend	led A	Artic	les N	Num	ber/S	Secti	on	
					1																			Tota	al A	mou	nt of	Bor	rowi	ings		
Tot	al N	o. of	Sto	ckho	lder	'S																	D	omes	tic				Fo	oreig	n	
										T	o be	acc	omp	olish	ed by	y SE	C Pe	ersoi	nnel	cond	cerne	ed										
			F	ile N	Juml	ber				J					L	CU					_											
<u> </u>			D	ocur	nent	ID	<u>,                                      </u>	<u>'</u>		<u>-</u> !					Cas	shie	r				-											
			Q ·	ΤΛ	M P	2																										
			S	ı A	IVI P	D													I	Rem	arks	: Ple	ase ı	ıse B	LAG	CK i	nk fo	or sc	anni	ng p	urpo	oses.



7F JMT Building, ADB Avenue, Ortigas Center, Pasig City 1600, Metro Manila, Philippines

Tel: (+632) 8637-2917 Fax: (+632) 8634-6066

A YGC Member
The Power of Synergy Visit: www.petroenergy.com.ph

November 7, 2022

#### PHILIPPINE STOCK EXCHANGE

9th Floor, Philippine Stock Exchange Tower 28th Street corner 5th Avenue, BGC Taguig City

Attention: Ms. Alexandra D. Tom Wong

Officer-in-Charge, Disclosure Department

Subject: PetroGreen and Copenhagen Energy to form

**Special Purpose Vehicles for Offshore Wind** 

Gentlemen:

Please see attached copy of the SEC Form 17C on PetroGreen and Copenhagen Energy to form Special Purpose Vehicles for Offshore Wind.

Thank you.

Very truly yours,

Atty. Louis Mark R. Limcolioc Assistant Corporate Secretary Compliance Officer

#### SECURITIES AND EXCHANGE COMMISSION SEC FORM 17-C CURRENT REPORT UNDER SECTION 17 OF THE SECURITIES REGULATION CODE AND SRC RULE 17.2(c) THEREUNDER

1. November 7, 2022

Date of Report (Date of earliest event reported)

2. SEC Identification Number: AS094-008880

3. BIR Tax Identification Number: **004-471-419-000** 

#### 4. PETROENERGY RESOURCES CORPORATION

Exact name of issuer as specified in its charter

5. Metro Manila. Philippines 6. (SEC Use Only)

Province, country or other jurisdiction Industry Classification Code:

of incorporation

#### 7. 7F JMT BUILDING, ADB AVE., ORTIGAS CENTER, PASIG CITY

Address of principal office Postal Code

8. **(632) 86372917** 

Issuer's telephone number, including area code

9. **N/A** 

Former name or former address, if changed since last report

10. Securities registered pursuant to Sections 8 and 12 of the SRC or Sections 4 and 8 of the RSA

Number of Shares of Common Stock
Title of Each Class
Outstanding and Amount of Debt

Outstanding **568,711,842** 

Common stock

shares

11. Indicate the item numbers reported herein:

#### Item No. 9 - Other Events

PetroGreen Energy Corporation (PGEC) and its partner Copenhagen Energy (CE) will form three (3) separate special purpose vehicles (SPV) that will oversee the investment and development of their offshore wind service contracts awarded by the Department of Energy (DOE) in 2021.

Incorporation documents were signed on November 4, 2022, by PGEC and CE for Buhawind Energy Northern Luzon, Buhawind Energy Northern Mindoro, and Buhawind Energy East Panay with total aggregate capacity of about 4.0 GW.

PGEC is the renewable energy holding unit of Yuchengco-led and publicly listed PetroEnergy Resources Corporation (PERC). Through its operating subsidiaries, PGEC also operates five power stations using geothermal, wind, and solar energy. These are the 32 MW Maibarara Geothermal Power Plant in Batangas, 36 MW Nabas Wind Project with ~14 MW planned expansion in Nabas and Malay, Aklan, and the 70 MWDC Tarlac Solar Project in Tarlac City.

Recently, PGEC also launched its Dagohoy solar project in Bohol which will increase its total solar operating units to 100MW while PetroWind Energy Inc. (PWEI), its onshore wind unit, won the Visayas grid wind allocation in the first DOE Green Energy Auction Program (GEAP) last June 2022.

Meanwhile, CE is a Danish energy trading and developer of solar, onshore wind, and offshore wind projects. Incorporated in 2020, CE's offshore wind pipeline has grown to over 28 GW, with projects across Denmark, Australia, Ireland, Italy, and the Philippines.

#### **SIGNATURES**

Pursuant to the requirements of the Securities Regulation Code, the issuer has duly caused this report to be signed on behalf by the undersigned hereunto duly authorized.

> PETROENERGY RESOURCES CORPORATION Issuer

Atty. Louie Mark R. Limcolioc By: Assistant Corporate Secretary/

Compliance Officer

Date: November 7, 2022

## SECURITIES AND EXCHANGE COMMISSION SEC FORM 17-C

#### CURRENT REPORT UNDER SECTION 17 OF THE SECURITIES REGULATION CODE AND SRC RULE 17.2(c) THEREUNDER

1. Date of Report (Date of earliest event reported)

Nov 7, 2022

2. SEC Identification Number

ASO94-08880

3. BIR Tax Identification No.

004-471-419-000

4. Exact name of issuer as specified in its charter

PETROENERGY RESOURCES CORPORATION

- 5. Province, country or other jurisdiction of incorporation Metro Manila, Philippines
- 6. Industry Classification Code(SEC Use Only)
- 7. Address of principal office

7th Floor, JMT Building ADB Ave., Ortigas Center, Pasig City 1605 Postal Code 1605

8. Issuer's telephone number, including area code

(632) 86372917

9. Former name or former address, if changed since last report

--

10. Securities registered pursuant to Sections 8 and 12 of the SRC or Sections 4 and 8 of the RSA

Title of Each Class	Number of Shares of Common Stock Outstanding and Amount of Debt Outstanding	
COMMON	568,711,842	

11. Indicate the item numbers reported herein

Item No. 9

The Exchange does not warrant and holds no responsibility for the veracity of the facts and representations contained in all corporate disclosures, including financial reports. All data contained herein are prepared and submitted by the disclosing party to the Exchange, and are disseminated solely for purposes of information. Any questions on the data contained herein should be addressed directly to the Corporate Information Officer of the disclosing party.



PETROENERGY RESOURCES CORPORATION

# PetroEnergy Resources Corporation PERC

PSE Disclosure Form 4-30 - Material Information/Transactions References: SRC Rule 17 (SEC Form 17-C) and Sections 4.1 and 4.4 of the Revised Disclosure Rules

Subject of the Disclosure	
PetroGreen and Copenhagen Energy to form	m Special Purpose Vehicles for Offshore Wind
Background/Description of the Disclosure	
Please see attached.	
Other Relevant Information	
Filed on behalf by:	/
Name	Louie Mark Limcolioc
Designation	Asst. Corporate Secretary

#### **COVER SHEET**

																					A	S	0		4		0			8	8	0
				ı								ı												SEC	1	1	1	1	1			_
P	E	T	R	O	E	N	E	R	G	Y		R	E	S	O	U	R	C	E	S		C	O	R	P	O	R	A	Т	Ι	O	ľ
																																<u> </u>
																																<u> </u>
												(C	omp	any	's Fu	ıll N	ame	)														
,	T	H		F	L	O	O	R		J	M	T		В	U	I	L	D	I	N	G											
	D	В		A	V	E	N	U	E		0	R	Т	I	G	A	S		С	E	N	Т	Е	R								
,	A	S	Ι	G		С	I	Т	Y																							<u> </u>
-						<u> </u>																										
		<u> </u>	<u> </u>	<u> </u>	<u> </u>				(Bı	isine	ess A	.ddre	ess: 1	No. S	Stree	et Ci	ty/T	own	/Pro	vince	e)	<u> </u>					<u> </u>		<u> </u>			_
E	M					ΛС	OL	Ю	C															637								
		(Coı	ntact	Pers	son)																((	Comp	pany	Tel	epho	one !	Nun	ıber	)			
Γ.	3 1													17	'C											) 7	7		2 8	2		
<u></u>	Day																								Ľ	Mo	nth	<u> </u>	D	ay		
e	ar)																		_							(A	nnu	al M	leetii	ng)		
										(S	ecor	ndar	y Lic	ense	- Tv	ne I	f Ar	nlic	able)	)												
										]		iuui.	, Lic	<b>C</b> 113	J 19.	рс, 1		рпс	uore,	,												_
ej	ot. R	equi	ring	this	Doc					j													Aı	meno	led A	Artic	les l	Num	ber/S	Sect	ion	_
					1																			Tot	al A	mou	nt of	Boı	row	ings		_
~o1	al No	n of	Sto	ckho	lder	·c																	D	omes	etic				E	orei	on.	
01																																
			1			1	1	1	To	be :	acco	mpl	ished	l by	SEC	C Per	rson	nel c	once	ernec	i											
	1																															
			F	ile N	Juml	ber									L	CU					-											
_			F	ile N	Juml	ber				]					L	CU					=											

Remarks: Please use BLACK ink for scanning purposes.



7F JMT Building, ADB Avenue, Ortigas Center, Pasig City 1600, Metro Manila, Philippines

Tel: (+632) 8637-2917 Fax: (+632) 8634-6066

A YGC Member
The Power of Synergy Visit: www.petroenergy.com.ph

**December 22, 2022** 

#### PHILIPPINE STOCK EXCHANGE

9th Floor, Philippine Stock Exchange Tower 28th Street corner 5th Avenue, BGC Taguig City

Attention: Ms. Alexandra D. Tom Wong

Officer-in-Charge, Disclosure Department

Signing of Turbine Supply and Maintenance Contract for Nabas Wind Subject:

Farm between PetroWind Energy Inc. and Vestas

#### Gentlemen:

Please see attached copy of the SEC Form 17C on PetroWind Energy Inc. and Vestas signing of Turbine Supply and Maintenance Contract for Nabas Wind Farm.

Thank you.

Very truly yours,

Atty. Louie Mark R. Limcolioc Assistant Corporate Secretary Compliance Officer

#### SECURITIES AND EXCHANGE COMMISSION SEC FORM 17-C **CURRENT REPORT UNDER SECTION 17 OF** THE SECURITIES REGULATION CODE AND SRC RULE 17.2(c) THEREUNDER

1. **December 22, 2022** 

Date of Report (Date of earliest event reported)

2. SEC Identification Number: AS094-008880

3. BIR Tax Identification Number: **004-471-419-000** 

4. PETROENERGY RESOURCES CORPORATION

Exact name of issuer as specified in its charter

5. Metro Manila. Philippines 6. (SEC Use Only)

Province, country or other jurisdiction

Industry Classification Code: of incorporation

7. 7F JMT BUILDING, ADB AVE., ORTIGAS CENTER, PASIG CITY

<u>1605</u> Address of principal office Postal Code

8. **(632) 86372917** 

Issuer's telephone number, including area code

9. **N/A** 

Former name or former address, if changed since last report

10. Securities registered pursuant to Sections 8 and 12 of the SRC or Sections 4 and 8 of the RSA

Title of Each Class

Number of Shares of Common Stock Outstanding and Amount of Debt Outstanding 568,711,842

Common stock shares

11. Indicate the item numbers reported herein:

Item No. 9 - Other Events

PLEASE SEE ATTACHED ANNEX "A".

#### **SIGNATURES**

Pursuant to the requirements of the Securities Regulation Code, the issuer has duly caused this report to be signed on behalf by the undersigned hereunto duly authorized.

#### PETROENERGY RESOURCES CORPORATION

Issuer

Atty. Louie Mark R. Limcolioc Assistant Corporate Secretary/ Compliance Officer By:

Date: December 22, 2022

## SECURITIES AND EXCHANGE COMMISSION SEC FORM 17-C

#### CURRENT REPORT UNDER SECTION 17 OF THE SECURITIES REGULATION CODE AND SRC RULE 17.2(c) THEREUNDER

1. Date of Report (Date of earliest event reported)

Dec 22, 2022

2. SEC Identification Number

ASO94-08880

3. BIR Tax Identification No.

004-471-419-000

4. Exact name of issuer as specified in its charter

PETROENERGY RESOURCES CORPORATION

5. Province, country or other jurisdiction of incorporation

Metro Manila, Philippines

- 6. Industry Classification Code(SEC Use Only)
- 7. Address of principal office

7th Floor, JMT Building ADB Ave., Ortigas Center, Pasig City 1605 Postal Code 1605

8. Issuer's telephone number, including area code

(632) 86372917

9. Former name or former address, if changed since last report

--

10. Securities registered pursuant to Sections 8 and 12 of the SRC or Sections 4 and 8 of the RSA

Title of Each Class	Number of Shares of Common Stock Outstanding and Amount of Debt Outstanding	
COMMON	568,711,842	

11. Indicate the item numbers reported herein

Item No. 9

The Exchange does not warrant and holds no responsibility for the veracity of the facts and representations contained in all corporate disclosures, including financial reports. All data contained herein are prepared and submitted by the disclosing party to the Exchange, and are disseminated solely for purposes of information. Any questions on the data contained herein should be addressed directly to the Corporate Information Officer of the disclosing party.



PETROENERGY RESOURCES CORPORATION

# PetroEnergy Resources Corporation PERC

PSE Disclosure Form 4-30 - Material Information/Transactions References: SRC Rule 17 (SEC Form 17-C) and Sections 4.1 and 4.4 of the Revised Disclosure Rules

Subject of the Disclosure	
PetroWind Energy Inc. and Vestas signing of	Turbine Supply and Maintenance Contract for Nabas Wind Farm
Background/Description of the Disclosure	
Please see attached.	
Other Relevant Information	
Filed on behalf by:	
Name	Louie Mark Limcolioc
Designation	Ass. Corporate Secretary

### PetroWind Energy Inc. (PWEI) and Vestas sign turbine supply and maintenance contract for Nabas Wind Farm

Yuchengco-led energy firm PetroWind Energy Inc. and global wind turbine manufacturer, Vestas, signed the supply, operations, and maintenance contract for PWEI's 13.2 MW Nabas-2 Wind Power Project in Aklan (Nabas-2).



PWEI and Vestas executives during the contract signing for Nabas-2 last December 13, 2022.

(From L-R: Paul Elmer C. Morala - PGEC AVP for Power Plant Operations, Mark Xavier Libardo - Puno & Puno Law Associate Counsel, Richie Avigale Ramos-Pilares - Puno & Puno Law Senior Partner, Maria Victoria M. Olivar - PERC AVP for Operations, Antoinne Croize - Vestas Senior Sales Manager, Francisco G. Delfin, Jr. - PGEC Vice President and COO, Milagros V. Reyes - PERC President, Robert Santos - PGEC Legal Counsel, Atty. Jose M. Layuq, Jr. - Puno & Puno Law Senior Partner)

Vestas will supply six (6) units of 2.2 MW wind turbine generators (WTG) and will handle the operations and maintenance of the wind farm through a 10-year O&M agreement. "We welcome this new partnership with Vestas. Being one of the leading energy solution providers worldwide, we are confident that Vestas will bring the latest advancements in wind farm technology and best practices in O&M for Nabas-2," says AVP for Power Plant Operations Paul Elmer C. Morala.

Nabas-2, located in the same service contract block as the existing 36 MW Nabas-1 project of PWEI, will add 13.2 MW capacity to the project. Earlier this year, PWEI won the contract to supply clean and renewable power from Nabas-2 to the Visayas grid, in the Department of Energy's Green Energy Auction Program (GEAP).

PWEI is a joint venture of PetroGreen Energy Corporation (PGEC), EEI Power Corporation (EEI Power) and BCPG Public Company Ltd. of (BCPG) Thailand. PGEC is the renewable energy arm of publicly-listed PetroEnergy Resources Corporation (PERC), a member of the Yuchengco Group of Companies (YGC).

###

#### **COVER SHEET**

																					A	S	0	9	4		0	0			8	0
													1											SEC							1	
P	E	T	R	O	E	N	E	R	G	Y		R	E	S	O	U	R	C	E	S		C	O	R	P	0	R	A	T	I	0	ľ
												(0	Comp	any	's Fu	ıll N	ame	)														
7	T	H		F	L	O	O	R		J	M	T		В	U	Ι	L	D	I	N	G											
١	D	В		A	V	E	N	U	E		o	R	Т	I	G	A	S		С	E	N	Т	Е	R								
•	Α	S	I	G		С	I	Т	Y																							
=																																
	]								(Bı	ısine	ess A	Addr	ess:	No.	Stree	et Ci	ty/T	own	/Pro	vince	e)		]									
Œ						ИС	OL	Ю	C															637								
		(Cor	ıtact	Pers	son)																((	Comp	pany	Tel	eph	one i	Nun	ıber	)			
(Contact Person) (Company Telephone Number)    3   1     17C   0   7   2   8																																
3	3   1													17	C C											)   7	7	2	2 8	3		
	Day								L					17	C										0	Mo	nth		D	ay		
	Day													17	C										0	Mo			D	ay		
L.	Day									(S	Secon	ndar	y Lie			pe, I	f Ap	pplic	able						(	Mo	nth		D	ay		
_	Day									(S	Secon	ndar	y Lie			pe, I	f Ap	plic	] able)	)					(	Mo	nth		D	ay		
Yea	Day ar)	,	ring	this	Doc	·.				(S	Secon	ndar	y Li			pe, I	f Ap	plic	able)				Aı	mend		Ma (A	onth annu	al M	Deetin	Day ng)	ion	
Yea	Day ar)	,	ring	this	Doc	÷.				(S	Secon	ndar	y Li			pe, I	f Ap	pplic	able)				An		led A	Ma (A	onth annu	al M	Dispersion	Day ng)		
Yea	Day nar)	equi								(S	decor	ndar	y Li			pe, I	f Ap	pplic	] able)	)				Tota	led A	Ma (A	eles N	al M	Defection beron	Day ng)		
Yea	Day nar)	equi		this						]				cens	е Ту										led A	Ma (A	eles N	al M	Defection beron	Day ng)		
Yea	Day nar)	equi								]				cens	е Ту	pe, I					 1			Tota	led A	Ma (A	eles N	al M	Defection beron	Day ng)		
ep	Day nar)	equi	Sto		older	rs			To	]				cens	e Ty						i			Tota	led A	Ma (A	eles N	al M	Defection beron	Day ng)		
/ea	Day nar)	equi	Sto	ckho	older	rs			To	]				cens	e Ty	C Per					 i			Tota	led A	Ma (A	eles N	al M	Defection beron	Day ng)		

Remarks: Please use BLACK ink for scanning purposes.



7F JMT Building, ADB Avenue, Ortigas Center, Pasig City 1600, Metro Manila, Philippines

Tel: (+632) 8637-2917 Fax: (+632) 8634-6066

A YGC Member
The Power of Synergy Visit: www.petroenergy.com.ph

November 7, 2022

#### PHILIPPINE STOCK EXCHANGE

9th Floor, Philippine Stock Exchange Tower 28th Street corner 5th Avenue, BGC Taguig City

Attention: Ms. Alexandra D. Tom Wong

Officer-in-Charge, Disclosure Department

Subject: **PetroEnergy Resources Corporation** 

**Board Meeting Resolution - Reallocation of SRO Proceeds** 

Gentlemen:

Please see attached copy of the SEC Form 17C on the reallocation of the remaining Stock Rights Offering Proceeds in the amount of P167,669,788.

Thank you.

Very truly yours,

Atty. Louie Mark R. Limcolioc **Assistant Corporate Secretary** Compliance Officer

#### SECURITIES AND EXCHANGE COMMISSION SEC FORM 17-C CURRENT REPORT UNDER SECTION 17 OF THE SECURITIES REGULATION CODE AND SRC RULE 17.2(c) THEREUNDER

1. November 7, 2022

Date of Report (Date of earliest event reported)

2. SEC Identification Number: AS094-008880

3. BIR Tax Identification Number: **004-471-419-000** 

#### 4. PETROENERGY RESOURCES CORPORATION

Exact name of issuer as specified in its charter

5. Metro Manila. Philippines 6. (SEC Use Only)

Province, country or other jurisdiction Industry Classification Code:

of incorporation

7. 7F JMT BUILDING, ADB AVE., ORTIGAS CENTER, PASIG CITY

Address of principal office Postal Code

8. **(632) 86372917** 

Issuer's telephone number, including area code

9. **N/A** 

Former name or former address, if changed since last report

10. Securities registered pursuant to Sections 8 and 12 of the SRC or Sections 4 and 8 of the RSA

Number of Shares of Common Stock
Title of Each Class
Outstanding and Amount of Debt

Outstanding **568,711,842** 

Common stock

shares

11. Indicate the item numbers reported herein:

Item No. 9 – Other Events

At the meeting of the Board of Directors of PetroEnergy Resources Corporation (PERC) held today, November 7, 2022, through electronic means of communication, at which meeting a quorum was present, the Board approved the reallocation of the remaining Stock Rights Offering (SRO) proceeds, as follows:

Project	Remaining	Transfer of	New SRO Proceeds
110,000	SRO proceeds	Allocation	Allocation
Various Prospective RE Power Projects	₱ 167,669,788	₱ (167,669,788)	₱ -
Payment of Loans and Interest		167,669,788	167,669,788
Total	₱ 167,669,788	₱ -	<b>₱</b> 167,669,788

It may be recalled that on March 15, 2022, the Board approved the reallocation of the SRO Proceeds for the funding of various prospective renewable energy projects. In today's meeting, the remaining SRO proceeds will be reallocated to pay PERC's outstanding loans totaling P170 million which were previously used to fund equity portion of project costs for the existing 36 MW Phase 1 of the Nabas Wind Power Project and 20MWDC Phase 2 of the Tarlac Solar Power Project.

#### **SIGNATURES**

Pursuant to the requirements of the Securities Regulation Code, the issuer has duly caused this report to be signed on behalf by the undersigned hereunto duly authorized.

**PETROENERGY RESOURCES CORPORATION**Issuer

By:

Atty. Louie Mark R. Limcolioc Assistant Corporate Secretary/ Compliance Officer

Date: November 7, 2022

## SECURITIES AND EXCHANGE COMMISSION SEC FORM 17-C

#### CURRENT REPORT UNDER SECTION 17 OF THE SECURITIES REGULATION CODE AND SRC RULE 17.2(c) THEREUNDER

1. Date of Report (Date of earliest event reported)

Nov 7, 2022

2. SEC Identification Number

ASO94-08880

3. BIR Tax Identification No.

004-471-419-000

4. Exact name of issuer as specified in its charter

PETROENERGY RESOURCES CORPORATION

5. Province, country or other jurisdiction of incorporation

Metro Manila, Philippines

- 6. Industry Classification Code(SEC Use Only)
- 7. Address of principal office

7th Floor, JMT Building ADB Ave., Ortigas Center, Pasig City 1605 Postal Code 1605

1605

8. Issuer's telephone number, including area code

(632) 86372917

9. Former name or former address, if changed since last report

--

10. Securities registered pursuant to Sections 8 and 12 of the SRC or Sections 4 and 8 of the RSA

Title of Each Class	Number of Shares of Common Stock Outstanding and Amount of Debt Outstanding	
COMMON	568,711,842	

11. Indicate the item numbers reported herein

Item No. 9

The Exchange does not warrant and holds no responsibility for the veracity of the facts and representations contained in all corporate disclosures, including financial reports. All data contained herein are prepared and submitted by the disclosing party to the Exchange, and are disseminated solely for purposes of information. Any questions on the data contained herein should be addressed directly to the Corporate Information Officer of the disclosing party.



PETROENERGY RESOURCES CORPORATION

# PetroEnergy Resources Corporation PERC

PSE Disclosure Form 4-30 - Material Information/Transactions References: SRC Rule 17 (SEC Form 17-C) and Sections 4.1 and 4.4 of the Revised Disclosure Rules

Subject of the Disclosure	
Reallocation of Proceeds	
Background/Description of the Disclosure	е
Please see attached.	
Other Relevant Information	
Filed on behalf by:	/
Name	Louie Mark Limcolioc
Designation	Asst. Corporate Secretary

#### **COVER SHEET**

																					A	S	0		4		0		8		8
P	E	Т	R	Ω	F	N	F	R	G	v		P	E	c	Ω	U	p	C	F	S		C	1	SEC R	1	1	1		1	1	O
_	15		1	0	15	1.4	15	1	U	1			112				1/		15	5					1		1	Λ.	1	_	
												(6			, ,	11 N															
7	т	Н		Г	т	О	Λ	D		Т	M		omp		T	ıll N			T	N	C										
7	<u> </u>	<u> </u>			<u> </u>	<u> </u>	1				1				<u>                                     </u>			ע		l	<u>                                       </u>		_								
	D	1		A	1	<u> </u>		<u> </u>	E		0	R	Т	I	G	A	S		C	E	N	T	E	R							
P	A	S	Ι	G		C	I	Т	Y																			ı			
									(D)	10:00	ess A	ساداد	2001	Ma	Ctura	t Ci	/T		/Duo	,in a											
	B 1									(S	Secon	ndar	y Lic		<b>7С</b>	pe, I	f Ap	plica	able						(	Mo	7 Onth	_		ay	
Dep	ot. Ro	equi	ring	this	Doc	-																	Aı	nend							
					1																			Tota	al A	mou	nt of	Bo	TOW	ings	
Tot	al No	o. of	Sto	ckho	older	S																	D	omes	stic		]		F	orei	gn
			F	ile N	Juml	ber			To	be	acco	ompl	ished	d by		CU	rsoni	nel c	once	ernec	 I -										

Remarks: Please use BLACK ink for scanning purposes.



7F JMT Building, ADB Avenue, Ortigas Center, Pasig City 1600, Metro Manila, Philippines

Tel: (+632) 8637-2917 Fax: (+632) 8634-6066

A YGC Member
The Power of Synergy Visit: www.petroenergy.com.ph

July 28, 2022

#### PHILIPPINE STOCK EXCHANGE

9th Floor, Philippine Stock Exchange Tower 28th Street corner 5th Avenue, BGC Taguig City

Attention: Ms. Alexandra D. Tom Wong

Officer-in-Charge, Disclosure Department

Subject: **PetroEnergy Resources Corporation** 

Results of the Annual Stockholders' Meeting

Gentlemen:

Please see attached copy of the SEC Form 17C for the results of the Annual Stockholders' Meeting held today, July 28, 2022.

Thank you.

Very truly yours,

Atty. Lowie Mark R. Limcolioc Assistant Corporate Secretary Compliance Officer

#### SECURITIES AND EXCHANGE COMMISSION SEC FORM 17-C CURRENT REPORT UNDER SECTION 17 OF THE SECURITIES REGULATION CODE AND SRC RULE 17.2(c) THEREUNDER

1. July 28, 2022

Date of Report (Date of earliest event reported)

2. SEC Identification Number: AS094-008880

3. BIR Tax Identification Number: **004-471-419-000** 

#### 4. PETROENERGY RESOURCES CORPORATION

Exact name of issuer as specified in its charter

5. Metro Manila. Philippines 6. (SEC Use Only)

Province, country or other jurisdiction Industry Classification Code:

of incorporation

#### 7. 7F JMT BUILDING, ADB AVE., ORTIGAS CENTER, PASIG CITY

1605 Postal Code

Address of principal office

#### 8. **(632) 86372917**

Issuer's telephone number, including area code

9. **N/A** 

Former name or former address, if changed since last report

10. Securities registered pursuant to Sections 8 and 12 of the SRC or Sections 4 and 8 of the RSA

Number of Shares of Common Stock
Title of Each Class
Outstanding and Amount of Debt
Outstanding

Common stock 568,711,842

shares

11. Indicate the item numbers reported herein:

#### Item No. 9 - Other Events

At the Annual Stockholders' Meeting of PetroEnergy Resources Corporation, held on July 28, 2022, through electronic means of communication, at which meeting a quorum was present, the Stockholders approved the following:

- (1) Approval of Minutes of the last Regular Stockholders' Meeting held on July 29, 2021;
- (2) Approval of Management Report and the 2021 Audited Financial Statements contained in the 2021 Annual Report;

- (3) Confirmation and Ratification of all acts, contracts and investments made and entered into by Management and/or the Board of Directors during the period July 29, 2021 to July 28, 2022;
- (4) Election of Seven (7) members of the Board of Directors including three (3) Independent Directors for the years 2022-2023:
  - a. Approval of the retention and reelection of Mr. Eliseo B. Santiago and Mr. Cesar A. Buenaventura as Independent Directors

HELEN Y. DEE – Chairman

CESAR A. BUENAVENTURA – Lead Independent Director

MARIA MERCEDES M. CORRALES – Independent Director
ELISEO B. SANTIAGO – Independent Director
MILAGROS V. REYES – Director/President
YVONNE S. YUCHENGCO – Director/Treasurer

LORENZO V. TAN – Director

(5) Appointment of SyCip Gorres Velayo & Company (SGV & Co.), as the External Auditors of the Company for the year 2022-2023.

#### **SIGNATURES**

Pursuant to the requirements of the Securities Regulation Code, the issuer has duly caused this report to be signed on behalf by the undersigned hereunto duly authorized.

#### PETROENERGY RESOURCES CORPORATION

Issuer

By: Atty. Louie Mark R. Limcolioc

Assistant Corporate Secretary/

Compliance Officer

Date: July 28, 2022

### SECURITIES AND EXCHANGE COMMISSION SEC FORM 17-C

#### **CURRENT REPORT UNDER SECTION 17** OF THE SECURITIES REGULATION CODE AND SRC RULE 17.2(c) THEREUNDER

1. Date of Report (Date of earliest event reported)

Jul 28, 2022

2. SEC Identification Number

ASO94-08880

3. BIR Tax Identification No.

004-471-419-000

4. Exact name of issuer as specified in its charter

PETROENERGY RESOURCES CORPORATION

5. Province, country or other jurisdiction of incorporation

Metro Manila, Philippines

- 6. Industry Classification Code(SEC Use Only)
- 7. Address of principal office

7th Floor, JMT Building, ADB Ave., Ortigas Center, Pasig City Postal Code 1605

8. Issuer's telephone number, including area code

(632) 86372917

9. Former name or former address, if changed since last report

10. Securities registered pursuant to Sections 8 and 12 of the SRC or Sections 4 and 8 of the RSA

Title of Each Class	Number of Shares of Common Stock Outstanding and Amount of Debt Outstanding	
COMMON	568,711,842	

11. Indicate the item numbers reported herein

Item No. 9

The Exchange does not warrant and holds no responsibility for the veracity of the facts and representations contained in all corporate disclosures, including financial reports. All data contained herein are prepared and submitted by the disclosing party to the Exchange, and are disseminated solely for purposes of information. Any questions on the data contained herein should be addressed directly to the Corporate Information Officer of the disclosing party.



RETURNED TO CONTRACT OF THE PROPERTY OF THE PR

## PetroEnergy Resources Corporation PERC

PSE Disclosure Form 4-24 - Results of Annual or Special Stockholders' Meeting

References: SRC Rule 17 (SEC Form 17-C) and

Section 4.4 of the Revised Disclosure Rules

#### Subject of the Disclosure

Results of PetroEnergy Resources Corporation's 2022 Annual Stockholders' Meeting held on July 28, 2022.

#### **Background/Description of the Disclosure**

PetroEnergy Resources Corporation's 2022 Annual Stockholders' Meeting was conducted through Electronic Means of Communication on July 28, 2022 (Thursday) at 4:00 PM

#### List of elected directors for the ensuing year with their corresponding shareholdings in the Issuer

Name of Person	Shareholdings	in the Listed Company	Noture of Indirect Ownershi				
Name of Person	Direct	Indirect	Nature of Indirect Ownership				
HELEN Y. DEE	10,662	5,006,574	c/o PCD				
MILAGROS V. REYES	-	125,695	c/o PCD				
YVONNE S. YUCHENGCO	-	435,956	c/o PCD				
CESAR A. BUENAVENTURA	1,300	366,844	c/o PCD				
ELISEO B. SANTIAGO	1	-	-				
MARIA MERCEDES M. CORRALES	1	-	-				
LORENZO V. TAN	1	-	-				

External auditor	SYCIP GORRES VELAYO & CO.	
External auditor	SICIF GUNNES VELATO & CO.	

List of other material resolutions, transactions and corporate actions approved by the stockholders

All items in the Agenda that need Stockholders' approval were confirmed and ratified.

#### **Other Relevant Information**

#### AGENDA

- 1. Certification of Service of Notice;
- 2. Determination of Quorum/Call to Order;
- 3. Approval of Minutes of the last Regular Stockholders' Meeting held on July 29, 2021;
- 4. Approval of Management Report and the 2021 Audited Financial Statements contained in the 2021 Annual Report;
- 5. Confirmation and Ratification of all acts, contracts and investments made and entered into by Management and/or the Board of Directors during the period July 29, 2021 to July 28, 2022;
- 6. Election of Members of the Board of Directors for 2022-2023:
- a. Approval of the retention and reelection of Mr. Eliseo B. Santiago and Mr. Cesar A. Buenaventura as Independent Directors.
- 7. Appointment of External Auditors;
- 8. Other matters; and
- 9. Adjournment.

l	Filed on behalf by:	
l	Name	Louie Mark Limcolioc
	Designation	Asst. Corporate Secretary

### **COVER SHEET**

																					A	$\mathbf{S}$			4	-	0	0		8	8	(
														ı				-						SEC								1
P	E	T	R	O	E	N	E	R	G	Y		R	E	S	O	U	R	C	E	S		C	O	R	P	O	R	A	T	I	0	ľ
												(C	omp	any	's Fu	ıll N	ame	)														
7	T	H		F	L	O	O	R		J	M	T		В	U	I	L	D	I	N	G											
A	D	В		A	$\mathbf{V}$	E	N	U	E		o	R	T	I	G	A	S		C	E	N	T	E	R								
P	A	S	I	G		C	I	T	Y																							Ī
																																Ī
										ısine	ess A	ddr	ess:	No.	Stree	et Ci	ty/T	own/	Pro	vinc	e)											
$\mathbf{E}$					LIN son)		OI	IO	C												"	om		637 y Tel				shor	`			
		(COI	naci	ren	SOII)																(6	JOIII <sub>j</sub>	рапу	y Tei	ерис	one i	Null	ibei	,			
3	1													17	C C										0	) 7	7	2	2 8	2		
1	Day	_							<u> </u>																		nth		$D_{i}$	_		
100	1)																		7										leetir			
100	11)									(S	Secor	ndar	y Lio	cens	е Ту	pe, I	f Ap	plica	able	)												
100										(S	Secon	ndar	y Lio	cens	е Ту	pe, I	f Ap	plica	able	)												
		equii	ring	this	Doc					(S	Secor	ndar	y Lio	cens	е Ту	pe, I	f Ap	plica	] able)	)			Ai	mend	led A	(A	annu	al M	eetir	ng)	on	
		equi	ring	this	Doc	·.				(S	Secor	ndar	y Lio	cens	е Ту	pe, I	f Ap	plica	able	)			Ai		led A	(A	les N	al M	ber/S	ng) Secti	on	
Dep	t. Ro									(S	Secor	ndar	y Lio	cens	е Ту	pe, I	f Ap	plica	] able)	)				Tota	al Ar	(A	les N	al M	ber/S	Secti		
Dep	t. Ro									(S	Secon	ndar	y Lio	ccens	е Ту	pe, I	f Ap	plica	] hble						al Ar	(A	les N	al M	ber/S	ng) Secti		
Dep	t. Ro								To	]	decor										 d			Tota	al Ar	(A	les N	al M	ber/S	Secti		
Dep	t. Ro		Stoo	ckho	older	rs .			To	]					SEC	C Per					 d			Tota	al Ar	(A	les N	al M	ber/S	Secti		
Dep	t. Ro		Stoo	ckho		rs .			To	]					SEC						d			Tota	al Ar	(A	les N	al M	ber/S	Secti		
Dep	t. Ro		Stoo	ile N	older	ber			To	]					SEC	C Per	rsoni				 d -			Tota	al Ar	(A	les N	al M	ber/S	Secti		
Dep	t. Ro		Stoo	ile N	older	ber			To	]					SEC	CU	rsoni				d			Tota	al Ar	(A	les N	al M	ber/S	Secti		
Dep	t. Ro		Stoo	ile N	older	ber			To	]					SEC	CU	rsoni				 d			Tota	al Ar	(A	les N	al M	ber/S	Secti		
Dep	t. Ro		Stoo	ile N	older	ber			To	]					SEC	CU	rsoni				d			Tota	al Ar	(A	les N	al M	ber/S	Secti		
Dep	t. Ro	o. of	Stoo	ckho	Numb	ber			To	]					SEC	CU	rsoni				d			Tota	al Ar	(A	les N	al M	ber/S	Secti		



7F JMT Building, ADB Avenue, Ortigas Center, Pasig City 1600, Metro Manila, Philippines

Tel: (+632) 8637-2917

Fax: (+632) 8634-6066 Visit: www.petroenergy.com.ph

July 28, 2022

#### PHILIPPINE STOCK EXCHANGE

9th Floor, Philippine Stock Exchange Tower 28th Street corner 5th Avenue, BGC Taguig City

Attention: Ms. Alexandra D. Tom Wong

Officer-in-Charge, Disclosure Department

Subject: **PetroEnergy Resources Corporation** 

**Results of the Organizational Meeting** 

#### Gentlemen:

Please see attached copy of the SEC Form 17C for the results of the Organizational Meeting held today, July 28, 2022.

Thank you.

Very truly yours,

Atty. Louie Mark R. Limcolioc Assistant Corporate Secretary Compliance Officer

## SECURITIES AND EXCHANGE COMMISSION SEC FORM 17-C CURRENT REPORT UNDER SECTION 17 OF THE SECURITIES REGULATION CODE AND SRC RULE 17.2(c) THEREUNDER

1. July 28, 2022

Date of Report (Date of earliest event reported)

2. SEC Identification Number: AS094-008880

3. BIR Tax Identification Number: **004-471-419-000** 

4. PETROENERGY RESOURCES CORPORATION

Exact name of issuer as specified in its charter

5. Metro Manila. Philippines 6. (SEC Use Only)

Province, country or other jurisdiction Industry Classification Code:

of incorporation

7. 7F JMT BUILDING, ADB AVE., ORTIGAS CENTER, PASIG CITY

Address of principal office Postal Code

8. **(632) 86372917** 

Issuer's telephone number, including area code

9. **N/A** 

Former name or former address, if changed since last report

10. Securities registered pursuant to Sections 8 and 12 of the SRC or Sections 4 and 8 of the RSA

Number of Shares of Common Stock
Title of Each Class
Outstanding and Amount of Debt
Outstanding

Common stock 568,711,842

shares

11. Indicate the item numbers reported herein:

## Item No. 9 - Other Events

At the Organizational Meeting of PetroEnergy Resources Corporation, held on July 28, 2022, through electronic means of communication, at which meeting a quorum was present, the Board of Directors' elected/appointed the following:

## 1. Corporate Officers

Ms. Helen Y. Dee – Chairman
Ms. Milagros V. Reyes – President
Dr. Francisco G. Delfin, Jr. – Vice President
Ms. Yvonne S. Yuchengco – Treasurer

Atty. Samuel V. Torres – Corporate Secretary

Atty. Louie Mark R. Limcolioc – Asst. Corporate Secretary

AVP for Corporate and Legal Affairs

Ms. Maria Victoria M. Olivar – AVP for Operations

Ms. Vanessa G. Peralta – AVP for Corporate Communication

Ms. Maria Cecilia L. Diaz De Rivera - Chief Financial Officer

## 2. Chairperson and Members of Board Committees

## a) Audit Committee

Chairperson – Mr. Cesar A. Buenaventura

(Lead Independent Director)

Members – Ms. Maria Mercedes M. Corrales

(Independent Director)

Ms. Helen Y. Dee

(Non-Executive Director)

## b) Corporate Governance Committee

Chairperson – Ms. Maria Mercedes M. Corrales

(Independent Director)

Members – Mr. Cesar A. Buenaventura

(Lead Independent Director)

Mr. Eliseo B. Santiago

(Independent Director)

## c) Board Risk Oversight Committee

Chairperson – Mr. Eliseo B. Santiago

(Independent Director)

Members – Mr. Cesar A. Buenaventura

(Lead Independent Director)

Mr. Lorenzo V. Tan

(Director)

## 3. Other Appointments

Atty. Samuel V. Torres **Corporate Information Officer** 

Atty. Louie Mark R. Limcolioc **Compliance Officer** 

Alternate Information Officer

Ms. Vanessa G. Peralta **Data Privacy Officer** 

## **SIGNATURES**

Pursuant to the requirements of the Securities Regulation Code, the issuer has duly caused this report to be signed on behalf by the undersigned hereunto duly authorized.

## PETROENERGY RESOURCES CORPORATION

Issuer

Atty. Louis Mark R. Limcolioc Assistant Corporate Secretary/ By:

Compliance Officer

Date: July 28, 2022

## SECURITIES AND EXCHANGE COMMISSION SEC FORM 17-C

## CURRENT REPORT UNDER SECTION 17 OF THE SECURITIES REGULATION CODE AND SRC RULE 17.2(c) THEREUNDER

1. Date of Report (Date of earliest event reported)

Jul 28, 2022

2. SEC Identification Number

ASO94-08880

3. BIR Tax Identification No.

004-471-419-000

4. Exact name of issuer as specified in its charter

PETROENERGY RESOURCES CORPORATION

5. Province, country or other jurisdiction of incorporation

Metro Manila, Philippines

- 6. Industry Classification Code(SEC Use Only)
- 7. Address of principal office

7F JMT BUILDING, ADB AVE., ORTIGAS CENTER, PASIG CITY 1605 Postal Code 1605

8. Issuer's telephone number, including area code

(632) 86372917

9. Former name or former address, if changed since last report

--

10. Securities registered pursuant to Sections 8 and 12 of the SRC or Sections 4 and 8 of the RSA

Title of Each Class	Number of Shares of Common Stock Outstanding and Amount of Debt Outstanding	
COMMON	568,711,842	

11. Indicate the item numbers reported herein

Item No. 9

The Exchange does not warrant and holds no responsibility for the veracity of the facts and representations contained in all corporate disclosures, including financial reports. All data contained herein are prepared and submitted by the disclosing party to the Exchange, and are disseminated solely for purposes of information. Any questions on the data contained herein should be addressed directly to the Corporate Information Officer of the disclosing party.



PERCHASE VOLSCIENCES CONTRACTOR

## PetroEnergy Resources Corporation PERC

## PSE Disclosure Form 4-25 - Results of Organizational Meeting References: SRC Rule 17 (SEC Form 17-C) and Section 4.4 of the Revised Disclosure Rules

## **Subject of the Disclosure**

Results of PetroEnergy Resources Corporation's Organizational Meeting of the Board of Directors held on July 28, 2022 though electronic means of communication.

## **Background/Description of the Disclosure**

Results of the Organizational Meeting of the Board of Directors held on July 28, 2022.

### List of elected officers for the ensuing year with their corresponding shareholdings in the Issuer

Name of Person	Position/Designation		oldings in d Company	Nature of Indirect
		Direct	Indirect	Ownership
HELEN Y. DEE	CHAIRMAN	10,662	5,006,574	C/O PCD
MILAGROS V. REYES	PRESIDENT	-	125,695	C/O PCD
FRANCISCO G. DELFIN JR.	VICE PRESIDENT	55,000	27,500	C/O PCD
YVONNE S. YUCHENGCO	TREASURER	-	349,956	C/O PCD
SAMUEL V. TORRES	CORPORATE SECRETARY/CORPORATE INFORMATION OFFICER	-	-	-
LOUIE MARK R. LIMCOLIOC	ASST. CORPORATE SECRETARY/COMPLIANCE OFFICER/AVP FOR CORPPORATE AND LEGAL AFFAIRS	-	-	-
MARIA VICTORIA M. OLIVAR	AVP FOR OPERATIONS	-	-	-
MARIA CECILIA L. DIAZ DE RIVERA	CHIEF FINANCIAL OFFICER	-	-	-
VANESSA G. PERALTA	DATA PRIVACY OFFICER	-	-	-

### **List of Committees and Membership**

Name of Committees	Members	Position/Designation in Committee
AUDIT COMMITTEE	CESAR A. BUENAVENTURA	CHAIRMAN / LEAD INDEPENDENT DIRECTOR
AUDIT COMMITTEE	MARIA MERCEDES M. CORRALES	MEMBER / INDEPENDENT DIRECTOR
AUDIT COMMITTEE	HELEN Y. DEE	MEMBER / DIRECTOR

CORPORATE GOVERNANCE COMMITTEE	MARIA MERCEDES M. CORRALES	CHAIRMAN / INDEPENDENT DIRECTO
CORPORATE GOVERNANCE COMMITTEE	CESAR A. BUENAVENTURA	MEMBER / LEAD INDEPENDENT DIRECTOR
CORPORATE GOVERNANCE COMMITTEE	ELISEO B. SANTIAGO	MEMBER / INDEPENDENT DIRECTOR
BOARD RISK OVERSIGHT COMMITTEE	ELISEO B. SANTIAGO	CHAIRMAN / INDEPENDENT DIRECTOR
BOARD RISK OVERSIGHT COMMITTEE	CESAR A. BUENAVENTURA	MEMBER / LEAD INDEPENDENT DIRECTOR
BOARD RISK OVERSIGHT COMMITTEE	LORENZO V. TAN	MEMBER / DIRECTOR

List of other material resolutions, transactions and corporate actions approved by the Board of Directors
Other Relevant Information
-

Filed on behalf by:	
Name	Louie Mark Limcolioc
Designation	Asst. Corporate Secretary

## **COVER SHEET**

																					A	S	0	9	4		0	0		8	8
P	E	т	D	Ω	E	N	TC	D	C	v		R	IF.	C	Ω	U	D	C	E	c		C	o	SEC			ation R				_
Г	E	1	V	U	E	11	E		G	1		<u> </u>	L	0	0	U	V		E	0			0		Г		N.	A	1	1	
																															<u></u>
												(C			e Er	ıll N															
7	т	Н		F	T	О	Ω	D	1	Т	M	1	1	В				D	I	N	G										l
						<u>                                     </u>			<u>                                     </u>	<u> </u>					<u>                                       </u>		<u>                                       </u>	<b>D</b>	<u> </u>	<u> </u>		<u> </u>									<u>                                      </u>
	D	В	I	A				U	1	<u> </u>	O	R	T	Ι	G	A	S		C	E	N	Т	Е	R							
P	A	S	I	G		C	I	Т	Y																						
									(Rı	leine	ess A	ddre	ee. 1	No. '	Stree	et Ci	tv/T	OMA	/Prov	vince	2)										
	3 1 Day	l	ntact	Pers	son)									17	'C						((	Com	pany	Tel	epho	Mo	Nun Denth		D	Day ng)	
										(S	ecor	ndar	y Lic	cens	е Ту	pe, I	f Ap	plica	 able)	)											
Dep	ot. Ro	equi	ring	this	Doc	:-																	Aı	meno Tot			eles N				
Tot	al No	o. of	Sto	ckho	older	s																	D	omes	stic		]		F	orei	gn
			F	ile N	luml	ber			To	be	acco	ompl	ished	d by		C Per	rsoni	nel c	once	ernec	i -										

Remarks: Please use BLACK ink for scanning purposes.



7F JMT Building, ADB Avenue, Ortigas Center, Pasig City 1600, Metro Manila, Philippines

Tel: (+632) 8637-2917 Fax: (+632) 8634-6066

A YGC Member The Power of Synergy Visit: www.petroenergy.com.ph

**April 21, 2022** 

## PHILIPPINE STOCK EXCHANGE

9th Floor, Philippine Stock Exchange Tower 28th Street corner 5th Avenue, BGC Taguig City

Attention: Ms. Janet A. Encarnacion

Head, Disclosure Department

**PetroEnergy Resources Corporation** Subject:

**Board Meeting Resolution** 

Gentlemen:

Please see attached copy of the SEC Form 17C for the resolution approved at the Company's Board of Directors' Meeting held today, April 21, 2022.

Thank you.

Very truly yours,

Atty. Louie Mark R. Limcolioc Assistant Corporate Secretary Compliance Officer

## SECURITIES AND EXCHANGE COMMISSION SEC FORM 17-C CURRENT REPORT UNDER SECTION 17 OF THE SECURITIES REGULATION CODE AND SRC RULE 17.2(c) THEREUNDER

1. April 21, 2022

Date of Report (Date of earliest event reported)

2. SEC Identification Number: AS094-008880

3. BIR Tax Identification Number: **004-471-419-000** 

4. PETROENERGY RESOURCES CORPORATION

Exact name of issuer as specified in its charter

5. Metro Manila. Philippines 6. (SEC Use Only)

Province, country or other jurisdiction Industry Classification Code: of incorporation

7. 7F JMT BUILDING, ADB AVE., ORTIGAS CENTER, PASIG CITY

Address of principal office Postal Code

8. **(632) 86372917** 

Issuer's telephone number, including area code

9. <u>N/A</u>

Former name or former address, if changed since last report

10. Securities registered pursuant to Sections 8 and 12 of the SRC or Sections 4 and 8 of the RSA

Number of Shares of Common Stock
Title of Each Class
Outstanding and Amount of Debt
Outstanding

Common stock 568,711,842 shares

11. Indicate the item numbers reported herein:

## Item No. 9 - Other Events

At the meeting of the Board of Directors of PetroEnergy Resources Corporation, held on April 21, 2022, through electronic means of communication, at which meeting a quorum was present, upon recommendation by the Audit Committee, the Board approved and authorized the release of the 2021 Audited Financial Statements.

## **SIGNATURES**

Pursuant to the requirements of the Securities Regulation Code, the issuer has duly caused this report to be signed on behalf by the undersigned hereunto duly authorized.

PETROENEGY RESOURCES CORPORATION

Issuer

Atty. Louis Mark R. Limcolioc Assistant Corporate Secretary/ Compliance Officer By:

Date: April 21, 2022

## SECURITIES AND EXCHANGE COMMISSION SEC FORM 17-C

## CURRENT REPORT UNDER SECTION 17 OF THE SECURITIES REGULATION CODE AND SRC RULE 17.2(c) THEREUNDER

1. Date of Report (Date of earliest event reported)

Apr 21, 2022

2. SEC Identification Number

ASO94-08880

3. BIR Tax Identification No.

004-471-419-000

4. Exact name of issuer as specified in its charter

PETROENERGY RESOURCES CORPORATION

5. Province, country or other jurisdiction of incorporation

Metro Manila, Philippines

- 6. Industry Classification Code(SEC Use Only)
- 7. Address of principal office

7F JMT BUILDING, ADB AVE., ORTIGAS CENTER, PASIG CITY 1605 Postal Code 1605

8. Issuer's telephone number, including area code

(632) 86372917

9. Former name or former address, if changed since last report

--

10. Securities registered pursuant to Sections 8 and 12 of the SRC or Sections 4 and 8 of the RSA

Title of Each Class	Number of Shares of Common Stock Outstanding and Amount of Debt Outstanding	
COMMON	568,711,842	

11. Indicate the item numbers reported herein

Item No. 9

The Exchange does not warrant and holds no responsibility for the veracity of the facts and representations contained in all corporate disclosures, including financial reports. All data contained herein are prepared and submitted by the disclosing party to the Exchange, and are disseminated solely for purposes of information. Any questions on the data contained herein should be addressed directly to the Corporate Information Officer of the disclosing party.



PETROENERGY RESOURCES CORPORATION

# PetroEnergy Resources Corporation PERC

PSE Disclosure Form 4-30 - Material Information/Transactions References: SRC Rule 17 (SEC Form 17-C) and Sections 4.1 and 4.4 of the Revised Disclosure Rules

ubject of the Disclosure
lease see attached copy of the SEC Form 17C for the resolution approved at the Company's Board of Directors Meeting eld today, April 21, 2022
ackground/Description of the Disclosure
-
ther Relevant Information
led on behalf by:
ame Louie Mark Limcolioc
esignation Asst. Corporate Secretary

## **COVER SHEET**

																					A	S	0	9	4		0	0		8	8
P	E	т	D	Ω	E	N	TC	D	C	v		R	IF.	C	Ω	U	D	C	E	c		C	o	SEC			ation R				_
Г	E	1	V	U	E	11	E		G	1		<u> </u>	L	0	0	U	V		E	b			0		Г		N.	A	1	1	
																															<u></u>
																												ı			
												(C			e Er	ıll N															
7	т	Н		F	T	О	Ω	D	1	Т	M	1	1	В				D	I	N	G										l
						<u>                                     </u>			<u>                                     </u>	<u> </u>					<u>                                       </u>		<u>                                       </u>	<b>D</b>	<u> </u>	<u> </u>		<u> </u>									<u>                                      </u>
	D	В	I	A				U	1	<u> </u>	O	R	T	Ι	G	A	S		C	E	N	Т	Е	R							
P	A	S	I	G		C	I	Т	Y																						
									(Rı	leine	ess A	ddre	ee. 1	No. '	Stree	et Ci	tv/T	OMA	/Prov	vince	2)										
	3 1 Day	l	ntact	Pers	son)									17	'C						((	Com	pany	Tel	epho	Mo	Nun Denth		D	Day ng)	
										(S	ecor	ndar	y Lic	cens	е Ту	pe, I	f Ap	plica	 able)	)											
Dep	ot. Ro	equi	ring	this	Doc	:-																	Aı	meno Tot			eles N				
Tot	al No	o. of	Sto	ckho	older	s																	D	omes	stic		]		F	orei	gn
			F	ile N	luml	ber			To	be	acco	ompl	ished	d by		C Per	rsoni	nel c	once	ernec	i -										

Remarks: Please use BLACK ink for scanning purposes.

## SECURITIES AND EXCHANGE COMMISSION SEC FORM 17-C CURRENT REPORT UNDER SECTION 17 OF THE SECURITIES REGULATION CODE AND SRC RULE 17.2(c) THEREUNDER

1. June 5. 2022

Date of Report (Date of earliest event reported)

2. SEC Identification Number: AS094-008880

3. BIR Tax Identification Number: **004-471-419-000** 

4. PETROENERGY RESOURCES CORPORATION

Exact name of issuer as specified in its charter

5. Metro Manila. Philippines 6. (SEC Use Only)

Province, country or other jurisdiction Industry Classification Code:

of incorporation

7. 7F JMT BUILDING, ADB AVE., ORTIGAS CENTER, PASIG CITY

Address of principal office Postal Code

8. **(632) 86372917** 

Issuer's telephone number, including area code

9. <u>N/A</u>

Former name or former address, if changed since last report

10. Securities registered pursuant to Sections 8 and 12 of the SRC or Sections 4 and 8 of the RSA

Number of Shares of Common Stock
Title of Each Class
Outstanding and Amount of Debt
Outstanding

Common stock 568,711,842

shares

11. Indicate the item numbers reported herein:

Item No. 9 - Other Events

PetroEnergy Resources Corporation announces that the two (2) new PetroGreen Energy Corporation solar power projects get DOE and DENR approvals. Please see attached disclosure.

## **SIGNATURES**

Pursuant to the requirements of the Securities Regulation Code, the issuer has duly caused this report to be signed on behalf by the undersigned hereunto duly authorized.

> PETROENEGY RESOURCES CORPORATION Issuer

Atty. Louie Mark R. Limcolioc Assistant Corporate Secretary/ Compliance Officer By:

Date: July 5, 2022

## TWO (2) NEW PETROGREEN SOLAR POWER PROJECTS GET DOE and DENR APPROVALS

PetroGreen Energy Corporation (PGEC), the renewable holding unit of publicly listed and Yuchengco-led PetroEnergy Resources Corporation (PERC), has reached several key milestones for two (2) new utility-scale solar power projects – the 25MWdc Bugallon project in Pangasinan and the 27 MWdc Dagohoy project in Bohol.

PERC AVP Maria Victoria M. Olivar declared, "We have secured the solar energy operating contracts from the Department of Energy (DOE) and the corresponding environmental compliance certificate (ECCs) from the Department of Environment and Natural Resources (DENR) for these two (2) new ventures. Resolutions of support for the projects have also been granted by the local governments of Pangasinan and Bohol, for which we are grateful. Our final investment decision now awaits the closing of on-going discussions with selected contractors and project lender."

As investor and developer of renewable energy projects in the country, PGEC has significant stakes in the 32 MW Maibarara geothermal facility in Batangas operated by Maibarara Geothermal, Inc. (MGI), the 36 MW Nabas-1 wind power project in Aklan by PetroWind Energy Inc. (PWEI) and the 70MWDC Tarlac solar power facility by PetroSolar Corporation (PSC). It also recently acquired three new offshore wind blocks from the DOE covering offshore northern Luzon, northern Mindoro, and eastern Panay.

"These two (2) new solar projects continue PERC's calibrated expansion of our renewable energy (RE) assets even as we carefully wind down our upstream petroleum operations to go completely renewables in the near future. These new projects not only contribute to the government's goal of increasing RE's share in our generation mix but will also provide fresh investments and critical power supply in two (2) high-growth areas of the country – Bohol and Pangasinan," added PERC President Milagros V. Reyes.

## SECURITIES AND EXCHANGE COMMISSION SEC FORM 17-C

## **CURRENT REPORT UNDER SECTION 17** OF THE SECURITIES REGULATION CODE AND SRC RULE 17.2(c) THEREUNDER

1. Date of Report (Date of earliest event reported)

Jul 5. 2022

2. SEC Identification Number

ASO94-08880

3. BIR Tax Identification No.

004-471-419-000

4. Exact name of issuer as specified in its charter

PETROENERGY RESOURCES CORPORATION

5. Province, country or other jurisdiction of incorporation

METRO MANILA, PHILIPPINES

- 6. Industry Classification Code(SEC Use Only)
- 7. Address of principal office

7F JMT BUILDING, ADB AVE., ORTIGAS CENTER, PASIG CITY 1605 Postal Code 1605

8. Issuer's telephone number, including area code

(632) 86372917

9. Former name or former address, if changed since last report

10. Securities registered pursuant to Sections 8 and 12 of the SRC or Sections 4 and 8 of the RSA

Title of Each Class	Number of Shares of Common Stock Outstanding and Amount of Debt Outstanding	
COMMON	568,711,842	

11. Indicate the item numbers reported herein

Item No. 9

The Exchange does not warrant and holds no responsibility for the veracity of the facts and representations contained in all corporate disclosures, including financial reports. All data contained herein are prepared and submitted by the disclosing party to the Exchange, and are disseminated solely for purposes of information. Any questions on the data contained herein should be addressed directly to the Corporate Information Officer of the disclosing party.



PETROENERGY RESOURCES CORPORATION

# PetroEnergy Resources Corporation PERC

PSE Disclosure Form 4-30 - Material Information/Transactions References: SRC Rule 17 (SEC Form 17-C) and Sections 4.1 and 4.4 of the Revised Disclosure Rules

Subject of the Disclosure	
Two (2) new PetroGreen Energy Corpor	ration Solar Power Projects get DOE, DENR Approvals
Background/Description of the Disclosur	re
Please see attached.	
Other Relevant Information	
	1
Filed on behalf by:	lo-
Name	Louie Marki Limcolioc
Designation	Asst. Corporate Secretary

## **COVER SHEET**

7 T 1 A D 1 P A 3	H B S	I	F A G G	LIN	O E C	O   N   I	R	E   Y		M	(C	Comp	B	O U U G	lall N	ame			S				R	- 1					
7 T J A D J P A S (C)  3 1  Day Year)	H B S	I	F A G G	LIN	O E C	O   N   I	R	E   Y	J	M	(C	Jomp	B	's Fu	lall N	ame										K	A		
A D I P A S IE MA (C 3 1 Day Year)	B S Cont	I K R	A G R. I	V	E C	N I	T	(Bu			Т		В	U	I	L		I	N	G									
A D I P A S IE MA (C 3 1 Day Year)	B S Cont	I K R	A G R. I	V	E C	N I	T	(Bu			Т		В	U	I	L			N	G									
A D I P A S IE MA (C 3 1 Day Year)	B S Cont	I K R	A G R. I	V	E C	N I	T	(Bu			Т		В	U	I	L		I	N	G									
A D I P A S IE MA (C 3 1 Day Year)	B S Cont	I K R	A G R. I	V	E C	N I	T	(Bu			Т		В	U	I	L		I	N	G									
A D I P A S IE MA (C 3 1 Day Year)	B S Cont	I K R	A G R. I	V	E C	N I	T	(Bu			Т		В	U	I	L		I	N	G									
A D I P A S IE MA (C 3 1 Day Year)	B S Cont	I K R	A G R. I	V	E C	N I	T	(Bu			Т		В	U	I	L		Ι	N	G									
A D I P A S IE MA (C 3 1 Day Year)	B S Cont	I K R	A G R. I	V	E C	N I	T	(Bu			Т		В	U	I	L		Ι	N	G									
A D I P A S IE MA (C 3 1 Day Year)	B S Cont	I K R	A G R. I	V	E C	N I	T	(Bu				Т		<u> </u>	<u>                                       </u>				- '	_									
P A S  IE MA  (C  3 1  Day  Year)	S	KR	G R. I	LIM	C	I	Т	(Bu	ısine		K	1	1	G				C	Т	N	т	Е	R						
IE MA (C)  3 1  Day Year)	Cont	KR	R. I	LIN	МС			(Bu	ısine					<u> </u>	A	3			E	11	1	E	N						
3 1  Day Year)	Cont					OL	JO		ısine																				
3 1  Day Year)	Cont					OL	JO		ısine	1																			
Dept. Rea									(S	Secor	ndar	y Lic	cens	е Туј	pe, I	f Ap	plica	] able)								nnua			ay ng)
1	quiri	ring t	this l	Doc					J											Į.		Ar	nend	ed A	Artic	les N	Jum	ber/S	Secti
				7																			Tota	ıl An	nou	nt of	Bor	TOW	ings
Total No.	. of S	Stoc	kho	lder	:s																	Do	omes	tic				F	oreig
											1	iala -	 4 1	CEC															
					Τ			10	Jue	acco	mpl	181100	u oy	SEC	. Pei	SONI	iei co	JIICE	тпес	1									
		Fi	le N	Numb	ber				]					L	CU					=									
																				_									
		De	ocun	nent	· ID									Cas	shiei														

Remarks: Please use BLACK ink for scanning purposes.

STAMPS



7F JMT Building, ADB Avenue, Ortigas Center, Pasig City 1600, Metro Manila, Philippines

Tel: (+632) 8637-2917

Fax: (+632) 8634-6066 Visit: www.petroenergy.com.ph

## **September 27, 2022**

## PHILIPPINE STOCK EXCHANGE

9th Floor, Philippine Stock Exchange Tower 28th Street corner 5th Avenue, BGC Taguig City

Attention: Ms. Alexandra D. Tom Wong

Officer-in-Charge, Disclosure Department

Subject: Yuchengco RE Unit Launches New Bohol Solar Power Project

Gentlemen:

Please see attached copy of the SEC Form 17C re Yuchengco's RE Unit Launches New Bohol Solar Power Project.

Thank you.

Very truly yours,

Atty. Louie Mark R. Limcolioc Assistant Corporate Secretary Compliance Officer

## SECURITIES AND EXCHANGE COMMISSION SEC FORM 17-C CURRENT REPORT UNDER SECTION 17 OF THE SECURITIES REGULATION CODE AND SRC RULE 17.2(c) THEREUNDER

1. **September 27. 2022** 

Date of Report (Date of earliest event reported)

2. SEC Identification Number: AS094-008880

3. BIR Tax Identification Number: **004-471-419-000** 

4. PETROENERGY RESOURCES CORPORATION

Exact name of issuer as specified in its charter

5. Metro Manila. Philippines 6. (SEC Use Only)

Province, country or other jurisdiction Industry Classification Code:

of incorporation

7. 7F JMT BUILDING, ADB AVE., ORTIGAS CENTER, PASIG CITY

Address of principal office Postal Code

8. **(632) 86372917** 

Issuer's telephone number, including area code

9. <u>N/A</u>

Former name or former address, if changed since last report

10. Securities registered pursuant to Sections 8 and 12 of the SRC or Sections 4 and 8 of the RSA

Number of Shares of Common Stock
Title of Each Class
Outstanding and Amount of Debt

Common stock Outstanding 568,711,842

shares

11. Indicate the item numbers reported herein:

Item No. 9 - Other Events

Material Contract – Please see attached.

## **SIGNATURES**

Pursuant to the requirements of the Securities Regulation Code, the issuer has duly caused this report to be signed on behalf by the undersigned hereunto duly authorized.

PETROENERGY RESOURCES CORPORATION

Issuer

Atty. Louie Mark R. Limcolioc Assistant Corporate Secretary/ Compliance Officer By:

Date: September 27, 2022

## SECURITIES AND EXCHANGE COMMISSION SEC FORM 17-C

## CURRENT REPORT UNDER SECTION 17 OF THE SECURITIES REGULATION CODE AND SRC RULE 17.2(c) THEREUNDER

1. Date of Report (Date of earliest event reported)

Sep 27, 2022

2. SEC Identification Number

ASO94-08880

3. BIR Tax Identification No.

004-471-419-000

4. Exact name of issuer as specified in its charter

PETROENERGY RESOURCES CORPORATION

5. Province, country or other jurisdiction of incorporation

Metro Manila, Philippines

- 6. Industry Classification Code(SEC Use Only)
- 7. Address of principal office

7F JMT BUILDING ADB AVE., ORTIGAS CENTER, PASIG CITY 1605 Postal Code 1605

8. Issuer's telephone number, including area code

(632) 86372917

9. Former name or former address, if changed since last report

--

10. Securities registered pursuant to Sections 8 and 12 of the SRC or Sections 4 and 8 of the RSA

Title of Each Class	Number of Shares of Common Stock Outstanding and Amount of Debt Outstanding	
COMMON	568,711,842	

11. Indicate the item numbers reported herein

Item No. 9

The Exchange does not warrant and holds no responsibility for the veracity of the facts and representations contained in all corporate disclosures, including financial reports. All data contained herein are prepared and submitted by the disclosing party to the Exchange, and are disseminated solely for purposes of information. Any questions on the data contained herein should be addressed directly to the Corporate Information Officer of the disclosing party.

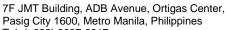


PETROENERGY RESOURCES CORPORATION

# PetroEnergy Resources Corporation PERC

PSE Disclosure Form 4-30 - Material Information/Transactions References: SRC Rule 17 (SEC Form 17-C) and Sections 4.1 and 4.4 of the Revised Disclosure Rules

Subject of the Disclosure	
Yuchengco RE Unit Launches New Bo	hol Solar Power Project
Background/Description of the Disclosu	ıre
Please see attached.	
Other Relevant Information	
Filed on hehelf by	1
Filed on behalf by:	W
Name	Louie Mark Limcolioc
Designation	Asst. Corporate Secretary



Pasig City 1600, Metro Manila, Tel: (+632) 8637-2917 Fax: (+632) 8634-6066 Visit: www.petroenergy.com.ph





## Yuchengco RE Unit Launches New Bohol Solar Power Project

On September 27, 2022, PetroGreen Energy Corporation (PGEC) held a ceremonial project launch for its planned 27 MW<sub>DC</sub> Dagohoy Solar Power Project (DSPP) in Brgy. San Vicente, Dagohoy, Bohol. Governor Erico Aristotle "Aris" Aumentado, together with key local government officials of the Dagohoy, Barangay Council of San Vicente, and senior executives of PGEC, led the symbolic laying of capsule containing the project's conceptual design.

The DSPP is a renewable energy project of the Department of Energy (DOE), which will be developed and operated by PGEC. It will be located in a 22-hecture site and will use 61,200 solar panels. "Once operational, we expect DSPP to produce approximately 36 GWh of electricity annually, enough to serve around 15,000 households," PGEC Assistant Vice President for Operations Maria Victoria M. Olivar explains. "At present, PGEC is completing all the necessary pre-development permits, and we are very thankful to Bohol Province for the encouraging support to investors such as PGEC. Barring any delays, we expect to complete and commercially operate the solar power facility by fourth quarter of 2024, at the earliest," expounds Olivar.

Dagohoy Municipal Mayor Hermie Relampagos welcomes the development and called it a game-changer that can help transform their town. "We are very happy that PGEC chose to invest in our town," declares Mayor Hermie. "Dagohoy is a 5<sup>th</sup> class municipality and we know that projects such as DSPP, will bring socio-economic benefits that can help our people. We are ready and willing to extend all the help and support we can give to make this successful, because this is a project that the people of Dagohoy can be proud of," adds Mayor Hermie.

As a solar power project, DSPP will have no greenhouse gas emission and is considered to be cleaner and more environment-friendly than fossil-fired power plants. "This project is very much aligned with our vision of *Green Bohol*," said Gov. Aris Aumentado. "As I emphasized in my inaugural address in June 2022, one of our priorities is a stable, reliable, and affordable power supply, which is key to making Bohol more attractive for investors, sustaining a lively tourism industry, and ensuring the Province' continuous economic growth," says Gov. Aumentado.

PGEC, a renewable energy firm under the Yuchengco Group of Companies (YGC), holds interests in the 32 MW Maibarara Geothermal Power Project (MGPP) in Batangas, 36 MW Nabas-1 Wind Power Plant in Aklan, and the 70 MWdc Tarlac Solar Power Project (TSPP) in Tarlac City.

## **COVER SHEET**

																					A	S	0		4		0		8		8
P	E	т	R	Ω	F	N	F	R	G	v		P	E	c	Ω	U	p	C	F	S		C	1	SEC R	1	1	1		1	1	0
_	15		1	0	15	1.4	15	1	U	1			112				1/		15	5					1		1	Λ.	1	_	
												(6			, ,	11 N															
7	т	Н		Г	т	О	Λ	D		Т	M		omp		T .	ıll N			T	N	C										
7	<u> </u>	<u> </u>			<u> </u>	<u> </u>	1				1				<u>                                     </u>			ע		l	<u>                                       </u>		_								
	D	1		A	1	<u> </u>		<u> </u>	E	<u> </u>	0	R	Т	I	G	A	S		C	E	N	T	E	R							
P	A	S	Ι	G		C	I	Т	Y																			ı			
									(D)	10:00	ess A	ساداد	2001	Ma	Ctura	t Ci	/T		/Duo	,in a											
	B 1									(S	Secon	ndar	y Lic		<b>'С</b>	pe, I	f Ap	plica	able						(	Mo	7 Onth	_		ay	
Dep	ot. Ro	equi	ring	this	Doc	-																	Aı	nend							
					1																			Tota	al A	mou	nt of	Bo	TOW	ings	
Tot	al No	o. of	Sto	ckho	older	S																	D	omes	stic		]		F	orei	gn
			F	ile N	Juml	ber			To	be	acco	ompl	ished	d by		CU	rsoni	nel c	once	ernec	 I -										

Remarks: Please use BLACK ink for scanning purposes.



7F JMT Building, ADB Avenue, Ortigas Center, Pasig City 1600, Metro Manila, Philippines

Tel: (+632) 8637-2917 Fax: (+632) 8634-6066

A YGC Member The Power of Synergy Visit: www.petroenergy.com.ph

July 28, 2022

## PHILIPPINE STOCK EXCHANGE

9th Floor, Philippine Stock Exchange Tower 28th Street corner 5th Avenue, BGC Taguig City

Attention: Ms. Alexandra D. Tom Wong

Officer-in-Charge, Disclosure Department

Subject: **PetroEnergy Resources Corporation** 

**Board Meeting Resolution - Dividend Declaration** 

Gentlemen:

Please see attached copy of the SEC Form 17C for the resolution approved at the Company's Board of Directors' Meeting held today, July 28, 2022.

Thank you.

Very truly yours,

Atty. Louie Mark R. Limcolioc **Assistant Corporate Secretary** Compliance Officer

## SECURITIES AND EXCHANGE COMMISSION SEC FORM 17-C CURRENT REPORT UNDER SECTION 17 OF THE SECURITIES REGULATION CODE AND SRC RULE 17.2(c) THEREUNDER

1. July 28, 2022

Date of Report (Date of earliest event reported)

2. SEC Identification Number: AS094-008880

3. BIR Tax Identification Number: **004-471-419-000** 

4. PETROENERGY RESOURCES CORPORATION

Exact name of issuer as specified in its charter

5. Metro Manila. Philippines 6. (SEC Use Only)

Province, country or other jurisdiction Industry Classification Code: of incorporation

7. 7F JMT BUILDING, ADB AVE., ORTIGAS CENTER, PASIG CITY

Address of principal office Postal Code

8. **(632) 86372917** 

Issuer's telephone number, including area code

9. <u>N/A</u>

Former name or former address, if changed since last report

10. Securities registered pursuant to Sections 8 and 12 of the SRC or Sections 4 and 8 of the RSA

Number of Shares of Common Stock
Title of Each Class
Outstanding and Amount of Debt
Outstanding

Common stock 568,711,842 shares

11. Indicate the item numbers reported herein:

## Item No. 9 - Other Events

At the meeting of the Board of Directors of PetroEnergy Resources Corporation (PERC), held on July 28, 2022, through electronic means of communication, at which meeting a quorum was present, the Board approved the declaration of 5% cash dividend or P0.05 per share to all stockholders of record as of August 15, 2022 and such cash dividend will be payable on September 8, 2022.

## **SIGNATURES**

Pursuant to the requirements of the Securities Regulation Code, the issuer has duly caused this report to be signed on behalf by the undersigned hereunto duly authorized.

PETROENERGY RESOURCES CORPORATION

Issuer

Atty. Louie Mark R. Limcolioc Assistant Corporate Secretary/ Compliance Officer By:

Date: July 28, 2022

Ex-Date: Aug 10, 2022

## SECURITIES AND EXCHANGE COMMISSION SEC FORM 17-C

## CURRENT REPORT UNDER SECTION 17 OF THE SECURITIES REGULATION CODE AND SRC RULE 17.2(c) THEREUNDER

1. Date of Report (Date of earliest event reported)

Jul 28, 2022

2. SEC Identification Number

ASO94-08880

3. BIR Tax Identification No.

004-471-419-000

4. Exact name of issuer as specified in its charter

PETROENERGY RESOURCES CORPORATION

5. Province, country or other jurisdiction of incorporation Metro Manila, Philippines

- 6. Industry Classification Code(SEC Use Only)
- 7. Address of principal office

7th Floor, JMT Building, ADB Ave., Ortigas Center, Pasig City Postal Code 1605

1000

8. Issuer's telephone number, including area code

(632) 86372917

9. Former name or former address, if changed since last report

--

10. Securities registered pursuant to Sections 8 and 12 of the SRC or Sections 4 and 8 of the RSA

Title of Each Class	Number of Shares of Common Stock Outstanding and Amount of Debt Outstanding	
COMMON	568,711,842	

11. Indicate the item numbers reported herein

Item No. 9

The Exchange does not warrant and holds no responsibility for the veracity of the facts and representations contained in all corporate disclosures, including financial reports. All data contained herein are prepared and submitted by the disclosing party to the Exchange, and are disseminated solely for purposes of information. Any questions on the data contained herein should be addressed directly to the Corporate Information Officer of the disclosing party.





# PetroEnergy Resources Corporation PERC

PSE Disclosure Form 6-1 - Declaration of Cash Dividends References: SRC Rule 17 (SEC Form 17-C) and Sections 6 and 4.4 of the Revised Disclosure Rules

Subject of the Disclosur	re
The Board of Directors	today approved to issue cash dividends.
Background/Description	n of the Disclosure
The Board of Directors	today approved to issue cash dividends to all shareholders of record as of August 15, 2022.
Type of Securities	
Common	
Preferred -	
Others -	
Cash Dividend	
Date of Approval by Board of Directors	Jul 28, 2022
Other Relevant Regulatory Agency, if applicable	N/A
Date of Approval by Relevant Regulatory Agency, if applicable	N/A
Type (Regular or Special)	REGULAR
Amount of Cash Dividend Per Share	P0.05
Record Date	Aug 15, 2022
Payment Date	Sep 8, 2022
Source of Dividend Pay	ment
Income from operations	s as of December 31, 2021.
Other Relevant Informat	ion

Filed on behalf by:	Ja
Name	Louie Mark Limcolioc
Designation	Asst. Corporate Secretary

## **COVER SHEET**

																					A	S	0		4	-	0		8		8
P	,   <sub>E</sub>	7 7	r IR		E	N	F	R	G	v		P	E	c	Ω	U	p	C	F	c		C	1	SEC R	1	1			1	1	О
_	1	<u>د</u> رو				11	12	1	U	1			112	В	U		1		15	В					1		1	А	1		
	1	1			1																										
					<u> </u>																										
												(6			, г	11 N															
_	<b>,</b>  ,	r 1	TT	Τ,	. T		_	Ъ		T T	M		Comp		1		l I		т	N.T	C										
	<u> </u>	Γ   I			L	<u> </u>					1				<u> </u>	I	<u>                                      </u>	ע		N	<u>                                       </u>		_	_							
H	\	_	В	A		+	<u> </u>	<u> </u>	E		0	R	T	I	G	A	S		C	E	N	T	E	R							
F	2	A S	S 1	[ (	7	C	I	Т	Y																						
									(P)	L	ess A	1.	L,		G .		///		<u></u>												
L	Done (ear)									(S	Secon	ndar	y Lic	17		pe, I	f Ap	plica	] able)						(	Mo	7 Onth Annu	<u> </u>		ay	
D	ont	Dog	niein	a thi	s Doo																		Λ.	nenc	lod /	\ etio	loc N	Jum	har/9	Coat	ion
D	cpt.	Req	umm	gun	3 DO																		Al	Tota							
Tr	ntal	No	of St	ockl	nolde	re																	D	omes						oreig	
				File	Num	ber			To	be	acco	ompl	ished	d by		C Pei	rsoni	nel c	once	ernec	-										
	- 1									1					Cas						-										

Remarks: Please use BLACK ink for scanning purposes.



7F JMT Building, ADB Avenue, Ortigas Center, Pasig City 1600, Metro Manila, Philippines

Tel: (+632) 8637-2917

Fax: (+632) 8634-6066 Visit: www.petroenergy.com.ph

October 26, 2022

## PHILIPPINE STOCK EXCHANGE

9th Floor, Philippine Stock Exchange Tower 28th Street corner 5th Avenue, BGC Taguig City

Attention: Ms. Alexandra D. Tom Wong

Officer-in-Charge, Disclosure Department

Subject: Kyuden Completes Initial Investment Closing

in YGC's PetroGreen Energy Corporation

## Gentlemen:

Please see attached copy of the SEC Form 17C on the completion of initial closing requirements for Kyuden International Corporation's acquisition of 25% equity in PetroGreen Energy Corporation.

Thank you.

Very truly yours,

Atty. Louis Mark R. Limcolioc Assistant Corporate Secretary Compliance Officer

## SECURITIES AND EXCHANGE COMMISSION SEC FORM 17-C CURRENT REPORT UNDER SECTION 17 OF THE SECURITIES REGULATION CODE AND SRC RULE 17.2(c) THEREUNDER

1. October 26, 2022

Date of Report (Date of earliest event reported)

2. SEC Identification Number: AS094-008880

3. BIR Tax Identification Number: **004-471-419-000** 

4. PETROENERGY RESOURCES CORPORATION

Exact name of issuer as specified in its charter

5. <u>Metro Manila. Philippines</u> 6. (SEC Use Only)

Province, country or other jurisdiction Industry Classification Code:

of incorporation

7. 7F JMT BUILDING, ADB AVE., ORTIGAS CENTER, PASIG CITY

Address of principal office Postal Code

8. **(632) 86372917** 

Issuer's telephone number, including area code

9. <u>N/A</u>

Former name or former address, if changed since last report

10. Securities registered pursuant to Sections 8 and 12 of the SRC or Sections 4 and 8 of the RSA

Title of Each Class

Number of Shares of Common Stock
Outstanding and Amount of Debt
Outstanding

Common stock 568,711,842

shares

11. Indicate the item numbers reported herein:

## Item No. 9 - Other Events

Kyuden International Corporation (KIC) completed the initial closing requirements for KIC's acquisition of 25% stake in PetroGreen Energy Corporation (PGEC). PGEC is the renewable energy holding unit of publicly-listed PetroEnergy Resources Corporation, a member of the Yuchengco Group of Companies.

KIC is the overseas investment arm of Kyushu Electric Power Company of Japan and has investments in the United States, Mexico, Taiwan, Vietnam and the Philippines, among others. Kyushu Electric Power Company is the exclusive power provider and distributor in Kyushu island and operates 18.32 GW of power facilities using thermal, geothermal, hydro and nuclear with 154,434 km of high- and low-voltage transmission systems.

## **SIGNATURES**

Pursuant to the requirements of the Securities Regulation Code, the issuer has duly caused this report to be signed on behalf by the undersigned hereunto duly authorized.

PETROENERGY RESOURCES CORPORATION

Issuer

Atty. Louie Mark R. Limcolioc Assistant Corporate Secretary/ Compliance Officer By:

Date: October 26, 2022

## **CURRENT REPORT UNDER SECTION 17** OF THE SECURITIES REGULATION CODE AND SRC RULE 17.2(c) THEREUNDER

1. Date of Report (Date of earliest event reported)

Oct 26, 2022

2. SEC Identification Number

ASO94-08880

3. BIR Tax Identification No.

004-471-419-000

4. Exact name of issuer as specified in its charter

PETROENERGY RESOURCES CORPORATION

5. Province, country or other jurisdiction of incorporation

Metro Manila, Philippines

- 6. Industry Classification Code(SEC Use Only)
- 7. Address of principal office

7th Floor, JMT Building ADB Ave., Ortigas Center, Pasig City 1605 Postal Code 1605

8. Issuer's telephone number, including area code

(632) 86372917

9. Former name or former address, if changed since last report

10. Securities registered pursuant to Sections 8 and 12 of the SRC or Sections 4 and 8 of the RSA

Title of Each Class	Number of Shares of Common Stock Outstanding and Amount of Debt Outstanding	
COMMON	568,711,842	

11. Indicate the item numbers reported herein

Item No. 9

The Exchange does not warrant and holds no responsibility for the veracity of the facts and representations contained in all corporate disclosures, including financial reports. All data contained herein are prepared and submitted by the disclosing party to the Exchange, and are disseminated solely for purposes of information. Any questions on the data contained herein should be addressed directly to the Corporate Information Officer of the disclosing party.



PETROENERGY RESOURCES CORPORATION

# PetroEnergy Resources Corporation PERC

PSE Disclosure Form 4-30 - Material Information/Transactions References: SRC Rule 17 (SEC Form 17-C) and Sections 4.1 and 4.4 of the Revised Disclosure Rules

Subject of the Disclosure	
Kyuden Completes Initial Investment Closing in	Yuchengco Group of Companies' PetroGreen Energy Corporation
Background/Description of the Disclosure	
Please see attached	
Other Relevant Information	
Filed on behalf by:	
Name	Louie Mark Limcoiloc
Designation	Asst. Corporate Secretary

																					A	S	0	9	4		0	0		8	8
			l	l														1					-	SEC		1	1				
P	E	T	R	O	E	N	E	R	G	Y		R	E	S	0	U	R	C	E	S		C	O	R	P	O	R	A	T	Ι	0
												(C	omp	oany	's Fu	ıll N	ame	)									l				
7	T	Н		F	L	O	0	R		J	M	T		В	U	I	L	D	I	N	G										
A	D	В		A	V	E	N	U	E		o	R	T	I	G	A	S		C	E	N	T	E	R							
P	A	S	I	G		C	I	Т	Y																						
	<u> </u>	1		<u> </u>	1	1	<u> </u>		(Bı	usine	ess A	ddre	ess:	No.	Stree	et Ci	y/To	own/	Prov	vince	e)	<u> </u>				<u> </u>	<u> </u>				
IE							ΟL	IO	C												100			637							
		(Cor	ıtact	Pers	son)																(C	om	pany	Tel	epno	one	Nun	iber	)		
3	3 1	1												17	C C										0	7	7	2	2 8	3	
	Day	,							<u> </u>																		nth nnu		D		
	ar)										_								7							(1)	uma	u1 1 <b>v</b> 1	cctii	15)	
l Yea	ar)																														
	ar)									(S	Seco	ndar	y Lie	cens	е Ту	pe, I	f Ap	plica	able)	ı											
	ar)									(S	Secoi	ndar	y Lio	cens	е Ту	pe, I	f Ap	plica	lble)	ı											
l Yea		equi	ring	this	Doc	<u> </u>				(S	Secon	ndar	y Lio	cens	е Ту	pe, I	f Ap	plica	hble)	ı			Aı	nend							
l Yea		equi	ring	this	Doc	:.				(S	Secon	ndar	y Lio	cens	е Ту	pe, I	f Ap	plica	able)				Aı	mend Tota							
Dep	ot. Ro				Doc					(S	Secon	ndar	y Lio	cens	е Ту	pe, I	f Ap	plica	able)						al Aı				row		
Dep	ot. Ro				]				Т.	]														Tota	al Aı				row	ings	
Dep	ot. Ro				]					]	acco													Tota	al Aı				row	ings	
Dep	ot. Ro		Stoo	ckho	]	rs .			To	]					SEC						 1			Tota	al Aı				row	ings	
Dep	ot. Ro		Stoo	ckho	older	rs .			To	]					SEC	C Per	soni				 1			Tota	al Aı				row	ings	

Remarks: Please use BLACK ink for scanning purposes.



7F JMT Building, ADB Avenue, Ortigas Center, Pasig City 1600, Metro Manila, Philippines

Tel: (+632) 8637-2917 Fax: (+632) 8634-6066

A YGC Member The Power of Synergy Visit: www.petroenergy.com.ph

October 28, 2022

#### PHILIPPINE STOCK EXCHANGE

9th Floor, Philippine Stock Exchange Tower 28th Street corner 5th Avenue, BGC Taguig City

Attention: Ms. Alexandra D. Tom Wong

Officer-in-Charge, Disclosure Department

Subject: **PetroEnergy Resources Corporation** 

**Board Meeting Resolution** 

Gentlemen:

Please see attached copy of the SEC Form 17C for the resolution on PetroEnergy Resources Corporation approval on the signing of documents to issue shares equal to 25% equity in PetroGreen Energy Corporation to Kyuden International Corporation at the Company's Board of Directors' Meeting held on September 15, 2022.

Thank you.

Very truly yours,

Atty. Louie Mark R. Limcolioc Assistant Corporate Secretary Compliance Officer

Note: To amend Subject of the Disclosure from PetroEnergy Resources Corporation approves signing of documents to sell 25% equity in PetroGreen Energy Corporation to Kyuden International Corporation to PetroEnergy Resources Corporation approves signing of documents to issue shares equal to 25% equity in PetroGreen Energy Corporation to Kyuden International Corporation

## SECURITIES AND EXCHANGE COMMISSION SEC FORM 17-C CURRENT REPORT UNDER SECTION 17 OF THE SECURITIES REGULATION CODE AND SRC RULE 17.2(c) THEREUNDER

1. October 28, 2022

Date of Report (Date of earliest event reported)

2. SEC Identification Number: AS094-008880

3. BIR Tax Identification Number: **004-471-419-000** 

4. PETROENERGY RESOURCES CORPORATION

Exact name of issuer as specified in its charter

5. Metro Manila. Philippines 6. (SEC Use Only)

Province, country or other jurisdiction Industry Classification Code:

of incorporation

7. 7F JMT BUILDING, ADB AVE., ORTIGAS CENTER, PASIG CITY

Address of principal office Postal Code

8. **(632) 86372917** 

Issuer's telephone number, including area code

9. <u>N/A</u>

Former name or former address, if changed since last report

10. Securities registered pursuant to Sections 8 and 12 of the SRC or Sections 4 and 8 of the RSA

Title of Each Class

Number of Shares of Common Stock
Outstanding and Amount of Debt

Outstanding **568,711,842** 

Common stock

shares

11. Indicate the item numbers reported herein:

#### Item No. 9 - Other Events

At the meeting of the Board of Directors of PetroEnergy Resources Corporation (PERC), held today, September 15, 2022, through electronic means of communication, at which meeting a quorum was present, the Board approved the signing of a Share Subscription Agreement and Shareholders' Agreement with Kyuden International Corporation (KIC) – a wholly-owned subsidiary of Japan's Kyushu Electric Power Co., Inc.

Pursuant to the said documents, PERC's renewable energy subsidiary, PetroGreen Energy Corporation (PGEC), will issue primary shares in favor of KIC equal to 25% equity stake in PGEC upon completion of the conditions precedent for the transaction. This will effectively reduce PERC's interest in PGEC from 90% to 67.5%.

## **SIGNATURES**

Pursuant to the requirements of the Securities Regulation Code, the issuer has duly caused this report to be signed on behalf by the undersigned hereunto duly authorized.

PETROENERGY RESOURCES CORPORATION

Issuer

Atty. Louis Mark R. Limcolioc Assistant Corporate Secretary/ Compliance Officer By:

Date: October 28, 2022

## CURRENT REPORT UNDER SECTION 17 OF THE SECURITIES REGULATION CODE AND SRC RULE 17.2(c) THEREUNDER

1. Date of Report (Date of earliest event reported)

Oct 28, 2022

2. SEC Identification Number

ASO94-08880

3. BIR Tax Identification No.

004-471-419-000

4. Exact name of issuer as specified in its charter

PETROENERGY RESOURCES CORPORATION

5. Province, country or other jurisdiction of incorporation

Metro Manila, Philippines

- 6. Industry Classification Code(SEC Use Only)
- 7. Address of principal office

7F JMT BUILDING, ADB AVE., ORTIGAS CENTER, PASIG CITY 1605 Postal Code 1605

8. Issuer's telephone number, including area code

(632) 8637-2917

9. Former name or former address, if changed since last report

--

10. Securities registered pursuant to Sections 8 and 12 of the SRC or Sections 4 and 8 of the RSA

Title of Each Class	Number of Shares of Common Stock Outstanding and Amount of Debt Outstanding	
COMMON	568,711,842	

11. Indicate the item numbers reported herein

Item No. 9

The Exchange does not warrant and holds no responsibility for the veracity of the facts and representations contained in all corporate disclosures, including financial reports. All data contained herein are prepared and submitted by the disclosing party to the Exchange, and are disseminated solely for purposes of information. Any questions on the data contained herein should be addressed directly to the Corporate Information Officer of the disclosing party.



PETROENERGY RESOURCES CORPORATION

# PetroEnergy Resources Corporation PERC

PSE Disclosure Form 4-30 - Material Information/Transactions
References: SRC Rule 17 (SEC Form 17-C) and
Sections 4.1 and 4.4 of the Revised Disclosure Rules

#### Subject of the Disclosure

PetroEnergy Resources Corporation approves signing of documents to issue shares equal to 25% equity in PetroGreen Energy Corporation to Kyuden International Corporation

#### Background/Description of the Disclosure

At the meeting of the Board of Directors of PetroEnergy Resources Corporation (PERC), held today, September 15, 2022, through electronic means of communication, at which meeting a quorum was present, the Board approved the signing of a Share Subscription Agreement and Shareholders' Agreement with Kyuden International Corporation (KIC) – a wholly-owned subsidiary of Japan's Kyushu Electric Power Co., Inc.

Pursuant to the said documents, PERC's renewable energy subsidiary, PetroGreen Energy Corporation (PGEC), will issue primary shares in favor of KIC equal to 25% equity stake in PGEC upon completion of the conditions precedent for the transaction. This will effectively reduce PERC's interest in PGEC from 90% to 67.5%.

#### **Other Relevant Information**

To amend Subject of the Disclosure from PetroEnergy Resources Corporation approves signing of documents to sell 25% equity in PetroGreen Energy Corporation to Kyuden International Corporation to PetroEnergy Resources Corporation approves signing of documents to issue shares equal to 25% equity in PetroGreen Energy Corporation to Kyuden International Corporation

#### Filed on behalf by:

l	Name	Louie Mark Limcolioc
l	Designation	Asst. Corporate Secretary

																					A	S	0		4	0			8	8
P	E	Т	R	Ω	E	N	E	R	G	v		R	E	S	Ω	TT	R	C	F	S		C		SEC R						C
_	12	1	1/	0	12	1.4	ı.		U	_			15	b	U		1/		12	В			0		*	1	Λ.		*	•
							ı	I					omp												1	1		1	1	
7	T	H		F	L	O	0	R		J	M	T		В	U	I	L	D	I	N	G									
A	D	B		A	V	E	N	U	E		0	R	T	I	G	A	S		C	E	N	T	E	R						
P	A	S	I	G		C	I	T	Y																					
	3 1 Day ar)													17	'C				1						(	onth		D	ay	
										(S	Seco	ndar	y Lic	ense	e Ty	pe, I	f Ap	plica	able)	)										
Dep	ot. R	equi	ring	this	Doc	·-																	Aı	nenc		les N				
Tot	al N	o. of	Sto	ckho	older	'S																	Do	omes	stic			F	oreig	gn
									To	be	acco	mpl	ishe	d by	SEC	Pei	sonı	nel c	once	ernec	i					 				
	1	1	F	ile N	luml	ber	1	1	1	<u>-</u> 7					L	CU					=									
			D	0011*	nent	ID									Cor	shier					-									
						_																								

Remarks: Please use BLACK ink for scanning purposes.



7F JMT Building, ADB Avenue, Ortigas Center, Pasig City 1600, Metro Manila, Philippines

Tel: (+632) 8637-2917 Fax: (+632) 8634-6066

A YGC Member
The Power of Synergy Visit: www.petroenergy.com.ph

## **September 15, 2022**

#### PHILIPPINE STOCK EXCHANGE

9th Floor, Philippine Stock Exchange Tower 28th Street corner 5th Avenue, BGC Taguig City

Attention: Ms. Alexandra D. Tom Wong

Officer-in-Charge, Disclosure Department

Subject: **PetroEnergy Resources Corporation** 

**Board Meeting Resolution** 

#### Gentlemen:

Please see attached copy of the SEC Form 17C for the resolution on PetroEnergy Resources Corporation approval on the signing of documents to sell 25% equity in PetroGreen Energy Corporation to Kyuden International Corporation at the Company's Board of Directors' Meeting held today, September 15, 2022.

Thank you.

Very truly yours,

Atty. Louie Mark R. Limcolioc **Assistant Corporate Secretary** Compliance Officer

## SECURITIES AND EXCHANGE COMMISSION SEC FORM 17-C CURRENT REPORT UNDER SECTION 17 OF THE SECURITIES REGULATION CODE AND SRC RULE 17.2(c) THEREUNDER

1. **September 15. 2022** 

Date of Report (Date of earliest event reported)

2. SEC Identification Number: AS094-008880

3. BIR Tax Identification Number: **004-471-419-000** 

4. PETROENERGY RESOURCES CORPORATION

Exact name of issuer as specified in its charter

5. Metro Manila. Philippines 6. (SEC Use Only)

Province, country or other jurisdiction Industry Classification Code:

of incorporation

7. 7F JMT BUILDING, ADB AVE., ORTIGAS CENTER, PASIG CITY

Address of principal office Postal Code

8. **(632) 86372917** 

Issuer's telephone number, including area code

9. <u>N/A</u>

Former name or former address, if changed since last report

10. Securities registered pursuant to Sections 8 and 12 of the SRC or Sections 4 and 8 of the RSA

Number of Shares of Common Stock
Title of Each Class
Outstanding and Amount of Debt
Outstanding

Common stock 568,711,842 shares

11. Indicate the item numbers reported herein:

#### Item No. 9 - Other Events

At the meeting of the Board of Directors of PetroEnergy Resources Corporation (PERC), held today, September 15, 2022, through electronic means of communication, at which meeting a quorum was present, the Board approved the signing of a Share Subscription Agreement and Shareholders' Agreement with Kyuden International Corporation (KIC) – a wholly-owned subsidiary of Japan's Kyushu Electric Power Co., Inc.

Pursuant to the said documents, PERC's renewable energy subsidiary, PetroGreen Energy Corporation (PGEC), will issue primary shares in favor of KIC equal to 25% equity stake in PGEC upon completion of the conditions precedent for the transaction. This will effectively reduce PERC's interest in PGEC from 90% to 67.5%.

## **SIGNATURES**

Pursuant to the requirements of the Securities Regulation Code, the issuer has duly caused this report to be signed on behalf by the undersigned hereunto duly authorized.

PETROENERGY RESOURCES CORPORATION

Issuer

Atty. Louis Mark R. Limcolioc Assistant Corporate Secretary/ Compliance Officer By:

Date: September 15, 2022

## CURRENT REPORT UNDER SECTION 17 OF THE SECURITIES REGULATION CODE AND SRC RULE 17.2(c) THEREUNDER

1. Date of Report (Date of earliest event reported)

Sep 15, 2022

2. SEC Identification Number

ASO94-08880

3. BIR Tax Identification No.

004-471-419-000

4. Exact name of issuer as specified in its charter

PETROENERGY RESOURCES CORPORATION

5. Province, country or other jurisdiction of incorporation

Metro Manila, Philippines

- 6. Industry Classification Code(SEC Use Only)
- 7. Address of principal office

7F JMT BUILDING, ADB AVE., ORTIGAS CENTER, PASIG CITY 1605 Postal Code 1605

8. Issuer's telephone number, including area code

(632) 8637-2917

9. Former name or former address, if changed since last report

--

10. Securities registered pursuant to Sections 8 and 12 of the SRC or Sections 4 and 8 of the RSA

Title of Each Class	Number of Shares of Common Stock Outstanding and Amount of Debt Outstanding	
COMMON	568,711,842	

11. Indicate the item numbers reported herein

Item No. 9

The Exchange does not warrant and holds no responsibility for the veracity of the facts and representations contained in all corporate disclosures, including financial reports. All data contained herein are prepared and submitted by the disclosing party to the Exchange, and are disseminated solely for purposes of information. Any questions on the data contained herein should be addressed directly to the Corporate Information Officer of the disclosing party.



PETROENERGY RESOURCES CORPORATION

## **PetroEnergy Resources Corporation PERC**

PSE Disclosure Form 4-30 - Material Information/Transactions References: SRC Rule 17 (SEC Form 17-C) and Sections 4.1 and 4.4 of the Revised Disclosure Rules

Subject of the Disclosure
PetroEnergy Resources Corporation approves signing of documents to sell 25% equity in PetroGreen Energy Corporation to Kyuden International Corporation
Background/Description of the Disclosure
At the meeting of the Board of Directors of PetroEnergy Resources Corporation (PERC), held today, September 15, 2022, through electronic means of communication, at which meeting a quorum was present, the Board approved the signing of a Share Subscription Agreement and Shareholders' Agreement with Kyuden International Corporation (KIC) – a wholly-owned subsidiary of Japan's Kyushu Electric Power Co., Inc.  Pursuant to the said documents, PERC's renewable energy subsidiary, PetroGreen Energy Corporation (PGEC), will issue primary shares in favor of KIC equal to 25% equity stake in PGEC upon completion of the conditions precedent for the transaction. This will effectively reduce PERC's interest in PGEC from 90% to 67.5%.
Other Relevant Information
Filed on behalf by:
Name Louie Mark Limcolioc

Asst. Corporate Secretary

Designation

SEC Registration Number   SEC Registration																						A	S	0		4		0			8	8
(Company's Full Name)  7 T H F L O O R J M T B U I L D I N G A D B A V E N U E O R T I G A S C E N T E R  (Business Address: No. Street City/Town/Province)  IE MARK R. LIMCOLIOC (Contact Person)  (Secondary License Type. If Applicable)  Dept. Requiring this Doc.  Amended Articles Number/Section  Total Amount of Borrowings  Total No. of Stockholders  To be accomplished by SEC Personnel concerned  File Number  To be accomplished by SEC Personnel concerned  To be accomplished by SEC Personnel concerned	D	E	Т	D	_	E	NI	E	D	C	V		D	IF	C	Λ	<b>T</b> T	D	C	IF.	C		C			1	1	1			1	0
To be accomplished by SEC Personnel concerned	<u> </u>	L	1	K	U	E	11	E	K	G	1		K	L	3	U	U	K		L	3		<u> </u>	U	K	r	U	K	A	1	1	U
To be accomplished by SEC Personnel concerned																																
To be accomplished by SEC Personnel concerned																																
To be accomplished by SEC Personnel concerned																																
To be accomplished by SEC Personnel concerned																																
To be accomplished by SEC Personnel concerned																																
A D B A V E N U E O R T I G A S C E N T E R  (Business Address: No. Street City/Town/Province)  E MARK R. LIMCOLIOC (Contact Person)  17C  8637-2917 (Company Telephone Number)  (Secondary License Type, If Applicable)  Dept. Requiring this Doc.  Amended Articles Number/Section  Total Amount of Borrowings  Otal No. of Stockholders  To be accomplished by SEC Personnel concerned  File Number  LCU  Document ID  Cashier		1								1			1	omp											1					1	1	
(Secondary License Type, If Applicable)  To be accomplished by SEC Personnel concerned	7	T	H		F	L	0	0	R		J	M	T		В	U	I	L	D	I	N	G										
(Secondary License Type, If Applicable)  To be accomplished by SEC Personnel concerned  File Number  (Business Address: No. Street City/Town/Province)  8637-2917 (Company Telephone Number)  (Secondary License Type, If Applicable)  Amended Articles Number/Section  Total Amount of Borrowings  Domestic Foreign  To be accomplished by SEC Personnel concerned  LCU  Document ID  Cashier	4	D	B		A	V	E	N	U	E		0	R	T	I	G	A	S		C	E	N	T	E	R							
E MARK R. LIMCOLIOC (Contact Person)  17C  Day (Cear)  (Secondary License Type, If Applicable)  Dept. Requiring this Doc.  Amended Articles Number/Section  Total Amount of Borrowings  Otal No. of Stockholders  To be accomplished by SEC Personnel concerned  File Number  LCU  Document ID  Cashier	P	A	S	I	G		C	I	T	Y																						
E MARK R. LIMCOLIOC (Contact Person)  17C  Day (Annual Meeting)  Dept. Requiring this Doc.  Amended Articles Number/Section  Total Amount of Borrowings  To be accomplished by SEC Personnel concerned  File Number  LCU  Document ID  Cashier																																
(Contact Person)  In the contact Person of Stockholders  To be accomplished by SEC Personnel concerned  File Number  To be accomplished by Cashier  To be accomplished by Cashier  To be accomplished by SEC Personnel concerned											ısine	ess A	.ddr	ess: l	No.	Stree	et Ci	ty/To	own/	/Pro	vince	e)									_	
Total No. of Stockholders  To be accomplished by SEC Personnel concerned  File Number  LCU  Dept. Requiring this Doc.  Total Amount of Borrowings  Domestic Foreign  To be accomplished by SEC Personnel concerned  Cashier	Œ							OL	JO	C												((	om						ıber	)		
Day Year)  (Secondary License Type, If Applicable)  Dept. Requiring this Doc.  Amended Articles Number/Section  Total Amount of Borrowings  Domestic Foreign  To be accomplished by SEC Personnel concerned  File Number  LCU  Document ID  Cashier						Í																Ì								•		
Year)  (Annual Meeting)  (Secondary License Type, If Applicable)  Dept. Requiring this Doc.  Amended Articles Number/Section  Total Amount of Borrowings  Domestic Foreign  To be accomplished by SEC Personnel concerned  File Number  LCU  Document ID  Cashier	3	3 1	1												17	C										0	) 7	7	2	2 8	3	
(Secondary License Type, If Applicable)  Dept. Requiring this Doc.  Amended Articles Number/Section  Total Amount of Borrowings  Domestic Foreign  To be accomplished by SEC Personnel concerned  File Number  LCU  Document ID  Cashier			,																							<u> </u>						
Dept. Requiring this Doc.  Amended Articles Number/Section  Total Amount of Borrowings  Domestic Foreign  To be accomplished by SEC Personnel concerned  File Number  LCU  Document ID  Cashier																				1											6/	
Total No. of Stockholders  To be accomplished by SEC Personnel concerned  File Number  LCU  Document ID  Cashier											(S	ecor	ndar	y Lic	ens	е Ту	pe, I	f Ap	plica	_ able)	)											
Total No. of Stockholders  To be accomplished by SEC Personnel concerned  File Number  LCU  Document ID  Cashier																																
To be accomplished by SEC Personnel concerned  File Number  LCU  Document ID  Cashier	Dep	ot. R	equi	ring	this	Doc																		Aı								
To be accomplished by SEC Personnel concerned						1																			Tota	al A	mou	nt of	Boı	row	ings	
File Number LCU  Document ID Cashier	Tot	al N	o. of	f Sto	ckho	older	S																	D	omes	stic		j		F	oreig	gn
File Number LCU  Document ID Cashier										 То	 be	acco	mpl	ishe	 d bv	SEC	. Pei	son:	nel c	once	erned	 I										
Document ID Cashier															,																	
		1	1	F	ile N	Vuml	ber	1	1	1	7					L	CU					-										
																C-	1.1					_										
				ט	ocui	ment	עוו .									Cas	smer															
GT A M D G																																
			~ -			<u> </u>																										

Remarks: Please use BLACK ink for scanning purposes.



7F JMT Building, ADB Avenue, Ortigas Center, Pasig City 1600, Metro Manila, Philippines

Tel: (+632) 8637-2917 Fax: (+632) 8634-6066

A YGC Member The Power of Synergy Visit: www.petroenergy.com.ph

May 31, 2022

#### PHILIPPINE STOCK EXCHANGE

9th Floor, Philippine Stock Exchange Tower 28th Street corner 5th Avenue, BGC Taguig City

Attention: Ms. Alexandra D. Tom Wong

Officer-in-Charge, Disclosure Department

**PetroEnergy Resources Corporation** Subject:

**Board Meeting Resolution** 

Gentlemen:

Please see attached copy of the SEC Form 17C for the resolution approved at the Company's Board of Directors' Meeting held today, May 31, 2022.

Thank you.

Very truly yours,

Atty. Louie Mark R. Limcolioc Assistant Corporate Secretary Compliance Officer

## SECURITIES AND EXCHANGE COMMISSION SEC FORM 17-C CURRENT REPORT UNDER SECTION 17 OF THE SECURITIES REGULATION CODE AND SRC RULE 17.2(c) THEREUNDER

1. May 31, 2022

Date of Report (Date of earliest event reported)

2. SEC Identification Number: AS094-008880

3. BIR Tax Identification Number: **004-471-419-000** 

4. PETROENERGY RESOURCES CORPORATION

Exact name of issuer as specified in its charter

5. Metro Manila. Philippines 6. (SEC Use Only)

Province, country or other jurisdiction Industry Classification Code:

of incorporation

7. 7F JMT BUILDING, ADB AVE., ORTIGAS CENTER, PASIG CITY

Address of principal office Postal Code

8. **(632) 86372917** 

Issuer's telephone number, including area code

9. <u>N/A</u>

Former name or former address, if changed since last report

10. Securities registered pursuant to Sections 8 and 12 of the SRC or Sections 4 and 8 of the RSA

Number of Shares of Common Stock
Title of Each Class
Outstanding and Amount of Debt

Common stock Outstanding 568,711,842

shares

11. Indicate the item numbers reported herein:

#### Item No. 9 - Other Events

At the meeting of the Board of Directors of PetroEnergy Resources Corporation (PERC), held on May 31, 2022, through electronic means of communication, at which meeting a quorum was present, the Board approved the holding of the Annual Stockholders' Meeting (ASM) of PERC thru electronic means of communication on July 28, 2022 and the setting of the record date for said ASM on June 15, 2022.

## **SIGNATURES**

Pursuant to the requirements of the Securities Regulation Code, the issuer has duly caused this report to be signed on behalf by the undersigned hereunto duly authorized.

PETROENERGY RESOURCES CORPORATION

Issuer

Atty. Louie Mark R. Limcolioc Assistant Corporate Secretary/ Compliance Officer By:

Date: May 31, 2022

## **CURRENT REPORT UNDER SECTION 17** OF THE SECURITIES REGULATION CODE AND SRC RULE 17.2(c) THEREUNDER

1. Date of Report (Date of earliest event reported)

May 31, 2022

2. SEC Identification Number

ASO94-08880

3. BIR Tax Identification No.

004-471-419-000

4. Exact name of issuer as specified in its charter

PetroEnergy Resources Corporation

5. Province, country or other jurisdiction of incorporation

Metro Manila, Philippines

- 6. Industry Classification Code(SEC Use Only)
- 7. Address of principal office

7th Floor, JMT Building, ADB Ave., Ortigas Center, Pasig City Postal Code

1605

8. Issuer's telephone number, including area code

(632) 86372917

9. Former name or former address, if changed since last report

10. Securities registered pursuant to Sections 8 and 12 of the SRC or Sections 4 and 8 of the RSA

Title of Each Class	Number of Shares of Common Stock Outstanding and Amount of Debt Outstanding	
COMMON	568,711,842	

11. Indicate the item numbers reported herein

Item No. 9

The Exchange does not warrant and holds no responsibility for the veracity of the facts and representations contained in all corporate disclosures, including financial reports. All data contained herein are prepared and submitted by the disclosing party to the Exchange, and are disseminated solely for purposes of information. Any questions on the data contained herein should be addressed directly to the Corporate Information Officer of the disclosing party.



# PetroEnergy Resources Corporation PERC

PSE Disclosure Form 7-1 - Notice of Annual or Special Stockholders' Meeting
References: SRC Rule 17 (SEC Form 17-C) and
Sections 7 and 4.4 of the Revised Disclosure Rules

Subject of the Disclosur	e
PetroEnergy Resources	s Corporation's 2022 Annual Stockholders' Meeting.
Background/Description	of the Disclosure
the board of directors ap	of the Board of Directors of PetroEnergy Resources Corporation (PERC) held on May 31, 2022, pproved the holding of the Annual Stockholders' Meeting (ASM) of PERC thru electronic means of 28, 2022 and the setting of the record date for said ASM on June 15, 2022.
Type of Meeting	
Annual	
Special	
1 1 1	
Date of Approval by Board of Directors	May 31, 2022
Date of Stockholders' Meeting	Jul 28, 2022
Time	4:00 PM
Venue	Thru Electronic Means of Communication
Record Date	Jun 15, 2022
Agenda	TBA
Inclusive Dates of Closin	g of Stock Transfer Books
Start Date	N/A
End Date	N/A
Other Relevant Informat	ion

Louie Mark Limcolioc

Asst. Corporate Secretary

Filed on behalf by:

Name

Designation

																			A	S	0	9	4	-	0	0		8	8	0		
																								SEC	Reg	gistra	ition	Nuı	nber			
P	$\mathbf{E}$	T	R	O	E	N	E	R	G	Y		R	E	S	O	U	R	$\mathbf{C}$	E	$\mathbf{S}$		C	O	R	P	o	R	A	T	I	O	N
													(	Com	non	v'e I	Full 1	Vam	9)													
7	T	<b>TT</b>			Ī		_	Ъ	1		ъл	T	1	1			1	1	1	N.T	_	1										
7	<u> </u>	H		F	L	1	O	I	1		M	l	1	В		1	L	ע	<u> </u>	I	I	<del>                                     </del>										
A	D	В		A	V	E	N	U	E		0	R	Т	I	G	A	S		C	E	N	Т	E	R								
P	A	S	Ι	G		C	I	T	Y																							
	(Business Address: No. Street City/Town/Provi												ovin	ce)																		
_ I	O	OUIE MARK R. LIMCOLIOC														L		(Con		863				mbe	er)							
	(Contact Person)																(001	-pu	-, -	стер				<b>(1)</b>								
1	2		3	1													170	7														
Moni (F		l Yea	Day								,												_1					Mo (A	nth nnua	al M		ay
(1	iscai	1 100	,									Г																(21	muc	41 141	cciii	15)
											(	Seco	onda	ry L	icen	se T	ype,	If A	pplic	cable	e)											
										1																						
Dep	t. R	equi	ring	this	Doc	:.																	A	menc	led A	Artic	les N	Num	ber/S	Secti	on	
					7																			Tota	al Aı	mou	nt of	Bor	rowi	ings		
Tot	ol N	o. of	Sto	ckho	lder	e																	D	omes	tic				E	oreig	m	
	ai iv	0. 01	510																													
							1		1	T	o be	acc	omp	lish	ed by	y SE	C Pe	ersoi	nnel	conc	erne	ed										
			F	ile N	Juml	oer									L	CU					-											
										]																						
			D	ocur	nent	ID			1						Cas	shiei	r				-											
			S	ТА	M P	S													I	Rem	arks	: Ple	ase 1	ıse B	LAC	CK i	nk fo	or sc	anni	ng n	urno	oses.

## CURRENT REPORT UNDER SECTION 17 OF THE SECURITIES REGULATION CODE AND SRC RULE 17.2(c) THEREUNDER

1. Date of Report (Date of earliest event reported)

Aug 15, 2022

2. SEC Identification Number

ASO94-08880

3. BIR Tax Identification No.

004-471-419-000

4. Exact name of issuer as specified in its charter

PETROENERGY RESOURCES CORPORATION

5. Province, country or other jurisdiction of incorporation

Metro Manila, Philippines

- 6. Industry Classification Code(SEC Use Only)
- 7. Address of principal office

7F JMT BUILDING, ADB AVE., ORTIGAS CENTER, PASIG CITY 1605 Postal Code 1605

8. Issuer's telephone number, including area code

(632) 8637-2917

9. Former name or former address, if changed since last report

--

10. Securities registered pursuant to Sections 8 and 12 of the SRC or Sections 4 and 8 of the RSA

Title of Each Class	Number of Shares of Common Stock Outstanding and Amount of Debt Outstanding	
COMMON	568,711,842	

11. Indicate the item numbers reported herein

Item No. 9

The Exchange does not warrant and holds no responsibility for the veracity of the facts and representations contained in all corporate disclosures, including financial reports. All data contained herein are prepared and submitted by the disclosing party to the Exchange, and are disseminated solely for purposes of information. Any questions on the data contained herein should be addressed directly to the Corporate Information Officer of the disclosing party.



PETROENERGY RESOURCES CORPORATION

# PetroEnergy Resources Corporation PERC

PSE Disclosure Form 4-30 - Material Information/Transactions References: SRC Rule 17 (SEC Form 17-C) and Sections 4.1 and 4.4 of the Revised Disclosure Rules

Subject of the Disclosure	
PetroEnergy's Group Consolidated Net In	ncome Up 31% for H1 2022
Background/Description of the Disclosure	
Please see attached.	
Other Relevant Information	
iled on behalf by:	J
Name	Louie Mark Limcolioc
Designation	Asst. Corporate Secretary

Tel: (+632) 8637-2917 Fax: (+632) 8634-6066

A YGC Member The Power of Synergy Visit: www.petroenergy.com.ph

## PetroEnergy's Group Consolidated Net Income Up 31% for H1 2022

Yuchengco Group of Companies (YGC)-led PetroEnergy Resources Corporation's (PERC) 1st Half 2022 consolidated net income grew 31% to P506MM from P386MM over the same period last year. The robust financial performance was largely due to the increase in global crude oil prices (from average \$64.63/bbl to average \$111.26/bbl) and higher offtake sales for PetroSolar Corporation's (PSC) Tarlac-2 Solar Power Plant. These led to a 51% increase in net income attributable to equity holders of PERC in first half of 2022 compared to same period last year.

PERC derives the bulk of its revenues from electricity sales from renewable energy (RE) power plants by operating units of its RE holding firm PetroGreen Energy Corporation. These include the 32MW Maibarara geothermal project by Maibarara Geothermal, Inc., the 70MW Tarlac solar project by PSC, and the 36 MW Nabas-1 wind project by PetroWind Energy Inc. Oil revenues from its minority stake in the Etame oil concession in offshore Gabon, West Africa provide the balance of steady revenues for the company. Last month, PERC declared a 5% cash dividend or PhP 0.05 per share to all its stockholders of record as of August 15, 2022.

																			A	S	0	9	4	-	0	0		8	8	0		
																								SEC	Reg	gistra	ition	Nuı	nber			
P	$\mathbf{E}$	T	R	O	E	N	E	R	G	Y		R	E	S	O	U	R	$\mathbf{C}$	E	$\mathbf{S}$		C	O	R	P	o	R	A	T	I	O	N
													(	Com	non	z'e I	Full 1	Vam	9)													
7	T	<b>TT</b>			Ī		_	Ъ	1		ъл	T	1	1			1	1	1	N.T	_	1										
7	<u> </u>	H		F	L	1	O	I	1		M	l	1	В		1	L	ע	<u> </u>	I	I	<del>                                     </del>										
A	D	В		A	V	E	N	U	E		0	R	Т	I	G	A	S		C	E	N	Т	E	R								
P	A	S	Ι	G		C	I	T	Y																							
	(Business Address: No. Street City/Town/Provi												ovin	ce)																		
_ I	O	OUIE MARK R. LIMCOLIOC														L		(Con		863				mbe	er)							
	(Contact Person)																(001	-pu	-, -	стер				<b>(1)</b>								
1	2		3	1													170	7														
Moni (F		l Yea	Day								,												_1					Mo (A	nth nnua	al M		ay
(1	iscai	1 100	,									Г																(21	muc	41 141	cciii	15)
											(	Seco	onda	ry L	icen	se T	ype,	If A	pplic	cable	e)											
										1																						
Dep	t. R	equi	ring	this	Doc	:.																	A	menc	led A	Artic	les N	Num	ber/S	Secti	on	
					7																			Tota	al Aı	mou	nt of	Bor	rowi	ings		
Tot	ol N	o. of	Sto	ckho	lder	e																	D	omes	tic				E	oreig	m	
	ai iv	0. 01	510																													
							1		1	T	o be	acc	omp	lish	ed by	y SE	C Pe	ersoi	nnel	conc	erne	ed										
			F	ile N	Juml	oer									L	CU					-											
										]																						
			D	ocur	nent	ID			1						Cas	shiei	r				-											
			S	ТА	M P	S													I	Rem	arks	: Ple	ase 1	ıse B	LAC	CK i	nk fo	or sc	anni	ng n	urno	oses.

## CURRENT REPORT UNDER SECTION 17 OF THE SECURITIES REGULATION CODE AND SRC RULE 17.2(c) THEREUNDER

1. Date of Report (Date of earliest event reported)

May 17, 2022

2. SEC Identification Number

ASO94-08880

3. BIR Tax Identification No.

004-471-419-000

4. Exact name of issuer as specified in its charter

PETROENERGY RESOURCES CORPORATION

5. Province, country or other jurisdiction of incorporation

Metro Manila, Philippines

- 6. Industry Classification Code(SEC Use Only)
- 7. Address of principal office

7F JMT BUILDING, ADB AVE., ORTIGAS CENTER, PASIG CITY 1605 Postal Code 1605

8. Issuer's telephone number, including area code

(632) 86372917

9. Former name or former address, if changed since last report

--

10. Securities registered pursuant to Sections 8 and 12 of the SRC or Sections 4 and 8 of the RSA

Title of Each Class	Number of Shares of Common Stock Outstanding and Amount of Debt Outstanding	
COMMON	568,711,842	

11. Indicate the item numbers reported herein

Item No. 9

The Exchange does not warrant and holds no responsibility for the veracity of the facts and representations contained in all corporate disclosures, including financial reports. All data contained herein are prepared and submitted by the disclosing party to the Exchange, and are disseminated solely for purposes of information. Any questions on the data contained herein should be addressed directly to the Corporate Information Officer of the disclosing party.



PETROENERGY RESOURCES CORPORATION

# PetroEnergy Resources Corporation PERC

PSE Disclosure Form 4-31 - Press Release References: SRC Rule 17 (SEC Form 17-C) Section 4.4 of the Revised Disclosure Rules

Subject of the Disclosure	
PetroEnergy's 2022 1Q consolidated net income	e up 48%
Background/Description of the Disclosure	
Please see attached.	
Other Relevant Information	
Filed on behalf by:	1
Name	Louis Mark Limcolioc
Designation	Asst. Corporate Secretary



## PetroEnergy's 2022 1Q consolidated net income up 48%

PetroEnergy Resources Corporation's 1<sup>st</sup> Quarter 2022 consolidated net income improved by 48% from P170 million in 1<sup>st</sup> Quarter 2021 to P253 million. The net income attributed to equity holders of PERC also increased by 67% from P106 million to P177 million.

The improvement in the financial performance is mainly due to higher crude oil prices (from average \$60.97/bbl in 1Q, 2021 to average \$107.95/bbl in 1Q, 2022), higher electricity sales from the Tarlac Solar and Nabas Wind power plants, and reduced interest expenses resulting from installment payments of loan principals.

As of the 1st Quarter 2021, the Group maintained a healthy financial position with total assets of P13.6 Billion and total equity of P8.6 Billion. The book value as of  $1^{st}$  Q 2022 reached P10.12/share.

		A														S	0	9	4	-	0	0	8	8	8	0						
																								SEC	Reg	gistra	tion	Nuı	nber			
P	E	T	R	O	E	N	E	R	G	Y		R	E	S	O	U	R	C	E	S		C	O	R	P	O	R	A	T	I	O	N
													(	Com	nan	v's F	Full 1	Vam	e)													
7	Т	Н	Ι	F	L	0	О	D	T	J	M	Т	T .	В			1	D	1	N	G											
		1			<u> </u>	1	<del></del>	<u>                                     </u>	<u> </u>	<u> </u>		L	<u> </u>	<u> </u>	1	<u> </u>	+	<b>U</b>	I	<u> </u>	<u>                                       </u>	<u> </u>		<u> </u>								
A														Т	E	R																
P	ASIGCITY																															
	(Business Address: No. Street City/Town/Province)  KEEL ACHERNAR R. DINOY													ce)				063	• • • • • • • • • • • • • • • • • • •	201	7											
	· · · · · · · · · · · · · · · · · · ·														L		(Con		863 ny T				mb	er)								
_																,							1									
1																																
Mont (F		Yea																											<i>nth</i> nnua	ıl M		
											(	Seco	onda	ry L	icen	se T	ype,	If A	ppli	cable	e)											
Dep	t. R	equi	ring	this	Doc	<b>.</b>																	A	mend							on	
					1																			Tota	al Aı	mou	nt of	Bor	rowi	ngs		
Tot	al No	o. of	Sto	ckho	l older	s																	D	omes	tic				Fo	oreig	ņ	
										 т	 'o be						 C Pe				erne											
										]	0 00	acc	omp	/11511	cu o	y SL		21301	mer	COIIC	CIII	u										
_		1	F	ile N	Juml	ber		1		- T					L	CU					-											
																					_											
			D	ocur	nent	ID —-				•					Cas	shiei	ſ															
			S	ТА	M P	S																										
1										I									I	Rem	arks	Ple	ase ı	ıse B	LAC	CK i	nk fo	or sc	anni	ng p	urpo	ses.

## **CURRENT REPORT UNDER SECTION 17** OF THE SECURITIES REGULATION CODE AND SRC RULE 17.2(c) THEREUNDER

1. Date of Report (Date of earliest event reported)

Feb 24, 2022

2. SEC Identification Number

AS094-08880

3. BIR Tax Identification No.

004-471-419-000

4. Exact name of issuer as specified in its charter

PetroEnergy Resources Corporation

5. Province, country or other jurisdiction of incorporation

Metro Manila, Philippines

- 6. Industry Classification Code(SEC Use Only)
- 7. Address of principal office

7th Floor, JMT Building, ADB Avenue, Ortigas Center Pasig City Postal Code

1600

8. Issuer's telephone number, including area code

632 86372917

9. Former name or former address, if changed since last report

10. Securities registered pursuant to Sections 8 and 12 of the SRC or Sections 4 and 8 of the RSA

Title of Each Class	Number of Shares of Common Stock Outstanding and Amount of Debt Outstanding	
Common	568,711,842	

11. Indicate the item numbers reported herein

Item 9

The Exchange does not warrant and holds no responsibility for the veracity of the facts and representations contained in all corporate disclosures, including financial reports. All data contained herein are prepared and submitted by the disclosing party to the Exchange, and are disseminated solely for purposes of information. Any questions on the data contained herein should be addressed directly to the Corporate Information Officer of the disclosing party.



PERFORMANCE PROPERTY OF STREET, THE PERFORMANCE AND ADDRESS OF THE PERFORMANCE AND ADDRESS OF

# PetroEnergy Resources Corporation PERC

PSE Disclosure Form 4-13 - Clarification of News Reports
References: SRC Rule 17 (SEC Form 17-C) and
Section 4.4 of the Revised Disclosure Rules

#### Subject of the Disclosure

"PETROENERGY Resources Corp. targets to add 400 megawatts (MW) to its portfolio in the next three to four years, while it plans to build three offshore wind farms in the long term."

Source	BusinessWorld (Online Edition)
<b>Subject of News Report</b>	PetroEnergy to focus on solar, offshore wind farms
Date of Publication	Feb 24, 2022

#### **Clarification of News Report**

We submit our reply in compliance with the Phil. Stock Exchange's requested clarification on the below statements in the BusinessWorld news article posted today:

"PETROENERGY Resources Corp. targets to add 400 megawatts (MW) to its portfolio in the next three to four years, while it plans to build three offshore wind farms in the long term, a company official said.

'In the next one to two years, we will add 100 MW of new solar projects and another 300 MW in the next three to four years, while in the long term we are betting on offshore wind because of the advantages of the offshore wind in scaling up the renewable energy generation,' said PetroEnergy Vice-President Francisco G. Delfin during the Rizal Commercial Banking Corp. (RCBC) virtual forum on sustainability on Wednesday.

. . . .

Mr. Delfin said PetroEnergy is also planning to expand its 32-MW Maibarara geothermal power plant, but this will take a back seat as the company's priority is its new solar and offshore wind projects.

. . . . ,,

We confirm the aforementioned statements made by Mr. Delfin in the BusinessWorld news article published today. The solar and wind pipeline projects of around 400 megawatts (MW) capacity is part of PetroEnergy Resources Corporation's medium to long term plan. To clarify, however, these projects will be implemented through its renewable energy subsidiaries, PetroGreen Energy Corporation, PetroSolar Corporation, or other new subsidiaries that may be formed. Further details about these projects will be disclosed in the future, in compliance with PSE rules on public disclosures.

## **Other Relevant Information**

Please note that the development of the above-stated power projects

is subject to technical/economic feasibility, and the issuance/approval of government permits/clearances relevant to the

## Filed on behalf by:

		C
Filed on behal	f by:	K-7-4
Name		Keel Achernar Dinoy
Designation		Alternate Information Officer

		<u>_</u>														A	S	0	9	4	-	0	0	8	8	8	0					
																								SEC	Reg	gistra	ition	Nui	nber			
P	E	T	R	O	E	N	E	R	G	Y		R	E	S	O	U	R	C	E	S		C	O	R	P	O	R	A	T	I	O	N
													(	Com	pan	y's F	Full N	Nam	e)													
7	Т	Н		F	L	o	0	R		J	M	Т		В	U	I	L	D	I	N	G											
A	<u> </u>	1	l	A		<u> </u>	+	<u> </u>	+	1	О		l	I	<u> </u>	A	<u> </u>		С		N	<u> </u>	Е	R								
	<u> </u>	<u>                                     </u>	l	<u> </u>	<u> </u>	<u> </u>	+	<u> </u>	+	1	<u> </u>	**		<u>*</u> 	<del>'</del>	1 1	<u>  5</u>				11	<u>*</u> 		**								
P	A	S	I	G		C	I	Т	Y																							
	(Business Address: No. Street City/Town/Provi										ovin	ce)																				
	LOUIE MARK R. LIMCOLIOC															863	37-2	291	7													
	LOUIE MARK R. LIMCOLIOC (Contact Person)														_		(Con						mbo	er)								
1	1													1																		
L¹ Mont																																
(F	iscal	Yea	ar)									_																(A	nnua	ıl M	eetir	ıg)
												L						<b>TO</b> 1		<u>.</u>												
										7	(:	Seco	onda	ry L	ıcen	se T	ype,	If A	pplic	cable	e)											
Der	t. R	equi	ring	this	Doc	·.				1																						
																								Tota	al Aı	mou	nt of	Bor	rowi	ngs		
Tot	al No	o. of	Sto	ckhc	older	s 																	D	omes	tic				Fo	oreig	;n 	
	1	1	1	1		1		1	_	T	o be	acc	omp	lish	ed by	y SE	C Pe	ersor	nnel	conc	erne	ed										
			E	ilo N	    Juml	200									T	CU					-											
			F	ne iv	\ullin	Jei				Ī					D																	
L		1_	D	ocur	 nent	ID	<u> </u>	<u> </u>	1_	1					Cas	shier					-											
										•																						
			S	ΤA	M P	S													Ī	Rem	arks	: Ple	ase 1	ıse B	LAC	CK i	nk fa	or sc	anni	ng n	urno	ses.

## CURRENT REPORT UNDER SECTION 17 OF THE SECURITIES REGULATION CODE AND SRC RULE 17.2(c) THEREUNDER

1. Date of Report (Date of earliest event reported)

May 17, 2022

2. SEC Identification Number

ASO94-08880

3. BIR Tax Identification No.

004-471-419-000

4. Exact name of issuer as specified in its charter

PETROENERGY RESOURCES CORPORATION

5. Province, country or other jurisdiction of incorporation

Metro Manila, Philippines

- 6. Industry Classification Code(SEC Use Only)
- 7. Address of principal office

7F JMT BUILDING, ADB AVE., ORTIGAS CENTER, PASIG CITY 1605 Postal Code 1605

8. Issuer's telephone number, including area code

(632) 86372917

9. Former name or former address, if changed since last report

--

10. Securities registered pursuant to Sections 8 and 12 of the SRC or Sections 4 and 8 of the RSA

Title of Each Class	Number of Shares of Common Stock Outstanding and Amount of Debt Outstanding	
COMMON	568,711,842	

11. Indicate the item numbers reported herein

Item No. 9

The Exchange does not warrant and holds no responsibility for the veracity of the facts and representations contained in all corporate disclosures, including financial reports. All data contained herein are prepared and submitted by the disclosing party to the Exchange, and are disseminated solely for purposes of information. Any questions on the data contained herein should be addressed directly to the Corporate Information Officer of the disclosing party.



PETROENERGY RESOURCES CORPORATION

# PetroEnergy Resources Corporation PERC

PSE Disclosure Form 4-31 - Press Release References: SRC Rule 17 (SEC Form 17-C) Section 4.4 of the Revised Disclosure Rules

Subject of the Disclosure	
PetroEnergy Records Slight Increase in	2021 Consolidated Income
Background/Description of the Disclosur	re
Please see attached.	
Other Relevant Information	
Filed on behalf by:	Jan
Name	Louie Mark Limcolioc
Designation	Asst. Corporate Secretary



#### PetroEnergy Records Slight Increase in 2021 Consolidated Income

Publicly-listed and Yuchengco-led PetroEnergy Resources Corporation (PERC) recorded a 3% increase in its 2021 consolidated net income, from Php 646MM in 2020 to Php 655MM in 2021. Net income attributable to parent company also improved by 2% over the same period from Php 319 MM to Php 325 MM.

PERC is engaged in petroleum production through the Etame consortium in Gabon, West Africa and in renewable energy (RE) generation in the Philippines through its subsidiary PetroGreen Energy Corporation (PGEC) that owns and develops power stations utilizing geothermal, wind, and solar energy.

PERC's strong financial performance in 2021 was driven largely by recovery in global crude oil prices from an average price of \$49.72/bbl to \$69.90/bbl; and higher electricity sales from the Tarlac-2 Solar Power Plant due to higher spot rates during the period. These profit drivers, however, were offset by impairment recorded on the company's West Linapacan and Octon petroleum service contracts amounting to Php 304MM resulting to a lower than realized net income for the year.

In 2021, the Group maintained a healthy financial position with total assets of P13.2 Billion and total equity of P8.3 Billion. Through the continuous operations of its renewable energy projects, the Group was able to pay its currently maturing obligations to existing lenders and sustain other working capital requirements. The book value per share increased by 6% from P9.23/share to P9.81/ share.

# **COVER SHEET**

																					A	S	0	9	4	-	0	0	8	8	8	0
	SEC Registration Number																															
P	E	T	R	O	E	N	E	R	G	Y		R	E	S	O	U	R	C	E	S		C	O	R	P	O	R	A	T	I	O	N
													(	Com	nan	v's F	Full 1	Vam	e)													
7	Т	Н	Ι	F	L	0	О	D	1	J	M	Т	T .	В			1	D	1	N	G											
		1			<u> </u>	1	<del></del>	<u>                                     </u>	<u> </u>	<u> </u>		I	<u> </u>	<u> </u>	1	<u> </u>	+	<b>U</b>	I	<u> </u>	<u>                                       </u>	<u> </u>		<u> </u>								
A	D	<u>                                     </u>		A	<u>                                       </u>	<u>                                       </u>	+	1	+	<u> </u>	0	R	Т	I	G	A	S		C	E	N	Т	E	R								
P	A	S	I	G		C	I	T	Y																							
																					L											
	(Business Address: No. Street City/Town/Province)  KEEL ACHERNAR R DINOY  8637-2917																															
	KEEL ACHERNAR R. DINOY (Contact Person)  8637-2917 (Company Telephone Number)																															
_	_	7			-						1												,							1		
1	2		3	1													170	2														
Mont (F		Yea	Day ar)																									Mo (A	<i>nth</i> nnua	ıl M		ay ng)
											(	Seco	onda	ry L	icen	se T	ype,	If A	ppli	cable	e)											
Dep	t. R	equi	ring	this	Doc	<b>.</b>																	A	mend							on	
					1																			Tota	al Aı	mou	nt of	Bor	rowi	ngs		
Tot	al No	o. of	Sto	ckho	l older	s																	D	omes	tic				Fo	oreig	ņ	
										 т	 'o be					 v SE	 C Pe				erne											
										]	0 00	acc	omp	/11511	cu o	y SL		21301	mer	COIIC	CIII	.u										
_		1	F	ile N	Juml	ber		1		- T					L	CU					-											
																					_											
			D	ocur	nent	ID —-				•					Cas	shiei	ſ															
			S	ТА	M P	S																										
1										I									I	Rem	arks	Ple	ase ı	ıse B	LAC	CK i	nk fo	or sc	anni	ng p	urpo	ses.

# SECURITIES AND EXCHANGE COMMISSION SEC FORM 17-C

#### CURRENT REPORT UNDER SECTION 17 OF THE SECURITIES REGULATION CODE AND SRC RULE 17.2(c) THEREUNDER

1. Date of Report (Date of earliest event reported)

Mar 15, 2022

2. SEC Identification Number

ASO94-08880

3. BIR Tax Identification No.

004-471-419-000

4. Exact name of issuer as specified in its charter

7th Floor, JMT Building, ADB Ave., Ortigas Center, Pasig City

5. Province, country or other jurisdiction of incorporation

METRO MANILA, PHILIPPINES

- 6. Industry Classification Code(SEC Use Only)
- 7. Address of principal office

7F JMT BUILDING, ADB AVE., ORTIGAS CENTER, PASIG CITY 1605 Postal Code 1605

8. Issuer's telephone number, including area code

(632) 86372917

9. Former name or former address, if changed since last report

--

10. Securities registered pursuant to Sections 8 and 12 of the SRC or Sections 4 and 8 of the RSA

Title of Each Class	Number of Shares of Common Stock Outstanding and Amount of Debt Outstanding	
COMMON	568,711,842	

11. Indicate the item numbers reported herein

Item No. 9

The Exchange does not warrant and holds no responsibility for the veracity of the facts and representations contained in all corporate disclosures, including financial reports. All data contained herein are prepared and submitted by the disclosing party to the Exchange, and are disseminated solely for purposes of information. Any questions on the data contained herein should be addressed directly to the Corporate Information Officer of the disclosing party.



# PetroEnergy Resources Corporation PERC

PSE Disclosure Form 4-30 - Material Information/Transactions References: SRC Rule 17 (SEC Form 17-C) and Sections 4.1 and 4.4 of the Revised Disclosure Rules

Subject of the Disclosure	
Reallocation of SRO Proceeds	
Background/Description of the Di	sclosure
Please see attached	
Other Relevant Information	
	C
Filed on behalf by:	15 Jan 1 Jan
Name	Keel Achernar Dinoy
Designation	Alternate Information Officer



### PETROENERGY RESOURCES CORPORATION 2018 1:2.6 Stock Rights Offering Reallocation of the Use of Proceeds

On March 15, 2022, the Board of Directors of PetroEnergy Resources Corporation (PERC) approved the reallocation of the Use of Proceeds from the Company's 1:2.6 Stock Rights Offering (SRO). Pursuant to this, PERC will reallocate P167,669,788.00 for the funding of various prospective renewable energy power projects in the pipeline.

The remaining balance of the SRO proceeds were allocated for the 20 MWp Tarlac Solar Power Project Phase 2 (TSPP-2), 14 MW Phase 2 of the Nabas Wind Power Project (NWPP-2), and the 10-20 MWp Puerto Princesa Solar Power Project (PPSPP), distributed as follows:

Project	Remaining SRO proceeds
20 MWp TSPP-2	₱ 37,542,464
14 MW NWPP-2	65,063,662
10-20 MW PPSPP	65,063,662
Total	<b>₱</b> 167,669,788

The remaining SRO proceeds will be reallocated as follows:

Project		maining proceeds		ransfer of Allocation	New SRO Proceeds Allocation				
20 MWp TSPP-2	₽	37,542,464	₱	(37,542,464)	₱	-			
14 MW NWPP-2		65,063,662		(65,063,662)		-			
10-20 MW PPSPP		65,063,662		(65,063,662)		-			
Various Prospective									
RE Power Projects				167,669,788		167,669,788			
Total	₽	167,669,788	₽	-	₱	167,669,788			

#### Rationale for the Reallocation of the Use of Proceeds

The reallocation will allow flexibility in funding multiple projects in the pipeline, including the NWPP-2 and the PPSPP.

#### **Emerson T. Azul**

**From:** Ed Marie N. Lucion

**Sent:** Monday, April 17, 2023 9:27 PM

**To:** Emerson T. Azul

**Subject:** FW: Your BIR AFS eSubmission uploads were received

From: eafs@bir.gov.ph <eafs@bir.gov.ph>
Sent: Monday, April 17, 2023 9:07 PM

To: Ladianne R. Cayaban < lrcayaban@petroenergy.com.ph>
Cc: Ed Marie N. Lucion < enlucion@petrogreen.com.ph>
Subject: Your BIR AFS eSubmission uploads were received

CAUTION: This email originated from outside of the organization. Do not click links or open attachments unless you recognize the sender and know the content is safe.

HI PETROENERGY RESOURCES CORPORATION,

#### Valid files

- EAFS004471419RPTTY122022.pdf
- EAFS004471419OTHTY122022.pdf
- EAFS004471419TCRTY122022-01.pdf
- EAFS004471419ITRTY122022.pdf
- EAFS004471419AFSTY122022.pdf

#### Invalid file

None>

Transaction Code: AFS-0-QTX3WPPT0QZZ2VY1XP3NWQNXZ09BJE6AD

Submission Date/Time: Apr 17, 2023 09:06 PM

Company TIN: 004-471-419

Please be reminded that you accepted the terms and conditions for the use of this portal and expressly agree, warrant and certify that:

- The submitted forms, documents and attachments are complete, truthful and correct based on the personal knowledge and the same are from authentic records;
- The submission is without prejudice to the right of the BIR to require additional document, if any, for completion and verification purposes;
- The hard copies of the documents submitted through this facility shall be submitted when required by the BIR in the event of audit/investigation and/or for any other legal purpose.

This is a system-generated e-mail. Please do not reply.

DISCLAIMER

1



7- JMT Bulding, ADB Avenue, Ortigas Genter. Pasig City 1600, Merm Manila, Philippines Tel: (+632) 9637-2917

Fax: (+632) 5684-6065 Visit: www.petroenergy.com.ph.



#### STATEMENT OF MANAGEMENT'S RESPONSIBILITY FOR FINANCIAL STATEMENTS

April 17, 2023

Securities and Exchange Commission PICC, Roxas Boulevard, Pasay City

The management of PetroPherry Resources Corporation is responsible for the preparation and fair presentation of the financial statements including the schedules attached therein, for the years ended December 31, 2022 and 2021, in accordance with the prescribed financial reporting framework indicated therein, and for such internal control as management determines is necessary to enable the preparation of financial statements that are free from material misstatement, whether due to fraud or error.

In preparing the financial statements, management is responsible for assessing the Company's ability to continue as a going concern, disclosing, as applicable matters related to going concern and using the going concern basis of accounting unlass management either intends to liquidate the Company or to case operations, or has not realistic alternative but to

The Board of Directors is responsible for overseeing the Company's financial reporting process.

The Board of Directors reviews and approves the financial statements including the achedules attached therein, and submits the same to the stockholders or members.

SyClo, Gorres, Velayo & Co., the Independent auditor appointed by the stockholders, has audited the financial statements of the company in accordance with Philippine Standards on Auditing, and in its report to the stockholders or members, has expressed its opinion on the farmers of presentation upon completion of such audit.

Chairman

Mirin Cecilia L. Dinz De Rivera Chief Firmuca Officer

moldle:

APP 1 7 2023 in Pasig City. Affiants exhibited to me their SUBSCRIBED AND SWORN to me before this Tax Identification Numbers (TIN) indicated below each name.

NAMES

TIM

Helen Y. Dec

101-562-982

Milagros V. Reyes

100-732-775

Maria Cocilia L., Diaz Ce Rivera

115-335-117

Doc. No. 471

Page No. 99

Book No. 7

Series of 2023.

MARIA CARMELA D. HAUTEA

Appointment No. 167 (2023-2024) Notary Public for the Cities of Pasig and San Juan and the Municipality of Paleros Commission Expires on December 31, 2024 7F JMT Bldg. ADB Avo. Ortigas Center, Pasig City

Roll of Atlameys No. 66585 MCLE Compliance No. VII-0016267 IPP No. 281214/01-10-2023/RSM

PTR No. 0173575/01-29-2023/Pasig City

# COVER SHEET

#### for **AUDITED FINANCIAL STATEMENTS**

	SEC Registration Number																												
																			A	$\mathbf{S}$	O	9	4	-	0	8	8	8	0
r n	N/ I	э л	N Y	N	A N	. =																							
P	E	T	R	O	E	N	E	R	G	Y		R	E	S	O	U	R	C	E	S									
C	0	R	P	0	R	A	Т	Ι	0	N																			
			_		1	11		_		11																			
PRI	PRINCIPAL OFFICE (No. / Street / Barangay / City / Town / Province )																												
7	t	h		F	l	0	0	r	,		J	M	T		В	u	i	1	d	i	n	g	,						
A	D	В		A	v	e	n	u	e	,		o	r	t	i	g	a	s		C	e	n	t	e	r	,			
P	a	s	i	g		С	i	t	y																				
	Form Type Department requiring the report Secondary License Type, If Applicable																												
		A	P	F	S								S	E	C									N	/	A		ş-	
	COMPANY INFORMATION																												
			Com	pany'	s Em	ail Ad	dress	;		-		Com	pany	's Tel	ephor	ne Nu	mber		-				Mobi	le Nu	mber				
	COI	rpaf	fair	s@ <sub>]</sub>	_	oen	erg	y.co	om.				8	637	-291	17							]	N/A	<b>L</b>				
					ph					]																			
			N	o. of	Stock	holde	ers			7		Ann	ual M	leetin	g (Mo	nth / I	Day)		7			Fisca	al Yea	ar (Mo	onth /	Day)			ı
				1	1,99	1								7/	29								1	2/3	1				
	CONTACT PERSON INFORMATION																												
The o	lesigr	nated	conta	act pe	rson	MUS	<b>T</b> be a	an Off	icer c										<u> </u>										
	3					act Pe								Er	nail A	ddres	s			7	Telepl	none	Numb	er/s		Мо	bile N	lumbe	er
N	Iar	ia (	Ceci	lia	<b>L.</b> 1	Diaz	z D	e <b>R</b> i	iver	a	ı	nlde	rive	ra@	petr	oen	ergy	.con	n.ph		86	37-	291	7			N/	A	
											ON	T A C	`T D	ED	SON	10 A	<b>DD</b> I	DEC											
											, UN	1 AC	, ,	ER	JUN	3 A	וטט	\E3	J										
					7th	Flo	or,	JN	<b>1T</b> ]	Bui	ldin	ıg, A	<b>AD</b> I	ВА	ven	ue,	Or	tiga	s C	ent	er,	Pas	ig (	City	,				

NOTE 1: In case of death, resignation or cessation of office of the officer designated as contact person, such incident shall be reported to the Commission within

thirty (30) calendar days from the occurrence thereof with information and complete contact details of the new contact person designated.

2: All Boxes must be properly and completely filled-up. Failure to do so shall cause the delay in updating the corporation's records with the Commission and/or non-receipt of Notice of Deficiencies. Further, non-receipt of Notice of Deficiencies shall not excuse the corporation from liability for its deficiencies.





SyCip Gorres Velayo & Co. Tel: (632) 8891 0307 6760 Ayala Avenue Fax: (632) 8819 0872 1226 Makati City Philippines

ey.com/ph

#### INDEPENDENT AUDITOR'S REPORT

The Board of Directors and Stockholders PetroEnergy Resources Corporation 7th floor, JMT Building, ADB Avenue Ortigas Center, Pasig City

#### Report on the Audit of the Parent Company Financial Statements

#### **Opinion**

We have audited the parent company financial statements of PetroEnergy Resources Corporation (the Parent Company), which comprise the parent company statements of financial position as at December 31, 2022 and 2021, and the parent company statements of comprehensive income, parent company statements of changes in equity and parent company statements of cash flows for each of the three years in the period ended December 31, 2022, and notes to the parent company financial statements, including a summary of significant accounting policies.

In our opinion, the accompanying parent company financial statements present fairly, in all material respects, the financial position of the Parent Company as at December 31, 2022 and 2021, and its financial performance and its cash flows for each of the three years in the period ended December 31, 2022 in accordance with Philippine Financial Reporting Standards (PFRSs).

#### **Basis for Opinion**

We conducted our audits in accordance with Philippine Standards on Auditing (PSAs). Our responsibilities under those standards are further described in the Auditor's Responsibilities for the Audit of the Parent Company Financial Statements section of our report. We are independent of the Parent Company in accordance with the Code of Ethics for Professional Accountants in the Philippines (Code of Ethics) together with the ethical requirements that are relevant to our audit of the parent company financial statements in the Philippines, and we have fulfilled our other ethical responsibilities in accordance with these requirements and the Code of Ethics. We believe that the audit evidence we have obtained is sufficient and appropriate to provide a basis for our opinion.

#### Responsibilities of Management and Those Charged with Governance for the Parent Company **Financial Statements**

Management is responsible for the preparation and fair presentation of the parent company financial statements in accordance with PFRSs, and for such internal control as management determines is necessary to enable the preparation of parent company financial statements that are free from material misstatement, whether due to fraud or error.

In preparing the parent company financial statements, management is responsible for assessing the Parent Company's ability to continue as a going concern, disclosing, as applicable, matters related to going concern and using the going concern basis of accounting unless management either intends to liquidate the Parent Company or to cease operations, or has no realistic alternative but to do so.

Those charged with governance are responsible for overseeing the Parent Company's financial reporting process.





#### Auditor's Responsibilities for the Audit of the Parent Company Financial Statements

Our objectives are to obtain reasonable assurance about whether the parent company financial statements as a whole are free from material misstatement, whether due to fraud or error, and to issue an auditor's report that includes our opinion. Reasonable assurance is a high level of assurance, but is not a guarantee that an audit conducted in accordance with PSAs will always detect a material misstatement when it exists. Misstatements can arise from fraud or error and are considered material if, individually or in the aggregate, they could reasonably be expected to influence the economic decisions of users taken on the basis of these parent company financial statements.

As part of an audit in accordance with PSAs, we exercise professional judgment and maintain professional skepticism throughout the audit. We also:

- Identify and assess the risks of material misstatement of the parent company financial statements, whether due to fraud or error, design and perform audit procedures responsive to those risks, and obtain audit evidence that is sufficient and appropriate to provide a basis for our opinion. The risk of not detecting a material misstatement resulting from fraud is higher than for one resulting from error, as fraud may involve collusion, forgery, intentional omissions, misrepresentations, or the override of internal control.
- Obtain an understanding of internal control relevant to the audit in order to design audit procedures that are appropriate in the circumstances, but not for the purpose of expressing an opinion on the effectiveness of the Parent Company's internal control.
- Evaluate the appropriateness of accounting policies used and the reasonableness of accounting estimates and related disclosures made by management.
- Conclude on the appropriateness of management's use of the going concern basis of accounting and, based on the audit evidence obtained, whether a material uncertainty exists related to events or conditions that may cast significant doubt on the Parent Company's ability to continue as a going concern. If we conclude that a material uncertainty exists, we are required to draw attention in our auditor's report to the related disclosures in the parent company financial statements or, if such disclosures are inadequate, to modify our opinion. Our conclusions are based on the audit evidence obtained up to the date of our auditor's report. However, future events or conditions may cause the Parent Company to cease to continue as a going concern.
- Evaluate the overall presentation, structure and content of the parent company financial statements, including the disclosures, and whether the parent company financial statements represent the underlying transactions and events in a manner that achieves fair presentation.

We communicate with those charged with governance regarding, among other matters, the planned scope and timing of the audit and significant audit findings, including any significant deficiencies in internal control that we identify during our audit.

We also provide those charged with governance with a statement that we have complied with relevant ethical requirements regarding independence, and to communicate with them all relationships and other matters that may reasonably be thought to bear on our independence, and where applicable, related safeguards.





#### Report on the Supplementary Information Required Under Revenue Regulations No. 15-2010

The supplementary information required under Revenue Regulations No. 15-2010 for purposes of filing with the Bureau of Internal Revenue is presented by management of PetroEnergy Resources Corporation in a separate schedule. Revenue Regulations No. 15-2010 requires the information to be presented in the notes to financial statements. Such information is not a required part of the basic financial statements. The information is also not required by the Revised Securities Regulation Code Rule 68. Our opinion on the basic financial statements is not affected by the presentation of the information in a separate schedule.

The engagement partner on the audit resulting in this independent auditor's report is Ana Lea C. Bergado.

SYCIP GORRES VELAYO & CO.

Ana Lea C. Bergado

CPA Certificate No. 80470

Tax Identification No. 102-082-670

BOA/PRC Reg. No. 0001, August 25, 2021, valid until April 15, 2024

SEC Partner Accreditation No. 80470-SEC (Group A)

Valid to cover audit of 2021 to 2025 financial statements of SEC covered institutions SEC Firm Accreditation No. 0001-SEC (Group A)

Valid to cover audit of 2021 to 2025 financial statements of SEC covered institutions BIR Accreditation No. 08-001998-063-2020, November 27, 2020, valid until November 26, 2023 PTR No. 9369782, January 3, 2023, Makati City

April 17, 2023



# PARENT COMPANY STATEMENTS OF FINANCIAL POSITION

	Γ	December 31
	2022	2021
ASSETS		
<b>Current Assets</b>		
Cash and cash equivalents (Note 6)	<b>P</b> 316,111,405	₽159,364,562
Financial assets at fair value through profit or loss (Note 7)	7,540,090	7,587,228
Receivables (Note 8)	40,342,752	45,536,438
Crude oil inventory	14,437,192	12,616,676
Other current assets (Note 9)	28,466,625	178,322,090
Total Current Assets	406,898,064	403,426,994
Noncurrent Assets		
Property and equipment (Note 10)	790,481,158	671,253,700
Deferred oil exploration costs (Note 11)	311,883,011	115,806,924
Investments in subsidiaries (Note 12)	2,165,058,153	2,165,058,153
Investment properties (Note 13)	1,611,533	1,611,533
Net retirement asset (Note 19)	10,263,804	
Deferred tax assets - net (Note 20)	6,539,828	8,776,720
Other noncurrent assets (Note 14)	59,540,568	76,797,459
Total Noncurrent Assets	3,345,378,055	3,039,304,489
TOTAL ASSETS	P3,752,276,119	₽3,442,731,483
LIABILITIES AND EQUITY Current Liabilities		
Accounts payable and accrued expenses (Note 15)	P121,068,117	₽54,228,289
Loans payable (Note 16)	251,000,000	190,000,000
Total Current Liabilities	372,068,117	244,228,289
Noncurrent Liabilities	- 99	, -,
Asset retirement obligation (Note 17)	41,728,602	62,193,875
Accrued retirement liability (Note 19)	<b>41,720,002</b>	2,882,233
Total Noncurrent Liabilities	41,728,602	65,076,108
Total Liabilities	413,796,719	309,304,397
	413,770,717	307,304,377
Equity	E (0 E11 0 10	<b>5</b> 60 <b>5</b> 11 0 10
Capital stock (Note 18)	568,711,842	568,711,842
Additional paid-in capital (Note 18)	2,156,679,049	2,156,679,049
Retained earnings (Note 18)	251,413,711	53,226,723
Remeasurements of net accrued retirement liability – net of tax	E 107 700	(1,000,000)
(Note 19)	5,196,628	(1,668,698)
Cumulative translation adjustment (Note 18)	356,478,170	356,478,170
Total Equity	3,338,479,400	3,133,427,086
TOTAL LIABILITIES AND EQUITY	P3,752,276,119	₽3,442,731,483

See accompanying Notes to Parent Company Financial Statements



# PARENT COMPANY STATEMENTS OF COMPREHENSIVE INCOME

Years Ended December 3								
	2022	2021	2020					
OIL REVENUES	P726,054,533	₽461,246,131	₽292,573,199					
COST OF REVENUES								
Oil production (Note 21)	355,336,218	236,284,770	211,527,791					
Depletion (Note 10)	85,286,880	76,513,364	82,236,533					
Change in crude oil inventory	(1,820,516)	22,473,648	(23,926,774)					
	438,802,582	335,271,782	269,837,550					
GROSS INCOME	287,251,951	125,974,349	22,735,649					
GENERAL AND ADMINISTRATIVE								
EXPENSES (Note 22)	111,853,310	84,456,924	92,021,155					
OTHER INCOME (CHARGES)								
Impairment reversal (loss) (Note 5)	11,299,369	(164,323,294)	_					
Dividend income (Notes 7 and 12)	36,079,047	150,964,534	71,770					
Interest expense (Note 16)	(9,678,694)	(11,979,915)	(17,020,243)					
Net foreign exchange gain (loss)	11,187,292	4,941,016	(3,181,778)					
Accretion expense (Note 17)	(2,070,184)	(1,869,946)	(2,383,253)					
Interest income (Notes 6, 9 and 23)	3,070,748	821,219	2,587,798					
Fair value changes on financial assets at								
fair value through profit or loss (Note 7)	(47,138)	55,641	(708,509)					
Miscellaneous income (Note 23)	4,381,439	4,013,044	4,008,982					
	54,221,879	(17,377,701)	(16,625,233)					
INCOME (LOSS) BEFORE INCOME TAX	229,620,520	24,139,724	(85,910,739)					
BENEFIT FROM (PROVISION FOR)								
INCOME TAX (Note 20)	(2,997,940)	4,871,122	(7,384,343)					
NET INCOME (LOSS)	226,622,580	29,010,846	(93,295,082)					
OTHER COMPREHENSIVE INCOME  Item not to be reclassified to profit or loss in subsequent periods								
Remeasurement gain (loss) on net accrued retirement liability - net of tax (Note 19)	6,865,326	(4,038,649)	3,490,089					
TOTAL OTHER COMPREHENSIVE INCOME (LOSS)	6,865,326	(4,038,649)	3,490,089					
TOTAL COMPREHENSIVE INCOME (LOSS)	P233,487,906	₽24,972,197	(P89,804,993)					
Basic/Diluted Earnings (Loss) Per Share (Note 25)	P0.3985	₽0.0510	( <del>P</del> 0.1640)					

See accompanying Notes to Parent Company Financial Statements.



# PARENT COMPANY STATEMENTS OF CHANGES IN EQUITY FOR THE YEARS ENDED DECEMBER 31, 2022, 2021 AND 2020

Remeasurement Cumulative **Translation** Additional of Net Accrued **Capital Stock Paid-in Capital Retained Earnings** Retirement Adjustment (Note 18) (Note 18) (Note 18) Liability (Note 19) (Note 18) **Total Equity BALANCES AT DECEMBER 31, 2019 ₽568,711,842 P2,156,679,049 ₽117,510,959** (P1,120,138) **P356,478,170** P3,198,259,882 Net loss (93,295,082)(93,295,082)Remeasurement gain on net accrued retirement liability 3,490,089 3,490,089 Total comprehensive income (loss) (93.295.082)3,490,089 (89,804,993)**BALANCES AT DECEMBER 31, 2020** 568,711,842 2.156,679,049 24,215,877 2.369,951 356,478,170 3,108,454,889 29,010,846 Net income 29,010,846 Remeasurement loss on net accrued retirement liability (4,038,649)(4,038,649)Total comprehensive income (loss) 29,010,846 (4,038,649)24,972,197 **BALANCES AT DECEMBER 31, 2021** 568,711,842 2,156,679,049 53,226,723 356,478,170 3,133,427,086 (1,668,698)226,622,580 Net income 226,622,580 Remeasurement loss on net accrued retirement liability 6,865,326 6,865,326 Total comprehensive income (loss) 226,622,580 233,487,906 6,865,326 \_ Dividend declaration (28,435,592)(28,435,592)**BALANCES AT DECEMBER 31, 2022 ₽568,711,842 P2,156,679,049 ₽**251,413,711 **P5,196,628 P356,478,170** P3,338,479,400

See accompanying Notes to Parent Company Financial Statements.



# PARENT COMPANY STATEMENTS OF CASH FLOWS

	Y	ears Ended Decemb	oer 31
	2022	2021	2020
CACH ELONG EDOM ODED ATENIO			
CASH FLOWS FROM OPERATING			
ACTIVITIES	D220 (20 520	D24 120 724	(D05 010 720)
Income (loss) before income tax	<b>£</b> 229,620,520	₽24,139,724	( <del>P</del> 85,910,739)
Adjustments for:			
Depletion, depreciation and amortization	05.012.557	02.014.045	07.047.000
(Notes 10 and 14)	97,012,576	83,814,245	95,845,289
Dividend income (Notes 7 and 12)	(36,079,047)	(150,964,534)	(71,770)
Impairment loss (reversal) (Note 5)	(11,299,369)	164,323,294	17.020.242
Interest expense (Note 16)	9,678,694	11,979,915	17,020,243
Movement in accrued retirement liability	(2.002.260)	2.020.600	(1.755.467)
(Note 19)	(3,992,269)	2,920,699	(1,755,467)
Interest income (Notes 6, 9 and 23)	(3,070,748)	(821,219)	(2,587,798)
Accretion expense (Note 17)	2,070,184	1,869,946	2,383,253
Net unrealized foreign exchange loss (gain)	(1,473,215)	(145,835)	497,916
Fair value changes on financial assets at fair value			
through profit or loss (Note 7)	47,138	(55,641)	708,509
Loss (gain) on disposal of property and			
equipment		61,160	_
Operating income before working capital changes	282,514,464	137,121,754	26,129,436
Decrease (increase) in:			
Receivables	6,927,026	(15,219,070)	40,545,334
Crude oil inventory	(1,820,516)	22,473,648	(23,926,774)
Other current assets	168,341,785	(15,355,286)	33,552
Increase (decrease) in:			
Accounts payable and accrued expenses	79,976,157	12,063,515	(27,498,577)
Cash generated from (used in) operations	535,938,916	141,084,561	15,282,971
Interest received	2,963,288	813,348	2,809,846
Income taxes paid	(609,000)	(600,000)	(600,000)
Net cash provided by operating activities	538,293,204	141,297,909	17,492,817
CASH FLOWS FROM INVESTING ACTIVITIES	(221 002 050)	(4.004.227)	(45.01.4.021)
Additions of property and equipment (Note 10)	(221,983,870)	(4,094,337)	(45,914,931)
Dividends received (Notes 7 and 12)	36,079,047	150,964,534	71,770
Decrease (increase) in:	(0 <b>E</b> (0 000)	551 00°	1.054.101
Other noncurrent assets	(8,568,000)	571,338	1,954,101
Due from related parties	(1,625,880)	814,356	(954,252)
Deferred oil exploration costs	(208,597,575)	(59,035,023)	(39,915,658)
Additional investments in subsidiaries (Notes 12			
and 23)		(74,700,000)	_
Net cash provided by (used in) investing activities	( <b>P</b> 404,696,278)	14,520,868	(84,758,970)

(Forward)



**Years Ended December 31** 2022 2021 2020 **CASH FLOWS FROM FINANCING ACTIVITIES** Payments of loans (Note 16) (P500,000,000) (P307,000,000) (P418,500,000) 561,000,000 268,500,000 378,500,000 Proceeds from loans (Note 16) Interest paid (10,887,706)(11,940,323)(18,070,172)Dividends paid (28,435,593)(50,440,323)(58,070,172) Net cash provided by (used in) financing activities 21,676,701 NET EFFECT OF FOREIGN EXCHANGE RATE **CHANGES ON CASH AND CASH EQUIVALENTS** 1,473,216 145,835 (497,916)NET INCREASE (DECREASE) IN CASH AND **CASH EQUIVALENTS** 156,746,843 105,524,289 (125,834,241)CASH AND CASH EQUIVALENTS AT **BEGINNING OF YEAR** 159,364,562 53,840,273 179,674,514 CASH AND CASH EQUIVALENTS AT END OF YEAR (Note 6) **₽316,111,405 £**159,364,562 ₽53,840,273

See accompanying Notes to Parent Company Financial Statements.



#### NOTES TO PARENT COMPANY FINANCIAL STATEMENTS

#### 1. Corporate Information

PetroEnergy Resources Corporation (PERC or PetroEnergy or the Parent Company), formerly Petrotech Consultants, Inc., was organized on September 29, 1994 to provide specialized technical services to its then parent company, Petrofields Corporation, and to companies exploring for oil in the Philippines. PetroEnergy's shares of stock are publicly traded in the Philippine Stock Exchange (PSE).

In 1997, PERC simultaneously adopted its present name and changed its primary purpose to oil exploration and development and mining activities. Subsequently in 1999, PERC assumed Petrofields' oil exploration contracts in the Philippines and the Production Sharing Contract covering the Etame discovery block in Gabon, West Africa.

On August 11, 2004, PERC's shares of stock were listed at the PSE by way of introduction.

In 2009, following the enactment of Republic Act No. 9513, otherwise known as the "Renewable Energy Act of 2008", PERC amended its articles of incorporation to include among its purposes the business of generating power from renewable sources such as, but not limited to, biomass, hydro, solar, wind, geothermal, ocean and such other renewable sources of power.

The registered office and principal place of business is 7th Floor, JMT Building, ADB Avenue, Ortigas Center, Pasig City.

The accompanying parent company financial statements were approved and authorized for issue by the Board of Directors (BOD) on April 17, 2023.

#### 2. Basis of Preparation

#### **Basis of Preparation**

The accompanying financial statements have been prepared under the historical cost basis, except for financial assets carried at fair value through profit or loss (FVTPL) which are measured at fair value and crude oil inventory which is valued at net realizable value (NRV).

The financial statements are presented in Philippine Peso (PHP or  $\mathbb{P}$ ), which is also the Parent Company's functional currency. All amounts are rounded to the nearest PHP unless otherwise stated.

#### Statement of Compliance

The parent company financial statements have been prepared in accordance with Philippine Financial Reporting Standards (PFRSs).

The Parent Company also prepares and issues consolidated financial statements for the same period as the parent company financial statements, presented in compliance with PFRSs, which can be obtained from the Parent Company's registered office address mentioned in Note 1. The parent company financial statements must be read in conjunction with the consolidated financial statements.



#### 3. Changes in Accounting Policies and Disclosures

The accounting policies adopted are consistent with those of the previous financial year, except that the Parent Company has adopted the new accounting pronouncements starting January 1, 2022. Adoption of these pronouncements did not have any significant impact on the Parent Company's financial position or performance.

- Amendments to PFRS 3, Reference to the Conceptual Framework
- Amendments to PAS 16, Plant and Equipment: Proceeds before Intended Use
- Amendments to PAS 37, Onerous Contracts Costs of Fulfilling a Contract
- Annual Improvements to PFRSs 2018-2020 Cycle
  - Amendments to PFRS 1, First-time Adoption of Philippines Financial Reporting Standards, Subsidiary as a first-time adopter

    Amendments to PFRS 9, Financial Instruments, Fees in the '10 per cent' test for derecognition of financial liabilities
  - Amendments to PAS 41, Agriculture, Taxation in fair value measurements

New Accounting Standards, Interpretations and Amendments Effective Subsequent to December 31, 2022

Pronouncements issued but not yet effective are listed below. The Parent Company does not expect that the future adoption of the said pronouncements to have a significant impact on its financial statements.

Effective beginning on or after January 1, 2023

- Amendments to PAS 12, Deferred Tax related to Assets and Liabilities arising from a Single Transaction
- Amendments to PAS 8, Definition of Accounting Estimates
- Amendments to PAS 1 and PFRS Practice Statement 2, Disclosure of Accounting Policies

Effective beginning on or after January 1, 2024

- Amendments to PAS 1, Classification of Liabilities as Current or Non-current
- Amendments to PFRS 16, Lease Liability in a Sale and Leaseback

Effective beginning on or after January 1, 2025

• PFRS 17, Insurance Contracts

Deferred effectivity

• Amendments to PFRS 10, Consolidated Financial Statements, and PAS 28, Sale or Contribution of Assets between an Investor and its Associate or Joint Venture

The Parent Company continues to assess the impact of the above new and amended accounting standards and interpretations effective subsequent to 2022 on the Parent Company's financial statements in the period of initial application. Additional disclosures required by these amendments will be included in the parent company financial statements when these amendments are adopted.



#### 4. Summary of Significant Accounting Policies

#### Cash and Cash Equivalents

Cash includes cash on hand and in banks (demand deposits). Cash equivalents are short-term, highly liquid investments that are readily convertible to known amounts of cash with original maturities of three (3) months or less from the dates of acquisition and that are subject to an insignificant risk of change in value.

#### Financial Instruments

A financial instrument is any contract that gives rise to a financial asset of one entity and a financial liability or equity instrument of another entity.

#### Financial assets - Initial recognition and measurement

Financial assets are classified, at initial recognition, as subsequently measured at amortized cost, fair value through other comprehensive income (FVOCI), and FVTPL.

The classification of financial assets at initial recognition depends on the financial asset's contractual cash flow characteristics and the Parent Company's business model for managing them. The Parent Company initially measures a financial asset at its fair value plus, in the case of a financial asset not at fair value through profit or loss, transaction costs.

In order for a financial asset to be classified and measured at amortized cost or fair value through OCI, it needs to give rise to cash flow that are 'solely payments of principal and interest (SPPI)' on the principal amount outstanding. This assessment is referred to as the SPPI test and is performed at an instrument level.

The Parent Company's business model for managing financial assets refers to how it manages its financial assets in order to generate cash flows. The business model determines whether cash flows will result from collecting contractual cash flows, selling the financial assets, or both.

#### Subsequent measurement

For purposes of subsequent measurement, financial assets are classified in four categories:

- Financial assets at amortized cost (debt instruments)
- Financial assets at FVOCI with recycling of cumulative gains and losses (debt instruments)
- Financial assets designated at FVOCI with no recycling of cumulative gains and losses upon derecognition (equity instruments)
- Financial assets at FVTPL

The Parent Company has no financial asset classified as financial assets at FVOCI.

#### Financial assets at amortized cost (debt instruments)

This category is the most relevant to the Parent Company. The Parent Company measures financial assets at amortized cost if both of the following conditions are met:

- The financial asset is held within a business model with the objective to hold financial assets in order to collect contractual cash flows; and
- The contractual terms of the financial asset give rise on specified dates to cash flows that are solely payments of principal and interest on the principal amount outstanding.



Financial assets at amortized cost are subsequently measured using the effective interest (EIR) method and are subject to impairment. Gains and losses are recognized in profit or loss when the asset is derecognized, modified or impaired.

The Parent Company's financial assets at amortized cost include cash and cash equivalents, receivables and restricted cash.

#### Financial assets at FVTPL

Financial assets at FVTPL include financial assets held for trading, financial assets designated upon initial recognition at FVTPL, or financial assets mandatorily required to be measured at fair value. Financial assets are classified as held for trading if they are acquired for the purpose of selling or repurchasing in the near term. Derivatives, including separated embedded derivatives, are also classified as held for trading unless they are designated as effective hedging instruments. Financial assets with cash flows that are not solely payments of principal and interest are classified and measured at fair value through profit or loss, irrespective of the business model. Notwithstanding the criteria for debt instruments to be classified at amortized cost or at FVTOCI, as described above, debt instruments may be designated at FVTPL on initial recognition if doing so eliminates, or significantly reduces, an accounting mismatch.

Financial assets at FVTPL are carried in the parent company statement of financial position at fair value with net changes in fair value recognized in the parent company statement of profit or loss.

This category includes derivative instruments and listed equity investments which the Parent Company had not irrevocably elected to classify at fair value through OCI. Dividends on listed equity investments are also recognized as other income in the parent company statement of profit or loss when the right of payment has been established.

The Parent Company's financial assets at FVTPL includes marketable equity securities and investment in golf club shares.

#### Impairment of financial assets

The Parent Company recognizes an allowance for ECLs for all debt instruments not held at FVTPL. ECLs are based on the difference between the contractual cash flows due in accordance with the contract and all the cash flows that the Parent Company expects to receive, discounted at an approximation of the original effective interest rate. The expected cash flows will include cash flows from the sale of collateral held or other credit enhancements that are integral to the contractual terms.

ECLs are recognized in two stages. For credit exposures for which there has not been a significant increase in credit risk since initial recognition, ECLs are provided for credit losses that result from default events that are possible within the next 12-months (a 12-month ECL). For those credit exposures for which there has been a significant increase in credit risk since initial recognition, a loss allowance is required for credit losses expected over the remaining life of the exposure, irrespective of the timing of the default (a lifetime ECL).

The Parent Company may consider a financial asset to be in default when internal or external information indicates that the Parent Company is unlikely to receive the outstanding contractual amounts in full before taking into account any credit enhancements held by the Parent Company. A financial asset is written off when there is no reasonable expectation of recovering the contractual cash flows.



#### Financial Liabilities - Initial recognition and measurement

Financial liabilities are classified, at initial recognition, as financial liabilities at FVTPL, financial liabilities at amortized cost (loans and borrowings) or as derivatives designated as hedging instruments in an effective hedge, as appropriate.

All financial liabilities are recognized initially at fair value and, in the case of loans and borrowings and payables, net of directly attributable transaction costs. The Parent Company does not have financial liabilities at FVTPL.

#### Subsequent measurement

After initial recognition, interest-bearing loans and borrowings are subsequently measured at amortized cost using the EIR method. Gains and losses are recognized in profit or loss when the liabilities are derecognized as well as through the EIR amortization process.

Amortized cost is calculated by taking into account any discount or premium on acquisition and fees or costs that are an integral part of the EIR. The EIR amortization is included as finance costs in the parent company statement of comprehensive income.

The Parent Company's loans and borrowings include accounts payable and accrued expenses, excluding statutory liabilities, and loans payable.

#### Derecognition of Financial Assets and Financial Liabilities

#### Financial assets

A financial asset (or where applicable, a part of a financial asset or part of a group of similar financial assets) is derecognized when:

- the rights to receive cash flows from the asset have expired;
- the Parent Company retains the rights to receive cash flows from the asset, but has assumed an obligation to pay them in full without material delay to a third party under a "pass-through" arrangement; or
- the Parent Company has transferred its right to receive cash flows from the asset and either (a) has transferred substantially all the risks and rewards of the asset, or (b) has neither transferred nor retained substantially all the risks and rewards of the asset but has transferred control of the asset.

When the Parent Company has transferred its rights to receive cash flows from an asset and has neither transferred nor retained substantially all the risks and rewards of the asset nor transferred control of the asset, the asset is recognized to the extent of the Parent Company's continuing involvement in the asset. Continuing involvement that takes the form of a guarantee over the transferred asset is measured at the lower of the original carrying amount of the asset and the maximum amount of consideration that the Parent Company could be required to repay.

#### Financial liabilities

A financial liability is derecognized when the obligation under the liability is discharged, cancelled or has expired.

Where an existing financial liability is replaced by another from the same lender on substantially different terms, or the terms of an existing liability are substantially modified, such an exchange or modification is treated as a derecognition of the original liability and the recognition of a new liability, and the difference in the respective carrying amounts is recognized in profit or loss.



#### Offsetting of Financial Instruments

Financial assets and financial liabilities are set off and the net amount is reported in the parent company statement of financial position if there is a currently enforceable legal right to offset the recognized amounts and there is an intention to settle on a net basis, or to realize the asset and settle the liability simultaneously.

#### Fair Value Measurement

Fair value is the price that would be received to sell an asset or paid to transfer a liability in an orderly transaction between market participants at the measurement date. The fair value measurement is based on the presumption that the transaction to sell the asset or transfer the liability takes place either:

- In the principal market for the asset or liability, or
- In the absence of a principal market, in the most advantageous market for the asset or liability

The principal or the most advantageous market must be accessible to by the Parent Company. The fair value of an asset or a liability is measured using the assumptions that market participants would use when pricing the asset or liability, assuming that market participants act in their economic best interest.

The Parent Company uses valuation techniques that are appropriate in the circumstances and for which sufficient data are available to measure fair value, maximizing the use of relevant observable inputs and minimizing the use of unobservable inputs.

All assets and liabilities for which fair value is measured or disclosed in the parent company financial statements are categorized within the fair value hierarchy, described as follows, based on the lowest level input that is significant to the fair value measurement as a whole:

- Level 1 Quoted (unadjusted) market prices in active markets for identical assets or liabilities
- Level 2 Valuation techniques for which the lowest level input that is significant to the fair value measurement is directly or indirectly observable
- Level 3 Valuation techniques for which the lowest level input that is significant to the fair value measurement is unobservable

For assets and liabilities that are recognized in the parent company financial statements on a recurring basis, the Parent Company determines whether transfers have occurred between Levels in the hierarchy by re-assessing categorization (based on the lowest level input that is significant to the fair value measurement as a whole) at the end of each reporting period.

#### Crude Oil Inventory

Crude oil inventory is stated at NRV at the time of production. NRV is the estimated selling price less cost to sell. The estimated selling price is the market values of crude oil inventory at the time of production.

#### Other Current Assets

Other current assets mainly consist of prepayments and restricted cash. Prepayments are expenses paid in advance and recorded as asset before these are utilized. This account comprises prepaid expenses and prepaid taxes. The prepaid expenses are apportioned over the period covered by the payment and charged to the appropriate accounts in profit or loss when incurred and the prepaid taxes represent amount withheld by the Parent Company's customers. Prepaid taxes are deducted from income tax payable. Prepayments that are expected to be realized for a period of no more than 12 months after the financial reporting period are classified as current assets, otherwise, these are classified as noncurrent



assets. Restricted cash is recognized when the Parent Company reserves a portion of its cash for a specific purpose and that there are contractual restrictions directly related to the use of and access of the bank accounts. This includes cash held under escrow accounts. Restricted cash that are expected to be used for a period of no more than 12 months after the financial reporting period are classified as current assets, otherwise, these are classified as noncurrent assets.

#### Property and Equipment

Property and equipment are stated at cost less accumulated depletion, depreciation and any accumulated impairment losses. The initial cost of the property and equipment consists of its purchase price, including any import duties, taxes and any directly attributable costs of bringing the assets to its working condition and location for its intended use and abandonment costs.

Expenditures incurred after the fixed assets have been put into operation, such as repairs and maintenance, are normally charged to expense in the period in which the costs are incurred. In situations where it can be clearly demonstrated that the expenditures have resulted in an increase in the future economic benefits expected to be obtained from the use of an item of property and equipment beyond its originally assessed standard of performance, the expenditures are capitalized as an additional cost of property and equipment.

Depreciation of an item of property and equipment begins when it becomes available for use, i.e., when it is in the location and condition necessary for it to be capable of operating in the manner intended by management. Depreciation ceases at the earlier of the date that the item is classified as held for sale (or included in a disposal group that is classified as held for sale) in accordance with PFRS 5, *Non-current Assets Held for Sale and Discontinued Operations*, and the date the asset is derecognized.

Wells, platforms and other facilities are depleted using the unit-of-production method computed based on estimates of proved reserves. The depletion base includes the exploration and development cost of the producing oil fields.

Other property and equipment are depreciated and amortized using the straight-line method over the estimated useful lives of the assets as follows:

	Number of Years
Office condominium units	15
Office improvements	3
Transportation equipment	4
Office furniture and other equipment	2 - 3

The useful lives and depletion and depreciation method are reviewed periodically to ensure that the period and method of depletion, depreciation and amortization are consistent with the expected pattern of economic benefits from items of property and equipment.

Fully depreciated assets are retained in the accounts until they are no longer in use and no further depreciation is credited or charged to current operations.

When the assets are retired or otherwise disposed of, the cost and the related accumulated depreciation are removed from the accounts and any resulting gain or loss is reflected in the Parent Company statements of comprehensive income.

#### **Deferred Oil Exploration Costs**

The Parent Company follows the full cost method of accounting for exploration costs determined on the basis of each SC area. Under this method, all exploration costs relating to each SC are tentatively deferred pending determination of whether the area contains oil reserves in commercial quantities.



Deferred oil exploration costs are assessed at each reporting period for possible indications of impairment. This is to confirm the continued intent to develop or otherwise extract value from the discovery. When this is no longer the case or is considered as areas permanently abandoned, the costs are written off through the statement of comprehensive income. Exploration areas are considered permanently abandoned if the related permits of the exploration have expired and/or there are no definite plans for further exploration and/or development.

The exploration costs relating to the SC where oil in commercial quantities are discovered are subsequently reclassified to "Wells, platforms and other facilities" shown under "Property and equipment" account in the statements of financial position upon substantial completion of the development stage. On the other hand, all costs relating to an abandoned SC are written off in the year the area is permanently abandoned. SCs are considered permanently abandoned if the SCs have expired and/or there are no definite plans for further exploration and/or development.

#### **Investment Properties**

Investment properties consist of land held for capital appreciation. Land is stated at cost less any impairment in value.

The initial cost of the investment properties comprises of purchase price and any directly attributable costs of bringing the asset to its working condition.

Investment property is derecognized when either it has been disposed of or when the investment property is permanently withdrawn from use and no future economic benefit is expected from its disposal. Any gains or losses on the retirement or disposal of investment properties are recognized in profit or loss in the year of retirement or disposal.

Transfers are made to investment properties when, and only when, there is a change in use, evidenced by the end of owner-occupation, commencement of an operating lease to another party or by the end of construction or development. Transfers are made from investment properties when and only when, there is a change in use, evidenced by commencement of owner-occupation or commencement of development with a view to sell.

#### Investments in Subsidiaries

The Parent Company's investments in subsidiaries are accounted for using the cost method less any impairment in value. Subsidiaries are entities over which the Parent Company has control. Control is achieved when the Parent Company is exposed, or has rights, to variable returns from its involvement with the investee and has the ability to affect those returns through its power over the investee.

Specifically, the Parent Company controls an investee if and only it has:

- power over the investee (i.e. existing rights that give it the current ability to direct the relevant activities of the investee)
- exposure, or rights, to variable returns from its involvement with the investee, and
- the ability to use its power over the investee to affect its returns

When the Parent Company has less than a majority of the voting or similar rights of an investee, it considers all relevant facts and circumstances in assessing whether it has power over an investee, including:

- The contractual arrangement with the other vote holders of the investee
- Rights arising from other contractual arrangements
- The Parent Company's voting rights and potential voting rights



The Parent Company re-assesses whether or not it controls an investee if facts and circumstances indicate that there are changes to one or more of the three elements of control. Consolidation of a subsidiary begins when the Parent Company obtains control over the subsidiary and ceases when the Parent Company loses control of the subsidiary. Assets, liabilities, income and expenses of a subsidiary acquired or disposed of during the year are included in profit or loss from the date the Parent Company gains control until the date the Parent Company ceases to control the subsidiary.

#### Impairment of Nonfinancial Assets

The Parent Company assesses at each reporting date whether there is an indication that an asset (e.g. property and equipment, investment properties, deferred oil exploration costs, and investments in subsidiaries) may be impaired. If any such indication exists, or when annual impairment testing for an asset is required, the Parent Company estimates the asset's recoverable amount. An asset's recoverable amount is the higher of an asset's or cash-generating unit's fair value less costs to sell and its value in use and is determined for an individual asset, unless the asset does not generate cash inflows that are largely independent of those from other assets or group of assets.

Where the carrying amount of an asset exceeds its recoverable amount, the asset is considered impaired and is written down to its recoverable amount. In assessing value in use, the estimated future cash flows are discounted to their present value using a pre-tax discount rate that reflects current market assessments of the time value of money and the risks specific to the asset. In determining fair value less costs to sell, an appropriate valuation model is used. These calculations are corroborated by valuation multiples, quoted share prices for publicly traded companies or other available fair value indicators.

An assessment is made at each reporting date as to whether there is any indication that previously recognized impairment losses may no longer exist or may have decreased. If such indication exists, the Parent Company makes an estimate of recoverable amount. A previously recognized impairment loss is reversed only if there has been a change in the estimates used to determine the asset's recoverable amount since the last impairment loss was recognized. If that is the case, the carrying amount of the asset is increased to its recoverable amount. That increased amount cannot exceed the carrying amount that would have been determined, net of depreciation, had no impairment loss been recognized for the asset in prior years.

#### Capital Stock and Additional Paid-in Capital

The Parent Company records common stock at par value and additional paid-in capital in excess of the total contributions received over the aggregate par values of the equity shares. When the Parent Company issues more than one class of stock, a separate account is maintained for each class of stock and the number of shares issued. Incremental costs incurred directly attributable to the issuance of new shares are shown in equity as a deduction from proceeds, net of tax. When any member of the Parent Company purchases the Parent Company's capital stock (treasury shares), the consideration paid, including any attributable incremental costs, is deducted from equity attributable to the Parent Company's equity holders until the shares are cancelled, reissued or disposed of. Where such shares are subsequently sold or reissued, any consideration received, net of any directly attributable incremental transaction costs and the related tax effects is included in equity.

#### **Retained Earnings**

Retained earnings represent accumulated earnings and losses of the Parent Company less dividends declared and with consideration of any changes in accounting policies and adjustments applied retroactively. The retained earnings of the Parent Company are available for dividends only upon approval and declaration of the BOD. When the balance as of a reporting date is debit, the account is captioned as "Deficit".



Unappropriated retained earnings represent the portion which is free and can be declared as dividends to stockholders. Appropriated retained earnings represent the portion which has been restricted and therefore is not available for any dividend declaration.

#### Revenue Recognition

Revenue is recognized when the control of petroleum are transferred to the customer at an amount that reflects the consideration which the Parent Company expects to be entitled in exchange for those goods. The Parent Company has generally concluded that it is the principal in its revenue arrangements.

#### Oil revenues

Revenue from crude oil is recognized at a point in time when the control of the goods has transferred from the sellers (consortium) to the buyer at the delivery point. Revenue is measured at the fair value of the consideration received.

The revenue recognized from the sale of petroleum products pertains to the Parent Company's share in revenue from the joint operations. The revenue sharing is accounted for in accordance with PFRS 11.

#### Interest income

Interest income is recognized as the interest accrues taking into account the effective yield on the asset.

#### Management fee

Revenue from accounting, legal and other support services rendered to its subsidiaries are recognized when earned.

#### Costs and Expenses

#### Oil production

Oil production are costs incurred to produce and deliver crude oil inventory, including transportation, storage and loading, among others.

#### *General and administrative expenses*

General and administrative expenses constitute costs of administering the business. Costs and expenses are recognized as incurred.

#### Leases

Short-term leases and leases of low-value assets

The Parent Company applies the short-term lease recognition exemption to its short-term leases of parking slots and vehicles (i.e., those leases that have a lease term of 12 months or less from the commencement date and do not contain a purchase option). It also applies the leases of low-value assets recognition exemption to leases of storage units that are considered of low value (i.e., below \$\mathbb{P}250,000\$). Lease payments on short-term leases and leases of low-value assets are recognized as expense on a straight-line basis over the lease term.

#### **Income Taxes**

#### Current Tax

Current tax assets and liabilities for the current and prior periods are measured at the amount expected to be recovered from or paid to the taxation authorities. The tax rates and tax laws used to compute the amounts are those that are enacted or substantively enacted at the reporting date.

#### Deferred Tax

Deferred tax is provided using the balance sheet liability method on temporary differences at the reporting date between the tax bases of assets and liabilities and their carrying amounts for financial reporting purposes.



Deferred tax is recognized on differences between the carrying amounts of assets and liabilities in the financial statements and their corresponding tax bases (known as temporary differences). Deferred tax liabilities are recognized for all taxable temporary differences. Deferred tax assets are recognized for all deductible temporary differences, carryforward of unused tax credits from excess minimum corporate income tax (MCIT) over regular corporate income tax and unused net operating losses carryover (NOLCO), to the extent that it is probable that future taxable profit will be available against which the deductible temporary differences, and the carryforward of unused tax credits from excess MCIT and unexpired NOLCO can be utilized.

The carrying amounts of deferred tax assets are reviewed at each reporting date and reduced to the extent that it is no longer probable that sufficient future taxable income will be available to allow all or part of the deferred tax assets to be utilized. Unrecognized deferred tax assets are reassessed at each reporting date and are recognized to the extent that it has become probable that future taxable income will allow the deferred tax assets to be recovered.

Deferred tax assets and liabilities are measured at the tax rates that are applicable to the period when the asset is realized or the liability is settled, based on tax rates (and tax laws) that have been enacted or substantively enacted as of the statement of financial position date.

Deferred tax relating to items recognized outside profit or loss is recognized outside profit or loss. Deferred tax items are recognized in correlation to the underlying transaction either in profit or loss or other comprehensive income.

Deferred tax assets and deferred tax liabilities are offset if a legally enforceable right exists to set off current tax assets against current tax liabilities and the deferred taxes relate to the same taxable entity and the same taxation authority.

#### Retirement benefits

The cost of providing benefits under the defined benefit plans is actuarially determined using the projected unit credit method. The net defined benefit liability or asset is the aggregate of the present value of the defined benefit obligation at the end of the reporting period reduced by the fair value of plan assets (if any), adjusted for any effect of limiting a net defined benefit asset to the asset ceiling. The asset ceiling is the present value of any economic benefits available in the form of refunds from the plan or reductions in future contributions to the plan.

Defined benefit costs comprise the following:

- Service costs
- Net interest on the net defined benefit liability or asset
- Remeasurements of net defined benefit liability or asset

Service costs which include current service costs, past service costs and gains or losses on non-routine settlements are recognized as expense in the statements of comprehensive income. Past service costs are recognized when plan amendment or curtailment occurs. These amounts are calculated periodically by independent qualified actuary.

Net interest on the net defined benefit liability or asset is the change during the period in the net defined benefit liability or asset that arises from the passage of time which is determined by applying the discount rate based on government bonds to the net defined benefit liability or asset. Net interest on the net defined benefit liability or asset is recognized as expense or income in the statements of comprehensive income.



Remeasurements comprising actuarial gains and losses, return on plan assets and any change in the effect of the asset ceiling (excluding net interest on defined benefit liability) are recognized immediately in OCI in the period in which they arise. Remeasurements are not reclassified to statements of comprehensive income in subsequent periods. All remeasurements recognized in OCI account "Remeasurement loss on net accrued retirement liability" are not reclassified to another equity account in subsequent periods.

Plan assets are assets that are held by a long-term employee benefit fund. Plan assets are not available to the creditors of the Parent Company, nor can they be paid directly to the Parent Company. Fair value of plan assets is based on market price information. When no market price is available, the fair value of plan assets is estimated by discounting expected future cash flows using a discount rate that reflects both the risk associated with the plan assets and the maturity or expected disposal date of those assets (or, if they have no maturity, the expected period until the settlement of the related obligations).

The Parent Company's right to be reimbursed of some or all of the expenditure required to settle a defined benefit obligation is recognized as a separate asset at fair value when and only when reimbursement is virtually certain.

#### Asset Retirement Obligation (ARO)

The Parent Company is legally required to share in the abandonment costs associated with the oilfields. The Parent Company recognizes the fair value of the liability for this obligation and capitalizes the present value of these costs as part of the balance of the related property and equipment accounts, which are depleted using the unit-of-production method computed based on estimates of proved reserves, or written off as a result of impairment of the related asset.

The Parent Company amortizes ARO liability using the EIR method and recognizes accretion expense over the service contract term in profit or loss.

The Parent Company regularly assesses the provision for ARO and adjusts the related liability.

#### Value-Added Tax (VAT)

Revenues, expenses and assets are recognized net of the amount of VAT, if applicable.

When VAT from sales of goods or services (output VAT) exceeds VAT passed on from purchases of goods or services (input VAT), the excess is recognized as payable in the statement of financial position. When VAT passed on from purchases of goods or services (input VAT) exceeds VAT from sales of goods and/or services (output VAT), the excess is recognized as an asset in the statement of financial position as part of "Other noncurrent assets" to the extent of the recoverable amount.

#### Foreign Currency-denominated Transactions

Transactions in foreign currencies are initially recorded using the applicable exchange rate at the date of the transaction. Monetary assets and liabilities denominated in foreign currencies are translated using the applicable exchange rate at the reporting date. Differences arising from translation of monetary assets and liabilities are taken to "Net unrealized foreign exchange gain (loss)".

#### Earnings Per Share (EPS)

Basic earnings per share is computed on the basis of the weighted average number of shares outstanding during the year after giving retroactive effect to any stock split or stock dividends declared and stock rights exercised during the current year, if any.



Diluted earnings per share is computed on the basis of the weighted average number of shares outstanding during the year plus the weighted average number of ordinary shares that would be issued on the conversion of all the dilutive potential ordinary shares into ordinary shares.

The Parent Company does not have potentially dilutive common stock.

#### Segment Reporting

The Parent Company has only one reportable segment that is engaged in the oil and mineral exploration, development and production. Financial information on business segments is presented in Note 26 to the financial statements.

#### **Provisions and Contingencies**

Provisions are recognized when the Parent Company has a present obligation (legal or constructive) as a result of a past event, it is probable that an outflow of resources embodying economic benefits will be required to settle the obligation and a reliable estimate can be made of the amount of the obligation. Where the Parent Company expects a provision to be reimbursed, the reimbursement is recognized as a separate asset but only when the reimbursement is virtually certain. If the effect of the time value of money is material, provisions are determined by discounting the expected future cash flows at a pretax rate that reflects current market assessments of the time value of money and, where appropriate, the risks specific to the liability. Where discounting is used, the increase in the provision due to the passage of time is recognized as an interest expense. Provisions are reviewed at each reporting date and adjusted to reflect the current best estimate.

Contingent liabilities are not recognized in the financial statements. They are disclosed unless the possibility of an outflow of resources embodying economic benefits is remote. Contingent assets are not recognized in the financial statements but are disclosed when an inflow of economic benefits is probable. Contingent assets are assessed continually to ensure that developments are appropriately reflected in the financial statements. If it has become virtually certain that an inflow of economic benefits will arise, the asset and the related income are recognized in the financial statements.

#### **Events After the Reporting Period**

Post year-end events up to the date of the auditors' report that provide additional information about the Parent Company's situation at the reporting date (adjusting events) are reflected in the financial statements, if any. Post year-end events that are not adjusting events are disclosed in the notes to financial statements when material.

#### 5. Significant Accounting Judgments, Estimates and Assumptions

The preparation of the Parent Company financial statements in compliance with PFRS requires the Parent Company to make judgments, estimates and assumptions that affect the reported amounts of assets, liabilities, income and expenses and disclosure of contingent assets and contingent liabilities. Future events may occur which will cause the assumptions used in arriving at the estimates to change. The effects of any change in judgments, estimates and assumptions are reflected in the Parent Company financial statements, as they become reasonably determinable.

Judgments, estimates and assumptions are continually evaluated and are based on historical experience and other factors, including expectations of future events that are believed to be reasonable under the circumstances.



#### **Judgments**

In the process of applying the Parent Company's accounting policies, management has made the following judgments, apart from those involving estimations, which has the most significant effect on the amounts recognized in the Parent Company financial statements:

#### Determination of Functional Currency

The Parent Company determines the functional currency based on economic substance of underlying circumstances relevant to the Parent Company. The functional currency has been determined to be the PHP based on the economic substance of the Parent Company's business circumstances.

#### Capitalization of Deferred Oil Exploration Costs

Initial capitalization of costs is based on management's judgment that technological and economic feasibility is confirmed, usually when a product development project has reached a defined milestone according to an established project management model. If the accounting policy on capitalization of development costs are not met, such costs are expensed. As of December 31, 2022 and 2021, the carrying value of deferred oil explorations costs amounted to \$\mathbb{P}311.88\$ million and \$\mathbb{P}115.81\$ million, respectively (see Note 11).

#### **Estimates and Assumptions**

The key assumptions concerning the future and other key sources of estimation uncertainty at the reporting date that have a significant risk of causing a material adjustment to the carrying amounts of assets and liabilities within the next financial year are discussed below.

#### Impairment of investments in subsidiaries

The Parent Company assesses at the end of each reporting period whether there is any indication that its investments in subsidiaries may be impaired. If any such indication exists, the Parent Company estimates the recoverable amount of the asset.

The factors that the Parent Company considers important which could trigger an impairment review include the following:

- Significant underperformance relative to expected historical or projected future operating results;
- Significant changes in the manner of use of the acquired assets or the strategy for overall business; and
- Significant negative industry or economic trends.

No indication of impairment was noted in 2022 and 2021. As of December 31, 2022 and 2021, the carrying value of investments in subsidiaries amounted to \$\mathbb{P}2.17\$ billion for both years. As of December 31, 2022 and 2021, allowance for impairment loss on investment in a dormant subsidiary amounted to \$\mathbb{P}2.86\$ million (see Note 12).

#### Estimation of Proved and Probable Oil Reserves

The Parent Company assesses its estimate of proved and probable reserves on an annual basis. The estimate is based on the technical assumptions and is calculated in accordance with accepted volumetric methods, specifically the probabilistic method of estimation. Probabilistic method uses known geological, engineering and economic data to generate a range of estimates and their associated probabilities.

All proved and probable reserve estimates are subject to revision, either upward or downward, based on new information, such as from development drilling and production activities or from changes in economic factors, including product prices, contract terms or development plans. Estimates of reserves for undeveloped or partially developed fields are subject to greater uncertainty over their future life



than estimates of reserves for fields that are substantially developed and depleted. Estimated oil reserves are utilized in the impairment testing and the calculation of depletion expense using the unit of production method of the investments.

As of December 31, 2022 and 2021, the carrying value of "Wells, Platforms and other Facilities" under "Property and Equipment" amounted to \$\mathbb{P}763.83\$ million and \$\mathbb{P}658.72\$ million, respectively (see Note 10).

Impairment of Wells, Platforms and other Facilities and Deferred Oil Exploration Costs

The Parent Company assesses at each reporting date, whether there is an indication that an asset may be impaired. If any indication exists, or when annual impairment testing for an asset is required, the Parent Company estimates the asset's recoverable amount. An asset's recoverable amount is the higher of an asset's or cash-generating unit's (CGU) fair value less cost of disposal and its value in use.

The recoverable amount is the higher of an asset's or cash-generating unit's (CGU) fair value less cost of disposal and its value in use. The fair value less cost of disposal is the amount obtainable from the sale of an asset in an arm's length transaction while value in use is the present value of estimated future cash flows expected to arise from the continuing use of an asset or CGU and from its disposal at the end of its useful life.

In determining the present value of estimated future cash flows expected to be generated from the continued use of an asset or CGU, the Parent Company is required to make estimates and assumptions that can materially affect the Parent Company's financial statements.

Facts and circumstances that would require an impairment assessment as set forth in PFRS 6, *Exploration for and Evaluation of Mineral Resources*, are as follows:

- The period for which the Parent Company has the right to explore in the specific area has expired or will expire in the near future, and is not expected to be renewed;
- Substantive expenditure on further exploration for and evaluation of mineral resources in the specific area is neither budgeted nor planned;
- Exploration for and evaluation of mineral resources in the specific area have not led to the discovery of commercially viable quantities of mineral resources and the entity has decided to discontinue such activities in the specific area; and
- Sufficient data exist to indicate that, although a development in the specific area is likely to proceed, the carrying amount of the exploration and evaluation asset is unlikely to be recovered in full from successful development or by sale.

There are no indicators of impairment that would trigger impairment review in 2022 and 2021 other than those mentioned below.

#### a. Gabon, West Africa

The Parent Company believes that the fluctuation in crude oil prices in the market, political risks in Gabon, discount rates and changes in other assumptions such as change in production profile which is based on continued production until the term of the existing Exploration Production Sharing Contract ("EPSC") are indicators that the assets might be impaired or if there is reversal of prior impairment loss.

In 2018, the Gabonese Government allowed the sixth amendment to the EPSC that extends the exploitation period for the production licenses by ten (10) years, or from September 2018 until September 2028, extendible by five (5) years and by a final extension of 5 more years. The extension of the EPSC will allow the consortium to maximize the use of the existing facilities that are already in place to increase or maintain production until the field's extended life (see Note 10).



#### b. SC 14-C2 - West Linapacan

SC 14-C2 has not yet expired and was granted with a 15-year extension of the SC as approved by the DOE from December 18, 2010 to December 18, 2025. The SC 14-C2 consortium proceeded with a third-party technical evaluation to assess potential production opportunities. With the SC nearing its expiration in December 2025, the assets were tested for impairment.

#### c. SC 6A - Octon-Malajon Block

In March 31, 2021, Philodrill, the operator, gave notice to the DOE that the Joint Venture has elected not to enter the 12th year of the final 15-year term of SC 61 and consequently surrender the Service Contract.

#### d. Impairment loss (reversal)

In assessing whether impairment is required, the carrying value of the asset is compared with its recoverable amount. The recoverable amount is the higher of the asset's fair value less costs to sell and value in use. Given the nature of the Parent Company's activities, information on the fair value of an asset is usually difficult to obtain unless negotiations with potential purchasers or similar transactions are taking place. Consequently, unless indicated otherwise, the recoverable amount used in assessing the impairment loss is value in use.

The Parent Company estimates value in use using a discounted cash flow model using a discount rate of 14.64% and 10.00% as of December 31, 2022 and 2021, respectively.

The Parent Company recognized impairment (reversal of impairment) loss for the years ended December 31, 2022 and 2021 (nil in 2020) presented on a net basis:

	2022	2021
Wells, platforms and other facilities – net (Note 10)	(P11,893,541)	₽22,489,016
Deferred oil exploration costs – net (Note 11)	594,172	141,834,278
	(P11,299,369)	₽164,323,294

As of December 31, 2022 and 2021, the net carrying value of the assets forming part of the CGU are as follows:

	2022	2021
Wells, platforms and other facilities (Note 10)	P763,828,912	₽658,719,269
Production license (Note 14)	26,582,207	31,205,200
Deferred oil exploration costs (Note 11)	246,707,152	87,425,850
	P1,037,118,271	₽777,350,319

#### Estimation of asset retirement obligation

The Parent Company has a legal obligation to share in the abandonment costs associated with the oilfields. The Parent Company recognizes the present value of the obligation in its share in the abandonment costs and capitalizes the present value of this cost as part of the balance of the related property and equipment, which are depleted using the unit-of-production method computed based on estimates of proved reserves.

Cost estimates expressed at projected price levels at the date of the estimate are discounted using a rate of 7.13% and 4.59% as of December 31, 2022 and 2021, respectively, to take into account the timing of payments. Each year, the provision is increased to reflect the accretion of discount and to accrue an estimate for the effects of inflation, with charges being recognized as accretion expense (see Note 17).



Changes in the asset retirement obligation that result from a change in the current best estimate of cash flow required to settle the obligation or a change in the discount rate are added to (or deducted from) the amount recognized as the related asset and the periodic unwinding of the discount on the liability is recognized in profit or loss as it occurs.

While the Parent Company has made its best estimate in establishing the asset retirement obligation, because of potential changes in technology as well as safety and environmental requirements, plus the actual time scale to complete decommissioning activities, the ultimate provision requirements could either increase or decrease significantly from the Parent Company's current estimates. The amounts and timing of recorded expenses for any period would be affected by changes in these factors and circumstances.

The Parent Company's asset retirement obligation amounted to \$\mathbb{P}41.73\$ million and \$\mathbb{P}62.19\$ million as of December 31, 2022 and 2021, respectively (see Note 17).

#### Estimation of retirement benefits

The cost of defined benefit pension plans and the present value of the pension obligation are determined using actuarial valuation. The actuarial valuation involves making various assumptions including determination of discount rates and future salary increases, among others. Due to the complexity of the valuation, the underlying assumptions and its long-term nature, defined benefit obligations are highly sensitive to changes in these assumptions. All assumptions are reviewed at the end of each accounting period. The net pension liability (asset) amounted to (\$\P\$10.26 million) and \$\P\$2.88 million as of December 31, 2022 and 2021, respectively (see Note 19).

#### Recognition of deferred tax assets

The Parent Company reviews the carrying amounts of deferred tax assets at each reporting date and reduces them to the extent that it is no longer probable that sufficient future taxable profit will be available to allow all or part of the deferred tax assets to be utilized.

As of December 31, 2022 and 2021, the Parent Company did not recognize deferred tax assets on certain temporary differences, NOLCO and MCIT as the Parent Company believes that it may not be probable that sufficient taxable income will be available in the near foreseeable future against which the tax benefits can be realized prior to their expiration (see Note 20).

#### 6. Cash and Cash Equivalents

	2022	2021
Cash on hand and in banks	P36,689,565	₽130,681,179
Cash equivalents	279,421,840	28,683,383
	P316,111,405	₽159,364,562

Cash in banks earn interest at the prevailing bank deposit rates. Cash equivalents earn interest at the prevailing short-term placement rates.

Interest income earned on cash in banks and cash equivalents amounted to ₱2.98 million, ₱0.09 million and ₱0.54 million in 2022, 2021 and 2020, respectively.



#### 7. Financial Assets at FVTPL

	2022	2021
Marketable equity securities	<b>P</b> 6,770,090	₽6,817,228
Investment in golf club shares	770,000	770,000
	<b>₽7,540,090</b>	₽7,587,228

Net gain (loss) on fair value changes on financial assets at FVTPL included in the parent company profit or loss amounted to (\$\mathbb{P}0.05\$ million), \$\mathbb{P}0.06\$ million and (\$\mathbb{P}0.71\$ million) in 2022, 2021 and 2020, respectively. Dividend income received from equity securities amounted to \$\mathbb{P}79,047\$, \$\mathbb{P}38,134\$ and \$\mathbb{P}71,770\$ in 2022, 2021 and 2020, respectively.

#### 8. Receivables

	2022	2021
Accounts receivable from:		
Consortium operator	<b>£</b> 41,055,254	<b>₽</b> 47,982,278
Due from related parties (Note 23)	1,765,776	139,897
Others	57,816	57,815
Interest receivable	146,359	38,900
	43,025,205	48,218,890
Less allowance for doubtful accounts	2,682,453	2,682,452
	P40,342,752	₽45,536,438

The Parent Company's receivables are mainly due from consortium operator and are due within one (1) year.

#### 9. Other Current Assets

	2022	2021
Restricted cash	P20,926,811	₽157,754,239
Prepaid taxes	4,321,601	6,762,091
Prepaid expenses	2,216,300	2,189,745
Advances to suppliers	453,612	11,166,714
Refundable deposits	448,721	349,721
Supplies	99,580	99,580
	P28,466,625	₽178,322,090

The Parent Company's restricted cash consists of the following:

Restricted cash - Share in Etame escrow fund (current portion)

As of December 31, 2022, this represents Parent Company's share in the current portion of the Abandonment Fund related to FPSO decommissioning and Etame Field Asset Retirement Obligations. These funds were released from the escrow account in February 2023.

As of December 31, 2021, this balance includes escrow to secure payment and discharge of the Parent Company's obligations and liabilities under the FPSO contract amounting to \$\mathbb{P}3.03\$ million.



Restricted cash – Stock Rights Offering (SRO)

Restricted cash pertains to the remaining unused portion of the SRO Proceeds held under an escrow account amounting to \$\textstyle{2}154.55\$ million as of December 31, 2021. On April 18, 2022, the remaining SRO funds were withdrawn from the escrow account and will be used to pay loans and interest.

Interest income earned on restricted cash amounted to \$\mathbb{P}\$.09 million, \$\mathbb{P}\$0.73 million and \$\mathbb{P}\$1.87 million in 2022, 2021 and 2020, respectively.

#### 10. Property and Equipment

			2022		
	Wells,	Office		Office	
	Platforms	Condominium		Furniture and	
	and Other		Transportation	Other	
<u> </u>	Facilities	Improvements	Equipment	Equipment	Total
Cost	D2 222 251 170	D41 500 007	D27 269 020	D27 279 702	D2 217 (90 7(0
Balances at beginning of year Additions	P2,222,351,170 207,643,520	P41,590,986 792,416	<b>P27,368,920</b> 17,738,407	2,414,608	P2,317,689,769 228,588,951
Change in ARO estimate (Note 17)		7,7410	17,730,407	2,414,000	(29,140,538)
Balances at end of year	2,400,854,152	42,383,402	45,107,327	28,793,301	2,517,138,182
	2,100,001,102	12,000,102	10,107,027	20,770,001	2,017,100,102
Accumulated depletion and depreciation					
Balances at beginning of year	1,382,485,759	40,719,915	20,335,711	21,748,542	1,465,289,927
Butunees at beginning of year	85,286,880	-	-	-	85,286,880
Depletion	,,				_
Depreciation (Note 22)	_	452,985	3,698,309	2,676,322	6,827,616
Balances at end of year	1,467,772,639	41,172,900	24,034,020	24,424,864	1,557,404,423
Accumulated impairment					
losses					
Balances at the beginning of the	101 147 143				101 147 143
year	181,146,142	_	_	_	181,146,142
Impairment reversal (Note 5) Balances at the end of the year	(11,893,541) 169,252,601				(11,893,541) 169,252,601
Net book values	P763,828,912	P1,210,502	P21,073,307	P4,368,437	P790,481,158
Net book values	£703,020,912	£1,210,302	F21,075,507	14,300,437	1770,401,130
			2021		
	Wells,	Office		Office	
	Platforms	Condominium	_	Furniture and	
	and Other	Unit and	Transportation	Other	m . 1
<u> </u>	Facilities	Improvements	Equipment	Equipment	Total
Cost Balances at beginning of year	₽2,228,718,206	₽41,574,869	₽20,074,920	D27 122 262	₽2,317,501,257
Additions	1,086,049	348,568	7,294,000	1,133,358	9,861,975
Disposal	1,000,049	,	7,294,000		(2,220,378)
	_	(337.451)	_	(1 XX / 97 / )	
1	(7.453.085)	(332,451)	_	(1,887,927)	
Change in ARO estimate (Note 17)			27.368.920		(7,453,085)
Change in ARO estimate (Note 17) Balances at end of year Accumulated depletion and	(7,453,085) 2,222,351,170	` ' '	27,368,920	( , , , ,	
Change in ARO estimate (Note 17)  Balances at end of year  Accumulated depletion and depreciation	2,222,351,170	41,590,986		26,378,693	(7,453,085) 2,317,689,769
Change in ARO estimate (Note 17)  Balances at end of year  Accumulated depletion and depreciation  Balances at beginning of year	2,222,351,170 1,305,972,395		27,368,920		(7,453,085) 2,317,689,769 1,388,761,579
Change in ARO estimate (Note 17)  Balances at end of year  Accumulated depletion and depreciation  Balances at beginning of year  Depletion	2,222,351,170	40,839,701	19,940,660	26,378,693 22,008,823	(7,453,085) 2,317,689,769 1,388,761,579 76,513,364
Change in ARO estimate (Note 17)  Balances at end of year  Accumulated depletion and depreciation  Balances at beginning of year  Depletion  Depreciation (Note 22)	2,222,351,170 1,305,972,395	40,839,701 212,665		26,378,693 22,008,823 1,566,486	(7,453,085) 2,317,689,769 1,388,761,579 76,513,364 2,174,202
Change in ARO estimate (Note 17)  Balances at end of year  Accumulated depletion and depreciation  Balances at beginning of year  Depletion  Depreciation (Note 22)  Disposal	2,222,351,170 1,305,972,395 76,513,364	40,839,701 212,665 (332,451)	19,940,660 - 395,051	26,378,693 22,008,823 1,566,486 (1,826,767)	(7,453,085) 2,317,689,769 1,388,761,579 76,513,364 2,174,202 (2,159,218)
Change in ARO estimate (Note 17)  Balances at end of year  Accumulated depletion and depreciation  Balances at beginning of year  Depletion  Depreciation (Note 22)	2,222,351,170 1,305,972,395	40,839,701 212,665	19,940,660	26,378,693 22,008,823 1,566,486	(7,453,085) 2,317,689,769 1,388,761,579 76,513,364 2,174,202

(Forward)



Balances at the beginning of the					
year	₽158,657,126	₽–	₽-	₽-	₽158,657,126
Impairment loss (Note 5)	22,489,016	_	_	_	22,489,016
Balances at the end of the year	181,146,142	_	_	_	181,146,142
Net book values	₽658,719,269	₽871,071	₽7,033,209	₽4,630,151	₽671,253,700

The Parent Company has remaining payables pertaining to additions to property and equipment amounting to nil and ₱2.59 million as of December 31, 2022 and 2021, respectively. These are considered as noncash investing activities in the statement of cash flows.

Transfers from deferred oil exploration costs and changes in ARO estimate are considered as noncash investing activities.

There are no property and equipment items that are pledged as security to liabilities as of December 31, 2022 and 2021.

As of December 31, 2022 and 2021, the participating interest of the Parent Company in various service contracts areas are as follows:

Gabonese Oil Concessions	2.525%
West Linapacan - SC 14C2	4.137%

#### **Foreign Operations**

Gabon, West Africa

#### Background

The Group holds approximately 2.53% participating interest in the Exploration and Production Sharing Contract ("EPSC") covering the Etame block in Gabon, West Africa (the "Etame Marin Permit"). The other parties in the consortium are Addax Petroleum Etame, Inc. (33.90%) and VAALCO Gabon (Etame), Inc. (63.58%) (the "Gabon Consortium"), are leaders in their respective areas of operation. VAALCO is the Consortium's operator, and is in charge of conducting the exploration and production activities in the Gabon contract area.

The EPSC is a contract with the Gabonese Government that gives the holder of the said EPSC exclusive rights and obligations to perform exploration, exploitation, and production activities and in the case of the consortium, within the Etame Marin Permit area.

In August 2021, the Consortium entered into a Bareboat Charter Agreement and Operating Agreement with World Carrier Offshore Services Corporation (World Carrier) to provide and operate a Floating Storage and Offloading (FSO) unit at the Etame Marin field for up to eight (8) years with additional option periods available upon the expiration of the current 20-year Floating Production, Storage and Offloading (FPSO) contract with BW Offshore in September 2022.

In December 2021, the consortium commenced a four-well drilling program in the Etame, Avouma and North Tchibala fields using the Borr Norve jack-up drilling rig, aimed to sustain field production to above 20,000 BOPD.

Etame-8H sidetrack was completed in February 2022. Avouma-3H sidetrack was completed in April 2022, South Tchibala-1HB sidetrack in July 2022, and North Tchibala-2H sidetrack in November 2022. Workovers were also conducted on Ebouri-2H, North Tchibala-1H and Southeast Etame-4H wells within 2022. This resulted in an increase in overall crude production of ~18,000-20,000 BOPD by the end of 2022.



Given the extended EPSC period, the Consortium is currently firming up the most feasible Integrated Field Development Plan (IFDP) to extract the remaining recoverable oil volumes until at least 2028 up to 2038 (final extension). This IFDP may include: 1) production from sour oil reserves, 2) outfield drilling opportunities, and 3) facility maintenance strategies.

#### Update on Production

Production was routed to the Petroleo Nautipa, the spread-moored (FPSO) vessel from the Etame, Avouma-Southeast Etame-North Tchibala and Ebouri platforms, and from the wells tied to the subsea Etame manifold. The produced oils were processed and exported from the FPSO, which had a storage capacity of one million barrels of oil (MMBO).

Throughout 2022, facility reconfiguration works were being completed in parallel for the hook-up and commissioning of the new FSO vessel Teli, which replaced the Petroleo Nautipa FPSO vessel in mid-October 2022. The FSO vessel is now operational and receiving crude from all Etame Marin platform wells. The two (2) old subsea wells – Etame-6H and Etame-7H – which were originally connected directly to the old Petroleo Nautipa FPSO, have been hooked-up to the FSO last December 30, 2022. Final punchlist items are currently being completed.

Crude production comes from four (4) oil fields (Etame, Avouma, Ebouri and North Tchibala).

In 2022, total crude production reached 5.94 MMBO. The Consortium managed 11 liftings, resulting in net crude export of 5.133 MMBO, with crude oil market prices ranging from US\$76 – US\$133 per barrel.

In 2021, total crude production reached 5.42 MMBO. The Consortium managed 11 liftings, resulting in net crude export of 5.867 MMBO, with crude oil market prices ranging from US\$50 – US\$85 per barrel.

In 2020, total crude production reached 6.57 MMBO. The Consortium managed 11 liftings, resulting in a net crude export of 6.02 MMBO, with crude oil market prices ranging from US\$17 – US\$66 per barrel.

Since the Gabon oilfield has been put on-line in 2002, a total of 130 MMBO has been extracted to date over the last 20 years.

As of December 31, 2022 and 2021, PetroEnergy has investments in Gabon, West Africa included in "Wells, platforms and other facilities" account under "Property, plant and equipment" amounting to \$\textstyre{P}763.83\$ million and \$\textstyre{P}596.47\$ million, respectively. Reversal of impairment loss amounted to \$\textstyre{P}74.14\$ million in 2022 and \$\textstyre{P}121.59\$ million in 2021 (nil in 2020).

#### **Philippine Operations**

#### SC 14-C2 - West Linapacan, Northwest Palawan

West Linapacan was discovered in the early 1990s. It produced oil from 1992 to 1996, peaking at 18,000 BOPD, before it was shut-in due to early water incursion.

The SC 14C2 Consortium, led by operator Philodrill Corp., negotiated with a potential farmee for the drilling of potential drilling targets, in exchange for a majority share and Operatorship of SC 14C2. This farm-in is subject to the approval of the Department of Energy (DOE).

While the consortium awaited the farmee's completion of the farm-in documentation, Philodrill continued to do in-house G&G work over at the West Linapacan area at the interim. For compliance, a



"Transition Work Program and Budget, covering November 2020 to March 2021 was submitted to the DOE in November 2020 and was approved.

Throughout the second half of 2021 and 2022, the SC 14-C2 consortium proceeded with a third-party technical evaluation of the West Linapacan B field, to assess potential production opportunities. SC 14-C2 is due to expire in December 2025.

Due to the limited term remaining, PetroEnergy assessed the recoverability of the investment included in "Wells, platforms and other facilities" account under "Property, plant and equipment" and recorded impairment loss amounting to P62.25 million and P144.07 million in 2022 and 2021 (nil in 2020), respectively.

As of December 31, 2022 and 2021, PetroEnergy has investments in the West Linapacan Oilfield included in "Wells, platforms and other facilities" account under "Property, plant and equipment" amounts to nil and \$\mathbb{P}62.25\$ million, respectively.

#### 11. Deferred Oil Exploration Costs

The movements in deferred oil exploration costs follow:

	2022	2021
Cost		_
Balances at beginning of year	P418,786,296	₽530,976,224
Additions	196,670,258	47,107,706
Write-off / relinquishment (Note 5)	_	(159,297,634)
Balances at end of year	615,456,554	418,786,296
Accumulated impairment losses		
Balances at beginning of year	302,979,372	320,442,728
Impairment loss (reversal) (Note 5)	594,171	(17,463,356)
Balances at end of year	303,573,543	302,979,372
	P311,883,011	₽115,806,924

Details of deferred oil exploration costs as of December 31 follow:

	2022	2021
Cost		
Gabonese Oil Concessions (Note 10)	<b>P</b> 547,199,509	₽387,776,223
NW Palawan -SC 75	65,175,859	28,381,074
West Linapacan - SC 14C2 (Note 10)	3,081,186	2,628,999
	615,456,554	418,786,296
Accumulated impairment losses		
Gabonese Oil Concessions (Note 10)	300,492,357	300,492,357
West Linapacan - SC 14C2 (Note 10)	3,081,186	2,487,015
	303,573,543	302,979,372
	P311,883,011	₽115,806,924

As of December 31, 2022, the Parent Company has remaining payables pertaining to additions to deferred oil exploration costs amounting to £11.93 million (nil in 2021). This is considered as noncash investing activities in the statement of cash flows.



#### **Philippine Oil Operations - Development Phase**

Under the SCs entered into with the DOE covering certain petroleum contract areas in various locations in the Philippines, the participating oil companies (collectively known as "Contractors") are obliged to provide, at their sole risk, the services, technology and financing necessary in the performance of their obligations under these contracts. The Contractors are also obliged to spend specified amounts indicated in the contract in direct proportion to their work obligations.

However, if the Contractors fail to comply with their work obligations, they shall pay to the government the amount they should have spent but did not in direct proportion to their work obligations. The participating companies have Operating Agreements among themselves which govern their rights and obligations under these contracts.

The full recovery of these deferred costs is dependent upon the discovery of oil in commercial quantities from any of the petroleum concessions and the success of future development thereof.

As of December 31, 2022 and 2021, the remaining participating interest of the Parent Company in Petroleum SC areas is SC 75 – Offshore Northwest Palawan wherein the Parent Company has 15% interest.

#### SC 75 - Offshore Northwest Palawan

Service Contract 75 (SC 75) was signed on December 27, 2013 with partners PXP Energy Corporation (PXP energy) [50%] and PNOC-Exploration Corporation (35%). The block covers the West Philippine Sea with an area of 616,000 hectares.

On October 14, 2020, the Department of Energy (DOE) issued a formal notice to the SC 75 consortium, lifting the Force Majeure imposed since September 2015. Through this letter, the consortium was notified to resume its Work Program commitments under SC 75, including the committed ~1,000 sq.km 3D seismic survey over the identified leads in SC 75.

On January 6, 2022, the SC 75 consortium officially engaged Shearwater Geoservices Ltd. for the ~1,100 sq.km 3D seismic survey over SC 75 using the M/V Geo Coral seismic vessel. However, the programmed 3D seismic acquisition campaign was suspended on April 6, 2022 after Operator PXP Energy received a written directive from the DOE to put all exploration activities on hold until the Security, Justice and Peace Coordinating Cluster (SJPCC) issues the necessary clearance to proceed. On April 11, 2022, PXP Energy declared a Force Majeure event over the suspended seismic survey.

The SC 75 consortium is awaiting further instructions from the DOE, while all contracted vessels and personnel for the seismic survey have since demobilized from the SC 75 area.

#### SC 6A - Octon-Malajon Block

This is one of the first exploration areas in offshore Palawan. It includes about 165,000 hectares of relatively shallow water areas where a string of wells has found non-commercial oil accumulations in varied reservoir horizons. DOE granted in June 2009 the final 15-year extension of the SC-6A service contract.

In 2019, consortium operator Philodrill completed seismic interpretation and mapping works for the northern portion of the Octon-Malajon block, using recent and old SC 6A seismic data and subsurface data from the adjacent Galoc Field.



In 2020, Philodrill engaged Dubai-based consultants LMKR to conduct Quantitative Interpretation (QI) works to determine possible drilling opportunities in the northern portion of the block (Malajon field); the results of which were provided to the consortium in January 2021.

In March 31, 2021, Philodrill gave notice to the DOE that the Joint Venture has elected not to enter the 12th year of the final 15-year term of SC 61 and consequently surrender the Service Contract. The limited term remaining in the SC 6-A until its expiry in February 2024 exacerbated by the Covid-19 situation, greatly hampered the timely execution of the programs that the Joint Venture envisage undertaking to pursue appraisal programs and potential development opportunities in the area. Following the above, as of December 31, 2021, the Group has written-off the ₱159.30 million deferred cost.

The DOE formally approved the relinquishment of SC 6-A on September 5, 2022.

PERC held a 16.667% participating interest in SC 6-A.

#### 12. Investments in Subsidiaries

	2022	2021
Cost		_
PetroGreen		
Beginning balance	P2,165,058,153	₽2,090,358,153
Additions	_	74,700,000
	2,165,058,153	2,165,058,153
Navy Road Development Corporation (NRDC)	2,861,646	2,861,646
	2,167,919,799	2,167,919,799
Accumulated impairment losses	(2,861,646)	(2,861,646)
	P2,165,058,153	₽2,165,058,153

In 2021, additional investment was made by the Parent Company in PetroGreen amounting to P74.70 million representing 74,700,000 shares.

Dividend income received from subsidiaries amounted to \$\mathbb{P}36.00\$ million, \$\mathbb{P}150.93\$ million and nil in 2022, 2021 and 2020, respectively.

Information on the Parent Company's subsidiaries, which were all incorporated in the Philippines, are as follows:

		Percentage of
<b>Subsidiaries</b>	Nature of Business	Ownership
PetroGreen		76.92% in 2022 and
	Holding Company and undertakes renewable energy	90% in 2021 (same
	projects.	in 2020)
NRDC	As of December 31, 2022 and 2021, NRDC has not commenced commercial operations and has not	100%
	incurred any expenses. The management of the	
	Parent Company intends to liquidate NRDC and has	
	provided for full impairment losses on its investment	
	in NRDC.	



Below are the subsidiaries of PERC, through PetroGreen, which are all incorporated in the Philippines, with their respective percentage ownership as of December 31, 2022, 2021 and 2020:

Subsidiaries	Nature of Business	Percentage of Ownership of PetroGreen
MGI	Engaged in geothermal renewable energy production and generation	65%
PetroSolar	Engaged in solarl renewable energy production and generation	56%

The summarized financial information of these subsidiaries is provided below.

#### PetroGreen

	2022	2021
<b>Statements of Financial Position</b>		
Current assets	P3,371,584,178	₽145,870,144
Noncurrent assets	2,690,275,699	2,560,480,561
Current liabilities	103,032,041	98,588,309
Noncurrent liabilities	167,593,841	250,489,801
Equity	5,791,233,994	2,357,272,595
Statements of Comprehensive Income		
Revenue	218,146,744	292,411,438
Net income	135,288,166	220,886,044
Total comprehensive income	135,474,923	219,239,113
Statements of Cash Flows		
Net cash from (used in):		
Operating activities	(2,432,557,848)	238,808,568
Investing activities	(136,137,258)	(108,494,106)
Financing activities	3,200,364,448	(195,162,844)
Effect of foreign exchange rate	961,426	13,712
Net increase (decrease) in cash and cash		
equivalents	632,630,768	(64,834,670)
TI .		
	2022	2021
<b>Statements of Financial Position</b>		
Current assets	<b>₽949,606,062</b>	₽1,258,330,126
Noncurrent assets	4,739,443,442	1,258,330,126
Current liabilities	780,539,299	626,099,558
Noncurrent liabilities	1,595,585,695	1,997,064,752
Equity	3,312,924,510	3,163,899,832
<b>Statements of Comprehensive Income</b>		
Revenue	952,309,263	1,075,517,911
Net income	146,845,509	281,723,740
Total comprehensive income	149,024,678	298,622,658
Statements of Cash Flows		
Net cash from (used in):		
(Forward)		

	2022	2021
Operating activities	P590,771,702	₽668,723,802
Investing activities	(401,387,822)	(102,389,460)
Financing activities	(501,481,196)	(579,341,111)
Effect of foreign exchange rate	81,362	4,636
Net increase (decrease) in cash and cash		
equivalents	(312,015,954)	(13,002,133)

#### PetroSolar

	2022	2021
<b>Statements of Financial Position</b>		
Current assets	P629,908,294	₽612,446,169
Noncurrent assets	3,505,603,317	3,551,998,724
Current liabilities	292,131,968	268,487,074
Noncurrent liabilities	1,108,639,614	1,357,250,201
Equity	2,734,740,029	2,538,707,618
<b>Statements of Comprehensive Income</b>		
Revenue	886,190,108	886,190,108
Net income	435,683,914	435,683,914
Total comprehensive income	435,662,227	435,662,227
<b>Statements of Cash Flows</b>		
Net cash from (used in):		
Operating activities	645,944,095	593,614,382
Investing activities	(80,352,055)	68,413,319
Financing activities	(607,631,619)	(715,412,499)
Effect of foreign exchange rate	147,404	127,370
Net increase (decrease) in cash and cash		
equivalents	(41,892,175)	(53,257,428)

#### 13. **Investment Properties**

As of December 31, 2022 and 2021, this account consists of land and parking lot space (located in Tektite) with cost amounting to \$\mathbb{P}1.61\$ million.

The fair value of the investment properties of the Parent Company is between \$\mathbb{P}\$1 million to \$\mathbb{P}\$1.70 million as of December 31, 2022 and 2021. The Parent Company determined the fair values of the Parent Company's investment properties on the basis of recent sales of similar properties in the same areas as the investment properties and taking into account the economic conditions prevailing at the time the valuations were made.

As of December 31, 2022 and 2021, the fair value of the investment properties is classified under the Level 3 category.

Except for insignificant amounts of real property taxes on the investment properties, no other expenses were incurred, and no income was earned in relation to the investment properties in 2022, 2021 and 2020.



#### 14. Other Noncurrent Assets

	2022	2021
Restricted cash	<b>P</b> 31,451,424	₽44,183,568
Intangible assets, net	26,850,855	31,479,592
Others	1,238,289	1,134,299
	<b>₽</b> 59,540,568	₽76,797,459

#### Restricted cash

This pertains to the Parent Company's share in the non-current portion of escrow fund for the abandonment of the Etame Marine Permit.

#### Intangible assets

Intangible assets pertain to production license and software for accounting and for geological interpretation of Gabon Etame oil fields.

	2022	2021
Cost		_
Balance at the beginning of period	<b>₽</b> 53,412,802	₽53,334,478
Additions	269,343	78,324
	53,682,145	53,412,802
<b>Accumulated Amortization</b>		
Balance at the beginning of period	21,933,210	16,806,531
Amortization (Notes 21 and 22)	4,898,080	5,126,679
	26,831,290	21,933,210
	P26,850,855	₽31,479,592

#### 15. Accounts Payable and Accrued Expenses

	2022	2021
Accounts payable	P82,293,549	₽24,331,832
Accrued expenses		
Profit share	15,611,876	10,020,088
Sick/vacation leaves	6,933,460	6,876,730
Professional fees	3,768,816	2,313,266
Accrued interest expense (Note 16)	564,803	1,209,012
Due to related parties (Note 23)	2,160,363	2,255,017
Others	4,494,016	2,626,791
Due to NRDC (Note 23)	2,269,737	2,269,737
Withholding tax and other tax payables	2,831,044	2,238,451
Others	140,453	87,365
	₽121,068,117	₽54,228,289

Accounts payable include Dividends payable pertaining to unclaimed checks amounting to P10.96 million and P10.66 million as of December 31, 2022 and 2021, respectively.

Other accrued expenses include utilities and security services, among others.

The Parent Company's accounts payable and accrued expenses are due within one year.



#### 16. Loans Payable

The Parent Company's short-term loans payable as of December 31 follow:

	2022	2021
Principal, balance at beginning of year	P190,000,000	₽228,500,000
Add availments during the year	561,000,000	268,500,000
Less principal payments during the year	(500,000,000	(307,000,000)
Principal, balance at end of year	P251,000,000	₽190,000,000

The Parent Company entered into unsecured loan agreements specifically to finance its Etame Expansion Project and investments in Renewable Energy Projects.

Omnibus Credit Line Agreement (OCLA) with the Development Bank of the Philippines (DBP) On April 27, 2015, the Parent Company entered into an OCLA with DBP which provides a credit facility in the principal amount not exceeding \$\mathbb{P}420.00\$ million. Effective January 19, 2021, the credit facility was decreased to \$\mathbb{P}300.00\$ million. Loans payable to DBP are as follows:

As of December 31, 2022:

- \$\mathbb{P}63\$ million with interest rate of 5.8% and maturity on January 10, 2023
- \$\P108\$ million with interest rate of 5.5% and maturity on January 26, 2023
- P80 million with interest rate of 5.8% and maturity on June 23, 2023

As of December 31, 2021:

• P70 million with interest rate of 5.25% and maturity on May 6, 2022.

#### Short-term Loan with Rizal Commercial Banking Corporation (RCBC)

In 2020, the Parent Company obtained a clean loan from RCBC amounting to ₱150.00 million with interest rate of 4.5% and maturity on November 15, 2021.

On November 15, 2021, PetroEnergy obtained a loan from RCBC amounting to £120.00 million with interest of 4.5% and maturity on May 4, 2022.

As of December 31, 2022, the Company has already paid the outstanding short-term loan from RCBC.

Interest expense related to these loans amounted to P9.68 million, P11.98 million and P17.02 million in 2022, 2021 and 2020, respectively. Accrued interest payable amounted to P0.56 million and P1.21 million as of December 31, 2022 and 2021, respectively (see Note 15).

#### 17. Asset Retirement Obligation

The Parent Company has recognized its share in the abandonment costs associated with the Etame, Ebouri and Avouma oilfields located in Gabon, West Africa.

Movements in this account follow:

	2022	2021
Balances at beginning of year	P62,193,875	₽64,070,738
Change in estimate (Note 10)	(29,140,538)	(7,453,085)
Accretion expense	2,070,184	1,869,946
Foreign exchange adjustment	6,605,081	3,706,276
Balances at end of year	P41,728,602	₽62,193,875



The asset retirement obligation of the Parent Company is expected to be settled at the end of its EPSC. Discount rate of 7.13% and 4.59% as of December 31, 2022 and 2021, respectively, were used in estimating the provision for the oilfields offshore Gabon, West Africa.

#### 18. Equity

Under the existing laws of the Republic of the Philippines, at least 60% of the Parent Company's issued capital stock should be owned by citizens of the Philippines for the Parent Company to own and hold any mining, petroleum or renewable energy contract area. As of December 31, 2022, the total issued and subscribed capital stock of the Parent Company is 99.77% Filipino and .23% non-Filipino as compared to 99.83% Filipino and 0.17% non-Filipino as of December 31, 2021.

As of December 31, 2022 and 2021, paid-up capital consists of:

Capital stock - P1 par value
Authorized - 700,000,000 shares
Issued and outstanding
Additional paid-in capital

£568,711,842 2,156,679,049

₽2,725,390,891

The Parent Company's track record of capital stock follows:

	Number of shares registered	Issue/offer price	Date of SEC approval	Number of holders as of year-end
Listing by way of introduction -	9	•		
August 11, 2004	84,253,606	₽3/share	August 4, 2004	
Add (deduct):			,	
25% stock dividend	21,063,402	₽1/share	September 6, 2005	
30% stock dividend	31,595,102	₽1/share	September 8, 2006	
1:1 stock rights offering	136,912,110	₽5/share	May 26, 2010	
December 31, 2010	273,824,220			2,149
Deduct: Movement	_			(26)
December 31, 2011	273,824,220			2,123
Deduct: Movement	_			(10)
December 31, 2012	273,824,220			2,113
Deduct: Movement	_			(41)
December 31, 2013	273,824,220			2,072
Deduct: Movement				(29)
December 31, 2014	273,824,220			2,043
Add (Deduct):				
2:1 stock rights offering	136,912,110	₽4.38/share	June 3, 2015	(15)
December 31, 2015	410,736,330			2,028
Deduct: Movement	_			(1)
December 31, 2016	410,736,330			2,027
Deduct: Movement	_			(15) 2,012
December 31, 2017	410,736,330			2,012
Add (Deduct):				
1.2:6 stock rights offering	157,975,512	₽4.8/share	January 8, 2018	(8)
December 31,2018	568,711,842			2004
Deduct: Movement	_			(5)
December 31,2019	568,711,842			1,999
Deduct: Movement	_			(1)
December 31,2020	568,711,842			1,998
Deduct: Movement				(5)
December 31,2021	568,711,842			1,993
Deduct: Movement				(2)
December 31,2022	568,711,842			1,991



On July 26, 2017, at the BOD meeting, the Parent Company was authorized to raise approximately one billion pesos (\$\mathbb{P}1,000,000,000\$) in capital, by offering and issuing to all eligible stockholders as of record date, the rights to subscribe up to all of the existing unissued common shares of the Parent Company ("Stock Rights Offer").

On September 29, 2017, the Parent Company filed its application for the listing and trading of rights shares with the PSE. On December 13, 2017, the PSE approved the application to list the Rights Shares.

The rights offer entitled eligible stockholders as of record date of January 12, 2018 to subscribe to one rights share for every 2.6 shares held at an offer price of \$\mathbb{P}4.80\$ per share.

The rights offer was undertaken in January 22 to 26, 2018. Following the close of the offer period, the Parent Company successfully completed the stock rights offer for 157,975,512 common shares with gross proceeds of \$\mathbb{P}758.28\$ million and was subsequently listed on the PSE on February 2, 2018.

The proceeds from the stock rights offer were used for the development and expansion plans of the Group's renewable energy projects and general corporate requirements.

#### Dividend Declaration

On July 28, 2022, the BOD approved the declaration of 5% cash dividend or \$\mathbb{P}0.05\$ per share to all stockholders of record as of August 15, 2022 and payable on September 8, 2022.

#### Cumulative Translation Adjustment

In 2018, because of the change in business circumstances of the Parent Company, management changed its functional currency from United States Dollar (USD) to PHP effective January 31, 2018. All resulting exchange differences in the remeasurement of USD balances to PHP balances were recognized as 'Cumulative Translation Adjustment'.

#### Capital Management

The primary objective of the Parent Company's capital management is to ensure that it maintains a strong credit rating and healthy capital ratios in order to support its business and maximize shareholders' value.

The Parent Company manages its capital structure and makes adjustments to it, in light of changes in economic conditions. To maintain or adjust the capital structure, the Parent Company may adjust the dividend payment to shareholders or issue new shares.

As of December 31, 2022 and 2021, the Parent Company's sources of capital are as follows:

	2022	2021
Capital stock	P568,711,842	<b>₽</b> 568,711,842
Additional paid-in capital	2,156,679,049	2,156,679,049
Retained earnings	251,413,711	53,226,723
Re-measurement gain (loss) on defined benefit		
obligation	5,196,628	(1,668,698)
Cumulative translation adjustment	356,478,170	356,478,170
	P3,338,479,400	₽3,133,427,086



The table below demonstrates the debt-to-equity ratios of the Parent Company as of December 31:

	2022	2021
Total liabilities	₽413,796,719	₽309,304,397
Total equity	3,338,479,400	3,133,427,086
Debt-to-equity ratio	0.12:1	0.10:1

Based on the Parent Company's assessment, the capital management objectives were met in 2022 and 2021

The Company has no externally imposed capital requirements as of December 31, 2022 and 2021.

#### 19. Retirement Benefits

The Parent Company has a funded noncontributory defined benefit retirement plan (the Plan) for all of its employees. The Plan provides for normal and early retirement, as well as, death and disability benefits. The latest retirement valuation was as of December 31, 2022.

The retirement fund is administered by Rizal Commercial Banking Corporation (RCBC), appointed as trustee. The fund has no investments in the Parent Company's equity as of December 31, 2022 and 2021.

Pension benefits cost consists of:

	2022	2021
Current service cost	P1,504,536	₽3,069,277
Net interest expense (income)	203,976	(148,578)
Pension benefits cost	P1,708,512	₽2,920,699

The accrued retirement liability (net pension asset) recognized in the parent company statements of financial position as of December 31 are as follows:

	2022	2021
Present value of defined benefit obligation	P21,214,781	₽36,835,491
Fair value of plan assets	(31,478,585)	(33,953,258)
Accrued retirement liability (asset)	(P10,263,804)	₽2,882,233

The movements in the accrued retirement liability (asset) recognized in the Parent Company statements of financial position are as follows:

	2022	2021
Beginning balance	P2,882,233	(£5,649,041)
Pension benefits cost	1,708,512	2,920,699
Re-measurement loss (gains) on defined		
benefit plan	(9,153,768)	5,610,575
Contributions	(5,700,781)	
Ending balance	( <b>P10,263,804</b> )	₽2,882,233



The details of the re-measurement gains (losses) recognized in other comprehensive income are as follows:

	2022	2021
Actuarial gains (losses) arising from changes in:		
Financial assumptions	<b>P1,869,991</b>	( <del>P</del> 937,662)
Demographic assumptions	1,477,169	_
Experience adjustments	7,341,834	(3,554,828)
Return on plan assets (excluding amount included		
in net interest)	(1,535,226)	(1,118,085)
	P9,153,768	( <del>P</del> 5,610,575)

Changes in the present value of the defined benefit obligation are as follows:

	2022	2021
Beginning balance	P36,835,491	₽28,305,207
Current service cost	1,504,536	3,069,277
Interest cost	1,808,623	968,517
Benefits paid	(8,244,875)	_
Actuarial loss (gain)	(10,688,994)	4,492,490
Ending balance	<b>£</b> 21,214,781	₽36,835,491

Changes in the fair value of plan assets as of December 31 are as follows:

	2022	2021
Beginning balance	P33,953,258	₽33,954,248
Benefit paid	(8,244,875)	_
Interest income	1,604,647	1,117,095
Actuarial loss	(1,535,226)	(1,118,085)
Contributions	5,700,781	_
Ending balance	<b>₽31,478,585</b>	₽33,953,258

The actual return on plan assets amounted to \$\mathbb{P}69,421\$ and (\$\mathbb{P}990\$) in 2022 and 2021, respectively.

The components of net plan assets are as follows:

	2022	2021
Investments in quoted government securities	P31,389,851	₽33,896,310
Interest receivable	155,955	131,455
Trust fee payable	(67,221)	(74,507)
	P31,478,585	₽33,953,258

The principal actuarial assumptions used in determining retirement benefits benefit obligation as of December 31 follows:

	2022	2021
Salary rate increase	8.00%	7.00%
Discount rate	7.31%	4.91%



The sensitivity analysis below has been determined based on reasonably possible changes of each significant assumption on the accrued retirement liability as of December 31, assuming all other assumptions were held constant:

Assumptions:	Increase (decrease)			
	2022	2021		
Discount rate:				
+0.5%	(P1,195,520)	(P1,195,520)		
-0.5%	1,315,680	1,315,680		
Salary increase rate:				
+1%	2,715,176	2,715,176		
-1%	(2,316,283)	(2,316,283)		

Shown below is the maturity analysis of the undiscounted benefit payments as of December 31, 2022 and 2021:

	2022	2021
Less than one year	P 24,386,387	₽24,386,387
More than five years to 10 years	7,016,415	7,016,415
More than 10 years to 15 years	15,803,663	15,803,663
More than 15 years to 20 years	3,885,702	3,885,702
More than 20 years	116,380,019	116,380,019

#### 20. Income Tax

The provision for (benefit from) income tax for the years ended December 31 consists of:

<u>.                                  </u>	2022	2021	2020
Current	<b>P</b> 3,049,490	₽1,556,340	₽56,357
Deferred	(51,550)	(6,427,462)	7,327,986
	<b>P</b> 2,997,940	( <del>P</del> 4,871,122)	₽7,384,343

Provision for current income tax in 2022, 2021 and 2020 pertains to MCIT.

President Rodrigo Duterte signed into law on March 26, 2021 the Corporate Recovery and Tax Incentives for Enterprises (CREATE) Act to attract more investments and maintain fiscal prudence and stability in the Philippines. Republic Act (RA) 11534 or the CREATE Act introduces reforms to the corporate income tax and incentives systems. In takes effect 15 days after its complete publication in the Official Gazette or in a newspaper of general circulation or April 11, 2021.

The following are the key changes to the Philippine tax law pursuant to the CREATE Act which have an impact on the Parent Company:

- Effective July 1, 2020, regular corporate income tax (RCIT) rate is reduced from 30% to 25%. Corporations with net taxable income exceeding P5 million and total assets exceeding P100 million (excluding land on which the business entity's office, plant and equipment are situated) during the taxable year, the RCIT rate is reduced to 25%.
- MCIT rate reduced from 2% to 1% of gross income effective July 1, 2020 to June 30, 2023.
- Imposition of improperly accumulated earnings tax (IAET) is repealed.



As of December 31, 2022 and 2021, the Parent Company did not recognize deferred tax assets on NOLCO, MCIT and allowance for impairment losses, with details as follow as of December 31.

	2022	2021
Allowance for impairment loss	P207,243,532	₽144,403,009
NOLCO	43,230,774	224,262,306
MCIT	4,662,188	3,384,311
	<b>P255,136,494</b>	₽372,049,626

The Parent Company believes that it may not be probable that sufficient taxable income will be available in the near foreseeable future against which the tax benefits can be realized prior to reversal and expiration of NOLCO and MCIT. Details of the NOLCO and MCIT follow as of December 31, 2022 follow:

	NOLCO		MCI	T	
	2022	2021	2022	2021	
Beginning balance	P224,262,306	₽139,398,990	P3,384,311	₽4,215,054	
Additions	_	94,573,860	3,049,490	1,570,430	
Applied	(181,031,532)	_	_	_	
Expiration	_	(9,710,544)	(1,771,613)	(2,401,173)	
Ending balance	P43,230,774	₽224,262,306	P4,662,188	₽3,384,311	

NOLCO			M	ICIT		
	Year of			Year of		
Year Incurred	Expiration	2022	2021	Expiration	2022	2021
2022	2025	₽-	₽–	2025	<b>P3,049,490</b>	₽–
2021	2026	43,230,774	94,573,860	2024	1,570,430	1,570,430
2020	2025	_	108,752,259	2023	42,268	42,268
2019	2022	_	20,936,187	2022	_	1,771,613
		P43,230,774	₽224,262,306		P4,662,188	₽3,384,311

On September 30, 2020, the BIR issued Revenue Regulations No. 25-2020 implementing Section 4 of "Bayanihan to Recover As One Act" which states that the NOLCO incurred for taxable years 2020 and 2021 can be carried over and claimed as a deduction from gross income for the next five (5) consecutive taxable years immediately following the year of such loss.

The components of the Parent Company's net deferred tax assets follow:

	2022	2021
Deferred tax assets recognized in net income:		_
Net asset retirement obligation	P14,734,652	₽12,173,360
Accrued retirement liability	_	720,558
	14,734,652	12,893,918
Deferred tax liabilities recognized in net income:		_
Production revenue	(3,609,299)	(3,154,170)
Unrealized foreign exchange gain	(2,019,574)	(963,028)
Net retirement asset	(2,565,951)	_
	(8,194,824)	(4,117,198)
	P6,539,828	₽8,776,720



The reconciliation of the statutory tax rate to the effective income tax rate shown in the parent company statements of comprehensive income follows:

	2022	2021	2020
Statutory tax rate	25.00%	(25.00%)	30.00%
Add (deduct) reconciling items:			
Non-taxable income	(5.16)	156.34	(0.03)
Movement in unrecognized deferred tax			
assets	(18.38)	(109.65)	(38.04)
Non-deductible expenses	0.17	(1.24)	1.44
Interest income subjected to final tax	(0.33)	0.85	(0.90)
Unrealized loss (gain) on FVTPL	0.01	0.06	0.25
Others	_	(1.94)	(0.20)
Effect or remeasurement of current and			
deferred income tax arising from change in			
tax rate due to CREATE Act	_	0.76	_
Effective income tax rate	1.31%	20.18%	8.60%

#### 21. Oil Production

	2022	2021	2020
Production, transportation and other			_
related expenses	<b>P297,717,142</b>	₽178,665,694	₽154,375,753
Storage and loading expenses	48,992,296	48,992,296	48,958,540
Amortization (Note 14)	4,622,993	4,622,993	4,622,993
Supplies and facilities	284,802	284,802	245,499
Others	3,718,985	3,718,985	3,325,006
	P355,336,218	₽236,284,770	₽211,527,791

### 22. General and Administrative Expenses

	2022	2021	2020
Salaries and wages (Note 23)	P57,316,528	£43,105,285	₽39,599,421
Professional, director's fees and others	15,827,568	13,148,160	12,302,378
Depreciation and amortization (Notes	7,102,703	2,677,888	8,985,763
10 and 14)			
Taxes and licenses	4,655,868	2,809,798	5,391,198
Entertainment, amusement, and	3,941,267	3,001,933	2,955,779
recreation (EAR)			
Communication	3,276,727	3,451,214	3,478,133
Gasoline, oil, and lubricants	2,418,993	1,399,607	1,510,344
Repairs and maintenance	1,834,594	2,362,417	945,662
Retirement benefit cost (Note 19)	1,708,512	2,920,699	3,149,454
Donation and contribution	1,525,747	1,030,381	2,255,521
Utilities	1,464,575	617,459	711,665
Insurance	1,203,611	865,137	848,489
Transportation and travel	1,171,030	102,479	2,428,113
Advertisement	1,035,591	216,783	1,260,921



	2022	2021	2020
Condominium fees	900,333	771,714	788,276
Office supplies	792,639	514,126	717,425
Rent expense	706,066	605,953	646,918
Stock transfer fees	644,577	615,696	496,174
(Forward)			
Security and janitorial services	<b>P631,260</b>	₽942,418	₽1,160,651
SRO and listing fees	615,753	781,146	752,731
Training and seminar	578,103	519,177	64,410
Business meetings	521,403	339,428	280,148
Dues and subscriptions	382,266	258,920	312,275
Others	1,597,596	1,399,106	979,306
	P111,853,310	₽84,456,924	₽92,021,155

#### 23. Related Party Transactions

Parties are considered to be related if one party has the ability, directly or indirectly, to control the other party or exercise significant influence over the other party in making financial and operating decisions. Parties are also considered to be related if they are subject to common control or significant influences. Related parties may be individuals or corporate entities.

Details of related party transactions are as follows:

	Amount of	Transactions	Outstanding l	<b>Outstanding Balance</b>	
Related Party/Nature	2022	2021	2022	2021	Conditions
Subsidiaries					
<b>PetroGreen Energy Corporation</b>					
Advances	4,916,991	2,724,221	326,444	111,310	Note a
Time-writing fee	5,292,734	4,777,265	(1,639,916)	(1,397,870)	Note b
Accounts payable	463,029	618,424	(10,847)	(42,407)	Note c
Dividend income	36,000,000	150,926,400	=	_	
			(1,324,319)	(1,328,967)	
Maibarara Geothermal, Inc.					
Advances	4,665,294	4,106,887	924,276	9,529	Note a
PetroSolar Corporation					
Management fee	2,000,000	2,000,000	_	_	Note d
Advances	2,251,039	1,827,727	239,807	9,529	Note a
				9,529	
NRDC					
Accounts payable (Note 15)			(2,269,737)	(2,269,737)	Note e
Associate					
PetroWind Energy, Inc.					
Management fee	2,000,000	2,000,000	_	_	Note d
Advances	2,754,377	3,419,463	275,248	9,529	Note a
			275,248	9,529	
Investor					
House of Investments, Inc.					
Internal audit services	873,600	1,110,993	(509,600)	(814,740)	Note f



	Amount of Transactions		<b>Outstanding Balance</b>		Terms and
Related Party/Nature	2022	2021	2022	2021	Conditions
	(2,664,325) (P4,384,857		(P4,384,857)		

- a. Advances pertain to the reimbursable operating expenses incurred by the Parent Company in behalf of PetroGreen, MGI, PetroSolar and PetroWind. The related parties paid for the documentary stamp taxes (DST) of these reimbursements. These are non-interest bearing and payable when due and demandable.
- b. Time-writing fees are charged by PetroGreen for accounting, legal management and other support services rendered to the Parent Company. These are noninterest bearing and is due on demand within one year or less.
- c. Accounts payable to PetroGreen pertain to the reimbursable operating expenses incurred by PetroGreen in behalf of the Parent Company. The Parent Company paid for the DST of these reimbursements. These are non-interest bearing and payable when due and demandable.
- d. Annual management fees are collected from PetroSolar and PetroWind representing technical, legal, accounting and other management activities rendered.
- e. Accounts payable to NRDC pertain to the noninterest bearing outstanding amount owed by the Parent Company to NRDC as of December 31, 2022 and 2021 (Note 15).
- f. PetroEnergy has an Internal Audit Engagement arrangement with House of Investments (HI). These are non-interest bearing and are due and demandable.
- g. On November 4, 2013, PetroWind executed an OLSA with the Development Bank of the Philippines for a loan facility of up to ₱2.8 billion which was later increased to ₱3.0 billion. The Parent Company signed the OLSA as a guarantor.

#### Compensation of Key Management Personnel of the Parent Company

The Parent Company has a profit-sharing plan for directors, officers, managers and employees as indicated in its by-laws. The amount, the manner and occasion of distribution is at the discretion of the BOD, provided that profit share shall not exceed 5% of the audited income before income tax and profit share.

The remuneration of the Parent Company's directors and other members of key management are as follows:

	2022	2021	2020
Salaries and wages and other			_
short-term benefits	<b>P</b> 24,751,739	₽20,810,412	₽20,962,298
Directors' fees	10,140,906	5,438,567	5,674,198
Retirement expense	1,708,512	1,935,011	2,242,667
	P36,601,157	₽28,183,990	₽28,879,163

#### 24. Financial Instruments

The Parent Company's principal financial instruments include cash and cash equivalents, trading and investment securities (financial assets at FVTPL) and receivables. The main purpose of these financial instruments is to fund the Parent Company's working capital requirements.



#### Categories and Fair Values of Financial Instruments

The carrying amount of the Parent Company's financial assets and financial liabilities approximate their fair values.

The methods and assumptions used by the Parent Company in estimating the fair value of financial instruments are:

Financial instruments	Considerations
Cash and cash equivalents, receivables, and restricted cash	Due to the short-term nature of the instruments, carrying amounts approximate fair values as of the reporting date.
Equity securities	Fair values are based on published quoted prices (Level 1).
Golf club shares	Fair values are based on quoted market prices at reporting date (Level 1).
Accounts payable and accrued expenses; short-term loans	Due to the short-term nature of the instrument, carrying amounts approximate fair values.

#### Financial Risk Management Objectives and Policies

The Parent Company manages and maintains its own portfolio of financial instruments in order to fund its own operations and capital expenditures. Inherent in using these financial instruments are the following financial risks on liquidity, market and credit.

#### a. Liquidity Risk

Liquidity risk is the risk that the Parent Company is unable to meet its financial obligations when due. The Parent Company monitors its cash flow position and overall liquidity position in assessing its exposure to liquidity risk. The Parent Company maintains a level of cash and cash equivalents deemed sufficient to finance its operations and to mitigate the effects of fluctuation in cash flows. To cover its short-term and long-term funding requirements, the Parent Company intends to use internally generated funds as well as to obtain loan from financial institutions.

2022

			More than	
	On demand	Within one year	12 months	Total
Financial Assets:				
Financial assets at FVTPL	₽7,540,090	₽-	₽–	₽7,540,090
Financial assets at amortized cost:				
Cash and cash equivalents	316,111,405	_	_	316,111,405
Receivables	40,342,752	_	_	40,342,752
Refundable deposits	_	448,721	_	448,721
Restricted cash	_	_	52,378,235	52,378,235
	363,994247	448,721	52,378,235	416,821,203
Financial Liabilities:				
Financial liabilities at amortized cost:				
Accounts payable and accrued				
expenses*	_	118,237,073	_	118,237,073
Loans payable	_	251,000,000	_	251,000,000
	_	369,237,073	-	369,237,073
Net financial assets (liabilities)	P363,994,247	(P368,788,352)	P52,378,235	47,584,130

<sup>\*</sup>Excluding statutory payables



2021

			More than	
	On demand	Within one year	12 months	Total
Financial Assets:				
Financial assets at FVTPL	₽7,587,228	₽–	₽–	₽7,587,228
Financial assets at amortized cost:				
Cash and cash equivalents	159,364,562	_	_	159,364,562
Receivables	45,536,438	_	_	45,536,438
Refundable deposits	_	349,721	_	349,721
Restricted cash	154,549,130	_	47,388,677	201,937,807
	367,037,358	349,721	47,388,677	414,775,756
Financial Liabilities:				
Financial liabilities at amortized cost:				
Accounts payable and accrued				
expenses*	54,228,289	_	_	54,228,289
Loans payable	-	190,000,000	_	190,000,000
	54,228,289	190,000,000	•	244,228,289
Net financial assets (liabilities)	₽312,809,069	(P189,650,279)	₽47,388,677	₽170,547,467

<sup>\*</sup>Excluding statutory payables

#### b. Market Risk

Market risk is the risk of loss on future earnings, on fair values or on future cash flows that may result from changes in market prices. The value of a financial instrument may change as a result of changes in equity prices, foreign currency exchange rates, interest rates and other market changes.

#### Foreign Exchange Risk

Foreign currency risk is the risk that the value of the Parent Company's financial instruments denominated other than the Parent Company's functional currency diminishes due to unfavorable changes in foreign exchange rates. The Parent Company's transactional currency exposures arise from cash and cash equivalents, receivables, restricted cash and accounts payable and accrued expenses.

The following table sets forth the foreign currency-denominated financial instruments of the Parent Company as of December 31, 2022 and 2021:

		2022		2021		
	<b>US Dollar</b>	Peso	US Dollar	Peso		
		Equivalent		Equivalent		
Financial assets						
Cash and cash equivalents	\$1,463,404	₽82,126,238	\$2,096,605	₽106,453,022		
Receivables	674,774	37,868,318	892,186	45,299,852		
Advances to suppliers			216,720	11,003,741		
Restricted cash	933,326	52,378,235	933,326	47,388,694		
	3,071,504	172,372,791	4,138,837	210,145,309		
Financial liabilities				_		
Accounts payable and						
accrued expenses	1,187,125	66,621,466	190,197	9,657,062		
Net exposure	\$1,884,379	₽105,751,325	\$3,948,640	₽200,488,247		

As of December 31, 2022 and 2021, the exchange rates used for conversion are \$\mathbb{P}56.12 \text{ per \$\\$ and \$\mathbb{P}50.77 \text{ per \$\\$}, respectively.



The following table demonstrates the sensitivity to a reasonably possible change in US dollar exchange rates. With all other variables held constant, the effect on the Parent Company's loss before is as follows:

2022	
Increase/(decrease) in foreign currency	Effect on loss before
exchange rate	income tax
+11%	₽11,134,571
-11%	(11,134,571)
2021	
Increase/(decrease) in foreign currency	Effect on loss before
exchange rate	income tax
+6%	₽11,427,613
-6%	(11,427,613)

There is no other impact on the Parent Company's equity other than those already affecting loss before income tax.

#### c. Credit Risk

Credit risk represents the loss that the Parent Company would incur if counterparties fail to perform under their contractual obligations. The Parent Company established controls and procedures on its credit policy to determine and monitor the credit worthiness of customers and counterparties. There are significant concentrations of credit risk within the Parent Company since most of its financial assets are with consortium operator, although credit risk is immaterial.

The Parent Company has a well-defined credit policy and established credit procedures. In addition, receivable balances are being monitored on a regular basis to ensure timely execution of necessary intervention efforts.

The table below summarizes the Parent Company's gross maximum credit risk exposure from its financial instruments. These amounts are gross of collateral and credit enhancements, but net of any amounts offset and allowance for impairment losses:

	2022	2021
Cash in banks and cash equivalents	<b>₽316,111,405</b>	₽159,364,562
Receivables	40,342,752	45,536,438
Financial assets at FVTPL	7,540,090	7,587,228
Refundable deposits	448,721	349,721
Restricted cash	52,378,235	201,937,807
	P416,821,203	₽414,775,756

An impairment analysis is performed at each reporting date using a provision matrix to measure ECL. The mechanics of the ECL calculations and the key elements are, as follows:

- a. Probability of default (PD) is an estimate of the likelihood of default over a given time horizon.
- b. *Exposure at default (EAD)* is an estimate of the exposure at a future default date taking into account expected changes in the exposure after the reporting date.
- c. Loss given default (LGD) is an estimate of the loss arising in the case where a default occurs at a given time.



ECLs are recognized in two stages. For credit exposures for which there has not been a significant increase in credit risk since initial recognition, ECLs are provided for credit losses that result from default events that are possible within the next 12-months (a 12-month ECL). For those credit exposures for which there has been a significant increase in credit risk since initial recognition, a loss allowance is required for credit losses expected over the remaining life of the exposure, irrespective of the timing of the default (a lifetime ECL). In its ECL models, the Group relies on a broad range of forward looking information as economic inputs.

The inputs and models used for calculating ECLs may not always capture all characteristics of the market at the date of the financial statements. To reflect this, qualitative adjustments or overlays are occasionally made as temporary adjustments when such differences are significantly material.

For cash and cash equivalents and quoted government securities, the Parent Company applies the low credit risk simplification where the Parent Company measures the ECLs on a 12-month basis based on the probability of default and loss given default which are publicly available. The Parent Company also evaluates the credit rating of the bank and other financial institutions to determine whether the debt instrument has significantly increased in credit risk and to estimate ECLs.

The Parent Company considers its cash and cash equivalents and quoted government securities as high grade since these are placed in financial institutions of high credit standing. Accordingly, ECLs relating to these debt instruments rounds to nil.

The following tables show the aging of financial assets as of December 31, 2022 and 2021:

	2022			
	Within one year	Credit impaired	Total	
Cash and cash equivalents*	P316,111,405	₽_	P316,111,405	
Accounts receivable:				
Consortium operator	41,005,254	2,682,453	43,687,707	
Due from related parties	1,765,776	=	1,765,776	
Interest receivable	146,359	_	146,359	
Others	57,816	_	57,816	
Financial assets at FVTPL	7,540,090	_	7,540,090	
Refundable deposits	448,721	_	448,721	
Restricted cash	52,378,235	_	52,378,235	
	P419,453,656	P2,682,453	P422,136,109	

\*Excluding cash on hand

	2021				
	Within one year	Credit impaired	Total		
Cash and cash equivalents*	₽157,686,886	₽–	£157,686,886		
Accounts receivable:					
Consortium operator	45,299,826	2,682,452	47,982,278		
Due from related parties	139,896	_	139,896		
Interest receivable	38,900	_	38,900		
Others	57,815	_	57,815		
Financial assets at FVTPL	7,587,228	_	7,587,228		
Refundable deposits	349,721	_	349,721		
Restricted cash	201,937,807	_	201,937,807		
	₽413,098,079	₽2,682,452	£415,780,531		

\*Excluding cash on hand



#### 25. Basic/Diluted Earnings (Loss) Per Share

The computation of the Parent Company's EPS follows:

	2022	2021	2020
Net income (loss)	P226,622,580	₽29,010,846	( <del>P</del> 93,295,082)
Weighted average number of shares	568,711,842	568,711,842	568,711,842
Basic/diluted earnings (loss) per share	P0.3985	₽0.0510	( <del>P</del> 0.1640)

Earnings per share are calculated using the net income attributable to equity holders of the Parent Company divided by the weighted average number of shares.

#### 26. Segment Information

The Parent Company has only one reportable segment which is oil and mineral exploration, development and production.

Operating results of the Parent Company are regularly reviewed by the management, to make decisions about resources to be allocated to the segment and assess its performance. Segment revenue and segment expenses are measured in accordance with PFRS. The presentation and classification of segment revenue and segment expenses are consistent with the presentation and classification in the statements of comprehensive income.

The Parent Company's primary operations are located in Gabon, Africa. All revenues are generated from sale of oil products in Gabon, West Africa.





SyCip Gorres Velayo & Co. Tel: (632) 8891 0307 6760 Ayala Avenue Fax: (632) 8819 0872 6760 Ayala Avenue 1226 Makati City Philippines

ey.com/ph

#### INDEPENDENT AUDITOR'S REPORT ON SUPPLEMENTARY SCHEDULES

The Board of Directors and Stockholders PetroEnergy Resources Corporation 7th floor, JMT Building, ADB Avenue Ortigas Center, Pasig City

We have audited in accordance with Philippine Standards on Auditing, the parent company financial statements of PetroEnergy Resources Corporation as at December 31, 2022 and 2021 and for each of the three years in the period ended December 31, 2022 and have issued our report thereon dated April 17, 2023. Our audits were made for the purpose of forming an opinion on the basic financial statements taken as a whole. The schedules listed in the Index to Parent Company Financial Statements and Supplementary Schedules are the responsibility of the Company's management. These schedules are presented for purposes of complying with the Revised Securities Regulation Code Rule 68 and are not part of the basic financial statements. These schedules have been subjected to the auditing procedures applied in the audit of the basic financial statements and, in our opinion, fairly states, in all material respects, the information required to be set forth therein in relation to the basic financial statements taken as a whole.

SYCIP GORRES VELAYO & CO.

Ana Lea C. Bergado

Partner

CPA Certificate No. 80470

Tax Identification No. 102-082-670

BOA/PRC Reg. No. 0001, August 25, 2021, valid until April 15, 2024

SEC Partner Accreditation No. 80470-SEC (Group A)

Valid to cover audit of 2021 to 2025 financial statements of SEC covered institutions SEC Firm Accreditation No. 0001-SEC (Group A)

Valid to cover audit of 2021 to 2025 financial statements of SEC covered institutions BIR Accreditation No. 08-001998-063-2020, November 27, 2020, valid until November 26, 2023 PTR No. 9369782, January 3, 2023, Makati City

April 17, 2023





SyCip Gorres Velayo & Co. Tel: (632) 8891 0307 6760 Ayala Avenue 1226 Makati City **Philippines** 

Fax: (632) 8819 0872 ey.com/ph

#### INDEPENDENT AUDITOR'S REPORT ON COMPONENTS OF FINANCIAL SOUNDNESS INDICATORS

The Board of Directors and Stockholders PetroEnergy Resources Corporation 7th floor, JMT Building, ADB Avenue Ortigas Center, Pasig City

We have audited in accordance with Philippine Standards on Auditing, the parent company financial statements of PetroEnergy Resources Corporation (the Parent Company) as at December 31, 2022 and 2021 and for each of the three years in the period ended December 31, 2022, and have issued our report thereon dated April 17, 2023. Our audits were made for the purpose of forming an opinion on the basic financial statements taken as a whole. The Supplementary Schedule on Financial Soundness Indicators, including their definitions, formulas, calculation, and their appropriateness or usefulness to the intended users, are the responsibility of the Parent Company's management. These financial soundness indicators are not measures of operating performance defined by Philippine Financial Reporting Standards (PFRS) and may not be comparable to similarly titled measures presented by other companies. This schedule is presented for the purpose of complying with the Revised Securities Regulation Code Rule 68 issued by the Securities and Exchange Commission, and is not a required part of the basic financial statements prepared in accordance with PFRS. The components of these financial soundness indicators have been traced to the Parent Company's financial statements as at December 31, 2022 and 2021 and for each of the three years in the period ended December 31, 2022 and no material exceptions were noted.

SYCIP GORRES VELAYO & CO.

One Lea C. Bergado Ana Lea C. Bergado

Partner

CPA Certificate No. 80470

Tax Identification No. 102-082-670

BOA/PRC Reg. No. 0001, August 25, 2021, valid until April 15, 2024

SEC Partner Accreditation No. 80470-SEC (Group A)

Valid to cover audit of 2021 to 2025 financial statements of SEC covered institutions SEC Firm Accreditation No. 0001-SEC (Group A)

Valid to cover audit of 2021 to 2025 financial statements of SEC covered institutions BIR Accreditation No. 08-001998-063-2020, November 27, 2020, valid until November 26, 2023 PTR No. 9369782, January 3, 2023, Makati City

April 17, 2023



# SUPPLEMENTARY INFORMATION AND DISCLOSURES REQUIRED ON REVISED SRC RULE 68

**DECEMBER 31, 2022** 

Philippine Securities and Exchange Commission (SEC) issued the Revised Securities Regulation Code Rule SRC Rule 68 which consolidates the two separate rules and labeled in the amendment as "Part I" and "Part II", respectively. It also prescribed the additional information and schedule requirements for issuers of securities to the public.

Below are the additional information and schedules required by Revised SRC Rule 68 that are relevant to the Parent Company. This information is presented for purposes of filing with the SEC and is not required part of the basic financial statements.

#### Schedule A. Financial Assets

The Parent Company is not required to disclose the financial assets in equity securities as the total financial assets at fair value through profit and loss securities amounting to \$\mathbb{P}7.54\$ million do not constitute 5% or more of the total current assets of the Parent Company as at December 31, 2022.

# Schedule B. Amounts Receivable from Directors, Officers, Employees, Related Parties and Principal Stockholders (Other than Related Parties)

As of December 31, 2022, there are no amounts receivable from directors, officers, employees, related parties and principal stockholders that aggregates each to more than \$\mathbb{P}\$100,000 or 1% of total assets whichever is less.

# Schedule C. Amounts Receivable from/Payable to Related Parties which are eliminated during the Consolidation of Financial Statements

Amounts Receivable from/Payable to PetroGreen, Maibarara, PetroSolar and NRDC (see Note 23) are eliminated during the Consolidation of the Financial Statements.

#### Schedule D. Long-term Debt

The Parent Company has no outstanding long-term debt as of December 31, 2022.

#### Schedule E. Indebtedness to Related Parties (Long Term Loans from Related Companies)

The Parent Company has no outstanding long-term indebtedness to related parties as of December 31, 2022.

#### Schedule F. Guarantees of Securities of Other Issuers

The Parent Company does not have guarantees of securities of other issuers as of December 31, 2022.

#### Schedule G. Capital Stock

		Number of	Number of			
		shares issued	Shares			
		and	reserved for			
		outstanding	options,			
		as shown	warrants,	Number of		
	Number of	under related	conversion	shares held	Directors,	
	shares	balance sheet	and other	by related	Officers and	
Title of issue	authorized	caption	rights	parties	Employees	Others
Common Shares	700,000,000	568,711,842		165,468,725	6,029,534	397,213,583

# SCHEDULE OF FINANCIAL SOUNDNESS INDICATORS AS OF DECEMBER 31, 2022 and 2021

Financial Soundness Indicators

Below are the financial ratios that are relevant to the Parent Company for the year ended December 31, 2022 and 2021:

Financial ratios		2022	2021	
Current ratio	Total current assets  Total current liabilities	1.09:1	1.64:1	
Acid test ratio	Total current assets – inventories – other current assets  Total current liabilities	0.98:1	0.87:1	
Solvency ratio	After tax net profit + depletion  depreciation  Long-term + short-term liabilities	0.78:1	0.36:1	
Debt-to-Equity Ratio	Total liabilities  Total stockholders' equity	0.12:1	0.10:1	
Asset-to-Equity Ratio	Total assets Total stockholders' equity	1.12:1	1.10:1	
Interest rate coverage ratios	Earnings before interest and taxes (EBIT)  Interest expense	24.72	N/A	
Return on equity	Net income  Average shareholders' equity	7.00%	N/A	
Return on assets	Net income Average assets	6.30%	N/A	
Net profit (loss) margin	Net income (loss)  Total revenue	31.21%	6.29%	
Earnings (loss) per share	Net income (loss) Weighted average no. of shares	0.3985	0.0510	
Price earnings (loss) ratio	Closing price Earnings (loss) per share	12.05	80.38	

Financial ratios		2022	2021
Long term debt-to-equity ratio	Long term debt Equity	0.01:1	0.02:1
EBITDA to total interest paid	EBITDA*  Total interest paid	30.89	10.04

<sup>\*</sup>Earnings before interest, taxes, depreciation and amortization (EBITDA)

# SCHEDULE OF RETAINED EARNINGS AVAILABLE FOR DIVIDEND DECLARATION DECEMBER 31, 2022

Unappropriated retained earnings, beginning	₽53,226,723		
Prior year adjustments:			
Recognized gross deferred income tax assets, beginning	(16,269,027)		
Unrealized marked-to-market gain on FVTPL	(4,183,915)		
Unappropriated retained earnings, as adjusted, January 1, 2022	32,773,781		
Net income for the year	226,622,580		
Movement in gross deferred tax assets	1,534,375		
Unrealized foreign exchange loss - net (except those			
attributable to cash and cash equivalents)	(1,473,216)		
Fair value adjustment - marked-to-market loss	47,138		
Net income actual/realized	226,730,877		
Less dividend declaration	(28,435,592)		
TOTAL DETAINED EADNINGS ANAMARIE EOD DIVIDEND			
TOTAL RETAINED EARNINGS AVAILABLE FOR DIVIDEND DECLARATION, DECEMBER 31, 2022	£231,069,066		

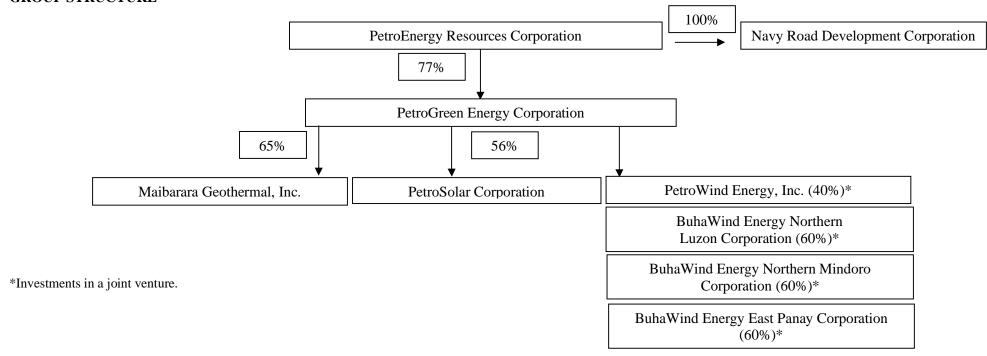
#### MAP OF RELATIONSHIPS OF THE COMPANIES WITHIN THE GROUP

Group Structure

Below is a map showing the relationship between and among the Group and its subsidiaries as of December 31, 2022:

#### PETROENERGY RESOURCES CORPORATION

#### **GROUP STRUCTURE**



### PETROENERGY RESOURCES CORPORATION REPORT ON SRO PROCEEDS December 31, 2022

On July 26, 2017, at the BOD meeting, the Parent Company was authorized to raise approximately one billion pesos (\$\mathbb{P}1,000,000,000) in capital, by offering and issuing to all eligible stockholders as of record date, the rights to subscribe up to all of the existing unissued common shares of the Parent Company ("Stock Rights Offer").

On September 29, 2017, the Parent Company filed its application for the listing and trading of rights shares with the PSE. On December 13, 2017, the PSE approved the application to list the Rights Shares.

The rights offer entitled eligible stockholders as of record date of January 12, 2018 to subscribe to one rights share for every 2.6 shares held at an offer price of \$\mathbb{P}4.80\$ per share.

The rights offer was undertaken in January 22 to 26, 2018. Following the close of the offer period, the Parent Company successfully completed the stock rights offer for 157,975,512 common shares with gross proceeds of \$\mathbb{P}758.28\$ million and was subsequently listed on the PSE on February 2, 2018.

The proceeds from the stock rights offer will be used for the development and expansion plans of the Group's renewable energy projects and general corporate requirements.

On July 12, 2018, the Board of Directors approved the reallocation of the Use of Proceeds. A portion of the amount previously allotted for the Phase 2 of the Tarlac Solar Power Project amounting to \$\text{P177,720,542.00}\$ was re-allocated for the payment of the Company's loans and corresponding interest. The said loans partially funded the equity portions of the 36 MW Phase 1 of the Nabas Wind Power Project, and the 50MWDC Phase 1 of the Tarlac Solar Power Project. The SRO proceeds allocated to this activity were utilized in full.

On November 7, 2022, the Board of Directors approved the reallocation of the Use of Proceeds for the payment of the Company's loans and corresponding interest, which were incurred to partially fund the equity portions of project costs for the existing 36 MW Phase 1 of the Nabas Wind Power Project and 20MWDC Phase 2 of the Tarlac Solar Power Project.

During the 4th quarter of 2022 and 1st quarter of 2023, the Company partially paid the outstanding loans and interest. The SRO proceeds allocated to this activity were utilized in full.

The table below shows the gross and net proceeds; each expenditure item where the proceeds were used:

		2022					
	From inception to 31-Dec-21	As of 3rd Quarter	4th Quarter	Total			
Less: Expenditures							
A. Development and expansion of Renewable Energy Projects	370,129,536	-	-	370,129,536			
B. General and Corporate requirements	36,774,276	-	-	36,774,276			
C. Loans and Interest	177,720,542	-	13,155,000	190,875,542			
Total Expenses Allocated to							
Proceeds	584,624,354	-	13,155,000	597,779,354			
Remaining proceeds as of December	31, 2022			PhP154,514,788			

# INDEX TO PARENT COMPANY FINANCIAL STATEMENTS AND SUPPLEMENTARY SCHEDULES

#### SUPPLEMENTARY SCHEDULES

Schedule	Content												
I	Annex 68-D Reconciliation of Retained Earnings Available for Dividend Declaration												
II	Annex 68-J Schedules												
	Schedule A. Financial Assets												
	• Schedule B. Amounts Receivable from Directors, Officers, Employees, Related												
	Parties, and Principal Stockholders (Other than Related Parties)												
	• Schedule C. Amounts Receivable from Related Parties which are Eliminated												
	During the Consolidation of Financial Statements												
	Schedule D. Long-term Debt												
	Schedule E. Indebtedness to Related Parties												
	<ul> <li>Schedule F. Guarantees of Securities of Other Issuers</li> </ul>												
	Schedule G. Capital Stock												
III	Group Structure												

# 2023 FIRST QUARTER FINANCIAL STATEMENTS

 $\frac{https://edge.pse.com.ph/openDiscViewer.do?edge\_no=74835bb6cc2eacd39e}{4dc6f6c9b65995}$ 

From: ICTD Submission <ictdsubmission+canned.response@sec.gov.ph>

Sent: May 15, 2023 3:29 PM

To: PetroEnergy Corporate Affairs <corpaffairs@petroenergy.com.ph>

Subject: Re: CGFD\_PetroEnergy Resources Corporation\_SEC Form 17-Q\_1st Qtr 2023\_05152023

CAUTION: This email originated from outside of the organization. Do not click links or open attachments unless you recognize the sender and know the content is safe.

Thank you for reaching out to <a href="ictdsubmission@sec.gov.ph">ictdsubmission@sec.gov.ph</a>. Your submission is subject for Verification and Review of the Quality of the Attached Document only for **Secondary Reports**. Official copy of the submitted document/report with Barcode Page (Confirmation Receipt) will be made available after 7 working days via order from receipt through the SEC Express System at <a href="https://secexpress.ph/">https://secexpress.ph/</a>. Or you may call 8737-8888 for further clarifications.

#### **NOTICE**

Please be informed that selected reports should be filed through <u>FLECTRONIC FILING AND SUBMISSION</u> <u>TOOL (EFAST)</u>. <a href="https://cifss-ost.sec.gov.ph/user/login">https://cifss-ost.sec.gov.ph/user/login</a>

such as: AFS, GIS, GFFS, LCFS, LCIF, FCFS. FCIF, IHFS, BDFS, PHFS etc. ANO, ANHAM, FS-PARENT, FS-CONSOLIDATED, OPC\_AO, AFS WITH NSPO FORM 1,2,3 AND 4,5,6, AFS WITH NSPO FORM 1,2,3 (FOUNDATIONS)

Further, pursuant to SEC Memorandum Circular No. 3, series of 2021, scanned copies of the printed reports with wet signature and proper notarization shall be filed in **PORTABLE DOCUMENT FORMAT** (**PDF**) Secondary Reports such as:

17-A, 17-C, 17-L, 17-Q, ICASR, ICA-QR, ICA-AR, 23-A, 23-B, I-ACGR, ACGR, Monthly Reports, Quarterly Reports, Letters, OPC(ALTERNATE NOMINEE),GIS-G, 52-AR, IHAR,AMLA-CF,NPM,NPAM, BP-FCLC, CHINESEWALL, 39-AR,36-AR, PNFS, MCG, S10/SEC-NTCE-EXEMPT, through email at

### ictdsubmission@sec.gov.ph

FOR MC28, please go to SEC website:

1

https://apps010.sec.gov.ph

For your information and guidance.

Thank you and keep safe.

The contents of this e-mail message and any attachments are confidential and are intended solely for the addressee. The information may also be legally privileged. This transmission is sent in trust, for the sole purpose of delivery to the intended recipient. If you have received this transmission in error, any use, reproduction or dissemination of this transmission is strictly prohibited. If you are not the intended recipient, please immediately notify the sender via e-mail or phone and delete this message and its attachments. If any.

The contents of this e-mail message and any attachments are confidential and are intended solely for the addressee. The information may also be legally privileged. This transmission is sent in trust, for the sole purpose of delivery to the intended recipient. If you have received this transmission in error, any use, reproduction or dissemination of this transmission is strictly prohibited. If you are not the intended recipient, please immediately notify the sender via e-mail or phone and delete this message and its attachments, if any.

## **COVER SHEET**

																					A	S	o	9	4	-	0	8	8		8	0
																								SEC	Reg	gistra	ation	Nuı	nbei			
P	E	T	R	0	E	N	E	R	G	Y		R	E	S	O	U	R	C	E	S		C	O	R	P	O	R	A	T	I	0	N
A	N	D		S	U	В	S	I	D	I	A	R	I	E	S																	
Ī																																
H																																
H				<u>                                       </u>					l <u> </u>			l																				
	<u> </u>												(Co	mpa	ny's	Ful	l Naı	me)														
7	T	Н		F	L	o	o	R		J	M	T		В	U	I	L	D	I	N	G											
Α	D	В		A	V	E	N	U	Е		o	R	Т	I	G	A	S		C	Е	N	Т	E	R								
P	A	s	I	G		C	I	Т	Y																							
										(Bus	ines	s Ad	dres	s: N	o. St	reet	City	/Tov	vn/P	rovi	nce)											J
	N	Iari	ia (						De	Ri	ver	a															37-					
					(Cor	ntact	Per	son)						1	Firs	t Oı	ıart	er						(Co	mpa	any '	Tele	pho	ne N	umb	er)	
1	2	]	3	1									Ĺ	1	7	-		$\frac{\alpha}{2}$				1						0	7		2	5
M	onth			ay												-												Mo			Da	
	(Fis	scal Y	Y ear	.)																								(A	nnua	l Me	etın	g)
_											(Se	cond	lary	Lice	nse '	Тур	e, If	App	licat	ole)												
Dep	t. Ro	equir	ing	this	Doc.					-													An	nenc	led A	Artic	les N	Vum	ber/S	Secti	on	
_					1																			Tota	al A	mou	nt of	Boı	row	ings		_
		,98																														
Tot	al N	o. of	Stoo	kho	lder	S																	Do	mes	tic				F	oreig	ņ	
										То	be a	ccon	 nplis	hed	by S	EC	Pers	onne	l co	ncer	ned											
_			Fi	ile N	lumb	er									LC	CU																
_	1		Do	ocun	nent	ID			1	ı					Cas	hier					•											
								:																								
		S	ГΑ	M P	S																											
								į										I	Rema	arks:	Ple	ase ı	ıse E	BLA	CK i	ink f	or sc	anni	ing p	urpo	ses.	

# SECURITIES AND EXCHANGE COMMISSION SEC FORM 17-Q

#### QUARTERLY REPORT PURSUANT TO SECTION 11 OF THE SECURITIES REGULATION CODE (SRC) AND SRC RULE 17(a)-1(b) (2) THEREUNDER

1.	31 March 2023	
	For the quarterly period ended	
2.	SEC Identification Number ASOS	94-08880 3. BIR Tax Identification No. 004-471-419-000
4.	PetroEnergy Resources Corporation Exact name of registrant as specific	
5.	Manila, Philippines Province, country or other jurisdic of incorporation	6. (SEC Use Only) tion Industry Classification Code:
7.	7 <sup>th</sup> Floor JMT Condominium, ADE Address of principal office	Avenue, Pasig City 1605  Postal Code
8.	(632) 8637-2917 Registrant's telephone number, inc	cluding area code
9.	Not Applicable Former name, former address and	former fiscal year, if changed since last report
10.	Securities registered pursuant to Se	ections 8 and 12 of the Code, or Section 4 and 8 of the RSA
	Title of Each Class	Number of Shares of Common Stock Outstanding
	Common (par value of P1.00/share	e) 568,711,842
	Amount of Debt Outstanding = ₱4	.,262,130,637
11.		ed on the Philippine Stock Exchange? on shares are listed in the Philippine Stock Exchange.
12.	Indicate by check mark whether th	e registrant:
	SRC Rule 11(a)-1 thereunder	to be filed by Section 11 of the Securities Regulation Code(SRC) and and Sections 26 and 141 of the Corporation Code of the Philippines ths (or for such shorter period the registrant was required to file such
	Yes [/]	
	b. has been subject to such filin	g requirements for the past 90 days
	Yes [/]	

## TABLE OF CONTENTS

	Page no.
PART I FINANCIAL INFORMATION	
Item 1. Financial Statements	
1. Consolidated Statements of Financial Position As of March 31, 2023, March 31, 2022 and December 31, 2022	4
<ol> <li>Consolidated Statements of Income         For the quarter ended March 31, 2023 and March 31, 2022     </li> </ol>	5
3. Consolidated Statements of Comprehensive Income For the quarter ended March 31, 2023 and March 31, 2022	6
4. Consolidated Statement of Changes in Equity As of March 31, 2023, March 31, 2022 and December 31, 2022	7
5. Consolidated Statement of Cash flows As of March 31, 2023, March 31, 2022 and December 31, 2022	8
6. Notes to Unaudited Financial Statements	9 - 60
Item 2. Management Discussion and Analysis of Financial Condition and Results of Operations	
<ol> <li>Financial Position – March 31, 2023 and December 31, 2022</li> <li>Results of Operations – For the quarter ended Mar 31, 2023 and Mar 31, 2022</li> <li>Financial Position – March 31, 2023 and March 31, 2022</li> <li>Key performance indicators</li> <li>Discussion of Indicators of the Company's Level of Performance</li> <li>Disclosure in view of the current global financial crisis.</li> <li>Operations review and business outlook</li> </ol>	61 - 63 64 - 66 67 - 69 70 70 71 71 - 74
PART II OTHER INFORMATION	74
OTHER SUPPLEMENTARY SCHEDULES  Supplementary Information and disclosures required on SRC Rule 68 Schedule of Financial Soundness Indicators  Map of relationships of companies within the group Reconciliation of Retained Earnings Available for Dividend Declaration Report on Stock Rights Offering	75 - 76 77 78 79 80
SIGNATURES	81

## UNAUDITED CONSOLIDATED STATEMENTS OF FINANCIAL POSITION (Amounts in Philippine Peso)

	Unaudited	Unaudited	Audited
	30-Mar-23	30-Mar-22	31-Dec-22
ASSETS			
Current Assets			
Cash and cash equivalents	₱1,687,055,733	₱1,213,396,921	₱1,677,231,584
Short term investments	2,575,286,425	-	946,044,355
Restricted cash	335,589,896	780,197,555	2,063,387,986
Receivables	459,565,482	472,589,066	452,192,649
Financial assets at fair value through profit and loss (FVTPL)	7,145,746	8,036,775	7,540,090
Contract Assets - current portion	17,734,939	1,030,789	21,949,016
Crude oil inventory	76,061,522	47,235,013	14,437,192
Other current assets	209,175,979	231,346,681	165,279,803
Total Current Assets	5,367,615,722	2,753,832,800	5,348,062,675
Noncurrent Assets			
Property and equipment-net	8,158,422,721	7,891,320,079	8,196,897,057
Deferred oil exploration cost	355,951,118	216,717,350	311,883,011
Contract assets - net of current portion	293,437,957	240,335,477	274,409,474
Investment in a joint venture	1,934,317,304	1,784,948,164	1,877,522,983
Right of use of asset	340,580,472	357,327,370	342,614,655
Deferred tax assets-net	11,113,003	12,480,552	10,927,929
Investment properties-net	1,611,533	1,611,533	1,611,533
Other noncurrent assets	499,779,985	372,429,181	455,882,782
Total Noncurrent Assets	11,595,214,093	10,877,169,706	11,471,749,424
TOTAL ASSETS	₱16,962,829,815	₱13,631,002,506	₱16,819,812,099
LIABILITIES AND EQUITY			
LIABILITIES AND EQUITY Current Liabilities			
Current Liabilities	₽504,024,564	₱505,151,952	₱551,463,206
Current Liabilities Accounts payable and accrued expenses	₱504,024,564 791,730,980	₱505,151,952 840,693,234	₱551,463,206 947,144,643
Current Liabilities Accounts payable and accrued expenses Loans payable - current			₱551,463,206 947,144,643 22,734,502
Current Liabilities Accounts payable and accrued expenses Loans payable - current Lease liabilities - current	791,730,980	840,693,234	947,144,643 22,734,502
Current Liabilities Accounts payable and accrued expenses Loans payable - current Lease liabilities - current Income tax payable	791,730,980 29,506,086	840,693,234 13,615,067	947,144,643 22,734,502 5,995,154
•	791,730,980 29,506,086 19,086,864	840,693,234 13,615,067 37,882,335	947,144,643 22,734,502 5,995,154
Current Liabilities Accounts payable and accrued expenses Loans payable - current Lease liabilities - current Income tax payable Total Current Liabilities Noncurrent Liabilities	791,730,980 29,506,086 19,086,864	840,693,234 13,615,067 37,882,335	947,144,643 22,734,502 5,995,154 1,527,337,505
Current Liabilities Accounts payable and accrued expenses Loans payable - current Lease liabilities - current Income tax payable Total Current Liabilities Noncurrent Liabilities Loans payable - net of current portion	791,730,980 29,506,086 19,086,864 1,344,348,494	840,693,234 13,615,067 37,882,335 1,397,342,588	947,144,643 22,734,502 5,995,154 1,527,337,505 2,530,784,409
Current Liabilities Accounts payable and accrued expenses Loans payable - current Lease liabilities - current Income tax payable Total Current Liabilities Noncurrent Liabilities Loans payable - net of current portion Lease liabilities - net of current portion	791,730,980 29,506,086 19,086,864 1,344,348,494 2,531,709,685	840,693,234 13,615,067 37,882,335 1,397,342,588 3,226,486,980	947,144,643 22,734,502 5,995,154 1,527,337,505 2,530,784,409 306,059,838
Current Liabilities Accounts payable and accrued expenses Loans payable - current Lease liabilities - current Income tax payable Total Current Liabilities Noncurrent Liabilities Loans payable - net of current portion Lease liabilities - net of current portion Asset retirement obligation	791,730,980 29,506,086 19,086,864 1,344,348,494 2,531,709,685 309,753,594	840,693,234 13,615,067 37,882,335 1,397,342,588 3,226,486,980 325,848,439	947,144,643 22,734,502 5,995,154 1,527,337,505 2,530,784,409 306,059,838 66,230,330
Current Liabilities Accounts payable and accrued expenses Loans payable - current Lease liabilities - current Income tax payable Total Current Liabilities Noncurrent Liabilities Loans payable - net of current portion Lease liabilities - net of current portion Asset retirement obligation	791,730,980 29,506,086 19,086,864 1,344,348,494 2,531,709,685 309,753,594 66,770,378	840,693,234 13,615,067 37,882,335 1,397,342,588 3,226,486,980 325,848,439 95,123,996	947,144,643 22,734,502 5,995,154 1,527,337,505 2,530,784,409 306,059,838 66,230,330 12,077,639
Current Liabilities Accounts payable and accrued expenses Loans payable - current Lease liabilities - current Income tax payable Total Current Liabilities Noncurrent Liabilities Loans payable - net of current portion Lease liabilities - net of current portion Asset retirement obligation Other noncurrent liability Total Noncurrent Liabilities	791,730,980 29,506,086 19,086,864 1,344,348,494 2,531,709,685 309,753,594 66,770,378 9,548,486	840,693,234 13,615,067 37,882,335 1,397,342,588 3,226,486,980 325,848,439 95,123,996 19,734,887	947,144,643 22,734,502 5,995,154 1,527,337,505 2,530,784,409 306,059,838 66,230,330 12,077,639
Current Liabilities Accounts payable and accrued expenses Loans payable - current Lease liabilities - current Income tax payable Total Current Liabilities Noncurrent Liabilities Loans payable - net of current portion Lease liabilities - net of current portion Asset retirement obligation Other noncurrent Liabilities Total Noncurrent Liabilities Total Liabilities	791,730,980 29,506,086 19,086,864 1,344,348,494 2,531,709,685 309,753,594 66,770,378 9,548,486 2,917,782,143	840,693,234 13,615,067 37,882,335 1,397,342,588 3,226,486,980 325,848,439 95,123,996 19,734,887 3,667,194,302	947,144,643 22,734,502 5,995,154 1,527,337,505 2,530,784,409 306,059,838 66,230,330 12,077,639 2,915,152,216
Current Liabilities Accounts payable and accrued expenses Loans payable - current Lease liabilities - current Income tax payable Total Current Liabilities Noncurrent Liabilities Loans payable - net of current portion Lease liabilities - net of current portion Asset retirement obligation Other noncurrent liability Total Noncurrent Liabilities Total Liabilities Equity	791,730,980 29,506,086 19,086,864 1,344,348,494 2,531,709,685 309,753,594 66,770,378 9,548,486 2,917,782,143	840,693,234 13,615,067 37,882,335 1,397,342,588 3,226,486,980 325,848,439 95,123,996 19,734,887 3,667,194,302	947,144,643 22,734,502 5,995,154 1,527,337,505 2,530,784,409 306,059,838 66,230,330 12,077,639 2,915,152,216
Current Liabilities Accounts payable and accrued expenses Loans payable - current Lease liabilities - current Income tax payable Total Current Liabilities Noncurrent Liabilities Loans payable - net of current portion Lease liabilities - net of current portion Asset retirement obligation Other noncurrent liability Total Noncurrent Liabilities Total Liabilities Equity Attributable to equity holders of the Parent Company	791,730,980 29,506,086 19,086,864 1,344,348,494 2,531,709,685 309,753,594 66,770,378 9,548,486 2,917,782,143 4,262,130,637	840,693,234 13,615,067 37,882,335 1,397,342,588 3,226,486,980 325,848,439 95,123,996 19,734,887 3,667,194,302 5,064,536,890	947,144,643 22,734,502 5,995,154 1,527,337,505 2,530,784,409 306,059,838 66,230,330 12,077,639 2,915,152,216
Current Liabilities Accounts payable and accrued expenses Loans payable - current Lease liabilities - current Income tax payable Total Current Liabilities Noncurrent Liabilities Loans payable - net of current portion Lease liabilities - net of current portion Asset retirement obligation Other noncurrent liability Total Noncurrent Liabilities Total Liabilities Equity	791,730,980 29,506,086 19,086,864 1,344,348,494 2,531,709,685 309,753,594 66,770,378 9,548,486 2,917,782,143	840,693,234 13,615,067 37,882,335 1,397,342,588 3,226,486,980 325,848,439 95,123,996 19,734,887 3,667,194,302	947,144,643 22,734,502 5,995,154 1,527,337,505 2,530,784,409 306,059,838 66,230,330 12,077,639 2,915,152,216 4,442,489,721
Current Liabilities Accounts payable and accrued expenses Loans payable - current Lease liabilities - current Income tax payable Total Current Liabilities Noncurrent Liabilities Loans payable - net of current portion Lease liabilities - net of current portion Asset retirement obligation Other noncurrent liability Total Noncurrent Liabilities Total Liabilities Equity Attributable to equity holders of the Parent Company Capital stock	791,730,980 29,506,086 19,086,864 1,344,348,494 2,531,709,685 309,753,594 66,770,378 9,548,486 2,917,782,143 4,262,130,637	840,693,234 13,615,067 37,882,335 1,397,342,588 3,226,486,980 325,848,439 95,123,996 19,734,887 3,667,194,302 5,064,536,890	947,144,643 22,734,502 5,995,154 1,527,337,505 2,530,784,409 306,059,838 66,230,330 12,077,639 2,915,152,216 4,442,489,721
Current Liabilities Accounts payable and accrued expenses Loans payable - current Lease liabilities - current Income tax payable Total Current Liabilities Noncurrent Liabilities Loans payable - net of current portion Lease liabilities - net of current portion Asset retirement obligation Other noncurrent liability Total Noncurrent Liabilities Total Liabilities Equity Attributable to equity holders of the Parent Company Capital stock Additional paid- in capital	791,730,980 29,506,086 19,086,864 1,344,348,494 2,531,709,685 309,753,594 66,770,378 9,548,486 2,917,782,143 4,262,130,637 568,711,842 2,156,679,049	840,693,234 13,615,067 37,882,335 1,397,342,588 3,226,486,980 325,848,439 95,123,996 19,734,887 3,667,194,302 5,064,536,890 568,711,842 2,156,679,049	947,144,643 22,734,502 5,995,154 1,527,337,505 2,530,784,409 306,059,838 66,230,330 12,077,639 2,915,152,216 4,442,489,721 568,711,842 2,156,679,049 3,182,613,298
Current Liabilities Accounts payable and accrued expenses Loans payable - current Lease liabilities - current Income tax payable Total Current Liabilities Noncurrent Liabilities Loans payable - net of current portion Lease liabilities - net of current portion Asset retirement obligation Other noncurrent liability Total Noncurrent Liabilities Total Liabilities Equity Attributable to equity holders of the Parent Company Capital stock Additional paid- in capital Retained earnings	791,730,980 29,506,086 19,086,864 1,344,348,494 2,531,709,685 309,753,594 66,770,378 9,548,486 2,917,782,143 4,262,130,637 568,711,842 2,156,679,049 3,355,224,738	840,693,234 13,615,067 37,882,335 1,397,342,588 3,226,486,980 325,848,439 95,123,996 19,734,887 3,667,194,302 5,064,536,890 568,711,842 2,156,679,049 2,839,483,052	947,144,643 22,734,502 5,995,154 1,527,337,505 2,530,784,409 306,059,838 66,230,330 12,077,639 2,915,152,216 4,442,489,721 568,711,842 2,156,679,049 3,182,613,298 736,716,986
Current Liabilities Accounts payable and accrued expenses Loans payable - current Lease liabilities - current Income tax payable Total Current Liabilities Noncurrent Liabilities Loans payable - net of current portion Lease liabilities - net of current portion Asset retirement obligation Other noncurrent liability Total Noncurrent Liabilities Total Liabilities Equity Attributable to equity holders of the Parent Company Capital stock Additional paid- in capital Retained earnings Equity reserve	791,730,980 29,506,086 19,086,864 1,344,348,494 2,531,709,685 309,753,594 66,770,378 9,548,486 2,917,782,143 4,262,130,637 568,711,842 2,156,679,049 3,355,224,738 1,177,074,157	840,693,234 13,615,067 37,882,335 1,397,342,588 3,226,486,980 325,848,439 95,123,996 19,734,887 3,667,194,302 5,064,536,890 568,711,842 2,156,679,049 2,839,483,052 80,049,238	947,144,643 22,734,502 5,995,154 1,527,337,505 2,530,784,409 306,059,838 66,230,330 12,077,639 2,915,152,216 4,442,489,721 568,711,842 2,156,679,049 3,182,613,298 736,716,986 4,104,237
Current Liabilities Accounts payable and accrued expenses Loans payable - current Lease liabilities - current Income tax payable Total Current Liabilities Noncurrent Liabilities Loans payable - net of current portion Lease liabilities - net of current portion Asset retirement obligation Other noncurrent liability Total Noncurrent Liabilities Total Liabilities Equity Attributable to equity holders of the Parent Company Capital stock Additional paid- in capital Retained earnings Equity reserve Remeasurement loss on defined benefit obligation	791,730,980 29,506,086 19,086,864 1,344,348,494 2,531,709,685 309,753,594 66,770,378 9,548,486 2,917,782,143 4,262,130,637 568,711,842 2,156,679,049 3,355,224,738 1,177,074,157 4,104,237	840,693,234 13,615,067 37,882,335 1,397,342,588 3,226,486,980 325,848,439 95,123,996 19,734,887 3,667,194,302 5,064,536,890 568,711,842 2,156,679,049 2,839,483,052 80,049,238 (4,570,913)	947,144,643 22,734,502 5,995,154 1,527,337,505 2,530,784,409 306,059,838 66,230,330 12,077,639 2,915,152,216 4,442,489,721 568,711,842 2,156,679,049 3,182,613,298 736,716,986 4,104,237
Current Liabilities Accounts payable and accrued expenses Loans payable - current Lease liabilities - current Income tax payable Total Current Liabilities Noncurrent Liabilities Loans payable - net of current portion Lease liabilities - net of current portion Asset retirement obligation Other noncurrent liability Total Noncurrent Liabilities Total Liabilities Equity Attributable to equity holders of the Parent Company Capital stock Additional paid- in capital Retained earnings Equity reserve Remeasurement loss on defined benefit obligation Share in other comprehensive income of a Joint Venture	791,730,980 29,506,086 19,086,864 1,344,348,494 2,531,709,685 309,753,594 66,770,378 9,548,486 2,917,782,143 4,262,130,637 568,711,842 2,156,679,049 3,355,224,738 1,177,074,157 4,104,237 (78,815)	840,693,234 13,615,067 37,882,335 1,397,342,588 3,226,486,980 325,848,439 95,123,996 19,734,887 3,667,194,302 5,064,536,890 568,711,842 2,156,679,049 2,839,483,052 80,049,238 (4,570,913) (456,727)	947,144,643 22,734,502 5,995,154 1,527,337,505  2,530,784,409 306,059,838 66,230,330 12,077,639 2,915,152,216 4,442,489,721  568,711,842 2,156,679,049 3,182,613,298 736,716,986 4,104,237 (78,815) 114,499,681
Current Liabilities Accounts payable and accrued expenses Loans payable - current Lease liabilities - current Income tax payable Total Current Liabilities Noncurrent Liabilities Loans payable - net of current portion Lease liabilities - net of current portion Asset retirement obligation Other noncurrent liability Total Noncurrent Liabilities Total Liabilities Equity Attributable to equity holders of the Parent Company Capital stock Additional paid- in capital Retained earnings Equity reserve Remeasurement loss on defined benefit obligation Share in other comprehensive income of a Joint Venture Cumulative translation adjustment	791,730,980 29,506,086 19,086,864 1,344,348,494 2,531,709,685 309,753,594 66,770,378 9,548,486 2,917,782,143 4,262,130,637 568,711,842 2,156,679,049 3,355,224,738 1,177,074,157 4,104,237 (78,815) 114,499,681	840,693,234 13,615,067 37,882,335 1,397,342,588 3,226,486,980 325,848,439 95,123,996 19,734,887 3,667,194,302 5,064,536,890 568,711,842 2,156,679,049 2,839,483,052 80,049,238 (4,570,913) (456,727) 114,499,681	947,144,643 22,734,502 5,995,154 1,527,337,505 2,530,784,409 306,059,838 66,230,330 12,077,639 2,915,152,216 4,442,489,721 568,711,842 2,156,679,049 3,182,613,298 736,716,986 4,104,237 (78,815)
Current Liabilities Accounts payable and accrued expenses Loans payable - current Lease liabilities - current Income tax payable Total Current Liabilities Noncurrent Liabilities Loans payable - net of current portion Lease liabilities - net of current portion Asset retirement obligation Other noncurrent liability Total Noncurrent Liabilities Total Liabilities Equity Attributable to equity holders of the Parent Company Capital stock Additional paid- in capital Retained earnings Equity reserve Remeasurement loss on defined benefit obligation Share in other comprehensive income of a Joint Venture Cumulative translation adjustment	791,730,980 29,506,086 19,086,864 1,344,348,494 2,531,709,685 309,753,594 66,770,378 9,548,486 2,917,782,143 4,262,130,637 568,711,842 2,156,679,049 3,355,224,738 1,177,074,157 4,104,237 (78,815) 114,499,681 7,376,214,889	840,693,234 13,615,067 37,882,335 1,397,342,588 3,226,486,980 325,848,439 95,123,996 19,734,887 3,667,194,302 5,064,536,890 568,711,842 2,156,679,049 2,839,483,052 80,049,238 (4,570,913) (456,727) 114,499,681 5,754,395,222	947,144,643 22,734,502 5,995,154 1,527,337,505  2,530,784,409 306,059,838 66,230,330 12,077,639 2,915,152,216 4,442,489,721  568,711,842 2,156,679,049 3,182,613,298 736,716,986 4,104,237 (78,815) 114,499,681 6,763,246,278
Current Liabilities Accounts payable and accrued expenses Loans payable - current Lease liabilities - current Income tax payable Total Current Liabilities Noncurrent Liabilities Loans payable - net of current portion Lease liabilities - net of current portion Asset retirement obligation Other noncurrent liability Total Noncurrent Liabilities Total Liabilities Equity Attributable to equity holders of the Parent Company Capital stock Additional paid- in capital Retained earnings Equity reserve Remeasurement loss on defined benefit obligation Share in other comprehensive income of a Joint Venture	791,730,980 29,506,086 19,086,864 1,344,348,494 2,531,709,685 309,753,594 66,770,378 9,548,486 2,917,782,143 4,262,130,637 568,711,842 2,156,679,049 3,355,224,738 1,177,074,157 4,104,237 (78,815) 114,499,681 7,376,214,889	840,693,234 13,615,067 37,882,335 1,397,342,588 3,226,486,980 325,848,439 95,123,996 19,734,887 3,667,194,302 5,064,536,890 568,711,842 2,156,679,049 2,839,483,052 80,049,238 (4,570,913) (456,727) 114,499,681 5,754,395,222	947,144,643 22,734,502 5,995,154 1,527,337,505  2,530,784,409 306,059,838 66,230,330 12,077,639 2,915,152,216 4,442,489,721  568,711,842 2,156,679,049 3,182,613,298 736,716,986 4,104,237 (78,815) 114,499,681 6,763,246,278 3,963,021,100

# **UNAUDITED CONSOLIDATED STATEMENTS OF INCOME** (Amounts in Philippine Peso)

# Unaudited For the 1st Quarter ending

	Tor the 1st Quarter enting	
	31-Mar-23	31-Mar-22
REVENUES		
Electricity sales	₱501,633,22 <b>4</b>	₱425,026,400
Oil revenues	90,756,711	152,616,468
Other revenues	15,185,878	14,508,584
	607,575,813	592,151,452
COST OF SALES		
Cost of sales - Electricity	188,802,590	186,142,493
Cost of sales - Oil Production	102,995,554	86,942,657
Change in crude oil inventory	(61,624,330)	(34,618,337)
Cost of sales - Others	14,912,083	14,359,867
	245,085,897	252,826,680
GROSS INCOME	362,489,916	339,324,772
GENERAL AND ADMINISTRATIVE EXPENSES	42,211,108	37,802,772
OTHER INCOME (CHARGES)		
Interest expense	(68,364,221)	(76,806,425)
Share in net income of an Associate	52,894,321	49,822,320
Interest income	50,189,062	2,770,494
		624,488
Net unrealized foreign exchange gain (loss)	(3,348,669)	
Accretion expense	(1,799,157)	(856,780)
Net unrealized gain (loss) on fair value	(394,344)	449,547
changes on financial assets at FVPL		0 (17 (10
Miscellaneous income (charges)	3,741,940	2,645,642
	32,918,932	(21,350,714)
INCOME BEFORE INCOME TAX	353,197,740	280,171,286
PROVISION FOR (BENEFIT FROM) INCOME TAX	13,528,519	27,698,829
NET INCOME	₱339,669,221	₱252,472,457
NET INCOME ATTRIBUTABLE TO:		
	170 (11 440	176 057 400
Equity Holders of the Parent Company	172,611,440	176,957,400
Noncontrolling interest - IS	167,057,781	75,515,057
NET INCOME	₱339,669,221	₱252,472,457
EARNINGS PER SHARE FOR NET INCOME		
ATTRIBUTABLE TO EQUITY HOLDERS OF THE PADENT COMPANY PASIC AND DILLITED	0.3035	0.3112
THE PARENT COMPANY- BASIC AND DILUTED	0.3035	0.3112

# UNAUDITED CONSOLIDATED STATEMENTS OF COMPREHENSIVE INCOME (Amounts in Philippine Peso)

	31-Mar-23	31-Mar-22
NET INCOME	₱339,669,221	₱252,472,457
OTHER COMPREHENSIVE INCOME (LOSS)		
Item to be reclassified to profit or loss in subsequent periods		
Movements in cumulative translation adjustment - net of tax	-	-
Item not to be reclassified to profit or loss in subsequent periods		
Remeasurement gains on net accrued retirement liability - net of tax	-	-
Share in other comprehensive income of a joint venture	-	-
TOTAL OTHER COMPREHENSIVE INCOME (LOSS)	-	-
TOTAL COMPREHENSIVE INCOME	339,669,221	252,472,457
TOTAL COMPREHENSIVE INCOME (LOSS) ATTRIBUTATBLE TO:		
Equity Holders of the Parent Company	172,611,440	176,957,400
Noncontrolling interest - IS	167,057,781	75,515,057
TOTAL COMPREHENSIVE INCOME	339,669,221	252,472,457

## UNAUDITED CONSOLIDATED STATEMENTS OF CHANGES IN EQUITY (In Philippine Peso)

	Unaudited	Unaudited	Audited
	31-Mar-23	31-Mar-22	31-Dec-22
CAPITAL STOCK			
Authorized capital 700,000,000			
Issued and outstanding			
Balance beginning of year 568,711,842	568,711,842	568,711,842	568,711,842
Total issued and outstanding 568,711,842	2 00,7,0	,	, , ,
	568,711,842	568,711,842	568,711,842
ADDITIONAL PAID-IN CAPITAL			
Balance beginning of year	2,156,679,049	2,156,679,049	2,156,679,049
Additions during the period	2,130,073,043	2,130,077,047	2,130,077,047
Additions during the period	2,156,679,049	2,156,679,049	2,156,679,049
UNAPPROPRIATED RETAINED EARNINGS	2,130,075,015	2,130,075,015	2,130,073,013
Balance at beginning of year	3,182,613,298	2,662,525,652	2,662,525,652
Dividend declaration	3,102,013,290	2,002,323,032	(28,435,592)
Net Income	172,611,440	176,957,400	548,523,238
Net meone	3,355,224,738	2,839,483,052	3,182,613,298
	0,000,221,700	2,000,100,002	2,102,012,270
REMEASUREMENT OF NET ACCRUED RETIREMENT LIABILITY			
Balance at beginning of year	4,104,237	(4,570,913)	(4,570,914)
Remeasurement gain (loss) on accrued retirement liability	-	-	8,675,151
	4,104,237	(4,570,913)	4,104,237
CHAREBLOCKOE A LOINTENENTHE			
SHARE IN OCI OF A JOINT VENTURE  Palance at haginning of years	(70.015)	(617 275)	(617 275)
Balance at beginning of year	(78,815)	(617,375)	(617,375)
Share in other comprehensive income of a Joint Venture	(70.915)	160,648	538,560
	(78,815)	(456,727)	(78,815)
CUMULATIVE TRANSLATION ADJUSTMENT			
Balance at beginning of year	114,499,681	114,499,681	114,499,681
Movement of cumulative translation adjustment	-	-	-
	114,499,681	114,499,681	114,499,681
PARENT'S OTHER EQUITY RESERVES			
Balance at beginning of year	736,716,986	80,049,238	80,049,238
Change in ownership without loss of control	440,357,171	_	656,667,748
PARENT'S OTHER EQUITY RESERVES	1,177,074,157	80,049,238	736,716,986
TOTAL EQUITY ATTRIBUTED TO EQUITY HOLDERS OF PARENT	7,376,214,889	5,754,395,222	6,763,246,278
NONCONTROLLING INTEREST	2 0 62 021 100	2 52 6 52 5 40 5	2 52 6 52 5 40 5
Balance at beginning of year	3,963,021,100	2,736,537,487	2,736,537,487
Net income	167,057,781	75,515,057	314,553,781
Increase in non-controlling interests - stock issuances	1,634,762,579	-	1,690,181,478
Change in ownership without loss of control	(440,357,171)	-	(656,667,748)
Remeasurement loss on defined benefit obligation	-	17,850	993,510
Share in other comprehensive income of a Joint Venture Cash dividends	-	-	222,592
Cash dividends	5,324,484,289	2,812,070,394	(122,800,000) <b>3,963,021,100</b>
	- , , ,= 02	,,-, <b>v,</b> ,-	- ; ; ;- 00
DEPOSIT FOR FUTURE STOCK SUBSCRIPTION			
Balance at beginning of year	1,651,055,000	-	-
Deposit for stock subscription	-	-	1,651,055,000
Conversion of Deposit to Capital Stock and APIC	(1,651,055,000)		1 (51 055 000
	-	-	1,651,055,000
TOTAL EQUITY	12,700,699,178	8,566,465,616	12,377,322,378

## PETROENERGY RESOURCES CORPORATION

## UNAUDITED CONSOLIDATED STATEMENTS OF CASHFLOWS

(Amounts in Philippine Peso)

	Unaudited	Unaudited	Audited
	31-Mar-23	31-Mar-22	31-Dec-22
CASH FLOWS FROM OPERATING ACTIVITIES			
Income before income tax	353,197,740	280,171,286	901,669,911
Adjustments for:			
Interest expense	68,364,221	76,806,425	292,324,806
Depletion, depreciation and amortization	147,576,071	137,593,760	551,078,397
Impairment loss (reversal)	=	-	(11,299,369)
Share in net income (loss) of joint venture	(52,894,321)	(49,822,320)	(81,512,921)
Net unrealized foreign exchange loss (gain)	3,348,669	(624,488)	(2,663,406)
Provision for probable losses	-	-	6,105,757
Accretion expense	1,799,157	856,780	3,622,334
Dividend income	(12,300)	-	(79,047
Gain on sale of property, plant and equipment	-	(2,679)	(337,611)
Gain on change in estimate of ARO	-	-	(1,232,259)
Net loss (gain) on fair value changes on financial assets at fair value through profit or loss	394,344	(449,547)	47,138
Interest income	(50,189,062)	(2,770,494)	(51,154,475)
Movement in accrued retirement liability	=	-	(4,343,624)
Operating income before working capital changes	471,584,519	441,758,723	1,602,225,631
Decrease (increase) in:			
Receivables	(37,266,684)	(79,645,686)	(37,465,978)
Contract Assets	-	-	(74,120,369)
Input VAT	(2,890,252)	(2,501,612)	(2,507,220)
Other current assets	(1,558,072,082)	(289,988,989)	(747,059,803)
Increase in Accounts payable and accrued expenses	(39,154,305)	81,070,890	153,102,244
Cash generated from (used in) operations	(1,165,798,804)	150,693,326	894,174,505
Interest received	29,893,851	2,490,567	28,340,045
Income taxes paid, including movement in CWT	(621,883)	(9,592,169)	(51,390,749)
Net cash provided by (used in) operating activities	(1,136,526,836)	143,591,724	871,123,801
CASH FLOWS FROM INVESTING ACTIVITIES			
Payments for:			
Acquisitions of property, plant and equipment	(99,966,338)	(29,107,341)	(659,351,144)
Deferred oil exploration costs	(44,068,107)	(100,910,426)	(208,597,575)
Acquisitions of intangibles	=	-	(8,704,649)
Advances to contractors	=	-	(45,777,526)
(Increase)/decrease in deferred development costs	(45,544,265)	-	(74,301,563)
disposals of property, plant and equipment		-	1,110,936
Dividends received	12,300	-	79,047
(Increase)/decrease in Other noncurrent assets	(24,352,253)	(29,220,263)	(61,405,058)
Net cash used in investing activities	(260,603,058)	(159,238,030)	(1,056,947,532)
CASH FLOWS FROM FINANCING ACTIVITIES			
Proceeds from:			
Availments of loans	129,880,000	-	561,000,000
Issuance of stocks to NCI	1,634,762,579	-	1,693,681,477
Payments of:			
Loans	(285,400,000)	-	(1,155,920,789)
Interest	(67,934,291)	(20,064,077)	(291,405,251)
Dividends to Non-Controlling Interest	=	-	(122,800,000)
Lease liabilities	(911,070)	(911,070)	(37,490,050)
Dividends by the Parent Company	=		(28,435,593)
Increase in other noncurrent liabilities	1,164,603	6,195,697	-
Net cash provided by financing activities	1,411,561,821	(14,779,450)	618,629,794
EFFECT OF FOREIGN EXCHANGE RATE CHANGES ON CASH AND CASH EQUIVALENTS	(4,607,778)	2,060,576	2,663,420
NET INCREASE (DECREASE) IN CASH AND			
CASH EQUIVALENTS	9,824,149	(28,365,180)	435,469,483
CASH AND CASH EQUIVALENTS, BEGINNING	1,677,231,584	1,241,762,101	1,241,762,101
CASH AND CASH EQUIVALENTS, END	1,687,055,733	1,213,396,921	1,677,231,584

## NOTES TO CONSOLIDATED FINANCIAL STATEMENTS

## 1. Corporate Information

## a. Organization

PetroEnergy Resources Corporation ("PERC" or "PetroEnergy" or the "Parent Company") is a publicly-listed domestic corporation. Its registered office and principal place of business is 7th Floor, JMT Building, ADB Avenue, Ortigas Center, Pasig City.

PERC was organized on September 29, 1994 as Petrotech Consultants, Inc. to provide specialized technical services to its then parent company, Petrofields Corporation, and to companies exploring for oil in the Philippines.

In 1997, PERC simultaneously adopted its present name and changed its primary purpose to oil exploration and development and mining activities. Subsequently in 1999, PERC assumed Petrofields' oil exploration contracts in the Philippines and the Production Sharing Contract covering the Etame discovery block in Gabon, West Africa.

On August 11, 2004, PERC's shares of stock were listed at the Philippine Stock Exchange (PSE) by way of introduction.

In 2009, following the enactment of Republic Act No. 9513, otherwise known as the "Renewable Energy Act of 2008" (RE Law), PERC amended its articles of incorporation to include among its purposes the business of generating power from renewable sources such as, but not limited to, biomass, hydro, solar, wind, geothermal, ocean and such other renewable sources of power.

On March 31, 2010, PERC incorporated PetroGreen Energy Corporation ("PetroGreen" or "PGEC"), its 67.5%-owned subsidiary (76.92%-owned in 2022), to act as its renewable energy arm and holding company. PGEC ventured into renewable energy development and power generation through its subsidiaries and affiliate: (a) Maibarara Geothermal, Inc. ("MGI", 65%-owned) - owner and Renewable Energy (RE) developer of the 20 MW Maibarara Geothermal Power Project (MGPP-1) in Santo Tomas, Batangas and its expansion, the 12 MW MGPP-2; (b) PetroSolar Corporation ("PetroSolar", 56%-owned) - owner and RE developer of the 50 MW<sub>DC</sub> Tarlac Solar Power Project (TSPP-1) in Tarlac City and its 20 MW<sub>DC</sub> expansion (TSPP-2); and (c) PetroWind Energy, Inc. ("PetroWind", 40%-owned associate) - owner and developer of the 36 MW Nabas Wind Power Project (NWPP-1) in Nabas and Malay, Aklan.

MGI and PetroSolar are effectively indirect subsidiaries of PetroEnergy through PetroGreen. PetroGreen owns majority of the voting power of MGI and PetroSolar. PetroEnergy, PetroGreen, MGI and PetroSolar are collectively referred to as the "Group" and were incorporated in the Philippines.

## b. Nature of Operations

The Group's two (2) main energy businesses are: (1) upstream oil exploration and development, and (2) power generation from renewable energy resources such as, (a) geothermal, (b) solar, and (c) wind, through the Group's affiliate, PetroWind.

### Upstream Oil Exploration and Development

Petroleum production is on-going in the Etame (Gabon) concession, while the other petroleum concessions in the Philippines are still in the advanced exploration stages or pre-development stages.

#### Renewable Energy

#### Geothermal Energy

The geothermal projects are the 20 MW MGPP-1 in Sto. Tomas, Batangas that started commercial operations on February 8, 2014 and its expansion, the 12 MW MGPP-2 that started commercial operations on April 30, 2018.

## Solar Energy

The Solar power projects are the 50 MWDC TSPP-1 in Tarlac City, Tarlac that started commercial operations on February 10, 2016 and its 20 MWDC expansion (TSPP-2) which has been commissioned and tested on April 22, 2019 and is now awaiting the issuance of Certificate of Compliance (COC) from the Energy Regulatory Commission (ERC).

#### Wind Energy

The wind energy project is the 36-MW NWPP-1 in Nabas, Aklan, where PetroWind has a wind farm. It started its commercial operations on June 10, 2015.

## c. Approval of Consolidated Financial Statements

The accompanying unaudited consolidated interim financial statements as of and for the period ended March 31, 2023 were approved and authorized for issue by the Board of Directors (BOD).

## 2. Basis of Preparation

#### Basis of Preparation

The accompanying consolidated financial statements have been prepared under the historical cost basis, except for financial assets carried at fair value through profit or loss (FVTPL) which are measured at fair value, and crude oil inventory which is valued at net realizable value (NRV).

The financial statements are presented in Philippine Peso (PHP or ₱), which is the Parent Company's functional currency. All amounts are rounded to the nearest PHP unless otherwise stated.

#### Statement of Compliance

The consolidated financial statements have been prepared in compliance with Philippine Financial Reporting Standards (PFRS).

#### 3. Changes in Accounting Policies

The accounting policies adopted are consistent with those of the previous financial year, except that the Group has adopted the following new accounting pronouncements starting January 1, 2022. Adoption of these pronouncements did not have any significant impact on the Group's financial position or performance.

- Amendments to PFRS 3, Reference to the Conceptual Framework
- Amendments to PAS 16, Plant and Equipment: Proceeds before Intended Use
- Amendments to PAS 37, Onerous Contracts Costs of Fulfilling a Contract
- Annual Improvements to PFRSs 2018-2020 Cycle

- Amendments to PFRS 1, First-time Adoption of Philippines Financial Reporting Standards, Subsidiary as a first-time adopter
   Amendments to PFRS 9, Financial Instruments, Fees in the '10 per cent' test for derecognition of financial liabilities
- Amendments to PAS 41, Agriculture, Taxation in fair value measurements

## New Accounting Standards, Interpretations and Amendments Effective Subsequent to December 31, 2022

Pronouncements issued but not yet effective are listed below. Unless otherwise indicated, the Group does not expect that the future adoption of the said pronouncements will have a significant impact on its consolidated financial statements. The Group intends to adopt the following pronouncements when they become effective.

Effective beginning on or after January 1, 2023

- Amendments to PAS 12, Deferred Tax related to Assets and Liabilities arising from a Single Transaction
- Amendments to PAS 8, Definition of Accounting Estimates
- Amendments to PAS 1 and PFRS Practice Statement 2, Disclosure of Accounting Policies

Effective beginning on or after January 1, 2024

- Amendments to PAS 1, Classification of Liabilities as Current or Non-current
- Amendments to PFRS 16, Lease Liability in a Sale and Leaseback

Effective beginning on or after January 1, 2025

• PFRS 17, Insurance Contracts

Deferred effectivity

• Amendments to PFRS 10, Consolidated Financial Statements, and PAS 28, Sale or Contribution of Assets between an Investor and its Associate or Joint Venture

The Group continues to assess the impact of the above new and amended accounting standards and interpretations effective subsequent to 2022 on the Group's financial statements in the period of initial application. Additional disclosures required by these amendments will be included in the consolidated financial statements when these amendments are adopted.

## 4. Summary of Significant Accounting Policies

#### Basis of Consolidation

The consolidated financial statements comprise the financial statements of the Group as at March 31, 2023, March 31, 2022 and December 31, 2022. The financial statements of the subsidiaries are prepared in the same reporting year as the Parent Company, using consistent accounting policies.

Below are the subsidiaries, which are all incorporated in the Philippines, with their respective percentage ownership as of March 31, 2023, March 31, 2022 and December 31, 2022:

	31-Mar-2023	31-Mar-2022	31-Dec-2022
PetroGreen	67.50%	90.00%	76.92%
Percentage share of PetroGreen in its subsidiaries:			
MGI	65.00%	65.00%	65.00%
PetroSolar	56.00%	56.00%	56.00%
Navy Road Development Corporation (NRDC)			
<ul><li>dormant company</li></ul>	100.00%	100.00%	100.00%

Subsidiaries are entities controlled by PERC. PERC controls an investee if and only if PERC has:

- a) power over the investee (i.e. existing rights that give it the current ability to direct the relevant activities of the investee);
- b) exposure, or rights, to variable returns from its involvement with the investee; and
- c) the ability to use its power over the investee the amount of the investor's returns.

When PERC has less than a majority of the voting or similar rights of an investee, PERC considers all relevant facts and circumstances in assessing whether it has power over an investee, including:

- a) the contractual arrangement with the other vote holders of the investee;
- b) rights arising from other contractual arrangements; and
- c) the Group's voting rights and potential voting rights.

PERC re-assesses whether or not it controls an investee if facts and circumstances indicate that there are changes to one or more of the three elements of control. Consolidations of a subsidiary begins when PERC obtains control over the subsidiary and ceases when PERC loses control of the subsidiary. Assets, liabilities, income and expenses of a subsidiary acquired or disposed of during the year are included in the consolidated statement of comprehensive income from the date PERC gains control until the date PERC ceases to control the subsidiary.

The consolidated financial statements are prepared using uniform accounting policies for like transactions and other events in similar circumstances. Adjustments where necessary are made to ensure consistency with the policies adopted by the Group. All intra-group balances and transactions, intra-group profits and expenses and gains and losses are eliminated during consolidation.

A change in the ownership interest of a subsidiary, without loss of control, is accounted for as an equity transaction, as transactions with the owners in their capacity as owners. For purchases from non-controlling interests (NCI), the difference between any consideration paid and the relevant share acquired of the carrying value of net assets of the subsidiary is recorded in equity. Gains or losses on disposals to NCI are also recorded in equity.

If the Group loses control over a subsidiary, it:

- derecognizes the assets (including goodwill) and liabilities of the subsidiary, the carrying amount of any NCI and the cumulative translation differences recorded in equity.
- recognizes the fair value of the consideration received, the fair value of any investment retained and any surplus or deficit in the consolidated statement of comprehensive income.
- reclassifies the parent's share of components previously recognized in other comprehensive income (OCI) to the consolidated statement of comprehensive income or retained earnings, as appropriate.

NCI are presented separately from the Parent Company's equity. The portion of profit or loss and net assets in subsidiaries not wholly owned are presented separately in the consolidated statement of comprehensive income and consolidated statement of changes in equity, and within equity in the consolidated statement of financial position.

#### Cash and Cash Equivalents

Cash includes cash on hand and in banks (demand deposits). Cash equivalents are short-term, highly liquid investments that are readily convertible to known amounts of cash with original maturities of three (3) months or less from the dates of acquisition and that are subject to an insignificant risk of change in value.

#### **Short-term Investments**

This pertains to interest bearing time deposits with terms of more than 3 months but not more than one year.

#### Restricted Cash

Restricted cash is recognized when the Group reserves a portion of its cash for a specific purpose such as to pay loan interest charges and loan principal amortization, and that there are contractual restrictions directly related to the use of and access of the bank accounts. This includes cash held under escrow accounts. Restricted cash that are expected to be used for a period of no more than 12 months after the financial reporting period are classified as current assets, otherwise, these are classified as noncurrent assets.

#### Financial Instruments

A financial instrument is any contract that gives rise to a financial asset of one entity and a financial liability or equity instrument of another entity.

#### Financial assets - Initial recognition and measurement

Financial assets are classified, at initial recognition, as subsequently measured at amortized cost, fair value through other comprehensive income (FVOCI), and FVTPL.

The classification of financial assets at initial recognition depends on the financial asset's contractual cash flow characteristics and the Group's business model for managing them. The Group initially measures a financial asset at its fair value plus, in the case of a financial asset not at fair value through profit or loss, transaction costs.

In order for a financial asset to be classified and measured at amortized cost or fair value through OCI, it needs to give rise to cash flow that are 'solely payments of principal and interest (SPPI)' on the principal amount outstanding. This assessment is referred to as the SPPI test and is performed at an instrument level.

The Group's business model for managing financial assets refers to how it manages its financial assets in order to generate cash flows. The business model determines whether cash flows will result from collecting contractual cash flows, selling the financial assets, or both.

## Subsequent measurement

For purposes of subsequent measurement, financial assets are classified in four categories:

- Financial assets at amortized cost (debt instruments)
- Financial assets at FVOCI with recycling of cumulative gains and losses (debt instruments)
- Financial assets designated at FVOCI with no recycling of cumulative gains and losses upon derecognition (equity instruments)

#### • Financial assets at FVTPL

The Group has no financial asset classified as financial assets at FVOCI.

Financial assets at amortized cost (debt instruments)

This category is the most relevant to the Group. The Group measures financial assets at amortized cost if both of the following conditions are met:

- the financial asset is held within a business model with the objective to hold financial assets in order to collect contractual cash flows; and
- the contractual terms of the financial asset give rise on specified dates to cash flows that are solely payments of principal and interest on the principal amount outstanding.

Financial assets at amortized cost are subsequently measured using the effective interest rate (EIR) method and are subject to impairment. Gains and losses are recognized in profit or loss when the asset is derecognized, modified or impaired.

The Group's financial assets at amortized cost include cash and cash equivalents, short-term investments, receivables, restricted cash, and refundable deposits.

#### Financial assets at FVTPL

Financial assets at fair value through profit or loss include financial assets held for trading, financial assets designated upon initial recognition at fair value through profit or loss, or financial assets mandatorily required to be measured at fair value. Financial assets are classified as held for trading if they are acquired for the purpose of selling or repurchasing in the near term. Derivatives, including separated embedded derivatives, are also classified as held for trading unless they are designated as effective hedging instruments. Financial assets with cash flows that are not solely payments of principal and interest are classified and measured at fair value through profit or loss, irrespective of the business model. Notwithstanding the criteria for debt instruments to be classified at amortized cost or at fair value through OCI, as described above, debt instruments may be designated at fair value through profit or loss on initial recognition if doing so eliminates, or significantly reduces, an accounting mismatch.

Financial assets at fair value through profit or loss are carried in the consolidated statement of financial position at fair value with net changes in fair value recognized in the consolidated statement of profit or loss.

This category includes derivative instruments and listed equity investments which the Group had not irrevocably elected to classify at fair value through OCI. Dividends on listed equity investments are also recognized as other income in the consolidated statement of profit or loss when the right of payment has been established.

The Group's financial assets at FVTPL includes marketable equity securities and investment in golf club shares.

#### Impairment of financial assets

The Group recognizes an allowance for Expected Credit Losses (ECLs) for all debt instruments not held at FVTPL. ECLs are based on the difference between the contractual cash flows due in accordance with the contract and all the cash flows that the Group expects to receive, discounted at an approximation of the original effective interest rate. The expected cash flows will include cash flows from the sale of collateral held or other credit enhancements that are integral to the contractual terms.

ECLs are recognized in two stages. For credit exposures for which there has not been a significant increase in credit risk since initial recognition, ECLs are provided for credit losses that result from

default events that are possible within the next 12-months (a 12-month ECL). For those credit exposures for which there has been a significant increase in credit risk since initial recognition, a loss allowance is required for credit losses expected over the remaining life of the exposure, irrespective of the timing of the default (a lifetime ECL).

The Group may consider a financial asset to be in default when internal or external information indicates that the Group is unlikely to receive the outstanding contractual amounts in full before taking into account any credit enhancements held by the Group. A financial asset is written off when there is no reasonable expectation of recovering the contractual cash flows.

## Financial Liabilities - Initial recognition and measurement

Financial liabilities are classified, at initial recognition, as financial liabilities at FVTPL, financial liabilities at amortized cost (loans and borrowings) or as derivatives designated as hedging instruments in an effective hedge, as appropriate.

All financial liabilities are recognized initially at fair value and, in the case of loans and borrowings and payables, net of directly attributable transaction costs.

The Group's financial liabilities include accounts payable and accrued expenses, excluding statutory liabilities, loans payable and lease liabilities. The Group does not have financial liabilities at FVTPL.

#### Subsequent measurement

After initial recognition, interest-bearing loans and borrowings are subsequently measured at amortized cost using the EIR method. Gains and losses are recognized in profit or loss when the liabilities are derecognized as well as through the EIR amortization process.

Amortized cost is calculated by taking into account any discount or premium on acquisition and fees or costs that are an integral part of the EIR. The EIR amortization is included as finance costs in the statement of comprehensive income.

#### Derecognition of Financial Assets and Financial Liabilities

Financial assets

A financial asset (or where applicable, a part of a financial asset or part of a group of similar financial assets) is derecognized when:

- the rights to receive cash flows from the asset have expired;
- the Group retains the rights to receive cash flows from the asset, but has assumed an obligation to pay them in full without material delay to a third party under a "pass-through" arrangement; or
- the Group has transferred its right to receive cash flows from the asset and either (a) has transferred substantially all the risks and rewards of the asset, or (b) has neither transferred nor retained substantially all the risks and rewards of the asset, but has transferred control of the asset.

When the Group has transferred its rights to receive cash flows from an asset and has neither transferred nor retained substantially all the risks and rewards of the asset nor transferred control of the asset, the asset is recognized to the extent of the Group's continuing involvement in the asset. Continuing involvement that takes the form of a guarantee over the transferred asset is measured at the lower of the original carrying amount of the asset and the maximum amount of consideration that the Group could be required to repay.

#### Financial liabilities

A financial liability is derecognized when the obligation under the liability is discharged, cancelled or has expired.

Where an existing financial liability is replaced by another from the same lender on substantially different terms, or the terms of an existing liability are substantially modified, such an exchange or modification is treated as a derecognition of the original liability and the recognition of a new liability, and the difference in the respective carrying amounts is recognized in profit or loss.

## Offsetting of Financial Instruments

Financial assets and financial liabilities are set off and the net amount is reported in the consolidated statement of financial position if there is a currently enforceable legal right to offset the recognized amounts and there is an intention to settle on a net basis, or to realize the asset and settle the liability simultaneously.

## Fair Value Measurement

Fair value is the price that would be received to sell an asset or paid to transfer a liability in an orderly transaction between market participants at the measurement date. The fair value measurement is based on the presumption that the transaction to sell the asset or transfer the liability takes place either:

- In the principal market for the asset or liability, or
- In the absence of a principal market, in the most advantageous market for the asset or liability.

The principal or the most advantageous market must be accessible to by the Group. The fair value of an asset or a liability is measured using the assumptions that market participants would use when pricing the asset or liability, assuming that market participants act in their economic best interest.

The Group uses valuation techniques that are appropriate in the circumstances and for which sufficient data are available to measure fair value, maximizing the use of relevant observable inputs and minimizing the use of unobservable inputs.

All assets and liabilities for which fair value is measured or disclosed in the financial statements are categorized within the fair value hierarchy, described as follows, based on the lowest level input that is significant to the fair value measurement as a whole:

- Level 1 Quoted (unadjusted) market prices in active markets for identical assets or liabilities
- Level 2 Valuation techniques for which the lowest level input that is significant to the fair value measurement is directly or indirectly observable
- Level 3 Valuation techniques for which the lowest level input that is significant to the fair value measurement is unobservable

For assets and liabilities that are recognized in the financial statements on a recurring basis, the Group determines whether transfers have occurred between Levels in the hierarchy by re-assessing categorization (based on the lowest level input that is significant to the fair value measurement as a whole) at the end of each reporting period.

#### Crude Oil Inventory

Crude oil inventory is stated at NRV at the time of production. NRV is the estimated selling price less cost to sell. The estimated selling price is the market values of crude oil inventory at the time of production.

#### Other Current Assets

This account comprises supplies inventory, refundable deposit, prepayments and advances to suppliers.

Supplies inventory refers to parts purchased for used in operations. Supplies inventory are stated at the lower of cost or NRV. Cost is determined using the specific identification method. NRV is the current replacement cost of supplies inventory.

Prepayments are expenses paid in advance and recorded as asset before these are utilized. The prepaid expenses are apportioned over the period covered by the payment and charged to the appropriate accounts in profit or loss when incurred. Prepayments that are expected to be realized for a period of no more than 12 months after the financial reporting period are classified as current assets, otherwise, these are classified as noncurrent assets.

Advances to suppliers are reclassified to the proper asset or expense account and deducted from the supplier's billings as specified in the provisions of the contract.

#### Property, Plant and Equipment

Property, plant and equipment, except for land, are stated at cost less accumulated depletion, depreciation and amortization and any accumulated impairment losses. Land is stated at cost less any accumulated impairment losses. The initial cost of the property, plant and equipment consists of its purchase price, including any import duties, taxes and any directly attributable costs of bringing the assets to its working condition and location for its intended use and abandonment costs.

Expenditures incurred after the fixed assets have been put into operation, such as repairs and maintenance, are normally charged to the consolidated statement of comprehensive income in the period in which the costs are incurred. In situations where it can be clearly demonstrated that the expenditures have resulted in an increase in the future economic benefits expected to be obtained from the use of an item of property, plant and equipment beyond its originally assessed standard of performance, the expenditures are capitalized as an additional cost of property, plant and equipment.

Depreciation of an item of property, plant and equipment begins when it becomes available for use, i.e., when it is in the location and condition necessary for it to be capable of operating in the manner intended by management. Depreciation ceases at the earlier of the date that the item is classified as held for sale (or included in a disposal group that is classified as held for sale) in accordance with PFRS 5, *Non-current Assets Held for Sale and Discontinued Operations*, and the date the asset is derecognized.

Wells, platforms and other facilities related to oil operations are depleted using the units-of-production method computed based on estimates of proved reserves. The depletion base includes the exploration and development cost of the producing oilfields.

Land improvements consist of betterments, site preparation and site improvements that ready land for its intended use. These include excavation, non-infrastructure utility installation, driveways, sidewalks, parking lots, and fences.

Property, plant and equipment are depreciated and amortized using the straight-line method over the estimated useful lives of the assets as follows:

	Number of Years
Power plant, FCRS and production wells	25
Office condominium units	15
Land improvements	5
Transportation equipment	4
Office improvements	3
Office furniture and other equipment	2 to 3

The useful lives and depletion, depreciation and amortization methods are reviewed periodically to ensure that the period and method of depletion, depreciation and amortization are consistent with the expected pattern of economic benefits from items of property, plant and equipment.

Construction in progress represents property, plant and equipment under construction and is stated at cost. This includes the cost of construction to include materials, labor, professional fees, borrowing costs and other directly attributable costs. Construction in progress is not depreciated until such time the construction is completed.

Fully depreciated assets are retained in the accounts until they are no longer in use and no further depreciation is credited or charged to current operations.

When the assets are retired or otherwise disposed of, the cost and the related accumulated depletion, depreciation and amortization and any accumulated impairment losses are removed from the accounts and any resulting gain or loss is recognized in profit or loss.

#### **Borrowing Costs**

Borrowing costs directly attributable to the acquisition, construction or production of an asset that necessarily takes a substantial period of time to get ready for its intended use or sale are capitalized as part of the cost of the asset. All other borrowing costs are expensed in the period in which they occur. Borrowing costs consist of interest and other costs that an entity incurs in connection with the borrowing of funds.

#### **Deferred Oil Exploration Costs**

PERC follows the full cost method of accounting for exploration costs determined on the basis of each SC area. Under this method, all exploration costs relating to each SC are tentatively deferred pending determination of whether the area contains oil reserves in commercial quantities.

Deferred oil and gas exploration costs are assessed at each reporting period for possible indications of impairment. This is to confirm the continued intent to develop or otherwise extract value from the discovery. When this is no longer the case or is considered as areas permanently abandoned, the costs are written off through the consolidated statement of comprehensive income. Exploration areas are considered permanently abandoned if the related permits of the exploration have expired and/or there are no definite plans for further exploration and/or development.

The exploration costs relating to the SC where oil in commercial quantities are discovered are subsequently reclassified to "Wells, platforms and other facilities" shown under "Property and equipment" account in the consolidated statements of financial position upon substantial completion of the development stage.

#### <u>Deferred Development Costs - Geothermal included in Other Noncurrent Assets</u>

All costs incurred in the geological and geophysical activities such as costs of topographical, geological and geophysical studies, rights of access to properties to conduct those studies, salaries and other expenses of geologists, geophysical crews, or others conducting those studies are charged to profit or loss in the year such costs are incurred.

If the results of initial geological and geophysical activities reveal the presence of geothermal resource that will require further exploration and drilling, subsequent exploration and drilling costs are accumulated and deferred under the "Other noncurrent assets" account in the consolidated statement of financial position.

These costs include the following:

- costs associated with the construction of temporary facilities;
- costs of drilling exploratory and exploratory type stratigraphic test wells, pending determination of whether the wells can produce proved reserves; and

 costs of local administration, finance, general and security services, surface facilities and other local costs in preparing for and supporting the drill activities, etc. incurred during the drilling of exploratory wells.

If tests conducted on the drilled exploratory wells reveal that these wells cannot produce proved reserves, the capitalized costs are charged to expense except when management decides to use the unproductive wells for recycling or waste disposal.

Once the project's technical feasibility and commercial viability to produce proved reserves are established, the exploration and evaluation assets shall be reclassified to "Property, plant and equipment" and depreciated accordingly.

#### Deferred Development Costs - Solar Power Project included in Other Noncurrent Assets

These are costs incurred in the development of the solar plant expansion project. Costs are capitalized if the technological and economic feasibility is confirmed, usually when a project development has reached a defined milestone according to an established project management model. These costs include the following:

- costs incurred for the expansion of the solar plant project
- costs of administration, finance, general and security services and other costs attributed to the expansion of the project.

Deferred development costs of the Solar Power Project is recognized under "Other noncurrent assets" in the statement of financial position. Once the project's technical feasibility and commercial viability has been established, development costs shall be reclassified to "Property, plant and equipment" and depreciated accordingly.

#### Investment in a Joint Venture (JV)

A JV is a type of joint arrangement whereby the parties that have joint control of the arrangement have rights to the net assets of the joint venture. Joint control is the contractually agreed sharing of control of an arrangement, which exists only when decisions about the relevant activities require unanimous consent of the parties sharing control. Investment in a JV is accounted for under the equity method of accounting.

Under the equity method, the investment in a JV is initially recognized at cost. The carrying amount of the investment is adjusted to recognize changes in the Group's share of net assets of the JV since the acquisition date.

The consolidated statement of comprehensive income reflects the Group's share of the financial performance of the joint venture. Any change in OCI of those investees is presented as part of the Group's OCI. In addition, when there has been a change recognized directly in the equity of the JV, the Group recognizes its share of any changes, when applicable, in the consolidated statement of changes in equity. Unrealized gains and losses from transactions between the Group and the JV are eliminated to the extent of the interest of the JV.

The aggregate of the Group's share in profit or loss of a JV is shown under "Other income (charges)" in the consolidated statement of comprehensive income and represents profit or loss after tax and non-controlling interests in the subsidiaries of the JV.

The financial statements of the JV are prepared in the same reporting period of the Group. When necessary, adjustments are made to bring the accounting policies in line with those of the Group.

After application of the equity method for the investment in a JV, the Group determines whether it is necessary to recognize an impairment loss on its investment in a JV. At each reporting date, the Group determines whether there is objective evidence that the investment in JV is impaired. If there is such evidence, the Group calculates the amount of impairment as the difference between the recoverable amount of the JV and its carrying value, then recognizes the loss in the consolidated statement of comprehensive income.

Upon loss of joint control over the JV, the Group measures and recognizes any retained investment at its fair value. Any difference between the carrying amount of the joint venture upon loss of joint control and the fair value of the retained investment and proceeds from disposal is recognized in the consolidated statement of comprehensive income.

#### Contract Assets

A contract asset is recognized for the earned consideration for goods or services transferred to a customer before the customer pays or before payment is due. Contract assets are measured at the present value of future collections to be received over a period of time. Contract assets that are expected to be received within 12 months after the financial reporting period are classified as current assets, otherwise, these are classified as noncurrent assets.

#### **Intangible Assets**

Intangible assets acquired separately are measured on initial recognition at cost. The cost of intangible assets acquired is their fair value as at the date of acquisition. Following initial recognition, intangible assets are carried at cost less accumulated amortization and accumulated impairment losses, if any.

Intangible assets with finite lives are amortized over their useful economic lives and assessed for impairment whenever there is an indication that the intangible asset may be impaired. The amortization period and the amortization method for an intangible asset with a finite useful life are reviewed at least at the end of each reporting period. Changes in the expected useful life or the expected pattern of

consumption of future economic benefits embodied in the asset is accounted for by changing the amortization period or method, as appropriate, and are treated as changes in accounting estimates.

The amortization expense on intangible assets with finite lives is recognized in the consolidated statement of comprehensive income in the expense category consistent with the function of the intangible assets.

Intangible assets are amortized using the straight-line method over the estimated useful lives of the assets as follows:

	Number of Years
Land rights	25
Production license	10
Software license	1.5 to 3

Gains or losses arising from derecognition of an intangible asset are measured as the difference between the net disposal proceeds and the carrying amount of the asset and are recognized in the consolidated statement of comprehensive income when the asset is derecognized.

#### **Investment Properties**

Investment properties consist of land held for capital appreciation. Land is stated at cost less any impairment in value.

The initial cost of the investment properties comprises its purchase price and any directly attributable costs of bringing the asset to its working condition. Expenditures incurred after the investment properties have been put into operation, such as repairs and maintenance, are normally charged to expense in the year when costs are incurred. In situations where it can be clearly demonstrated that the expenditures have resulted in an increase in the future economic benefits expected to be obtained from the use of an item of investment properties beyond its originally assessed standard of performance, the expenditures are capitalized as an additional cost of investment properties.

Investment property is derecognized when either it has been disposed of or when the investment property is permanently withdrawn from use and no future economic benefit is expected from its disposal. Any gains or losses on the retirement or disposal of investment properties are recognized in the consolidated statement of comprehensive income in the year of retirement or disposal.

Transfers are made to investment properties when, and only when, there is a change in use, evidenced by the end of owner-occupation, commencement of an operating lease to another party or by the end of construction or development. Transfers are made from investment properties when, and only when, there is a change in use, evidenced by commencement of owner-occupation or commencement of development with a view to sell.

#### Interest in Joint Operations

A joint operation is a joint arrangement whereby the parties that have joint control of the arrangement have rights to the assets, and obligations for the liabilities, relating to the arrangement.

The Group recognized in relation to its interest in a joint operation its:

- assets, including its share of any assets held jointly
- liabilities, including its share of any liabilities incurred jointly
- revenue from the sale of its share of the output arising from the joint operation
- share of the revenue from the sale of the output by the joint operation
- expenses, including its share of any expenses incurred jointly

The Group accounts for the assets it controls and the liabilities it incurs, the expenses it incurs and the share of income that it earns from the sale of crude oil by the joint operations.

The Group's participating interest in the Etame block in Gabon, West Africa and participating interests in Philippine service contracts (SCs) are classified as joint operations.

## Impairment of Nonfinancial Assets

The Group assesses at each reporting date whether there is an indication that an asset (e.g., property, plant and equipment, investment properties, deferred costs, intangible assets and right-of-use assets) may be impaired. If any such indication exists, or when annual impairment testing for an asset is required, the Group estimates the asset's recoverable amount. An asset's recoverable amount is the higher of an asset's or cash-generating unit's fair value less costs to sell and its value in use and is determined for an individual asset, unless the asset does not generate cash inflows that are largely independent of those from other assets or group of assets.

Where the carrying amount of an asset exceeds its recoverable amount, the asset is considered impaired and is written down to its recoverable amount. In assessing value in use, the estimated future cash flows are discounted to their present value using a discount rate that reflects current market assessments of the time value of money and the risks specific to the asset. In determining fair value less costs to sell, an appropriate valuation model is used. These calculations are corroborated by valuation multiples, quoted share prices for publicly traded companies or other available fair value indicators.

An assessment is made at each reporting date as to whether there is any indication that previously recognized impairment losses may no longer exist or may have decreased. If such indication exists, the Group makes an estimate of recoverable amount. A previously recognized impairment loss is reversed only if there has been a change in the estimates used to determine the asset's recoverable amount since the last impairment loss was recognized. If that is the case, the carrying amount of the asset is increased to its recoverable amount. That increased amount cannot exceed the carrying amount that would have been determined, net of depletion, depreciation and amortization had no impairment loss been recognized for the asset in prior years.

#### Capital Stock and Additional Paid-in Capital

The Group records common stock at par value and additional paid-in capital in excess of the total contributions received over the aggregate par values of the equity shares. When the Group issues more than one class of stock, a separate account is maintained for each class of stock and the number of shares issued. Incremental costs incurred directly attributable to the issuance of new shares are shown in equity as a deduction from proceeds, net of tax. When any member of the Group purchases the Group's capital stock (treasury shares), the consideration paid, including any attributable incremental costs, is deducted from equity attributable to the Group's equity holders until the shares are cancelled, reissued or disposed of. Where such shares are subsequently sold or reissued, any consideration received, net of any directly attributable incremental transaction costs and the related tax effects, is included in equity.

## **Retained Earnings**

Retained earnings represent the cumulative balance of consolidated net income, effects of changes in accounting policy and other capital adjustments, net of dividend declaration.

#### Cumulative Translation Adjustment

Cumulative translation adjustment represents the resulting exchange differences in the remeasurement of accounts due to change in functional currency.

#### Equity Reserve

Equity reserve is made up of equity transactions other than equity contributions such as gain or loss resulting from increase or decrease of ownership without loss of control.

#### Dividend Distribution

Cash dividends on capital stock are recognized as a liability prior to actual distribution and deducted from retained earnings when approved by the BOD.

## Revenue Recognition

Revenue is recognized when the control of petroleum and electricity are transferred to the customer at an amount that reflects the consideration which the Group expects to be entitled in exchange for those goods and services. The Group has generally concluded that it is the principal in its revenue arrangements.

#### Electricity sales

Revenues from sale of electricity using renewable energy is consummated and recognized over time whenever the electricity generated by the Group is transmitted through the transmission line designated by the buyer, for a consideration.

#### Oil revenues

Revenue from crude oil is recognized at a point in time when the control of the goods has transferred from the sellers (Consortium) to the buyer at the delivery point. Revenue is measured at the fair value of the consideration received.

The revenue recognized from the sale of petroleum products pertains to the Group's share in revenue from the joint operations. The revenue sharing is accounted for in accordance with PFRS 11, *Joint Arrangements*.

#### Other Revenues

Revenues from passed on wheeling charges are consummated and recognized over time whenever the electricity generated by the Group is transmitted through MERALCO's distribution system, for a consideration. Revenues from pass-on Wholesale Electricity Spot Market (WESM) transactions are consummated and recognized over time whenever the electricity generated by the Group is traded through WESM, for a consideration.

#### Interest income

Interest income is recognized as the interest accrues taking into account the effective yield on the asset.

#### Dividend income

Dividend income is recognized according to the terms of the contract, or when the right to the payment has been established.

#### Share in Net Income of a Joint Venture

Share in net income of a joint venture represents the Group's share in profit or loss of its joint venture, PWEI.

#### Miscellaneous Income

Miscellaneous income is recognized when the Group's right to receive the payment is established.

#### Costs and Expenses

## Cost of electricity sales

Costs of electricity sales pertain to direct costs in generating electricity power which include operating and maintenance costs (O&M) for power plant and fluid collection and reinjection system (FCRS), depreciation and other costs directly attributed to producing electricity.

### Oil production

Oil production are costs incurred to produce and deliver crude oil inventory, including transportation, storage and loading, among others.

#### Change in crude oil inventory

Change in crude oil inventory pertains to the movement of beginning and ending crude oil inventory charged to cost of sales.

#### General and administrative expenses

General and administrative expenses constitute costs of administering the business.

Costs and expenses are recognized as incurred.

## **Income Taxes**

#### Current Tax

Current tax assets and liabilities for the current and prior periods are measured at the amount expected to be recovered from or paid to the taxation authorities. The tax rates and tax laws used to compute the amounts are those that are enacted or substantively enacted at the reporting date.

## Deferred Tax

Deferred tax is provided using the balance sheet liability method on all temporary differences at the reporting date between the tax bases of assets and liabilities and their carrying amounts for financial reporting purposes.

Deferred tax liabilities are recognized for all taxable temporary differences except to the extent that the deferred tax liabilities arise from the: a) initial recognition of goodwill; or b) the initial recognition of an asset or liability in a transaction which is not: i) a business combination; and ii) at the time of the transaction, affects neither accounting profit nor taxable profit or loss.

Deferred tax assets are recognized for all deductible temporary differences with certain exceptions, and carryforward benefits of unused tax credits from excess minimum corporate income tax (MCIT) over regular corporate income tax (RCIT) and unused net operating loss carryover (NOLCO), to the extent that it is probable that sufficient future taxable income will be available against which the deductible temporary differences and carryforward benefits of unused tax credits from excess MCIT and unused NOLCO can be utilized. Deferred tax assets, however, are not recognized when it arises from the: a) initial recognition of an asset or liability in a transaction that is not a business combination; and b) at the time of transaction, affects neither the accounting income nor taxable profit or loss.

The carrying amounts of deferred tax assets are reviewed at each reporting date and reduced to the extent that it is no longer probable that sufficient future taxable income will be available to allow all or part of the deferred tax assets to be utilized. Unrecognized deferred tax assets are reassessed at each reporting date, and are recognized to the extent that it has become probable that future taxable income will allow the deferred tax assets to be recovered. The Group does not recognize deferred tax assets and deferred tax liabilities that will reverse during the income tax holiday (ITH).

Deferred tax assets and liabilities are measured at the tax rates that are applicable to the period when the asset is realized or the liability is settled, based on tax rates (and tax laws) that have been enacted or substantively enacted as of the reporting date.

Deferred tax relating to items recognized outside profit or loss is recognized outside profit or loss. Deferred tax items are recognized in correlation to the underlying transaction either in profit or loss or other comprehensive income.

Deferred tax assets and deferred tax liabilities are offset if a legally enforceable right exists to set off current tax assets against current tax liabilities and the deferred taxes relate to the same taxable entity and the same taxation authority. Subsidiaries operating in the Philippines file income tax returns on an individual basis. Thus, the deferred tax assets and deferred tax liabilities are offset on a per entity basis.

#### Value-Added Tax (VAT)

Revenues, expenses and assets are recognized net of the amount of VAT, if applicable.

When VAT from sales of goods or services (output VAT) exceeds VAT passed on from purchases of goods or services (input VAT), the excess is recognized as payable in the consolidated statement of financial position. When VAT passed on from purchases of goods or services (input VAT) exceeds VAT from sales of goods and/or services (output VAT), the excess is recognized as an asset in the consolidated statement of financial position as part of "Other noncurrent assets" to the extent of the recoverable amount.

#### Leases

#### *Group as a lessee*

The Group assesses at contract inception whether a contract is, or contains, a lease. That is, if the contract conveys the right to control the use of an identified asset for a period of time in exchange for consideration.

#### Right-of-use assets

The Group recognizes right-of-use assets at the commencement date of the lease. Right-of-use assets are measured at cost, less any accumulated depreciation and impairment losses, and adjusted for any remeasurement of lease liability. The cost of right-of-use assets includes the amount of lease liability recognized, and lease payments made at or before the commencement date less any lease incentives received and estimate of costs to be incurred by the lessee in dismantling and removing the underlying asset, restoring the site on which it is located or restoring the underlying asset to the condition required by the terms and conditions of the lease, unless those costs are incurred to produce inventories.

Unless the Group is reasonably certain to obtain ownership of the leased asset at the end of the lease term, the recognized right-of-use assets are depreciated on a straight-line basis over the shorter of its estimated useful life and the lease term, as follows:

	Number of Years
Office space	2
Land	18 to 25

## Lease liabilities

At the commencement date of the lease, the Group recognizes lease liability measured at the present value of lease payments to be made over the lease term. The lease payments include fixed payments less any lease incentives receivable, variable lease payments that depend on an index or a rate, and amounts expected to be paid under residual value guarantees. The lease payments also include the exercise price of a purchase option reasonably certain to be exercised by the Group and payments of penalties for terminating a lease, if the lease term reflects the Group exercising the option to terminate. The variable lease payments that do not depend on an index or a rate are recognized as expense in the period on which the event or condition that triggers the payment occurs.

In calculating the present value of lease payments, the Group uses the incremental borrowing rate at the lease commencement date if the interest rate implicit in the lease is not readily determinable. After the commencement date, the amount of lease liability is increased to reflect the accretion of interest and reduced for the lease payments made. In addition, the carrying amount of lease liability is

remeasured if there is a modification, a change in the lease term, a change in the in-substance fixed lease payments or a change in the assessment to purchase the underlying asset.

## Short-term leases and leases of low-value assets

The Group applies the short-term lease recognition exemption to its short-term leases (i.e., those leases that have a lease term of 12 months or less from the commencement date and do not contain a purchase option). It also applies to the leases of low-value assets recognition exemption to leases that are considered of low value (i.e., below \$\frac{1}{2}\$50,000). Lease payments on short-term leases and leases of low-value assets are recognized as expense on a straight-line basis over the lease term.

#### Retirement Benefits

The cost of providing benefits under the defined benefit plans is actuarially determined using the projected unit credit method. The net defined benefit liability or asset is the aggregate of the present value of the defined benefit obligation at the end of the reporting period reduced by the fair value of plan assets (if any), adjusted for any effect of limiting a net defined benefit asset to the asset ceiling. The asset ceiling is the present value of any economic benefits available in the form of refunds from the plan or reductions in future contributions to the plan.

Defined benefit costs comprise the following:

- Service cost
- Net interest on the net defined benefit liability or asset
- Remeasurements of net defined benefit liability or asset

Service costs which include current service costs, past service costs and gains or losses on non-routine settlements are recognized as expense in the consolidated statement of comprehensive income. Past service costs are recognized when plan amendment or curtailment occurs. These amounts are calculated periodically by independent qualified actuaries.

Net interest on the net defined benefit liability or asset is the change during the period in the net defined benefit liability or asset that arises from the passage of time which is determined by applying the discount rate based on government bonds to the net defined benefit liability or asset. Net interest on the net defined benefit liability or asset is recognized as expense or income in the consolidated statement of comprehensive income.

Remeasurements comprising actuarial gains and losses, return on plan assets and any change in the effect of the asset ceiling (excluding net interest on defined benefit liability) are recognized immediately in OCI in the period in which they arise. Remeasurements are not reclassified to consolidated statement of comprehensive income in subsequent periods.

Plan assets are assets that are held by a long-term employee benefit fund. Plan assets are not available to the creditors of the Group nor can they be paid directly to the Group. Fair value of plan assets is based on market price information. When no market price is available, the fair value of plan assets is estimated by discounting expected future cash flows using a discount rate that reflects both the risk associated with the plan assets and the maturity or expected disposal date of those assets (or, if they have no maturity, the expected period until the settlement of the related obligations). If the fair value of the plan assets is higher than the present value of the defined benefit obligation, the measurement of the resulting defined benefit asset is limited to the present value of economic benefits available in the form of refunds from the plan or reductions in future contributions to the plan.

The Group's right to be reimbursed of some or all of the expenditure required to settle a defined benefit obligation is recognized as a separate asset at fair value when and only when reimbursement is virtually certain.

## Asset Retirement Obligation (ARO)

The Group records present value of estimated costs of legal and constructive obligations required to restore the oilfields and plant sites upon termination of its operations. The nature of these restoration activities includes dismantling and removing structures, rehabilitating settling ponds, dismantling operating facilities, closure of plant and waste sites, and restoration, reclamation and re-vegetation of affected areas. The obligation generally arises when the asset is constructed or the ground or environment at the sites are disturbed. When the liability is initially recognized, the present value of the estimated cost is capitalized as part of the carrying amount of the ARO assets (included under "Property, plant and equipment") and ARO liability.

Liability and capitalized costs included in oil properties is equal to the present value of the Group's proportionate share in the total decommissioning costs of the consortium on initial recognition. Additional costs or changes in decommissioning costs are recognized as additions or charges to the corresponding assets and ARO when they occur.

For closed sites or areas, changes to estimated costs are recognized immediately in the consolidated statement of comprehensive income.

If the decrease in liability exceeds the carrying amount of the asset, the excess shall be recognized immediately in profit or loss.

For the oil operation, the Group depreciates ARO assets based on units-of-production method.

For the renewable energy, the Group depreciates ARO assets on a straight-line basis over the estimated useful life of the related asset or the service contract term, whichever is shorter, or written off as a result of impairment of the related asset.

The Group regularly assesses the provision for ARO and adjusts the related liability and asset.

#### Foreign Currency-Denominated Transactions and Translation

The consolidated financial statements are presented in PHP, which is the Parent Company's functional and presentation currency. Transactions in foreign currencies are initially recorded in the functional currency using the exchange rate at date of transaction. Monetary assets and liabilities denominated in foreign currencies are reinstated to the functional currency using the closing exchange rate at reporting date.

All exchange differences are taken to the consolidated statement of comprehensive income. Non-monetary items that are measured in terms of historical cost in foreign currency are translated using the exchange rates as at the dates of initial transactions. Non-monetary items measured at fair value in a foreign currency are translated using the exchange rates at the date when the fair value was determined.

#### Earnings Per Share

Basic earnings per share is computed on the basis of the weighted average number of shares outstanding during the year after giving retroactive effect to any stock split or stock dividends declared and stock rights exercised during the current year, if any.

Diluted earnings per share is computed on the basis of the weighted average number of shares outstanding during the year plus the weighted average number of ordinary shares that would be issued on the conversion of all the dilutive potential ordinary shares into ordinary shares.

## Segment Reporting

The Group's operating businesses are organized and managed separately according to the nature of the

products and services provided, with each segment representing a strategic business unit that offers different products and services, serves different markets subject to different risks and returns. Financial information on business segments is presented in Note 28 to the consolidated financial statements.

#### **Provisions and Contingencies**

Provisions are recognized when the Group has a present obligation (legal or constructive) as a result of a past event, it is probable that an outflow of resources embodying economic benefits will be required to settle the obligation and a reliable estimate can be made of the amount of the obligation. If the effect of the time value of money is material, provisions are determined by discounting the expected future cash flows at a pre-tax rate that reflects current market assessments of the time value of money and, where appropriate, the risks specific to the liability.

Where discounting is used, the increase in the provision due to the passage of time is recognized as an interest expense. Provisions are reviewed at each reporting date and adjusted to reflect the current best estimate.

Contingent liabilities are not recognized in the financial statements. They are disclosed unless the possibility of an outflow of resources embodying economic benefits is remote. Contingent assets are not recognized in the financial statements but are disclosed when an inflow of economic benefits is probable. Contingent assets are assessed continually to ensure that developments are appropriately reflected in the financial statements. If it has become virtually certain that an inflow of economic benefits will arise, the asset and the related income are recognized in the consolidated financial statements.

## 5. Significant Accounting Judgments, Estimates and Assumptions

The preparation of the consolidated financial statements in compliance with PFRS requires the Group to make judgments, estimates and assumptions that affect the reported amounts of assets, liabilities, income and expenses and disclosure of contingent assets and contingent liabilities. Future events may occur which will cause the assumptions used in arriving at the estimates to change. The effects of any change in judgments, estimates and assumptions are reflected in the consolidated financial statements, as they become reasonably determinable.

Judgments, estimates and assumptions are continually evaluated and are based on historical experience and other factors, including expectations of future events that are believed to be reasonable under the circumstances.

#### Judgments

In the process of applying the Group's accounting policies, management has made the following judgments, apart from those involving estimations, which has the most significant effect on the amounts recognized in the consolidated financial statements:

## Determination of Functional Currency

The Parent Company determines its functional currency based on economic substance of underlying circumstances relevant to the Parent Company. The functional currency has been determined to be the PHP based on the economic substance of the Parent Company's business circumstances.

## Capitalization of Deferred Oil Exploration Costs and Deferred Development Costs

Initial capitalization of costs is based on management's judgment that technological and economic feasibility is confirmed, usually when a product development project has reached a defined milestone according to an established project management model. If the conditions for asset capitalization of development costs are not met, then such costs are expensed outright.

As of March 31, 2023 and December 31, 2022, the carrying value of deferred oil explorations costs amounted to ₱355.95 million and ₱311.88 million, respectively (see Note 12), and the Group's deferred development costs amounted to ₱119.66 and ₱74.12 million as of March 31, 2023 and December 31, 2022, respectively (see Note 16).

## Classification of Joint Arrangements

Judgment is required to determine when the Group has joint control over an arrangement, which requires an assessment of the relevant activities and when the decisions in relation to those activities require unanimous consent. The Group assesses their rights and obligations arising from the arrangement and specifically considers:

- the structure of the joint arrangement whether it is structured through a separate vehicle
- when the arrangement is structured through a separate vehicle, the Group also considers the rights and obligations arising from:
  - the legal form of the separate vehicle
  - the terms of the contractual arrangement
  - other facts and circumstances, considered on a case to case basis

This assessment often requires significant judgment. A different conclusion about both joint control and whether the arrangement is a joint operation or a joint venture, may materially impact the accounting of the investment.

The Group's investment in PetroWind and Buhawind Energy are structured in a separate incorporated entity. The Group and the parties to the agreement only have the right to the net assets of the joint venture through the terms of the contractual arrangement. Accordingly, the joint arrangement is classified as a joint venture. As of March 31, 2023 and December 31, 2022, the Group's investment in a joint venture amounted to \$\mathbb{P}\$1.93 billion and \$\mathbb{P}\$1.88 billion, respectively (see Note 13).

The Group and the parties to the agreement in investment in Gabon, West Africa and investments in petroleum concessions in the Philippines have joint control over its rights to the assets and obligations for the liabilities, relating to the arrangement. Accordingly, the joint arrangements are classified as joint operations (see Notes 11 and 12).

#### Estimates and Assumptions

The key assumptions concerning the future and other key sources of estimation uncertainty at the reporting date that have a significant risk of causing a material adjustment to the carrying amounts of assets and liabilities within the next financial year are discussed below.

#### Estimation of Geothermal Field Reserves

The Group performed volumetric reserve estimation to determine the reserves of the Maibarara geothermal field. As a requirement for project financing, the Group engaged at its own cost the New Zealand firm Sinclair Knight Merz (SKM) in 2011 to undertake a comprehensive third-party technical review of the Maibarara geothermal field. This review included analysis of the resource assessment performed in-house by the Group as well as a separate SKM reserve estimation and numerical modeling of the Maibarara reserves.

The Group's simulation indicated a mean (P50) proven reserves of 27.8 MW for 25 years. In contrast, SKM calculated the P50 reserves at 44 MW. At 90% probability (P90), the reserves calculated are 28 MW and 12 MW by SKM and the Group, respectively. SKM concluded that the approach taken by the Group is conservative as it limits reservoir thickness to depths where a maximum thickness of 280°C will be encountered although the measured temperature reached as high as 324°C. There is reasonable confidence that the 20 MW (gross) plant development is feasible as the P90 level appears also

conservative as with the Group's approach. In addition, SKM identified indicated reserves, translating to 10 MW-26 MW in the area south of and outside the current area of development.

Also, there is a likely geothermal potential south of the proven area where two old wells were drilled and encountered high fluid temperatures (T  $\sim$  300°C). MGI identified the southern block as a probable reserve area. SKM in 2011 suggested that the southern block can be classified as Indicated Resource based on the Australian Code as high temperatures have been intersected by the two wells. SKM estimated that the stored heat in the Southern Block has a resource potential equivalent to 12 MW for a project life of 25 years.

An updated reserves estimation using the stored-heat calculation was made in 2015 by the Group as a result of reservoir and production performance and the 2014 drilling campaign. The 2014 drilling proved that the current resource area can produce around 33.1 MW, more than enough to meet the steam requirement of the existing 20 MW power plant plus the 12 MW expansion power plant. Using Monte Carlo simulation to estimate the reserves, the proven resource area has an 80% probability of delivering between 18.1 MW to 50.9 MW over a 25-year operating period. This Monte Carlo simulation also showed that the expected mean reserve for the proven resource area is 30.4 MW for 25 years.

The Group engaged a U.S. firm Geothermal Science, Inc. (GSI) in 2015 to perform a third-party technical appraisal of the resource for the planned 12 MW expansion. This third-party review was also made as a requirement for the project financing of MGPP-2 or M2. GSI adopted the technique from the US Geological Survey Circular 790 in making the probabilistic calculation of the geothermal reserves at Maibarara. Based on this approach, GSI estimates that Maibarara has a minimum or proven reserves of 40.2 MW, P90 for 25 years plant life and Most Likely Reserve of 61.6 MW, P50 for 25 years of plant life.

The Group commenced producing power commercially last February 8, 2014. To date, the current production wells of M1 and M2 are capable of producing 41.4 MW at full-bore capacity. These production wells including the complement reinjection wells are concentrated on the proven resource area.

As of March 31, 2023 and December 31, 2022, there has been no significant change in the estimated reserves that would affect the carrying value and useful life of the Group's property, plant and equipment.

## Estimation of Proved and Probable Oil Reserves

The Parent Company assesses its estimate of proved and probable reserves on an annual basis. The estimate is based on the technical assumptions and is calculated in accordance with accepted volumetric methods, specifically the probabilistic method of estimation. Probabilistic method uses known geological, engineering and economic data to generate a range of estimates and their associated probabilities.

All proved and probable reserve estimates are subject to revision, either upward or downward, based on new information, such as from development drilling and production activities or from changes in economic factors, including product prices, contract terms or development plans. Estimates of reserves for undeveloped or partially developed fields are subject to greater uncertainty over their future life than estimates of reserves for fields that are substantially developed and depleted. Estimated oil reserves are utilized in the impairment testing and the calculation of depletion expense using the unit of production method of the investments.

As of March 31, 2023 and December 31, 2022, the carrying value of "Wells, Platforms and other Facilities" under "Property, Plant and Equipment" amounted to ₱739.04 million and ₱763.83 million, respectively (see Note 11).

## Estimation of Useful Lives of Property, Plant and Equipment

The Group reviews on an annual basis the estimated useful lives of property, plant and equipment based on expected asset utilization as anchored on business plans and strategies that also consider expected future technological developments and market behavior.

It is possible that future results of operations could be materially affected by changes in these estimates brought about by changes in the factors mentioned. A reduction in the estimated useful lives of property, plant and equipment would increase the recorded depletion, depreciation and amortization expense and decrease noncurrent assets.

There is no change in the estimated useful lives of property, plant and equipment as of March 31, 2023 and December 31, 2022 (see Note 11).

## Impairment of Nonfinancial Assets

The Group assesses at each reporting date, whether there is an indication that an asset may be impaired. If any indication exists, or when annual impairment testing for an asset is required, the Group estimates the asset's recoverable amount. An asset's recoverable amount is the higher of an asset's or cashgenerating unit's (CGU) fair value less cost of disposal and its value in use.

Facts and circumstances that would require an impairment assessment as set forth in PFRS 6, Exploration for and Evaluation of Mineral Resources, are as follows:

- the period for which the Group has the right to explore in the specific area has expired or will expire in the near future, and is not expected to be renewed;
- substantive expenditure on further exploration for and evaluation of mineral resources in the specific area is neither budgeted nor planned;
- exploration for and evaluation of mineral resources in the specific area have not led to the discovery of commercially viable quantities of mineral resources and the entity has decided to discontinue such activities in the specific area; and
- sufficient data exist to indicate that, although a development in the specific area is likely to proceed, the carrying amount of the exploration and evaluation asset is unlikely to be recovered in full from successful development or by sale.

The related balances of the Group's nonfinancial assets as of March 31, 2023 and December 31, 2022 follow:

	Unaudited	Audited
	31-Mar-2023	31-Dec-2022
Property, plant and equipment (Note 11)	₽8,158,422,721	₽8,196,897,057
Right-of-use assets (Note 14)	340,580,472	342,614,655
Deferred oil exploration costs (Note 12)	355,951,118	311,883,011
Intangible assets (Note 16)	137,019,385	140,262,493
Deferred development costs (Note 16)	119,659,349	74,115,084
Investment properties (Note 15)	1,611,533	1,611,533
	₽9,113,244,578	₽9,067,383,833

There are no indicators of impairment that would trigger impairment review in March 31, 2023 and December 31, 2022 other than those mentioned below.

#### Gabon, West Africa

The Parent Company believes that the fluctuation in crude oil prices in the market, political risks in Gabon, discount rates and changes in other assumptions such as change in production profile which is

based on continued production until the term of the existing PSC are indicators that the assets might be impaired or if there is reversal of prior impairment loss.

In 2018, the Gabonese Government allowed the sixth amendment to the Exploration Production Sharing Contract ("EPSC") that extends the exploitation period for the production licenses by ten (10) years, or from September 2018 until September 2028, extendible by five (5) years and by a final extension of 5 more years. The extension of the EPSC will allow the consortium to maximize the use of the existing facilities that are already in place to increase or maintain production until the field's extended life (see Note 11).

## SC 14-C2 – West Linapacan

SC 14-C2 has not yet expired and was granted with a 15-year extension of the SC as approved by the DOE from December 18, 2010 to December 18, 2025. The SC 14-C2 consortium proceeded with a third-party technical evaluation to assess potential production opportunities. With the SC nearing its expiration in December 2025, the assets were tested for impairment.

#### Impairment loss (reversal)

In assessing whether impairment is required, the carrying value of the asset is compared with its recoverable amount. The recoverable amount is the higher of the asset's fair value less costs to sell and value in use. Given the nature of the Parent Company's activities, information on the fair value of an asset is usually difficult to obtain unless negotiations with potential purchasers or similar transactions are taking place. Consequently, unless indicated otherwise, the recoverable amount used in assessing the impairment loss is value in use.

The Parent Company estimates value in use using a discounted cash flow model using a discount rate of 14.64% in 2022.

The Parent Company recognized impairment (reversal of impairment) loss for the years ended December 31, 2022 and 2021 (nil in March 31, 2023) presented on a net basis:

Wells, platforms and other facilities – net (Note 11)	(₱11,893,541)
Deferred oil exploration costs – net (Note 12)	594,172
	( <del>P</del> 11,299,369)

## Estimation of Asset Retirement Obligations

The Group has various legal obligation to decommission or dismantle its assets related to the oil production, geothermal energy project and solar power project at the end of each respective service contract. In determining the amount of provisions for restoration costs, assumptions and estimates are required in relation to the expected costs to restore sites and infrastructure when such obligation exists. The Group recognizes the present value of the obligation to dismantle and capitalizes the present value of this cost as part of the balance of the related property, plant and equipment, which are being depreciated and amortized on a straight-line basis over the useful life of the related assets (for the renewable energy) and based on units-of-production method based on estimates of proved reserves (for the oil operations).

Cost estimates expressed at projected price levels until dismantling date are discounted using rates ranging from 7.13% to 7.16% in 2022 to take into account the timing of payments. Each year, the provision is increased to reflect the accretion of discount and to accrue an estimate for the effects of inflation, with charges being recognized as accretion expense (see Note 19).

Changes in the asset retirement obligation that result from a change in the current best estimate of cash

flow required to settle the obligation or a change in the discount rate are added to (or deducted from) the amount recognized as the related asset and the periodic unwinding of the discount on the liability is recognized in profit or loss as it occurs.

While the Group has made its best estimate in establishing the asset retirement obligation, because of potential changes in technology as well as safety and environmental requirements, plus the actual time scale to complete decommissioning activities, the ultimate provision requirements could either increase or decrease significantly from the Group's current estimates. The amounts and timing of recorded expenses for any period would be affected by changes in these factors and circumstances.

Asset retirement obligation as of March 31, 2023 and December 31, 2022 follows (see Note 19):

	Unaudited	Audited
	31-Mar-23	31-Dec-22
Oil production	₽41,831,635	₽41,728,602
Geothermal energy project	7,641,206	7,509,078
Solar power project	17,297,537	16,992,650
	₽66,770,378	₽66,230,330

#### Recoverability of input VAT

The Group maintains an allowance for input VAT based on an assessment of the recoverability of these assets using the historical success rate of VAT refunded from the Bureau of Internal Revenue (BIR). A review is made by the Group on a continuing basis annually to determine the adequacy of the allowance for losses. Allowance for probable losses as of March 31, 2023 and December 31, 2022 amounted to ₱10.39 million. The carrying value of input VAT amounted to ₱141.21 million and ₱ 138.32 million as of March 31, 2023 and December 31, 2022, respectively (see Note 16).

#### Recognition of deferred tax assets

The Group reviews the carrying amounts of deferred tax assets at each reporting date and reduces them to the extent that it is no longer probable that sufficient future taxable profit will be available to allow all or part of the deferred tax assets to be utilized.

As of March 31, 2023 and December 31, 2022, the Group did not recognize deferred tax assets on certain temporary differences, NOLCO and MCIT as the Group believes that it may not be probable that sufficient taxable income will be available in the near foreseeable future against which the tax benefits can be realized prior to their expiration.

#### 6. Cash and Cash Equivalents and Short-term Investments

	Unaudited	Audited
	31-Mar-23	31-Dec-22
Cash on hand and in banks	₽661,700,850	₽434,700,436
Cash equivalents	1,025,354,883	1,242,531,148
Cash and Cash Equivalents	1,687,055,733	1,677,231,584
Short-term investments	₽2,575,286,425	₽946,044,355

Cash in banks earn interest at the prevailing bank deposit rates. Cash equivalents are made for varying periods of up to three months depending on the immediate cash requirements of the Group and earn interest at the prevailing short-term investment rates.

As of March 30, 2023 and December 31, 2022, the Group has \$\frac{1}{2}\$2.575 billion and \$\frac{1}{2}\$946.04 million short-term investments with periods of more than three months but less than one year, respectively.

Interest income earned on cash and cash equivalents and short-term investments amounted to \$\mathbb{P}48.06\$ million, \$\mathbb{P}36.29\$ million as of March 31, 2023 and December 31, 2022, respectively.

#### 7. Restricted Cash

	Unaudited	Audited
	31-Mar-23	31-Dec-22
Debt service payment and reserve accounts	₽335,589,896	₽413,219,105
Cash held under escrow for stock subscription	_	1,629,242,070
Share in Etame escrow fund – current portion	_	20,926,811
	₽335,589,896	₽2,063,387,986

#### Debt service payment and reserve accounts

This refers to the amount of fund that the Group is required to maintain in the Debt Service Payment Account (DSPA) and Debt Service Reserve Account (DSRA) pursuant to the Project Loan Facility Agreement (PLFA) of MGI and Omnibus Loan and Security Agreement (OLSA) of PetroSolar, respectively (see Note 18). The funds maintained in these accounts are used to pay the forthcoming debt service scheduled every year until the loan is fully paid off. Under the PLFA/OLSA, where the banks are one of the parties, the banks shall have the exclusive control over and exclusive right of withdrawal from the restricted cash accounts.

#### Cash held under escrow for stock subscription

This represents the remaining funds held under escrow related to the Share Subscription Agreement between PetroGreen and Kyuden International Corporation (Kyuden), which was fully released from the escrow fund in January 2023. Interest income earned on restricted cash amounts to nil and \$\mathbb{P}7.6\$ million as of March 31, 2023 and December 31, 2022.

## Share in Etame escrow fund – current portion

This represents Parent Company's share in the current portion of the Abandonment Fund related to FPSO decommissioning and Etame Field Asset Retirement Obligations. These funds were released from the escrow account in February 2023.

#### 8. Receivables

	Unaudited	Audited
	31-Mar-23	31-Dec-22
Accounts receivable from:		_
Feed-in-Tariff (FiT) revenue from National		
Transmission Corporation (TransCo)	₽203,377,877	106,169,169
Electricity sales and other charges to ACEN		
(formerly PHINMA) [Note 26]	158,029,554	₱162,536,100
Electricity sales to Wholesale Electricity Spot		
Market (WESM) and Other Contracts	24,275,452	92,541,594
PHESCO, Incorporated (PHESCO)	15,245,231	15,245,231
Affiliate (Note 26)	8,764,382	6,232,978
Consortium operator	2,682,452	40,550,770
Others	2,563,790	4,585,274

	Unaudited	Audited
	31-Mar-23	31-Dec-22
Interest receivables	43,782,947	23,487,736
Other receivables	3,526,249	3,526,249
	462,247,934	454,875,101
Less allowance for impairment losses	2,682,452	2,682,452
	₽459,565,482	₽452,192,649

Accounts receivables are generally on 30 days credit term. Interest income earned from the delayed payment of FiT differential and other receivable amounted to \$\mathbb{P}0.06\$ million and \$\mathbb{P}0.45\$ million as of March 31, 2023 and December 31, 2022.

## 9. Financial Assets at Fair Value Through Profit or Loss

	Unaudited	Audited
	31-Mar-23	31-Dec-22
Marketable equity securities	₽6,375,746	₽6,770,090
Investment in golf club shares	770,000	770,000
	₽7,145,746	₽7,540,090

Net gain (loss) on fair value changes on financial assets at FVTPL included in profit or loss amounted to (₱0.39 million) and (₱0.05 million) as of March 31,2023 and December 31, 2022, respectively. Dividend income received from equity securities amounted to ₱.01 million and ₱0.08 million as of March 31, 2023 and December 31, 2022, respectively (see Note 25).

## 10. Other Current Assets

	Unaudited	Audited
	31-Mar-23	31-Dec-22
Supplies inventory	₽103,168,140	₽116,790,791
Prepaid expenses	69,252,582	27,199,944
Prepaid income taxes	14,419,379	11,068,121
Advances to suppliers	18,541,308	8,004,724
Others	3,794,570	2,216,223
	₽209,175,979	₽165,279,803

## Supplies Inventory

Supplies inventory refers to purchased supplies and parts that are intended to be used for operations and maintenance.

## Prepaid Expenses

Prepaid expenses include various prepaid insurances, services and rent. Prepaid expenses also include advance payment for Real Property Taxes (RPT), Stand-by Letter of Credit (SBLC) charges and operations and maintenance professional fees.

## 11. Property, Plant and Equipment

					Unaudited				
					31-Mar-23				
		FCRS and production	Wells, platforms	Land and	Office condominium		Office furniture		
	Power plants	wells – geothermal	and other facilities	land improvements	units and improvements	Transportation equipment	and other equipment	Construction in	Total
Cost	1 ower plants	geotherman	lacinities	improvements	impi ovements	cquipment	equipment	progress	10141
Balances at beginning of year	₽7,353,955,059	₽1,979,689,474	₽2,400,854,155	₽387,043,899	₽42,547,992	₽76,958,664	₽173,541,036	₽217,311,973	₽12,631,902,252
Additions	5,859,611	35,036,225	1,069,717	94,157	424,300	-	3,520,842	53,961,486	99,966,338
Change in ARO estimate (Note 19)	· · · · -	· -	· · · -	· –	_	_	-	· -	
Disposal	_	-	=	_	-	_	_	_	_
Reclassifications	3,418,275	_	_	_	_	_	_	(3,418,275)	
Balances at end of year	7,363,232,945	2,014,725,699	2,401,923,872	387,138,056	42,972,292	76,958,664	177,061,878	267,855,184	12,731,868,590
Accumulated depletion and									
depreciation									
Balances at beginning of year	2,040,397,532	477,572,498	1,467,772,639	41,650,521	41,172,900	48,337,063	148,849,441	_	4,265,752,594
Depletion and depreciation	82,050,979	20,442,183	25,859,680	4,738,900	143,666	2,120,117	3,085,149	-	138,440,674
Disposals	_	_	_	_	_	_	_	_	<u> </u>
Balances at end of year	2,122,448,511	498,014,681	1,493,632,319	46,389,421	41,316,566	50,457,180	151,934,590	-	4,404,193,268
Accumulated impairment losses									
Balances at beginning of year	_	_	169,252,601	_	-	_	_	_	169,252,601
Impairment loss-net (Note 5)	-	_		_	-	_	-	_	<u> </u>
Balances at end of year	_	-	169,252,601	_	-	-	_	-	169,252,601
Net book values	₽5,240,784,434	₽1,516,711,018	₽739,038,952	₽340,748,635	₽1,655,726	₽26,501,484	₽25,127,288	₽267,855,184	₽8,158,422,721

					Audited				
					31-Dec-2022				
		FCRS and production wells	Wells, platforms	Land and land	Office condominium units and	Transportation	Office furniture and other	Construction in	
	Power plants	– geothermal	facilities	improvements	improvements	equipment	equipment	progress	Total
Cost	•			•			1.1	1 8	<del></del>
Balances at beginning of year	₽7,266,699,681	₱1,617,441,653	₱2,222,351,170	₽380,583,987	₱41,590,986	₽55,638,192	₱164,394,339	₱169,850,551	₱11,918,550,559
Additions	11,781,744	93,661,764	207,643,523	5,349,116	957,006	22,876,865	9,146,697	399,988,315	751,405,030
Change in ARO estimate (Note 18)	(7,356,406)	_	(29,140,538)	_	_	-	_	_	(36,496,944)
Disposal	_	_	_	_	_	(1,556,393)	_	_	(1,556,393)
Reclassifications	82,830,040	268,586,057	_	1,110,796	-	-	_	(352,526,893)	
Balances at end of year	7,353,955,059	1,979,689,474	2,400,854,155	387,043,899	42,547,992	76,958,664	173,541,036	217,311,973	12,631,902,252
Accumulated depletion and depreciation									
Balances at beginning of year	1,713,893,490	399,670,764	1,382,485,759	37,091,904	40,719,915	42,357,120	136,141,426	_	3,752,360,378
Depletion and depreciation	326,504,042	77,901,734	85,286,880	4,558,617	452,985	6,810,778	12,708,015	_	514,223,051
Disposals	_	_	=	_	=	(830,835)	_	=	(830,835)
Balances at end of year	2,040,397,532	477,572,498	1,467,772,639	41,650,521	41,172,900	48,337,063	148,849,441	_	4,265,752,594
Accumulated impairment losses									
Balances at beginning of year	_	_	181,146,142	_	_	_	_	_	181,146,142
Impairment loss-net (Note 5)	=	=	(11,893,541)	_	_	=	_	=	(11,893,541)
Balances at end of year	_	-	169,252,601	-	-	-	_	-	169,252,601
Net book values	₽5,313,557,527	₽1,502,116,976	₽763,828,915	₱345,393,378	₽1,375,092	₱28,621,601	₽24,691,595	₽217,311,973	₽8,196,897,057

Power plants represent MGI's geothermal power plant and PetroSolar's photovoltaic plant.

The MGI's construction of the 70/77 MVA Substation started in January 2020 and construction in progress account as of December 31, 2022 mainly includes civil structural, piping and mechanical works for M2, interconnection of MGPP to NGCP 69kV distribution line, design, facilities study and construction of 70/77 MVA MGI Substation related to MGPP-1&2 and Torishima engine driven pump.

Change in ARO estimate and transfers from advances to contractors, deferred oil exploration costs and development costs are considered as noncash investing activities.

Depletion of wells, platforms and other facilities is presented as a separate item under cost of sales in the consolidated statements of comprehensive income.

As of March 31, 2023 and December 31, 2022, the participating interest of PERC in various service contracts areas are as follows:

Gabonese Oil Concessions	2.525%
SC 14-C2 – West Linapacan	4.137%

## 12. Deferred Oil Exploration Costs

The movements in deferred oil exploration costs are as follows:

	Unaudited	Audited
	31-Mar-23	31-Dec-22
Cost		
Balances at beginning of year	<del>P</del> 615,456,554	₱418,786,296
Additions	44,068,107	196,670,258
Write-off / relinquishment (Note 5)	_	_
Balances at end of year	659,524,661	615,456,554
Accumulated impairment losses		
Balances at beginning of year	303,573,543	302,979,372
Impairment loss (reversal) (Note 5)	<del>-</del>	594,171
Balances at end of year	303,573,543	303,573,543
	₽355,951,118	₽311,883,011

Details of deferred oil exploration costs as of March 31, 2023 and December 31,2022 are as follows:

	Unaudited	Audited
	31-Mar-23	31-Dec-22
Cost		
Gabonese Oil Concessions (Note 11)	₽591,248,303	₱547,199,509
SC. No. 75 – Offshore Northwest Palawan	65,175,859	65,175,859
SC. No. 14 – C2 (West Linapacan) -		
Northwest Palawan (Note 11)	3,100,499	3,081,186
	659,524,661	615,456,554
Accumulated impairment losses		
Gabonese Oil Concessions (Note 11)	300,492,357	300,492,357
SC. No. 14 – C2 (West Linapacan) –		
Northwest Palawan (Note 11)	3,081,186	3,081,186
	303,573,543	303,573,543
	₽355,951,118	₽311,883,011

# **Philippine Oil Operations – Development Phase**

Under the SCs entered into with the DOE covering certain petroleum contract areas in various locations in the Philippines, the participating oil companies (collectively known as "Contractors") are obliged to provide, at their sole risk, the services, technology and financing necessary in the performance of their obligations under these contracts. The Contractors are also obliged to spend specified amounts indicated in the contract in direct proportion to their work obligations.

However, if the Contractors fail to comply with their work obligations, they shall pay to the government the amount they should have spent, but did not, in direct proportion to their work obligations. The participating companies have Operating Agreements among themselves which govern their rights and obligations under these contracts.

The full recovery of these deferred costs is dependent upon the discovery of oil in commercial quantities from any of the petroleum concessions and the success of future development thereof.

As of March 31, 2023 and December 31, 2022, the remaining participating interest of the Parent Company in Petroleum SC areas is SC 75 – Offshore Northwest Palawan wherein the Parent Company has 15% interest.

#### 13. Investments in Joint Venture

#### **PetroWind Energy Inc.**

The investment in joint venture mainly includes PetroGreen's 40% interest in PetroWind or PWEI, a company incorporated in the Philippines. The primary purpose of PetroWind is to carry on the general business of generating, transmitting and/or distributing power derived from renewable energy sources.

The movements in the carrying value of Investment in PetroWind as of March 31,2023 and December 31, 2022 follow:

	Unaudited	Audited
	31-Mar-23	31-Dec-22
Balance at beginning of year	₽1,876,262,983	₽1,734,947,347
Share in net income of a joint venture	52,894,321	81,512,921
Additional investment during the year	3,900,000	59,041,563
Share in other comprehensive income (loss)	-	761,152
Balance at end of year	₽1,933,057,304	₽1,876,262,983

The cost of the investment in PetroWind amounted to ₱639.92 million and ₱632.12 million as of March 31, 2023 and December 31, 2022, respectively.

The carrying value of the investment in PetroWind is equivalent to the Group's 40% share in PetroWind's equity, plus the fair value adjustment of \$\mathbb{P}764.49\$ million recognized when the Group lost control over PetroWind in 2014.

## **BuhaWind Energy**

In 2022, the Company made investments totalling ₱1.26 million in three newly incorporated special purpose vehicles namely: BuhaWind Energy Northern Luzon Corporation, BuhaWind Energy Northern Mindoro Corporation and BuhaWind Energy East Panay Corporation.

As of March 31, 2023 and December 31, 2022, these entities are still in the organization stage and have not yet started its operations.

# 14. Leases

The Group entered into lease contracts for office spaces and land used as geothermal field and photovoltaic (PV) solar power facility. The office space lease agreements are for a period of two (2) years and are renewable by mutual agreement of both parties.

The land lease agreement (LLA) with NPC and PSALM for the geothermal field in Sto. Tomas, Batangas has a lease term of twenty-five (25) years, extendable for another 25 years upon mutual agreement of both parties.

The two lease agreements with Luisita Industrial Park Corporation (LIPCO) for land used for the photovoltaic solar power facility in Ta rlac is for a period of 25 years, renewable by mutual agreement of both parties, generally under the same terms and conditions, with escalation clause of 3% every 2 years.

The Group's obligations under these leases are secured by the lessor's title to the leased assets. The Group is restricted from assigning and subleasing the leased assets.

The Group applies the 'short-term lease' and 'lease of low-value assets' recognition exemptions for all other leases, including leases of vehicles and parking slots.

The rollforward analyses of right-of-use assets follow:

	Unaudited 31-Mar-2023		
	Land	Office Spaces	Total
Cost			
Beginning balance	<b>₽</b> 420,180,224	<b>₽12,748,688</b>	<b>₽</b> 432,928,912
Additions		3,861,156	3,861,156
Ending balance	420,180,224	16,609,844	436,790,068
Accumulated depreciation			
Beginning balance	80,487,446	9,826,811	90,314,257
Depreciation (Notes 21 and 23)	5,271,504	623,835	5,895,339
Ending balance	85,758,950	10,450,646	96,209,596
Net Book Value	₽334,421,274	₽6,159,198	₽340,580,472

	Audited			
	31-Dec-2022			
	Land	Office Spaces	Total	
Cost			_	
Beginning balance	₱420,180,224	₽9,736,694	<del>₽</del> 429,916,918	
Additions		3,011,994	3,011,994	
Ending balance	420,180,224	12,748,688	432,928,912	
Accumulated depreciation				
Beginning balance	60,342,680	6,328,880	66,671,560	
Depreciation (Notes 21 and 23)	20,144,766	3,497,931	23,642,697	
Ending balance	80,487,446	9,826,811	90,314,257	
Net Book Value	₽339,692,778	₽2,921,877	₱342,614,655	

The depreciation of the right-of-use of the lands in Tarlac and Batangas are presented as part of "Cost of electricity sales" while the depreciation of the right-of-use of office spaces are presented as part of "General and administrative expenses" in the consolidated statement of comprehensive income.

No lease liability was recognized for leases of land that have been prepaid. The rollforward analyses of lease liabilities are as follows:

	Unaudited	Audited
	31-Mar-23	31-Dec-22
Beginning balance	₽328,794,340	₱332,828,866
Payments	(911,070)	(37,490,050)
Interest expense	7,515,254	30,443,530
Additions	3,861,156	3,011,994
Ending balance	339,259,680	328,794,340
Less current portion	29,506,086	22,734,502
Noncurrent portion	₽309,753,594	₽306,059,838

#### 15. Investment Properties

As of March 31, 2023 and December 31, 2023 this account consists of land and parking lot space (located in Tektite) with cost amounting to \$\mathbb{P}\$1.61 million.

The fair value of the investment properties of the Group is between ₱1 million to ₱1.70 million as of March 31, 2023 and December 31, 2022. The Group determined the fair values of the Group's investment properties on the basis of recent sales of similar properties in the area where the investment in properties is located and taking into account the economic conditions prevailing at the time the valuations were made.

As of March 31, 2023 and December 31, 2022, the fair value of the investment properties is classified under the Level 3 category (see Note 22).

Except for insignificant amounts of real property taxes on the investment properties, no other expenses were incurred, and no income was earned in relation to the investment properties.

#### 16. Other Noncurrent Assets

	Unaudited	Audited
	31-Mar-2023	31-Dec-2022
Input VAT	₽152,189,834	₱148,710,625
Intangible assets	137,019,385	140,262,493
Deferred development costs	119,659,349	74,115,084
Advances to contractors	34,376,801	45,777,526
Restricted cash	35,762,733	31,451,424
Others	31,751,685	25,956,475
	510,759,787	466,273,627
Less allowance for probable losses (Note 24)	10,979,802	10,390,845
	₽499,779,985	₽455,882,782

Provision for probable losses on input VAT amounted to ₱0.59 million and nil in March 31, 2023 and December 31, 2022, respectively.

#### Input VAT

Input VAT represents VAT passed on from purchases of goods and services that can be claimed against any future liability to the BIR for output VAT from sale of goods and services.

Input VAT also includes outstanding input VAT claims that were applied by MGI for refund with the BIR. As of March 31, 2023 and December 31, 2022, the outstanding input VAT claims which are still pending with the CTA and SC amounted to ₱123.74 million.

# Intangible assets

Intangible assets pertain to land rights, which refer to grant of easement of right of way entered by PetroSolar to construct, operate, maintain, repair, replace and remove poles, wire, cables, apparatus, and equipment and such other apparatus and structures needed for the transmission line. This also includes production license and software for accounting and for geological interpretation of Gabon Etame oil fields.

#### Advances to contractors

Advances to contractors pertain to the downpayments to various contractors for procurement of materials, equipment and services.

#### Restricted cash

This pertains to the Parent Company's share in the non-current portion of escrow fund for the abandonment of the Etame Marine Permit.

#### Deferred development costs

These pertain to costs incurred in the exploration, development, production and expansion of renewable energy projects.

#### Others

Other noncurrent assets pertain to noncurrent portion of prepaid insurance, security deposits, advances to contractors and lot owners and balance of MERALCO account billing deposits.

# 17. Accounts Payable and Accrued Expenses

	Unaudited	Audited
	31-Mar-2023	31-Dec-2022
Accounts payable	₽187,621,746	₽263,327,290
Accrued expenses		
Utilities	169,287,982	167,881,381
Interest (Note 18)	80,664,930	32,622,802
Sick/vacation leaves	15,859,483	19,048,554
Profit share	15,611,876	15,611,876
Professional fees	11,797,734	14,511,222
Due to related party (Note 26)	128,960	565,760
Others	9,115,124	6,969,784
Withholding taxes and other tax payables	9,101,489	27,387,054
Due to NRDC	2,269,737	2,269,737
Others	2,565,503	1,267,746
	₽504,024,564	₽551,463,206

Accounts payable mainly consists of payable to suppliers and contractors that are currently involved in the development, construction and operations of energy projects. Accounts payable also includes unclaimed checks pertaining to dividends payable amounting to \$\mathbb{P}10.96\$ million as of March 31, 2023 and December 31, 2022, respectively.

The Group's accounts payable and accrued expenses are due within one year.

# 18. Loans Payable

The Group's loans payable as of December 31 is as follows:

	Unaudited	Audited
	31-Mar-2023	31-Dec-2022
Principal, balance at beginning of year	₽3,488,375,640	₽4,083,296,429
Add availments during the year	129,880,000	561,000,000
Less principal payments during the year	285,400,000	1,155,920,789
Principal, balance at end of year	3,332,855,640	3,488,375,640
Less unamortized deferred financing cost	9,414,975	10,446,588
	3,323,440,665	3,477,929,052
Less current portion – net of unamortized deferred		
financing cost	791,730,980	947,144,643
Noncurrent portion	₽2,531,709,685	₽2,530,784,409

# PetroEnergy's short-term loans payable

PetroEnergy entered into unsecured loan agreements to finance its investments in Renewable Energy Projects.

# Omnibus Credit Line Agreement (OCLA) with the Development Bank of the Philippines (DBP)

On April 27, 2015, the Parent Company entered into an OCLA with DBP which provides a credit facility in the principal amount not exceeding \$\frac{1}{2}420.00\$ million. Effective January 19, 2021, the credit facility was decreased to \$\frac{1}{2}300.00\$ million. Loans payable to DBP are as follows:

#### As of March 31, 2023:

- \$\textit{P}\$15.48 million with interest rate of 7.0% and maturity on May 26, 2023
- ₱80.00 million with interest rate of 7.0% and maturity on June 23, 2023

#### As of December 31, 2022:

- \$\mathbb{P}63.00\$ million with interest rate of 5.8% and maturity on January 10, 2023
- ₱108.00 million with interest rate of 5.5% and maturity on January 26, 2023
- \$\frac{1}{2}80.00\$ million with interest rate of 5.8% and maturity on June 23, 2023

# Short-term Loan with Rizal Commercial Banking Corporation (RCBC)

On November 15, 2021, PetroEnergy obtained a loan from RCBC amounting to ₱120.00 million with interest of 4.5% and maturity on May 4, 2022.

As of March 31, 2023 and December 31, 2022, the Company already paid the outstanding short-term loan from RCBC.

Interest expense related to these loans amounted to ₱2.68 million and ₱9.68 million, as of March 31, 2023 and December 31, 2022, respectively. Accrued interest payable amounted to ₱0.57 million and ₱0.56 million as of March 31, 2022 and December 31, 2022, respectively.

#### PetroGreen's long-term loans payable

# Credit Line Facility with Chinabank

On November 17, 2015, PetroGreen entered into a 5-year credit line facility with Chinabank amounting to \$\mathbb{P}\$500.00 million, subject to repricing on the third anniversary. On the same date, \$\mathbb{P}\$400.00 million out of the total loan facility were drawn by PetroGreen. The loan has an annual interest rate of 5.24% and has no collateral.

The loan is payable every 17<sup>th</sup> of May and November beginning on May 2017. The agreement further specifies that 96.50% of the aggregate principal amount shall be paid on the due date of the loan.

On November 29, 2016, PetroGreen has drawn an additional \$\mathbb{P}30.00\$ million out of the total loan facility. The additional loan from Chinabank has an annual interest rate of 5.33%.

On November 17, 2018, the \$\mathbb{P}400.00\$ million and \$\mathbb{P}30.00\$ million long-term loans payable with interest rate of 5.24% and 5.33%, respectively, were repriced to 8.28% and 8.47%.

In 2019, PetroGreen negotiated for the reduction in the interest rates of the aforementioned loans from 8.28% and 8.47% to 7.14% for both loans. The reduced interest rate was approved by the bank and made effective starting September 19, 2019. Finally, On November 17, 2020, PetroGreen fully paid the outstanding loans from ChinaBank.

# Long-term loan with RCBC

On November 16, 2020, PetroGreen obtained a new long-term unsecured loan with RCBC amounting to \$\frac{1}{2}400.00\$ million. The loan bears interest at a fixed rate of 4.74% payable semi-annually. The principal amount is payable in five equal annual installments starting November 11, 2021.

As of March 31, 2023 and December 31, 2022, the outstanding balance of these above loans, net of unamortized deferred financing costs, amounted to \$\mathbb{P}239.27\$ million and \$\mathbb{P}239.16\$ million, respectively. Interest expense related to these loans amounted to \$\mathbb{P}3.12\$ million and \$\mathbb{P}16.24\$ million as of March 31, 2023 and December 31, 2022, respectively. Accrued interest payable amounted to \$\mathbb{P}3.82\$ million and \$\mathbb{P}1.27\$ million and \$\mathbb{P}1.70\$ million as of March 31, 2023 and December 31, 2022, respectively.

# MGI's long-term loans payable

#### Project Loan Facility Agreements with RCBC

On May 19, 2016, MGI, together with PetroGreen, PHINMA and PNOC RC executed the Project Loan Facility Agreement with RCBC for a ₱1,400.00 million project loan to finance the design, development and construction of MGPP-2 or M2.

On September 5, 2016, MGI, together with PetroGreen, PHINMA and PNOC RC executed another Project Loan Facility Agreement with RCBC for a \$\frac{1}{2}\$,100.00 million project loan relating to design, development and construction of MGPP-1 or M1. This was done to consolidate the outstanding principal of the term loan under the 2011 OLSA with RCBC and BPI, incidental costs, general corporate expenditures and working capital requirement.

#### a. MGPP-1 or M1 new Loan

The new MGPP-1 or M1 loan amounting to ₱2,100.00 million has a term of ten (10) years from the drawdown date of October 10, 2016. Interest and principal are payable semi-annually. Interest payment started on October 12, 2016, while the twenty (20) semi-annual principal payments started on April 12, 2017.

Interest rate is fixed for the first five (5) years from drawdown date, based on the sum of the prevailing 5-year fixed benchmark rate on the pricing date and the margin of 1.75% (the "Initial Interest Rate"). On the repricing date, the interest for the remaining five (5)-year term of the loan will be the higher of (i) the sum of then prevailing 5-year fixed benchmark rate plus the margin of 1.75%, or (ii) the initial interest rate.

As of March 31, 2023 and December 31, 2022, the outstanding balance of this loan amounted to ₱1,034.90. Interest expense on the new M1 Loan amounted to ₱16.03 million and ₱71.52 million as of March 31, 2023 and December 31, 2022, respectively.

#### b. MGPP-2 or M2 Expansion Loan

The MGPP-2 or M2 Expansion Loan amounting to \$\mathbb{P}\$1,400.00 million has a term of twelve (12) years including thirty-six (36) months grace period from initial drawdown date of June 2, 2016. Interest and principal are payable semi-annually. Interest payment started on October 12, 2016, while the eighteen (18) semi-annual principal payments started on October 12, 2019.

Interest rate is fixed for the first seven (7) years from the initial drawdown date based on the sum of the prevailing 7-year fixed benchmark rate on the pricing date and the applicable margin of (1) 2.25% per annum prior to commercial operations date, or (2) 1.75% per annum from and after the Commercial Operations Date (the "Initial Interest Rate"). For subsequent drawdowns, interest rate will be the three (3) –day simple average interpolated rate based on the remaining tenor and computed using the straight-line method. On the repricing date, the interest for the remaining five (5)-year term of the loan will be the higher of (i) the sum of the then prevailing 5-Year fixed benchmark rate plus the applicable margin, or (ii) the weighted average interest rate during the first seven (7) years of the loan.

As of March 31, 2023 and December 31, 2022, the outstanding balance of this loan amounted to ₱ 943.84 million, respectively. Interest expense amounted to ₱14.20 million and ₱75.00 million as of March 31, 2023 and December 31, 2022, respectively.

Accrued interest payable of MGI's loans amounted to \$\text{P}48.64\$ million and \$\text{P}22.89\$ million as of March 31, 2023 and December 31, 2022, respectively.

The loan covenants covering the outstanding debt of MGI include among others, the following conditions: maintenance at all times of Debt-to-Equity (DE) Ratio of not greater than 70:30, Default Debt Service Coverage Ratio (DSCR) of at least 1.10x both until full payment of the Loans, and Dividend DSCR of at least 1.20x. MGI is also required to transfer to the DSPA equivalent to one-sixth (1/6) of the amount sufficient to pay for the forthcoming debt service scheduled in April and October of every year until the loan is fully paid off (see Note 9). As of March 31, 2023 and December 31, 2022, MGI has been compliant with the above conditions.

### PetroSolar's long-term loans payable

On November 12, 2015, the PetroSolar, together with PetroGreen and EEIPC, as third party mortgagors and pledgors, entered into a \$\frac{1}{2}\$,600.00 million OLSA with PNB and DBP specifically to partially finance the design, development, procurement, construction, operation and maintenance of its TSPP.

PetroSolar shall fully pay the loan for the pro-rata account of each lender within twelve (12) years from and after the date of the initial drawdown. Interest and principal are payable semi-annually. Interest payment started on May 27, 2016, while the twenty-two (22) semi-annual principal payments started on November 27, 2016.

The rate of the interest applicable to the facility or the relevant part thereof for each interest period shall be fixed for the first seven periods (7) from the initial drawdown date (the Initial Interest Rate). Prior to the FIT entitlement and collection of FIT revenues of the borrower, the rate shall be the higher of: (i) the aggregate of the seven (7) year PDST-R2 and the initial credit spread of 2.25%, or (ii) the minimum interest rate of 5.75%. Upon FIT entitlement of at least 40MW and collection of FIT revenues by the borrower equivalent to an aggregate of at least \$\frac{1}{2}473.00\$ million within a period not exceeding twelve (12) consecutive months, the rate shall be the higher of (i) the weighted average interest rate in previous drawdowns less the step down credit spread of 0.25%, or (ii) minimum interest rate, and which interest rate shall be applied beginning the following month immediately succeeding the month wherein the aforesaid FIT entitlement and FIT revenue collection thresholds were satisfied. PetroSolar met the criteria for FIT entitlement and aggregate collection of at least \$\frac{1}{2}473\$ million within 12 months which resulted in a lower interest rate effective July 2017. The applicable interest rate as of December 31, 2022 and 2021 is equal to 9.12% and 6.71%, respectively.

The loan covenants covering the outstanding debt of PetroSolar include among others, the maintenance of debt-to-equity ratio of 75:25 and establishment of DSPA required balance. As of March 31, 2023 and December 31, 2022, PetroSolar is in compliance with the said loan covenants.

As of March 31, 2023 and December 31, 2022, the outstanding balance of this loan amounted to ₱1,008.44 million and ₱1,007.42 million, respectively.

Interest expense of PetroSolar related to the loans amounted to ₱32.37 million and ₱89.81 million, as of March 31, 2023 and December 31, 2022, respectively. Accrued interest payable amounted to ₱27.63 million and ₱7.89 million as of March 31, 2023 and December 31, 2022, respectively.

PetroSolar mortgaged all of its property and equipment related to TSPP-1 as collateral in connection with the loan.

#### Deferred financing costs

Deferred financing costs are incidental costs incurred in obtaining the loan which includes documentary stamp tax, transfer tax, chattel mortgage, real estate mortgage, professional fees, arranger's fee and other costs directly attributable to obtaining the loan. The balance of unamortized deferred financing costs is presented as a deduction from the loans payable account and is amortized over the term of the loan using the effective interest rate method.

# 19. Asset Retirement Obligation

The Group has recognized its share in the abandonment costs associated with the Etame, Avouma and Ebouri oilfields located in Gabon, West Africa, geothermal field located in Sto. Tomas Batangas, and photovoltaic (PV) solar power facility in Tarlac.

Movements in this account follow:

	Unaudited	Audited
	31-Mar-2023	31-Dec-2022
Balance at beginning of year	₽66,230,330	₽92,810,843
Additions	_	921,276
Change in estimates (Note 11)	_	(37,729,203)
Accretion expense	1,799,157	3,622,334
Foreign exchange adjustment	(1,259,109)	6,605,080
Balance at end of year	₽66,770,378	₽66,230,330

# 20. Equity

Under the existing laws of the Republic of the Philippines, at least 60% of the Parent Company's issued capital stock should be owned by citizens of the Philippines for the Parent Company to own and hold any mining, petroleum or renewable energy contract area. As of March 31, 2023, the total issued and subscribed capital stock of the Parent Company is 99.79% Filipino and 0.21% non-Filipino as compared to 99.77% Filipino and 0.23% non-Filipino as of December 31, 2022.

As of December 31, 2022 and 2021, paid-up capital consists of:

 Capital stock − ₱1 par value

 Authorized − 700,000,000 shares

 Issued and outstanding
 ₱568,711,842

 Additional paid-in capital
 2,156,679,049

 ₱2,725,390,891

The Group's track record of capital stock follows:

_	Number of shares registered	Issue/offer price	Date of SEC approval	Number of holders as of year-end
Listing by way of introduction -				_
August 11, 2004	84,253,606	₽3/share	August 4, 2004	
Add (deduct):				
25% stock dividend	21,063,402	₽1/share	September 6, 2005	
30% stock dividend	31,595,102	₽1/share	September 8, 2006	
1:1 stock rights offering	136,912,110	₽5/share	May 26, 2010	

December 31, 2010	273,824,220			2,149
Deduct: Movement	· -			(26)
December 31, 2011	273,824,220			2,123
Deduct: Movement	_			(10)
December 31, 2012	273,824,220			2,113
Deduct: Movement				(41)
December 31, 2013	273,824,220			2,072
Deduct: Movement				(29)
December 31, 2014	273,824,220			2,043
Add (Deduct):				
2:1 stock rights offering	136,912,110	₱4.38/share	June 3, 2015	(15)
December 31, 2015	410,736,330			2,028
Deduct: Movement	_			(1)
December 31, 2016	410,736,330			2,027
Deduct: Movement	_			(15)
December 31, 2017	410,736,330			2,012
Add (Deduct):				
1.2:6 stock rights offering	157,975,512	₽4.8/share	January 8, 2018	(8)
December 31,2018	568,711,842			2004
Deduct: Movement	_			(5)
December 31,2019	568,711,842			1,999
Deduct: Movement				(1)
December 31,2020	568,711,842			1,998
Deduct: Movement	_			(5)
December 31,2021	568,711,842			1,993
Deduct: Movement	_			(2)
December 31,2022	568,711,842			1,991
Deduct: Movement	<u> </u>			(4)
March 31,2023	568,711,842			1,987

On July 26, 2017, at the BOD meeting, the Parent Company was authorized to raise approximately one billion pesos (\$\P1\$,000,000,000) in capital, by offering and issuing to all eligible stockholders as of record date, the rights to subscribe up to all of the existing unissued common shares of the Parent Company ("Stock Rights Offer").

On September 29, 2017, the Parent Company filed its application for the listing and trading of rights shares with the PSE. On December 13, 2017, the PSE approved the application to list the Rights Shares.

The rights offer entitled eligible stockholders as of record date of January 12, 2018 to subscribe to one rights share for every 2.6 shares held at an offer price of \$\mathbb{P}4.80\$ per share.

The rights offer was undertaken on January 22 to 26, 2018. Following the close of the offer period, the Parent Company successfully completed the stock rights offer for 157,975,512 common shares with gross proceeds of \$\mathbb{P}758.28\$ million and was subsequently listed on the PSE on February 2, 2018.

The proceeds from the stock rights offer were used for the development and expansion plans of the Group's renewable energy projects, general corporate requirements, and payments of loans and the related interest.

## Cumulative Translation Adjustment

In 2018, because of the change in business circumstances of the Parent Company, management changed its functional currency from United States Dollar (USD) to PHP effective January 31, 2018. All resulting exchange differences in the remeasurement of USD balances to PHP balances were recognized as 'Cumulative Translation Adjustment'.

## Equity Reserve

On June 9, 2015, PetroEnergy sold its 10% interest in PetroGreen to EEIPC, bringing down its ownership in PetroGreen from 100% to 90%. The transaction was accounted as an equity transaction since there was no change in control.

On October 14, 2022, PetroGreen issued 363,244,840 shares to Kyuden (Note 25) thereby decreasing PetroEnergy's ownership interest in PetroGreen from 90% to 76.92%. On January 10, 2023, PetroGreen issued another 349,006,880 shares to Kyuden (Note 25) which eventually decreased PetroEnergy's ownership interest in PetroGreen from 76.92% to 67.50%. These transactions with Kyuden were accounted as an equity transaction since there was no loss of control.

Equity reserves recognized under equity attributable to owners of PetroEnergy as a result of changes in PetroEnergy's ownership interest in PetroGreen are summarized as follows:

	09-Jun-2015	14-Oct-2022	10-Jan-2023	Total
Consideration received from NCI	₽206,000,000	₱1,687,431,477	₱1,634,762,580	₱3,528,194,057
Carrying amount of NCI sold	(125,950,762)	(1,030,763,729)	(1,194,405,409)	(2,351,119,900)
Excess of consideration received				
recognized in equity	₽80,049,238	₽656,667,748	₽440,357,171	<b>₽</b> 1,177,074,157

As of March 31, 2023 and December 31, 2022, the balance of equity reserve account amounts to ₱1,177 million and ₱736.71 million, respectively.

# Deposit for Stock Subscription

This account represents the balance of the escrow fund related to Kyuden's Share Subscription Agreement for a total of ₱3,369,500,000 representing 712,251,720 shares in PetroGreen. Upon "Initial Closing" date, ₱1,718,445,000 was converted into equity in PetroGreen. As of December 31, 2022 the remaining escrow fund balance amounts to ₱1,651,055,000 which was later on released and converted into equity upon "Second Closing" on January 10, 2023 under the Subscription Agreement (see Note 25).

# Capital Management

The primary objective of the Group's capital management is to ensure that it maintains a strong credit rating and healthy capital ratios in order to support its business and maximize shareholders' value.

The Group manages its capital structure and makes adjustments to it, in light of changes in economic conditions. To maintain or adjust the capital structure, the Group may increase its debt from creditors, adjust the dividend payment to shareholders or issue new shares.

As of March 31, 2023 and December 31, 2022, the Group analyzes its capital structure primarily though the debt-to-equity ratio, which is total liabilities divided by total equity.

The Group's sources of capital as of March 31, 2023 and December 31, 2022 are as follows:

	Unaudited	Audited
	31-Mar-2023	31-Dec-2022
Loans payable	₽3,323,440,665	₽3,477,929,052
Capital stock	568,711,842	568,711,842
Additional paid-in capital	2,156,679,049	2,156,679,049
Retained earnings	3,355,224,738	3,182,613,298
Equity reserve	1,177,074,157	736,716,986
	₽10,581,130,451	₱10,122,650,227

The table below demonstrates the debt-to-equity ratio of the Group as of March 31, 2023 and December 31, 2022:

	Unaudited	Audited
	31-Mar-2023	31-Dec-2022
Total liabilities	₽4,262,130,637	₽4,442,489,721
Total equity	12,700,699,178	12,377,322,378
Debt-to-equity ratio	0.34:1	0.36:1

Based on the Group's assessment, the capital management objectives were met on March 31, 2023 and December 31, 2022.

# 21. Related Party Transactions

Parties are considered to be related if one party has the ability, directly or indirectly, to control the other party in making financial and operating decisions or the parties are subject to common control or common significant influence (referred to as 'Affiliates'). Related parties may be individuals or corporate entities.

Significant transactions with related parties are as follows:

		g Balance				
_	Transactions for	or the Period	Receivables	Receivables (Payables)		
Related Party/Nature	31-Mar-23	31-Dec-22	31-Mar-23	31-Dec-22	Conditions	
Investor						
<b>House of Investments, Inc</b>						
Internal audit services	<b>₽218,400</b>	₽873,600	(₱72,800)	(₱509,600)	Note a	
Joint Venture						
PetroWind						
Rental income	214,286	857,143	152,857	_	Note b	
Timewriting fee	4,154,954	16,199,133	4,570,449	4,615,734	Note c	
Management income	500,000	2,000,000	161,667	_	Note c	
Advances – receivable	2,123,810	9,764,078	2,375,801	340,792	Note d	
Advances – payables	_	56,160	(56,160)	(56,160)	Note d	
			7,204,614	4,900,366		
Affiliate AC Energy Corporation (ACEN) Electricity sales Pass-on Wheeling, Ancillary & Transmission Charges	260,414,263 10,846,739	823,196,490 129,112,773	97,894,778 60,125,974 158,020,752	102,355,875 60,180,225 162,536,100	Note e Note e	
Affiliate EEI Power Corporation Other income	₽-	₽610,000	₽683,200	₽683,200	Note f	
LIPCO Land lease	-	34,513,550	_	-	Note g	

			Outstanding	Balance	
	Transactions for	r the Period	Receivables (	Payables)	Terms and
Related Party/Nature	31-Mar-23	31-Dec-22	31-Mar-23	31-Dec-22	Conditions
					_
Affiliate					
Enrique T. Yuchengco,					
Inc.					
Rental income	202,818	906,884	820,407	593,251	Note j

- a. PetroEnergy has an Internal Audit Engagement arrangement with House of Investments, Inc. (HI). These are non-interest bearing and are due and demandable.
- b. PetroGreen charges rental fees to PetroWind amounting to ₱71,429 every month. These are non-interest bearing and payable when due and demandable.
- c. Timewriting fees are charged by PetroGreen for accounting, legal management and other support services rendered to PetroWind. Management income refers to charges by PetroEnergy to PetroWind. These are non-interest bearing and are due and demandable.
- d. Advances represent reimbursements of costs and expenses.
- e. Electricity sales, wheeling, transmission and IEMOP transaction-related pass-on charges to ACEN (formerly PHINMA) are pursuant to the Electricity Supply Agreement. This is due and payable on the last business day of the month succeeding the billing period and non-interest bearing if paid within the due date.
- f. PetroGreen charged EEI Power Corporation (EEIPC) amounting to ₱550,000 plus VAT representing charges for the equity valuation study.
- g. The Group leased 77 hectares of land area from LIPCO (Note 14). These are non-interest bearing and payable when due and demandable.
- h. On November 12, 2015, PetroSolar entered into a ₱2.6 billion OLSA with PNB and DBP. PetroGreen and EEIPC signed as the third party mortgagors and pledgors (see Note 18).
- i. PetroWind executed an OLSA with DBP for a loan facility amounting to ₱3.0 billion. PetroEnergy signed as guarantor and PetroGreen signed as guarantor, pledgor and third-party mortgagor (see Note 18).
- j. On April 29, 2021, PGEC completed its first commercial and industrial (C&I) rooftop solar power project for the Enrique T. Yuchengco Bldg. in Binondo, Manila.

The building owner E.T. Yuchengco Inc. (ETY) and project owner PGEC signed a 15-year Rent-to-Own Agreement for a 140.8-kWp solar rooftop facility last January 14, 2021. The rental period commenced upon the project's completion in April 2021. After said 15-year cooperation period, PGEC will turn-over the said rooftop solar facility to ETY free of charge.

#### 22. Financial Instruments

The Group's principal financial instruments include cash and cash equivalents, short-term investments, financial assets at FVTPL, receivables, restricted cash, loans payable, accounts payable, accrued expenses and dividends payable. The main purpose of these financial instruments is to fund the Group's working capital requirements.

#### Categories and Fair Values of Financial Instruments

As of March 31 2023 and December 31, 2022, the carrying amounts of the Group's financial assets and financial liabilities approximate their fair values except for loans payable and lease liabilities. The fair value of the loans payable as of December 31, 2022 amounted to ₱3.49 billion compared to their carrying value of ₱3.48 billion.

The methods and assumptions used by the Group in estimating the fair value of financial instruments are:

Financial instruments	Considerations
Cash and cash equivalents, short-term investments, restricted cash, receivables, accounts payable and accrued expenses, and short-term loans payable	Due to the short-term nature of the instruments, carrying amounts approximate fair values as at the reporting date.
Equity securities	Fair values are based on published quoted prices (Level 1).
Golf club shares	Fair values are based on quoted market prices at reporting date (Level 1).
Long-term loans payable	Fair value is based on the discounted value of expected future cash flows using the applicable interest rate for similar type of instruments. The fair value is derived using the prevailing PH BVAL rate in 2022 and 2021.
Lease liabilities	Estimated fair value is based on the discounted value of future cash flows using the prevailing PH BVAL rate.

The fair value is based on the source of valuation as outlined below:

- quoted prices in active markets for identical assets or liabilities (Level 1);
- those involving inputs other than quoted prices included in Level 1 that are observable for the asset or liability, either directly or indirectly (Level 2); and
- those with inputs for the asset or liability that are not based on observable market data (unobservable inputs) (Level 3).

In March 31, 2023 and December 31, 2022, there were no transfers of financial instruments among all levels.

### Financial Risk Management Objectives and Policies

The Group manages and maintains its own portfolio of financial instruments in order to fund its own operations and capital expenditures. Inherent in using these financial instruments are the following risks on liquidity, market and credit.

# Financial Risks

The main financial risks arising from the Group's financial instruments are liquidity risk, market risk and credit risk.

#### a. Liquidity Risk

Liquidity risk is the risk that the Group is unable to meet its financial obligations when due. The Group monitors its cash flow position and overall liquidity position in assessing its exposure to liquidity risk. The Group maintains a level of cash and cash equivalents deemed sufficient to finance its operations and to mitigate the effects of fluctuation in cash flows. To cover its short-term and long-term funding requirements, the Group obtains funds from various sources including internally generated funds and loans from financial institutions. As of March 31, 2023 and December 31, 2022, the Group has existing credit line facilities from which they can draw funds from (see Note 18).

The tables below summarize the maturity profile of the Group's financial assets and financial liabilities as of March 31, 2023 and December 31, 2022 based on contractual payments:

		31-Mar-23 (	Unaudited)	
			More than	
	On demand	1 year or less	1 year	Total
Financial Assets				
Financial assets at FVTPL	₽7,145,746	₽-	₽–	₽7,145,746
Financial assets at amortized cost:				
Cash and cash equivalents	1,687,055,733	_	_	1,687,055,733
Short-term investments	_	2,575,286,425	_	2,575,286,425
Accounts receivable	26,573,403	385,682,883	_	412,256,286
Other receivables	3,526,249	_	_	3,526,249
Interest receivable	43,782,947	_	_	43,782,947
Refundable deposits	_	448,721	5,351,806	5,800,527
Restricted cash	_	335,589,896	35,762,733	371,352,629
	1,768,084,078	3,297,007,925	41,114,539	5,106,206,542
Financial Liabilities				
Financial liabilities at amortized cost:				
Loans payable	_	791,730,980	2,531,709,685	3,323,440,665
Lease liabilities	_	29,506,086	309,753,594	339,259,680
Accounts payable and accrued		, ,	, ,	, ,
expenses	494,923,075	_	_	494,923,075
•	494,923,075	821,237,066	2,841,463,279	4,157,623,420
Net financial assets (liabilities)	₽1,244,007,926	₽2,090,307,566	( <del>P</del> 3,096,491,429)	₽237,824,063
		31-Dec-22	(Audited)  More than	
	On demand	1 year or less	1 year	Total
Financial Assets				
Financial assets at FVTPL	₽7,540,090	₽-	₽-	₽7,540,090
Financial assets at amortized cost:				
Cash and cash equivalents	1,677,231,584	_	_	1,677,231,584
Short-term investments	_	946,044,355	_	946,044,355
Accounts receivable	26,063,483	401,797,633	_	427,861,116
Other receivables	3,526,249	_	_	3,526,249
Interest receivable	23,487,736	_	_	23,487,736
Refundable deposits	_	449,351	5,323,862	5,773,213
Restricted cash	_	2,063,387,986	31,451,424	2,094,839,410
	1,737,849,142	3,411,679,325	36,775,286	5,186,303,753
Financial Liabilities				
Financial liabilities at amortized cost:				
Loans payable**	_	1,171,962,383	2,483,851,603	3,655,813,986
Lease liabilities	_	34,737,976	653,754,365	688,492,341
Accounts payable and accrued				
expenses*	524,076,152	-	_	524,076,152
	524,076,152	1,206,700,359	3,137,605,968	4,868,382,479
Net financial assets (liabilities)	₽1,213,772,990	₽2,204,978,966	( <del>P</del> 3,100,830,682)	₽317,921,274
*Excluding statutory navables			· · · · · · · · · · · · · · · · · · ·	

<sup>\*</sup>Excluding statutory payables

<sup>\*\*</sup>Includes future interest payments

#### b. Market Risk

Market risk is the risk of loss on future earnings, on fair values or on future cash flows that may result from changes in market prices. The value of a financial instrument may change as a result of changes in equity prices, foreign currency exchanges rates, interest rates and other market changes.

# Foreign Exchange Risk

Foreign currency risk is the risk that the value of the Group's financial instruments denominated other than the Group's functional currency diminishes due to unfavorable changes in foreign exchange rates. The Group's transactional currency exposures arise from cash and cash equivalents, receivables and accounts payable and accrued expenses.

The Group's foreign currency-denominated financial instruments as of March 31, 2023 and December 31, 2022 are as follows:

	31-Ma	31-Mar-22 (Unaudited)		e-22 (Audited)
	US	US Peso		Peso
	Dollar	Equivalent	Dollar	Equivalent
Financial assets				_
Cash and cash				
equivalents	\$2,418,876	₽131,656,999	\$2,316,003	₱129,974,085
Receivables	_	_	674,774	37,868,318
Restricted Cash	1,029,947	56,058,980	933,326	52,378,235
	3,448,823	187,715,979	3,924,103	220,220,638
Financial liabilities				
Accounts payable and				
accrued expenses	1,183,960	64,441,754	1,187,125	66,621,466
Net exposure	\$2,264,863	₽123,274,225	\$2,736,978	₽153,599,172

As of March 31, 2023 and December 31, 2022, the exchange rates used for conversion are ₱54.429 and ₱56.120 per \$1, respectively.

There is no other impact on the Group's equity other than those already affecting income before income tax.

#### Interest Rate Risk

The Group's exposure to market risk for changes in interest rates relates primarily to the Group's loans payable. Interest rate of loans payable is fixed for the first five (5) years or first seven (7) years and will be repriced thereafter.

There is no other impact on the Group's equity other than those already affecting income before income tax.

# c. Credit Risk

Credit risk is the possibility of loss for the Group if its receivable counterparties fail to discharge their contractual obligations. With respect to credit risk arising from the other financial assets of the Group, which comprise of cash and cash equivalents, short-term investments, receivables, financial assets at FVTPL, and restricted cash, the Group's exposure to credit risk could arise from default of the counterparty.

The Group trades only with recognized, creditworthy third parties. However, the Group's credit risk exposure is concentrated on a few counterparties as inherent in the oil exploration and

production and renewable energy businesses. The Group has a well-defined credit policy and established credit procedures. In addition, receivable balances are being monitored on a regular basis to ensure timely execution of necessary intervention efforts.

The table below summarizes the Group's gross maximum credit risk exposure from its financial instruments and contract asset. These amounts are gross of collateral and credit enhancements, but net of any amounts offset and allowance for impairment losses:

	31-Mar-23	31-Dec-22
Financial assets:		
Cash in banks and cash equivalents	<b>₽</b> 1,683,021,733	₱1,673,197,584
Short-term investments	2,575,286,425	946,044,355
Receivables	459,565,482	452,192,649
Financial assets at FVTPL	7,145,746	7,540,090
Refundable deposits	5,800,527	5,323,862
Restricted cash	371,352,629	2,094,839,410
Contract asset	311,172,896	296,358,490
	₽5,413,345,438	₽5,475,496,440

An impairment analysis is performed at each reporting date using a provision matrix to measure ECL. The mechanics of the ECL calculations and the key elements are, as follows:

- a. Probability of default (PD) is an estimate of the likelihood of default over a given time horizon.
- b. Exposure at default (EAD) is an estimate of the exposure at a future default date taking into account expected changes in the exposure after the reporting date.
- c. Loss given default (LGD) is an estimate of the loss arising in the case where a default occurs at a given time.

ECLs are recognized in two stages. For credit exposures for which there has not been a significant increase in credit risk since initial recognition, ECLs are provided for credit losses that result from default events that are possible within the next 12-months (a 12-month ECL). For those credit exposures for which there has been a significant increase in credit risk since initial recognition, a loss allowance is required for credit losses expected over the remaining life of the exposure, irrespective of the timing of the default (a lifetime ECL). In its ECL models, the Group relies on a broad range of forward-looking information as economic inputs.

The inputs and models used for calculating ECLs may not always capture all characteristics of the market at the date of the financial statements. To reflect this, qualitative adjustments or overlays are occasionally made as temporary adjustments when such differences are significantly material.

The table below shows the aging by class of asset for the Group's financial assets and contract asset as of March 31, 2023 and December 31, 2022:

	31-Mar-23 (Unaudited)				
	Current (High grade)	More than 90 days (Standard grade)	Credit impaired	Total	
Financial assets:					
Cash and cash					
equivalents*	₽1,683,021,733	₽-	₽-	₽1,683,021,733	
Short-term					
investments	2,575,286,425	_	_	2,575,286,425	
Accounts receivable	412,256,286	_	2,682,452	414,938,738	
Other receivables	3,526,249	_	_	3,526,249	

Interest receivable	43,782,947	_	_	43,782,947
Financial assets at				
FVTPL	7,145,746	_	_	7,145,746
Refundable deposits	5,800,527	_	_	5,773,213
Restricted cash	371,352,629	_	_	371,352,629
Contract asset	311,172,896	_		311,172,896
	₽5,413,345,438	₽-	₽2,682,452	₽5,416,000,576

	31-Dec-22 (Audited)			
	Current	More than 90 days	Credit	
	(High grade)	(Standard grade)	impaired	Total
Financial assets:				
Cash and cash				
equivalents*	₽1,673,197,584	₽-	₽-	₽1,673,197,584
Short-term				
investments	946,044,355	_	_	946,044,355
Accounts receivable	425,178,664	_	2,682,452	427,861,116
Other receivables	3,526,249	_	_	3,526,249
Interest receivable	23,487,736	_	_	23,487,736
Financial assets at				
FVTPL	7,540,090	_	_	7,540,090
Refundable deposits	5,773,213	_	_	5,773,213
Restricted cash	2,094,839,410	_	_	2,094,839,410
Contract asset	296,358,490	_	_	296,358,490
	₽5,475,945,791	₽-	₱2,682,452	₽5,478,628,243

<sup>\*</sup>excluding cash on hand

Financial assets are classified as high grade if the counterparties are not expected to default in settling their obligations. Thus, credit risk exposure is minimal. Financial assets are classified as a standard grade if the counterparties settle their obligation with the Group with tolerable delays. Low grade accounts are accounts, which have probability of impairment based on historical trend. These accounts show propensity of default in payment despite regular follow-up actions and extended payment terms. The Group's cash in banks, cash equivalents, accounts receivable, interest receivable and restricted cash have high grade credit quality.

# 23. Segment Information

For management purposes, the Group is organized into business units based on their products and has four reportable segments as follows:

- The oil production segment is engaged in the oil and mineral exploration, development and production.
- The geothermal energy segment develops and operates geothermal steamfields and power plants.
- The solar energy segment carries out solar energy operations of the Group.
- Other activities pertain to research and investment activities.

No operating segments have been aggregated to form the above reportable operating segments.

Management monitors the operating results of its business units separately for the purpose of making decisions about resource allocation and performance assessment. Segment performance is evaluated based on operating profit or loss and is measured consistently with operating profit or loss in the

consolidated financial statements.

			31-Mar-23 (	Unaudited)		
		Geothermal Other				
	Oil Production	Energy	Solar Energy	Activities	Elimination	Consolidated
Segment revenue	₽90,756,711	₽275,600,141	₽241,218,961	₽_	₽-	₽607,575,813
Net income (loss)	22,099,901	92,873,014	141,104,865	83,425,728	165,713	339,669,221
Other comprehensive income (loss)	₽-	₽-	₽-	₽-	₽-	P-
Other information:						
Segment assets except deferred tax						
assets	₽3,581,507,906	₽5,749,350,388	₽4,306,591,437	₽6,134,535,964	( <del>P</del> 2,820,268,883)	₽16,951,716,812
Deferred tax assets - net	₽6,539,828	₽1,809,192	₽2,763,983			₽11,113,003
Segment liabilities except deferred tax						
liabilities	₽227,468,433	₽2,345,362,055	₽1,433,510,528	₽276,168,663	(₽20,379,042)	₽4,262,130,637
Deferred tax liabilities - net	₽-	₽_	₽-	₽-	₽-	₽-
Provision for (benefit from) income tax	₽504,755	₽6,642,495	₽6,264,141	₽117,128	₽-	₽13,528,519
			31-Dec-202	22 (Audited)		
		Geothermal		Other		
	Oil Production	Energy	Solar Energy	Activities	Elimination	Consolidated
Segment revenue	₽726,054,533	₽952,309,263	₽872,735,258	₽–	₽-	₽2,551,099,055
Net income (loss)	226,622,580	146,845,509	459,345,015	216,801,086	(186,537,152)	863,077,038
Other comprehensive income (loss)	6,865,326	2,179,169	437,411	947,907		10,429,813
Other information:						
Segment assets except deferred tax assets	₽3,745,736,291	₽5,687,240,312	₱4,132,932,701	₽6,143,372,796	( <del>P</del> 2,900,391,814)	₱16,808,890,286
Deferred tax assets - net	₽6,539,828	₽1,809,192	₽2,578,909	₽–	₽_	₽10,927,929
Segment liabilities except deferred tax						
liabilities	₱413,796,718	₱2,376,124,993	₽1,400,771,566	₱270,625,881	(¥18,823,341)	₱4,442,495,817
	T413,/90,/10	12,370,124,773	11,700,771,500	1270,023,001	(,,,	1 1,112,123,017
Deferred tax liabilities - net	₽-	₽-	₽-	₽-	₽–	₽-

InterGroup investments, revenues and expenses are eliminated during consolidation.

# 24. Basic/Diluted Earnings Per Share

The computation of the Group's earnings per share follows:

	Unaudited	Unaudited	Audited
	31-Mar-2023	31-Mar-2022	31-Dec-2022
Net income attributable to equity			
holders of the Parent			
Company	<b>₽172,611,440</b>	₽176,957,400	₽548,523,247
Weighted average number of			
shares	568,711,842	568,711,842	568,711,842
Basic/diluted earnings per share	₽0.3035	₽0.3112	₽0.9645

Earnings per share are calculated using the net income attributable to equity holders of the Parent Company divided by the weighted average number of shares.

PERC does not have potentially dilutive common stock.

#### 25. Non-controlling Interests

As of March 31, 2023 and December 31, 2022, the accumulated balances of and net income attributable to non-controlling interests are as follows:

	Unaudited	Audited
	31-Mar-2023	31-Dec-2022
Accumulated balances of non-controlling		
interests:		
PetroSolar	₽1,265,371,753	₽1,203,285,619
MGI	1,192,029,134	1,159,523,579
PetroGreen	2,867,083,402	1,600,211,911
	₽5,324,484,289	₱3,963,021,109
	Unaudited	Audited
	31-Mar-2023	31-Dec-2022
Net income attributable to non-controlling		_
interests:		
PetroSolar	<b>₽62,086,141</b>	₱202,111,799
MGI	32,505,555	51,395,928
PetroGreen	72,466,085	61,046,054
	₽167,057,781	₱314,553,781

Dividends paid to non-controlling interests amounted to nil and ₱122.80 million as of March 31, 2023 and December 31, 2022, respectively.

Increase in non-controlling interests from stock issuances

#### PetroGreen

#### December 31, 2022

In September 2022, PetroGreen, PetroEnergy and Kyuden International Corporation (Kyuden), a wholly-owned subsidiary of Japan's Kyushu Electric Power Co., Inc., executed the Subscription Agreement and Shareholders' Agreement. Pursuant to the said documents, PetroGreen will issue 712,251,720 shares in two tranches in favor of Kyuden equivalent to 25% ownership interest in PetroGreen upon completion of the conditions precedent for the transaction.

In October 2022, PetroGreen received from Kyuden the payment for the subscription amounting to ₱3.37 billion, which is maintained in an escrow fund with a bank to be release based on the terms of the escrow agreement.

On October 14, 2022, transaction for the "Initial Closing" was completed. The subscription amount of \$\mathbb{P}\$1.72 billion was released from the escrow account and the 363,244,840 shares coming from unissued shares of PetroGreen was issued in favor of Kyuden representing 14.53% ownership interest in PetroGreen.

On November 18, 2022, another ₱21.81 million was released from the escrow account representing the required 25% payment of the 25% subscribed shares for the increase in PetroGreen's authorized capital stock as part of the "Pre-Approval Second Closing". On December 14, 2022, SEC approved the application for increase in authorized capital stock from 2,500,000,000 shares at ₱1.0 par value to 2,849,006,880 shares with same par value.

As of December 31, 2022, the "Second Closing" under the Subscription Agreement is not yet completed since the fulfilment of the Conditions Precedent and the payment/release of the ₱1.63 billion remaining escrow fund was completed only on January 10, 2023. Effectively, Kyuden has 14.53% equity ownership in PetroGreen as of December 31, 2022. This resulted in an increase in non-controlling interest as of December 31, 2022 (see Note 20).

The amount of \$\mathbb{P}\$1.65 billion representing the subscription amount for the "Pre-approval Second Closing" and "Second Closing" transactions are presented as separate line item as Deposit for Stock Subscription under the 2022 Equity section.

On January 10, 2023, the date of "Second Closing", the remaining balance of the escrow account amounting to \$\mathbb{P}\$1.63 billion was released and the stock certificate for the 349,006,880 subject shares was issued in favor of Kyuden. After the Second Closing on January 10, 2023, Kyuden already holds 25% ownership interest in PetroGreen.

#### PetroSolar

On March 28, 2022, the BOD and Stockholders approved the increase in PetroSolar's authorized capital stock from \$\mathbb{P}\$1,800,000,000 consisting of \$18,000,000\$ shares at \$\mathbb{P}\$100 par value per share. In compliance with Sec. 37 of the Revised Corporation Code, 25% or 250,000 shares of the authorized capital stock increase must be subscribed, and 25% or 62,500 shares of the subscribed capital stock must be paid up. Of the total subscribed capital stock amounting to \$\mathbb{P}\$25,000,000, cash amounting to \$\mathbb{P}\$6,250,000 equivalent to 62,500 shares was received by PetroSolar on April 6, 2022 as subscription payment for the proposed increase in authorized capital stock. PetroSolar filed its application for the approval of the proposed increase in authorized capital stock with the SEC on May 23, 2022. The said application was approved by the SEC on May 30, 2022. Upon approval, the 62,500 shares subscribed were treated as outstanding shares.

#### 26. Others

- a. The Interim Financial Report (March 31, 2023) is in compliance with generally accepted accounting principles.
- b. The same policies and methods of computation were followed in the preparation of the interim financial report compared to the December 31, 2021 Consolidated Audited Financial Statements.
- c. No unusual item or items affected the assets, liabilities, equity and cash flows of the March 31, 2023 Financial Statements.
- d. Earnings per share is presented in the face of the unaudited statements of income for the period ended March 31, 2023 and December 31, 2022.
- e. No significant events happened during the quarter that will affect the March 31, 2023 Unaudited Financial Statements.
- f. There are no seasonal aspects that had a material effect on the financial condition or results of operation of the Company.
- g. There is no foreseeable event that will trigger direct or contingent financial obligation that is

material to the Company, including any default of accelerated obligation.

- h. There are no material off-balance sheet transactions, arrangements, obligations and other relationships of the Company with other entities or persons that were created during the period.
- i. There are no changes in estimates of amounts reported in prior periods of the current financial year or changes in estimates of amounts reported in prior financial years that could have material effect in the current period.
- j. Our Company has no contingent liabilities or assets during the period.

Item 2. Management's Discussion and Analysis or Plan of Operation

# PART I – Management's Discussion and Analysis (Amounts are in Philippine Peso (P))

# 1. Consolidated Financial Position (March 31, 2023 and December 31, 2022)

	31-Mar-23	31-Dec-22	% Change	% of Total Assets
ASSETS				
Cash and cash equivalents	₱1,687,055,733	₱1,677,231,584	0.59%	9.95%
Short term investments	2,575,286,425	946,044,355	172.22%	15.18%
Restricted cash	335,589,896	2,063,387,986	-83.74%	1.98%
Receivables	459,565,482	452,192,649	1.63%	2.71%
Financial assets at fair value through profit and loss (FVTPL)	7,145,746	7,540,090	-5.23%	0.04%
Crude oil inventory	76,061,522	14,437,192	426.84%	0.45%
Contract Assets - current portion	17,734,939	21,949,016	-19.20%	0.10%
Other current assets	209,175,979	165,279,803	26.56%	1.23%
Property and equipment-net	8,158,422,721	8,196,897,057	-0.47%	48.10%
Deferred oil exploration cost	355,951,118	311,883,011	14.13%	2.10%
Contract assets - noncurrent portion	293,437,957	274,409,474	6.93%	1.73%
Investment in a joint venture	1,934,317,304	1,877,522,983	3.02%	11.40%
Right of use of asset	340,580,472	342,614,655	-0.59%	2.01%
Deferred tax assets-net	11,113,003	10,927,929	1.69%	0.07%
Investment properties-net	1,611,533	1,611,533	0.00%	0.01%
Other noncurrent assets	499,779,985	455,882,782	9.63%	2.95%
TOTAL ASSETS	₱16,962,829,81 <b>5</b>	₱16,819,812,099	0.85%	100.00%
LIABILITIES AND EQUITY				
Accounts payable and accrued expenses	504,024,564	551,463,206	-8.60%	2.97%
Loans payable - current	791,730,980	947,144,643	-16.41%	4.67%
Lease liabilities-current	29,506,086	22,734,502	29.79%	0.17%
Income tax payable	19,086,864	5,995,154	218.37%	0.11%
Loans payable - net of current portion	2,531,709,685	2,530,784,409	0.04%	14.93%
Lease liabilities - net of current portion	309,753,594	306,059,838	1.21%	1.83%
Asset retirement obligation	66,770,378	66,230,330	0.82%	0.39%
Other noncurrent liability	9,548,486	12,077,639	-20.94%	0.06%
TOTAL LIABILITIES	₱4,262,130,637	₱4,442,489,721	-4.06%	25.13%
EQUITY				
Attributable to equity holders of the Parent				
Company	7,376,214,889	6,763,246,278	9.06%	43.48%
Non-controlling interest	5,324,484,289	3,963,021,100	34.35%	31.39%
Deposit for future stock subscription	-	1,651,055,000	-100.00%	0.00%
TOTAL EQUITY	₱12,700,699,178	₱12,377,322,378	2.61%	74.87%
TOTAL LIABILITIES AND EQUITY	₱16,962,829,81 <b>5</b>	₱16,819,812,099	0.85%	100.00%

**Total assets** amounted to ₱16.963 billion and ₱16.820 billion as of March 31, 2023 and December 31, 2022, respectively. Book value is at ₱12.97/share from ₱11.89/share.

Cash and cash equivalents consist of cash on hand, cash in banks and money market placements with original maturities of not more than three months. The 0.59% net increase from ₱1.677 billion as of December 31, 2022 to ₱1.687 billion as of March 31, 2023 is mainly due to collections from electricity sales and oil lifting proceeds, net of payments for loan principal, interest and working capital requirements for the period.

**Short term investments** with maturities of more than three months increased by 172.22% due to additional money market placements from the proceeds of the Second Final Closing of Kyuden International Corporation (Kyuden) share subscription on January 10, 2023.

**Restricted cash** decreased as a result of release of the escrow account relating to Kyuden share subscription. Restricted cash pertaining to subsidiaries' debt service payment and reserve account also decreased due to payment of loans. In addition, the Parent Company's share in the escrow funds related to Etame Abandonment Fund has also been used for payment of FPSO decommissioning and Etame Field Asset Retirement Obligations.

The **Receivables** account mainly consists of receivables from electricity sales and lifting/sales of crude oil revenue, with interest income as minor component. The 1.63% increase is essentially attributable to higher interest receivable from short-term investments.

Financial assets at fair value through profit and loss (FVPL) amounted to ₱7.146 million and ₱7.540 million as of March 31, 2023 and December 31, 2022, respectively. The market prices of the portfolio are maintained resulting in minimal change in the account.

Crude oil inventory increased due to higher number of barrels left unsold during the period.

Contract Assets – current and non-current portion pertains to PSC's receivable from TransCo on FIT arrears, which is currently recorded at net present value since this will be collected over five (5) years. PSC's collection started in 2022. The decrease is mainly due to the collection of FIT arrears adjustment for TSPP1 for the period. Non-current portion increased due to additional set-up of the FIT arrears adjustment for TSPP1 for the period.

Other current assets consist of supplies inventory, prepaid expenses, and other current assets. The bulk of the net increase of 26.56% is mainly due to set-up of prepaid expenses for insurance, and real property taxes and business permits to be amortized over the year.

**Property, plant and equipment (PPE)** amounted to ₱8.158 billion and ₱8.197 billion as of March 31, 2023 and December 31, 2022, respectively. The 0.47% net decrease is mainly due to the continuous depreciation of the Renewable Energy Power Plants, and other assets, and depletion of oil assets.

**Deferred oil exploration cost** increased by 14.13% resulting from the continuous development of the Gabon oil field.

**Investment in a joint venture** refers to the 40.00% shareholdings in PWEI and investment in three newly incorporated special purpose vehicles namely: BuhaWind Energy Northern Luzon Corporation, BuhaWind Energy Northern Mindoro Corporation and BuhaWind Energy East Panay Corporation. Bulk of the 3.02% net increase from ₱1.877 billion to ₱1.934 billion pertains to the Group's share in net income generated by PWEI during the period.

**Right of use of asset and lease Liabilities** – these resulted from the first time adoption of the new PFRS 16 – leases in 2019. Please refer to Note 14 of the Consolidated AFS. The 0.59% decline pertains to the amortization of the account during the period.

**Deferred tax assets** – **net** occurs due to timing differences in recognizing temporary deductible expenses and temporary taxable revenues such as accrued profit share, accretion expenses, accrued retirement liability, provision for probable losses, unrealized gains or losses and change in crude oil inventory. As of March 31, 2023 and December 31, 2022, this amounted to ₱11.113 million and ₱10.928 million,

respectively. The net increase pertains to movements of the temporary deductible expenses and temporary taxable revenues during the period.

The Investment properties-net account remains the same as of March 30, 2023.

**Other non-current assets** amounted to ₱499.780 million and ₱455.883 million as of March 30, 2023 and December 31, 2022, respectively. The 9.63% net increase is mainly due to the additions to Deferred Development Cost related to the exploration, development, production and expansion of various renewable energy projects.

**Accounts payable and accrued expenses** decreased by 8.60% mainly due to payment of accruals of payables to contractors and suppliers.

Current portion of loan payable decreased by 16.41% due to payment of loan principal during the period.

**Loans payable – net of current portion** increased by 0.04% due to amortization of the deferred financing cost during the period.

**Lease liabilities – current and non-current** movement is mainly due to the interest recognized during the period.

The increase in the **Income tax payable** account mainly pertains to additional set-up of provision during the period.

**Asset retirement obligation** amounted to ₱66.770 million and ₱66.230 million as of March 31, 2023 and December 31, 2022, respectively. The 0.82% minimal increase mainly pertains to accretion made during the period.

**Other non-current liabilities** pertains to the Group's accrued retirement liability account. The net decrease of 20.94% is mainly due to payment for retirement funds during the period.

Equity attributable to equity holders of the Parent Company amounted to ₱7.376 billion or ₱12.97 book value per share and ₱6.763 billion or ₱11.89 book value per share, as of March 31, 2023 and December 31, 2022, respectively. Bulk of the increase is mainly due to equity reserve (excess of consideration over carrying value of NCI sold) related to Kyuden investment. The increase total Equity is mainly due to continuous income generation from the Renewable Energy Operations and Oil operations.

**Non-controlling interest** (NCI) pertains to the following:

- 7.50% share of EEIPC in PetroGreen as of March 31, 2023; 10% as of March 31, 2022
- 25.00% share of Kyuden in PetroGreen as of December 31, 2022; nil as of March 31, 2022
- 25% direct share of Trans-Asia, the 10% direct share of PNOC-RC, and indirect share of Kyuden and EEIPC (32.50% of the 65% of PGEC) in MGI;
- 44% direct share of EEIPC, and indirect share of Kyuden and EEIPC (32.50% of 56% share of PGEC) in PSC;

Non-controlling interest increased by 34.35% from ₱3.963 billion to ₱5.324 billion due to additional stock issuance to Kyuden and accumulated share in net income from RE projects.

**Deposit for future stock subscription** as of December 31, 2022 pertains to the balance of the Kyuden's subscription amount after deducting the subject shares for the Initial Closing. This account was converted into shares after the completion of the Second Final Closing on January 10, 2023.

# 2. Consolidated Financial Performance (as of March 31, 2023 and as of March 31, 2022)

	Unaud	ited	0/ Ch	% to Total
	31-Mar-23	31-Mar-22	% Change	Revenues
REVENUES				
Electricity sales	501,633,224	425,026,400	18.02%	82.56%
Oil revenues	90,756,711	152,616,468	-40.53%	14.94%
Other revenues	15,185,878	14,508,584	4.67%	2.50%
	607,575,813	592,151,452	2.60%	100.00%
COST OF SALES				
Cost of sales - Electricity	188,802,590	186,142,493	1.43%	31.07%
Oil production operating expenses	102,995,554	86,942,657	18.46%	16.95%
Change in crude oil inventory	(61,624,330)	(34,618,337)	78.01%	-10.14%
Cost of sales - Others	14,912,083	14,359,867		
	245,085,897	252,826,680	-3.06%	40.34%
GROSS INCOME	362,489,916	339,324,772	6.83%	59.66%
GENERAL AND ADMINISTRATIVE EXPENSES	42,211,108	37,802,772	11.66%	6.95%
OTHER INCOME (CHARGES)				
Interest income	50,189,062	2,770,494	1711.56%	8.26%
Net unrealized foreign exchange gain (loss)	(3,348,669)	624,488	-636.23%	-0.55%
Net unrealized gain on fair value changes on				
financial assets at FVPL	(394,344)	449,547	-187.72%	-0.06%
Interest expense	(68,364,221)	(76,806,425)	-10.99%	-11.25%
Accretion expense	(1,799,157)	(856,780)	109.99%	-0.30%
Share in net income of an Associate	52,894,321	49,822,320	6.17%	8.71%
Miscellaneous income (charges)	3,741,940	2,645,642	41.44%	0.62%
	32,918,932	(21,350,714)	-254.18%	5.42%
INCOME BEFORE INCOME TAX	353,197,740	280,171,286	26.06%	58.13%
PROVISION FOR INCOME TAX	13,528,519	27,698,829	-51.16%	2.23%
NET INCOME	339,669,221	252,472,457	34.54%	55.91%
NET INCOME ATTRIBUTATBLE TO: Equity Holders of the Parent Company	172,611,440	176,957,400	-2.46%	28.41%
Noncontrolling interest	167,057,781	75,515,057	121.22%	27.50%

The Group's **consolidated net income** amounted to ₱339.669 million and ₱252.472 million for the 1<sup>st</sup> quarter ending March 31, 2023 and for the same period in 2022. While the **consolidated net income attributable to equity holders of the Parent Company** amounted to ₱172.611 million or ₱0.304 earnings per share for the 1<sup>st</sup> quarter 2023 as compared with ₱176.957 million or ₱0.311 earnings per share for the same period 2022.

The 34.54% increase in the consolidated net income is mainly due to continuous operation of Maibarara Geothermal Power Plant (MGPP) during the quarter as compared to previous year with scheduled major preventive maintenance in February 2022. Higher interest income also contributed to the increase in total consolidated net income.

The consolidated net income attributable to equity holders of the Parent Company decreased by 2.46% mainly due to the decrease in average crude oil prices (from average \$107.95/bbl to average \$81.34/bbl).

#### **Revenues:**

**Electricity sales** refer to the electricity power generation from MGPP and TSPP. The 18.02% net increase is mainly due to MGI's scheduled major preventive maintenance in February 2022, none for the current period.

**Oil revenues** decreased by 40.53% from ₱152.616 million as of March 31, 2022 to ₱90.757 million in March 31, 2022 mainly due to the decline in crude oil price (from average \$107.95/bbl to average \$81.34/bbl) and lower number of liftings made during the period.

**Other revenues** pertain to passed on Meralco wheeling and ancillary charges. The increase is mainly due to higher accruals made during the period.

# **Costs and Expenses:**

Costs of electricity sales pertain to the direct costs of generating electricity power including operating and maintenance costs (O&M) of all RE subsidiaries' power plants and MGI's fluid collection and reinjection system (FCRS), depreciation, and other costs directly attributed to producing electricity.

**Oil production operating expenses** increased by 18.46% mainly due to increase in personnel costs in Gabon Etame Operations and well workovers during the period.

Any oil produced but not delivered is recognized as crude oil inventory valued at its current crude oil price (net realizable value). The movement in crude oil inventory is presented as **Change in crude oil inventory**.

The negative monetary value of ₱61.624 million as of March 31, 2023 pertains to the increase in the base inventory barrels reckoning from December 31, 2022 of 146,218 bbls to 798,529 bbls. While the negative ₱34.618 million as of March 31, 2022 pertains to the increase in the base inventory barrels reckoning from December 31, 2021 of 147,922 bbls to 340,584 bbls.

# General and administrative expenses, Other Income (Charges) and Provision for (Benefit from) Income Tax:

General and administrative expenses (G&A) increased by 11.66% mainly due to higher expenses incurred during the period resulting from increase in number of site visits.

Other income (charges) amounted to ₱32.918 million and (₱21.351 million) as of March 31, 2023 and March 31, 2022, respectively. Below presents the itemized discussion of offsetting changes in other income (charges) – net account.

- 1,711.56% increase in interest income due to higher short-term investments;
- Downturn movement from forex gain of ₱0.624 million to forex loss of ₱3.349 million for the quarter mainly due to conversion of USD accounts to Peso;
- decline in the market prices of the investments in FVPL, from net gain of ₱0.450 million to unrealized loss of ₱0.394 million;
- 10.99% decline in interest expense from ₱76.806 million to ₱68.364 million mainly due to installment payments of loans;
- 6.17% increase in share in Net income of an Associate from ₱49.822 million to ₱52.894 million mainly due to PWEI's higher net income as a result of increased wind speed during the 1st quarter of 2023 compared to same period last year.

• Increase in miscellaneous income is mainly due to PGEC's higher time writing charges to PWEI as a result of more activities.

#### Provision for (benefit from) income tax:

Provision for income tax current pertains to PSC's tax payable - 5.00% provision for income tax under the PEZA incentives and for MGPP, 10% tax rate, after the income tax holiday (for the M1), which ended last February 8, 2021, as part of its BOI incentives under RE Law. This also includes 1% minimum corporate income tax due for PERC and PGEC. The net decrease in the provision is due to lower taxable income of PERC as a result of utilization of NOLCO as additional deductible expense for the period.

**Net Income Attributable to Non-controlling interest (NCI)** is computed using the following equity holdings as of March 31, 2023 and March 31, 2022:

- 7.50% share of EEIPC in PetroGreen as of March 31, 2023; 10% as of March 31, 2022
- 25.00% share of Kyuden in PetroGreen as of December 31, 2022; nil as of March 31, 2022
- 25% direct share of Trans-Asia (now AC Energy Corporation), the 10% direct share of PNOC-RC, and indirect share of Kyuden and EEIPC (32.50% of the 65% of PGEC) in MGI;
- 44% direct share of EEIPC, and indirect share of Kyuden and EEIPC (32.50% of 56% share of PGEC) in PSC;

This amounted to ₱167.058 million and ₱75.515 million as of March 31, 2023 and same period 2022.

# 3. Consolidated Financial Position (March 31, 2023 and March 31, 2022)

	31-Mar-23	31-Mar-22	% Change	% in Total Assets
ASSETS				
Cash and cash equivalents	₱1,687,055,733	₱1,213,396,921	39.04%	9.95%
Short term investments	2,575,286,425	-	100.00%	15.18%
Restricted cash	335,589,896	780,197,555	-56.99%	1.98%
Receivables	459,565,482	472,589,066	-2.76%	2.71%
Financial assets at fair value through				
profit and loss (FVTPL)	7,145,746	8,036,775	-11.09%	0.04%
Crude oil inventory	76,061,522	47,235,013	61.03%	0.45%
Contract Assets - current portion	17,734,939	1,030,789	100.00%	0.10%
Other current assets	209,175,979	231,346,681	-9.58%	1.23%
Property and equipment-net	8,158,422,721	7,891,320,079	3.38%	48.10%
Deferred oil exploration cost	355,951,118	216,717,350	64.25%	2.10%
Contract assets - net of current portion	293,437,957	240,335,477	22.10%	1.73%
Investment in a joint venture	1,934,317,304	1,784,948,164	8.37%	11.40%
Right of use of asset	340,580,472	357,327,370	-4.69%	2.01%
Deferred tax assets-net	11,113,003	12,480,552	-10.96%	0.07%
Investment properties-net	1,611,533	1,611,533	0.00%	0.01%
Other noncurrent assets	499,779,985	372,429,181	34.19%	2.95%
TOTAL ASSETS	₱16,962,829,81 <b>5</b>	₱13,631,002,506	24.44%	100.00%
LIABILITIES AND EQUITY				
Accounts payable and accrued	504,024,564	505,151,952	-0.22%	2.97%
Loans payable - current	791,730,980	840,693,234	-5.82%	4.67%
Lease liabilities-current	29,506,086	13,615,067	116.72%	0.17%
Income tax payable	19,086,864	37,882,335	-49.62%	0.11%
Loans payable - net of current portion	2,531,709,685	3,226,486,980	-21.53%	14.93%
Lease liabilities - net of current portion	309,753,594	325,848,439	-4.94%	1.83%
Asset retirement obligation	66,770,378	95,123,996	-29.81%	0.39%
Other noncurrent liability	9,548,486	19,734,887	-51.62%	0.06%
TOTAL LIABILITIES	4,262,130,637	5,064,536,890	-15.84%	25.13%
EQUITY				
Attributable to equity holders of the				
Parent Company	7,376,214,889	5,754,395,222	28.18%	43.48%
Non-controlling interest	5,324,484,289	2,812,070,394	89.34%	31.39%
TOTAL EQUITY	12,700,699,178	8,566,465,616	48.26%	74.87%
TOTAL LIABILITIES AND EQUITY	₱16,962,829,815	₱13,631,002,506	24.44%	100.00%

**Total assets** amounted to ₱16.963 billion and ₱13.631 billion as of March 31, 2023 and March 31, 2022, respectively. Book value increased to ₱12.97/share from ₱10.12/share.

Cash and cash equivalents consist of cash on hand, cash in banks and money market placements with original maturities of not more than three months. The 39.04% net increase from ₱1.213 billion to ₱1.687 billion is mainly due to collections from electricity sales and oil lifting proceeds, net of payments for loan principal, interest and working capital requirements the period.

**Short term investments** with maturities of more than three months pertain to money market placements from the proceeds of the Second Final Closing of Kyuden's share subscription on January 10, 2023.

Restricted cash decreased due to the payment of loans taken from the debt service payment account.

The **Receivables** account mainly consists of receivables from electricity sales and lifting/sales of crude oil revenue. The 2.76% decrease is mainly due to collection of receivables from electricity sales and lifting proceeds.

**Financial assets at fair value through profit and loss (FVPL)** decreased by 11.09% from ₱8.037 million to ₱7.146 million mainly due to decline in the market prices of the investment portfolio.

Crude oil inventory increased mainly due to higher crude oil prices of the remaining barrels left unsold.

Contract Assets – current increased mainly due to additional set-up of the FIT arrears during the period.

**Other current assets** consist of supplies inventory, prepaid expenses, and other current assets. The bulk of the 9.58% net decrease is mainly due to amortization of prepaid expenses and usage of supplies inventory for the period.

**Property, plant and equipment (PPE)** amounted to ₱8.158 billion and ₱7.891 billion as of March 31, 2023 and March 31, 2022, respectively. The 3.38% net increase is mainly due to the following:

- additional 4 new wells in the Gabon Etame Field;
- net impairment reversal of the oil assets (refer to Note 11 and 12 of the Consolidated AFS)

**Deferred oil exploration cost** amounted to ₱355.951 million and ₱216.717 million as of March 31, 2023 and March 31, 2022, respectively. The 64.25% net increase is due to Etame Reconfiguration Project related to the switch from old Floating Production Storage and Offloading (FPSO) vessel to new Floating Storage and Offloading (FSO) vessel.

Contract assets net of current portion pertains to PSC's receivable from TransCo on FIT arrears, which is currently recorded at net present value since this will be collected over five (5) years. PSC's collection started in 2022. The 22.10% increase mainly pertains to the additional set-up of the FIT arrears during the period.

Investment in a joint venture refers to the remaining 40.00% shareholdings in PWEI and investment in three newly incorporated special purpose vehicles namely: BuhaWind Energy Northern Luzon Corporation, BuhaWind Energy Northern Mindoro Corporation and BuhaWind Energy East Panay Corporation. Bulk of the 3.02% net increase from ₱1.785 billion to ₱1.934 billion pertains to PGEC's additional investment in PWEI for Nabas 2 project. Movement in this account also includes share in net income generated by PWEI, net of dividends received during the period.

**Right of use of asset** – this resulted from the first time adoption of the new PFRS 16 – leases in 2019. The 4.69% decline pertains to the amortization of the account during the period.

The Investment properties-net account remains the same as of March 31, 2023.

**Deferred tax assets** – **net** refers to temporary deductible expenses and temporary taxable revenues such as accrued profit share, accretion expenses, accrued retirement liability, provision for probable losses, unrealized gains or losses and change in crude oil inventory. The movement pertains to timing differences in the recognition of said temporary deductible expenses.

**Other non-current assets** amounted to ₱499.780 million and ₱372.429 million as of March 31, 2023 and same period 2022. The 34.19% increase is due to the additions to Deferred Development Cost related to the exploration, development, production and expansion of renewable energy projects.

**Accounts payable and accrued expenses** decreased by 0.22% mainly due to payments of various payables and accrued expenses during the period.

Current portion of loan payable and Loans payable – net of current portion, net decline of 5.82% and 21.53% pertain to installment payments of loans, net of amortization of the deferred financing costs during the period.

**Lease liabilities – current portion** increased and **Lease liabilities –non-current portion** decreased mainly due to the reclassification of current portion for the period.

The decrease in the **Income tax payable** account mainly pertains to lower set-up of provision during the period due to lower taxable income of PERC as a result of utilization of NOLCO as additional deductible expenses for the period.

**Asset retirement obligation** amounted to ₱66.770 million and ₱95.124 million as of March 31, 2023 and March 31, 2022, respectively. The 29.81% decline pertains to updated actuarial computations at year-end 2022.

Other non-current liabilities pertain to the Group's accrued retirement liability account. Net decrease of 51.62% is mainly due to remittance of funds to the retirement fund account during the period.

Equity attributable to equity holders of the Parent Company amounted to ₱7.376 billion or ₱12.97 book value share and ₱5.754 billion or ₱10.12 book value per share as of March 31, 2023 and March 31, 2022, respectively. Bulk of the increase is mainly due to equity reserve (excess of consideration over carrying value of NCI sold) related to Kyuden's investment. The increase is also due to the continuous income generation from the Renewable Energy Operations and Oil operations.

#### **Non-controlling interest** (NCI) pertains to the following:

- 7.50% share of EEIPC in PetroGreen as of March 31, 2023; 10% as of March 31, 2022
- 14.53% share of Kyuden in PetroGreen as of December 31, 2022; nil as of March 31, 2022
- 25% direct share of Trans-Asia, the 10% direct share of PNOC-RC, and indirect share of Kyuden and EEIPC (32.50% of the 65% of PGEC) in MGI;
- 44% direct share of EEIPC, and indirect share of Kyuden and EEIPC (32.50% of 56% share of PGEC) in PSC;

Non-controlling interest increased by 89.34% from ₱2.812 billion to ₱5.324 billion due to investment of Kyuden and share in net income from RE projects.

#### **Key performance indicators**

- refer to the Schedule of Financial Soundness Indicators

#### **Material Commitments**

Aside from the committed developments of the prospective projects, there are no other foreseen material commitments during the period.

#### **Productivity Program**

The development of the prospective renewable energy projects will increase the Group's capacity and power generation, while the prospective four-well drilling program in Gabon Etame, aimed to sustain field production to above 20,000 BOPD.

# Receivable Management

The group's receivables are mainly due from sale of electricity to AC Energy and Transco and crude oil in Etame Gabon, through the consortium operator. These are being recorded once sale is made. Payment is received every 30-45 days following each sale.

For electricity sales form TSPP and NWPP, the payment for the Actual FIT Revenue is sourced from the FIT-All Fund, specifically the Actual FIT Differential (FD) and the Actual Cost Recovery Revenue (ACRR). The FD is the difference between the Actual FIT Revenue and the ACRR and is collected from on-grid consumers as a uniform charge and applied to all billed kilowatt-hours. For FIT-Eligible RE Plants connected to the Wholesale Electricity Spot Market ("WESM"), the ACRR refers to the WESM proceeds remitted to the FIT-All Fund by the Independent Electricity Market Operator of the Philippines, Inc. ("IEMOP"), which took over the Philippine Electricity Market Corporation ("PEMC") as operator of the electricity spot market. PWEI and PSC regularly receive the both the ACRR and FD components within45 days after billing date.

PWEI and PSC manage this risk through proper and meticulous allocation of funds, proper timing of expenditures, employment of cost-cutting measures, and sourcing short-term funding requirements from local banks and investment houses or from affiliated companies.

For the twenty-one (21) years since oil production inception, there was no event that the buyer failed to remit the proceeds of the sale. However, the group is willing to look for another buyer should there be some problem that may happen in the future.

# **Liquidity Management**

Management of liquidity requires a flow and stock perspective. Constraint such as political environment, taxation, foreign exchange, interest rates and other environmental factors can impose significant restrictions on firms in management of their financial liquidity.

The Group considers the above factors and pays special attention to its cash flow management. The Company identifies all its cash requirements for a certain period and invests unrestricted funds to money market placements to maximize interest earnings.

The Group does not anticipate any cash flow or liquidity problems within the next twelve (12) months. The Group is not in default of any, note, loan, lease, or other indebtedness or financing arrangement requiring it to make payments.

#### **Inventory Management**

The only inventory is the crude oil produced in Gabon. The buyer lifts certain volume and pays the same in 30 days. The operator sees to it that crude oil inventory does not reach 800,000 barrels at any one time to avoid overflow and to generate revenues to cover production costs.

#### **Cost Reduction Efforts**

In order to reduce costs, the Group employs a total of one hundred thirty nine (139) employees with multitask assignments. The group also implements request for quotations to compare prices, quality of the products and services and negotiate the payment terms.

The Company's general and administrative expense is equivalent to 6.95% of the total revenue.

#### Rate of Return of Each Stockholder

The Company has no existing dividend policy. However, the Company intends to declare dividends in the future in accordance with the Corporation Code of the Philippines. Dividend declared for three (3) most recent years follows:

Data of Davidson than	Dividends		December 1	Danis de Data
Date of Declaration	Cash	Stock Record Date Pay		Payment Date
July 04, 2013	5%		July 25, 2013	August 20, 2013
July 26, 2018	5%		August 24, 2018	September 20, 2018
July 28, 2022	5%		August 15, 2022	September 8, 2022

# Financial Disclosures in view of the current global financial condition:

The Group Assess the financial risks exposures of the Company and its subsidiaries particularly on currency, interest credit, and market and liquidity risks. If any change thereof would materially affect the financial condition and results of operation of the Company, provide a discussion in the report on quantitative impact or such risks and include a description of enhancement in the company's risk management policies to address the same:

The Group's principal financial instruments include cash and cash equivalents, trading and investment securities (financial assets at FVPL) and receivables. The main purpose of these financial instruments is to fund the Company's working capital requirements.

Financial Risk Management Objectives and Policies. Please refer to Note 22.

#### **Operations Review and Business Outlook**

# A. OIL EXPLORATION

#### **Foreign Operations**

#### Gabon, West Africa

The daily oil production of the four oil fields (Ebouri, Etame, North Tchibala and Avouma) for the first quarter ranged from 14,486 to 20,217 barrels of oil per day (BOPD). The fluctuations in the daily production were due to temporary Etame Platform shutdowns in January 2023.

The total cargo lifted by the Consortium amounted to 0.90 million barrels of oil (MMBO). To date, the Etame Marin Field has already produced ~132 MMBO since inception in 2002.

# **Philippine Operations**

# Service Contract 14C2 – West Linapacan, Northwest Palawan

The SC 14C2 Consortium continues its farm out efforts to interested parties.

# Service Contract 75 - Offshore Northwest Palawan

There have been no active exploration undertakings in the block since the DOE's declaration of Force Majeure in April 2022.

Summary of Petroleum Properties:

Contract No.	Contract Expiry	Participating Interest %	Location
Foreign Contract			
Production Sharing Contract (PSC) 93 – Gabon	2028	2.525%	Gabon Offshore
Philippine Service Contracts (SC)			
SC 14C2 – West Linapacan, Northwest Palawan	2025	4.137%	Northwest
			Palawan
SC 75 – Offshore Northwest Palawan	2025	15.000%	Northwest
			Palawan

The Company derives its petroleum revenues from its Gabon Operations. All contractual obligations with the Gabonese Government are complied with. One of the Company's petroleum Service Contracts in the Philippines (SC 75) is in exploration stage, and one (SC 14C2) contract is being farmed out to reduce risk inherent to the business.

#### B. RENEWABLE ENERGY PROJECTS

### Maibarara Geothermal Power Project

The 20-MW Maibarara-1 (MGPP-1) and 12-MW Maibarara-2 (MGPP-2) Geothermal Power Plants are on continuous operations. From January 1 to March 31, 2023, the combined net exported output is 64,737.97 MWh (40,615.28 MWh from MGPP-1 and 24,122.69 MWh from MGPP-2).

The new production well MB-18D, with estimated steam flow of 37.1 kg/s, has been put online on November 10, 2022.

# **Nabas Wind Power Project**

The 36-MW Nabas-1 Wind Power Plant (NWPP-1) of PetroWind Energy, Inc. (PWEI) has been operating normally, and for the period of January 1 – March 31, 2023, the total net energy exported to the grid reached 33,835.98 MWh.

For the 13.2-MW Nabas-2 Wind Power Project (NWPP-2), construction has commenced on January 13, 2023. As of March 31, 2023, Jetty construction is at 62%, while engineering design for the Balance of Plant is ongoing. The expected arrival of WTG major equipment would be by late June to early July 2023.

On January 18, 2023, PWEI filed an Application for Authority to Develop, Own and/or Operate the Dedicated Point-to Point Transmission Facilities to Connect the NWPP-2 to the NGCP's Transmission Line. PWEI is still awaiting the ERC's approval of the said application.

# **Tarlac Solar Power Project**

The 50-MW $_{DC}$  Tarlac-1 (TSPP-1) and 20-MW $_{DC}$  Tarlac-2 (TSPP-2) Solar Power Plants are on continuous operations. The combined net exported output for the first quarter is 28.62 MWh (20.30 MWh from TSPP-1 and 8.32 MWh from TSPP-2).

# Puerto Princesa Solar Power Project

PGEC is still awaiting the DOE's formal approval of the relinquishment of the Service Contract.

# San Vicente Wind Power Project

One offtake option being considered is joining the planned Competitive Selection Process (CSP) of PALECO for its supply contract before the end of the year. PGEC is working on the project component costs to estimate the most likely bid price while waiting for the release of the Notice for Bidding. Meanwhile, PGEC has started the conduct of Distribution Impact Study for the connection of the windfarm to the PALECO grid.

#### **Bugallon Solar Power Project**

The Central Pangasinan Electric Cooperative (CENPELCO) has already approved PGEC's proposed connection to CENPELCO's distribution system via the Distribution Impact Study (DIS) for the Bugallon Solar Power Project (BSPP). The DIS has already been endorsed to the National Electrification Administration (NEA) on February 16, 2023 for approval. The NEA has not released its approval yet.

#### **Dagohoy Solar Power Project**

The System Impact Study for the project has commenced at the end of March 2023. Initial estimate for the approval of the SIS by NGCP is around August 2023.

In the meantime, PGEC has already started site development works, particularly, site clearing and grading and perimeter fencing, which are expected to be completed by August 2023. Over-all actual site development accomplishment is about 31.7%.

# Plan of Operations for the next 12 months

#### Gabon, West Africa

Crude oil production will continue from existing wells as the Gabon Consortium is currently firming up the most feasible Integrated Field Development Plan (IFDP) to extract the remaining recoverable oil volumes.

# SC 14C2 - West Linapacan, Northwest Palawan

Operator Philodrill will conduct further G&G activities to validate the feasibility of extracting the remaining recoverable volumes in West Linapacan.

#### SC 75 - Offshore Northwest Palawan

Subject to the Government's safety and security clearance over the prospect area, the SC 75 Consortium will proceed with the conduct of a  $\sim$ 1,000 sq.km 3D seismic survey over the identified leads in SC 75.

# Maibarara Geothermal Power Project

Power generation from both Maibarara-1 and Maibarara-2 will continue.

#### Nabas Wind Power Project

The plant will be in continuous operation, while construction of the six WTGs for Phase 2 will continue.

#### Tarlac Solar Power Project

TSPP-1 and TSPP-2 will continue to supply electricity to the grid.

#### Enrique T. Yuchengco Bldg. Rooftop Solar Power Project (ETY)

The ETY rooftop solar facility will continue to supply electricity to the ETY building.

#### **Bugallon Solar Power Project**

PGEC to await NEA approval of the DIS for the BSPP, prior to proceeding with final negotiations for the construction contracts.

# **Dagohoy Solar Power Project**

Early site development works will continue for the DSPP site while PGEC awaits the completion of the System Impact Study.

# San Vicente Wind Power Project

PGEC will continue with initial feasibility studies for the SVWHPP consisting of: 1) Two-year wind measurement campaign, 2) LGU and regulatory permitting works, and 3) technical and economic feasibility works for a potential wind-hybrid system in San Vicente.

# Offshore Wind Power Projects

PGEC and CE will continue with the pre-development Work Programs for the three (3) offshore wind blocks, namely 1) on-site wind measurement campaigns, 2) geophysical and geotechnical campaigns, 3) environmental permitting works, and 4) SIS applications for Northern Mindoro and East Panay blocks.

#### PART II - Other Information

The Company has no other information that need to be disclosed other than disclosures made under SEC Form 17-C (if any).

# SUPPLEMENTARY INFORMATION AND DISCLOSURES REQUIRED ON REVISED SRC RULE 68 MARCH 31, 2023

Philippine Securities and Exchange Commission (SEC) issued the revised Securities Regulation Code Rule SRC Rule 68 which consolidates the two separate rules and labeled in the amendment as "Part I" and "Part II", respectively. It also prescribed the additional information and schedule requirements for issuers of securities to the public.

Below are the additional information and schedules required by Revised SRC Rule 68 that are relevant to the Group. This information is presented for purposes of filing with the SEC and is not required part of the basic financial statements.

#### Schedule A. Financial Assets

The Group is not required to disclose the financial assets in equity securities as the total financial assets at fair value through profit and loss securities amounting to \$\mathbb{P}7.54\$ million do not constitute 5% or more of the total current assets of the Group as at December 31, 2022.

# Schedule B. Amounts Receivable from Directors, Officers, Employees, Related Parties and Principal Stockholders (Other than Related Parties)

As of March 31, 2023, there are no amounts receivable from directors, officers, employees, related parties and principal stockholders that aggregates each to more than ₱100,000 or 1% of total assets which-ever is less

# Schedule C. Amounts Receivable from Related Parties which are Eliminated during the Consolidation of Financial Statements

The following is the schedule of receivables from related parties, which are eliminated in the consolidated financial statements as at March 31, 2022:

	Balance at					
	beginning of		Amounts	Amounts		Balance at
Name and Designation of debtor	period	Additions	Collected	written off	Not Current	end of period
PetroGreen Energy Corporation	₽326,444	₽778,027	₽_	₽_	₽-	₽1,104,471
Maibarara Geothermal, Inc.	924,276	730,000	1,255,162	_	_	399,114
PetroSolar Corporation	239,807	767,773	998,240	_	_	9,340
	₽1,490,527	₽2,275,800	₽2,253,402	₽_	₽_	₱1,512,925

# Schedule D. Long-term Debt

Please refer to the Consolidated Audited Financial Statement, Note 18 for details of the loans.

#### Schedule E. Indebtedness to Related Parties (Long-Term Loans from Related Companies)

The Group has no outstanding long-term indebtedness to related parties as of Marc 31, 2023.

# Schedule F. Guarantees of Securities of Other Issuers

The Group does not have guarantees of securities of other issuers as of March 31, 2023.

# Schedule G. Capital Stock

		Number of	Number of			
		shares issued	Shares			
		and	reserved for			
		outstanding	options,			
		as shown	warrants,	Number of		
	Number of	under related	conversion	shares held	Directors,	
	shares	balance sheet	and other	by related	Officers and	
Title of issue	authorized	caption	rights	parties	Employees	Others
Common Shares	700,000,000	568,711,842	_	165,468,725	6,029,534	397,213,583

# SCHEDULE OF FINANCIAL SOUNDNESS INDICATORS AS OF MARCH 31, 2023, MARCH 31, 2022 and DECEMBER 31, 2022

Financial Soundness Indicators

Below are the financial ratios that are relevant to the Group for the period ended March 31, 2023, March 31, 2022 and December 31, 2022:

Financial ratios	Formula	Unaudited 31-Mar-2023	Unaudited 31-Mar-2022	Audited 31-Dec-2022
Current ratio	Total current assets	2 00.1	1.07.1	2.50.1
	Total current liabilities	- 3.99:1	1.97:1	3:50:1
Solvency ratio	After tax net profit + depreciation	- 0.11:1	0.08:1	0.32:1
	Long-term + short-term liabilities	0.11.1	0.00.1	0.32.1
Debt-to-Equity Ratio	Total liabilities	- 0.34:1	0.59:1	0.36:1
	Total stockholder's equity	- 0.34:1	0.59:1	0.30:1
Asset-to-Equity Ratio	Total assets	1241	1.50.1	1261
	Total stockholder's equity	- 1.34:1	1.59:1	1.36:1
Interest rate coverage ratios	Earnings before interest and taxes (EBIT)	6.17:1	4.65:1	4.05:1
	Interest expense*	_		
Return on revenue	Net income		42 5404	
	Total revenue	55.91%	42.64%	33.83%
Earnings per share	Net income	D0 025	D0 2112	D0 0 4 4 7
	Weighted average no. of shares	- ₽0.035	₽0.3112	₽0.9645
Price Earnings Ratio	Closing price	P4 4 02	D45.42	D4.00
	Earnings per share	- ₽14.93	₽15.43	₽4.98
Long term debt-to-equity ration	o Long term debt	0.00.4	0.42.4	0.24.4
	Equity	0.23:1	0.43:1	0.24:1
EBITDA to total interest paid	EBITDA**			
1	Total interest paid	8.38	24.65	4.94

<sup>\*</sup>Interest expense is capitalized as part of the construction-in-progress account under PPE.

<sup>\*\*</sup>Earnings before interest, taxes, depreciation and amortization (EBITDA)

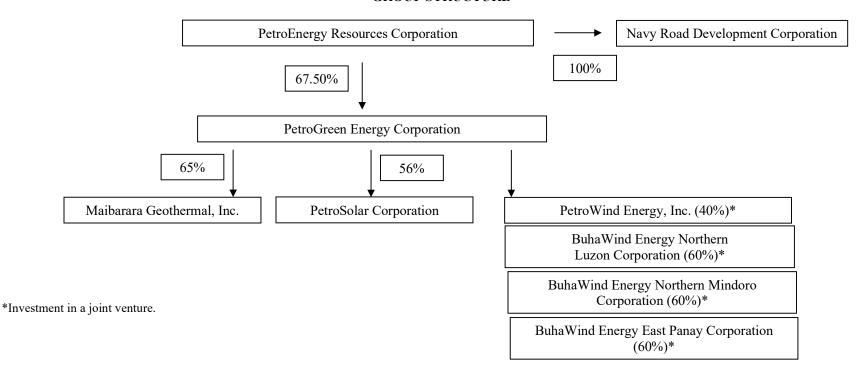
# MAP OF RELATIONSHIPS OF THE COMPANIES WITHIN THE GROUP

Group Structure

Below is a map showing the relationship between and among the Group and its subsidiaries as of March 31, 2023:

# PETROENERGY RESOURCES CORPORATION

# **GROUP STRUCTURE**



# SCHEDULE OF RETAINED EARNINGS AVAILABLE FOR DIVIDEND DECLARATION MARCH 31, 2023

Unappropriated retained earnings, beginning	₽251,413,711
Prior year adjustments:	
Recognized gross deferred income tax assets, beginning	(14,734,652)
Unrealized marked-to-market gain on FVTPL	(4,136,777)
Unappropriated retained earnings, as adjusted, January 1, 2022	232,542,282
Net income for the year	22,099,901
Movement in gross deferred tax assets	_
Unrealized foreign exchange loss - net (except those	
attributable to cash and cash equivalents)	1,803,924
Fair value adjustment - marked-to-market loss	394,344
Net income actual/realized	24,298,169
Less dividend declaration	_
TOTAL RETAINED EARNINGS AVAILABLE FOR DIVIDEND	
DECLARATION, DECEMBER 31, 2022	₹256,840,451

# PETROENERGY RESOURCES CORPORATION REPORT ON SRO PROCEEDS March 31, 2023

On July 26, 2017, at the BOD meeting, the Parent Company was authorized to raise approximately one billion pesos (\$\P\$1,000,000,000) in capital, by offering and issuing to all eligible stockholders as of record date, the rights to subscribe up to all of the existing unissued common shares of the Parent Company ("Stock Rights Offer").

On September 29, 2017, the Parent Company filed its application for the listing and trading of rights shares with the PSE. On December 13, 2017, the PSE approved the application to list the Rights Shares.

The rights offer entitled eligible stockholders as of record date of January 12, 2018 to subscribe to one rights share for every 2.6 shares held at an offer price of \$\frac{1}{2}\$4.80 per share.

The rights offer was undertaken in January 22 to 26, 2018. Following the close of the offer period, the Parent Company successfully completed the stock rights offer for 157,975,512 common shares with gross proceeds of ₱758.28 million and was subsequently listed on the PSE on February 2, 2018.

The proceeds from the stock rights offer will be used for the development and expansion plans of the Group's renewable energy projects and general corporate requirements.

The table below shows the gross and net proceeds; each expenditure item where the proceeds were used:

Proceeds from	the	Stock	Rights	Offering

		PhP758,282,458
		5,988,316
		PhP752,294,142
_		Total
	2023	
From inception to	1st Quarter	
31-Dec-22	31-Mar-23	
370,129,536	-	370,129,536
36,774,276	-	36,774,276
190,875,542	154,514,788	345,390,330
597,779,354	154,514,788	752,294,142
		Php -
	31-Dec-22 370,129,536 36,774,276 190,875,542	From inception to 31-Dec-22 1st Quarter 31-Dec-22 31-Mar-23 370,129,536 - 36,774,276 - 190,875,542 154,514,788

# SIGNATURES

Pursuant to the requirements of the Securities Regulation Code, the registrant has duly caused this report to be signed on behalf of the undersigned thereunto duly authorized.

Registrant

PETROENERGY RESOURCES CORPORATION

Signature and Title :

Milagros V. Reves President

Signature and Title

Maria Cecilia L. Diaz De Rivera - Chief Finance Officer

Date

May 15, 2023